# Comparison of Existing Operating Budget to Recommended by Functional Area

#### **Explanation of Functional Area**

**Business and Infrastructure** includes: Louisiana Economic Development; Culture, Recreation and Tourism; Louisiana Tax Commission; Louisiana Stadium and Exposition District; Louisiana State Racing Commission; Office of Financial Institutions; Public Service Commission; Louisiana Workforce Commission; Commissioner of Insurance; Transportation and Development; Capital Outlay; Sales Tax Dedications; Parish Transportation; Louisiana Economic Development Debt Service and State Commitments; Office of State Procurement, and Environmental State Revolving Loan Funds.

**Education** includes: Department of Education; Higher Education; Special Schools and Commissions; and Higher Education Debt Service.

**Environment and Natural Resources** includes: Office of Coastal Protection and Restoration; Environmental Quality; Energy and Natural Resources; Wildlife and Fisheries; Agriculture and Forestry; and Agriculture and Forestry - Pass Through Funds.

General Government includes: Executive Office; Office of Indian Affairs; Office of the Inspector General; Division of Administration; DOA Debt Service and Maintenance; Ethics Administration; Division of Administrative Law; Office of the State Public Defender; Board of Tax Appeals; Secretary of State; Lieutenant Governor; State Treasurer; Unclaimed Property Leverage Fund Debt Service, Department of Revenue; State Civil Service; Retirement Systems; Interim Emergency Board; Video Draw Poker – Local Government Aid; Sports Wagering Local Allocation Fund; Office of Group Benefits; Office of Risk Management; Louisiana Property Assistance; Federal Property Assistance; Office of Technology Services, Office of Aircraft Services; Governor's Conferences and Interstate Compacts; Prepaid Wireless Tele 911 Service; State Aid to Local Government Entities; Non-Appropriated Requirements; Judicial Expense; Legislative Expense; Judgments; and Special Acts.

**Human Resources** includes: Department of Health (and related Ancillary agencies); Department of Children and Family Services; Louisiana State University Health Science Center Health Care Services Division; Mental Health Advocacy Service; Office of Elderly Affairs; Veterans' Affairs; and Drinking Water Revolving Loan Fund.

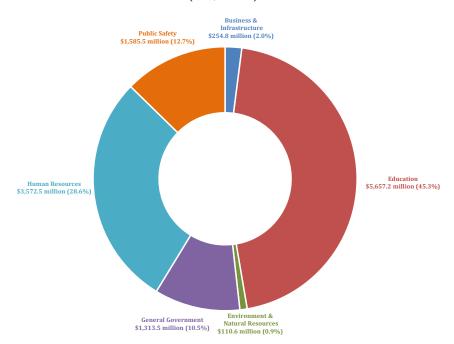
**Public Safety** includes: Corrections Services; Local Housing of State Adult Offenders; Youth Services; Local Housing of State Juvenile Offenders; Corrections Debt Service; Prison Enterprises; Public Safety Services (and related Ancillary agencies); Governor's Office of Homeland Security and Emergency Preparedness; Military Affairs; Office of the Attorney General; District Attorneys & Assistant District Attorneys; Supplemental Pay to Law Enforcement Personnel; Louisiana Commission on Law Enforcement; Municipal Fire and Police Civil Service; State Police Commission; Two Percent Fire Insurance Fund; and Emergency Medical Services – Parishes & Municipalities.

Note: Some departments and agencies encompass programs and activities that could be assigned to more than one functional area. Therefore, some of the assignments above do not follow strict budget schedule groupings but instead reflect primary mission or purpose of a department or agency.



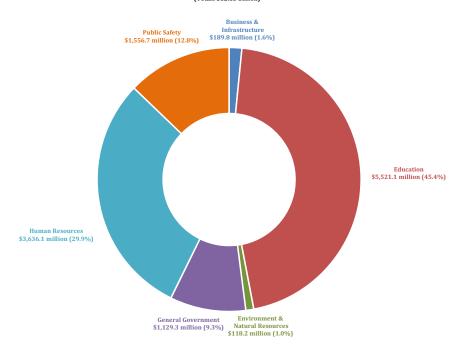
## FY 2024-2025 EOB State General Fund Expenditures by Functional Area

FY 2024 - 2025 EOB State General Fund Expenditures by Functional Area State General Fund only (Totals \$12.49 billion)



# FY 2025-2026 Recommended State General Fund Expenditures by Functional Area

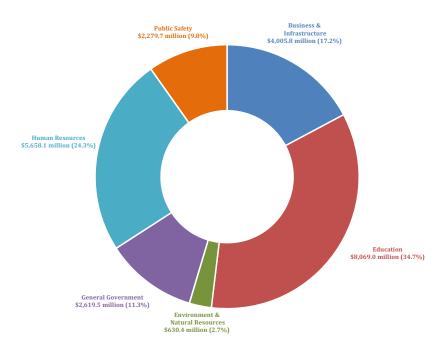
FY 2025 - 2026 Recommended State General Fund Expenditures by Functional Area State General Fund only (Totals \$12.15 billion)





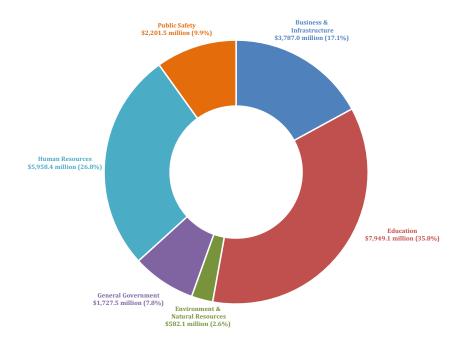
### FY 2024-2025 EOB State Funded Expenditures by Functional Area

FY 2024 - 2025 EOB State Funded Expenditures by Functional Area State General Fund, Fees and Self-Generated Revenues, Statutory Dedications (Excluding Double-Counts) (Totals \$23.26 billion)



## FY 2025-2026 Recommended State Funded Expenditures by Functional Area

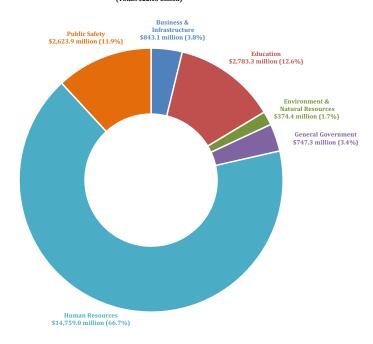
FY 2025 - 2026 Recommended State Funded Expenditures by Functional Area State General Fund, Fees and Self-Generated Revenues, Statutory Dedications (Excluding Double-Counts) (Totals \$22.21 billion)





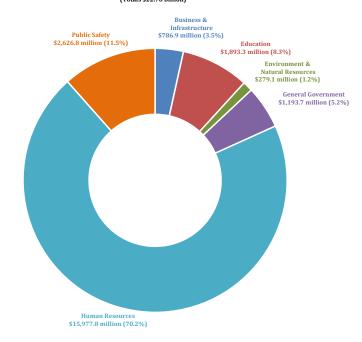
### FY 2024-2025 EOB Federal Funded Expenditures by Functional Area

FY 2024 - 2025 EOB Federal Funded Expenditures by Functional Area Federal Funds only (Totals \$22.13 billion)



## FY 2025-2026 Recommended Federal Funded Expenditures by Functional Area

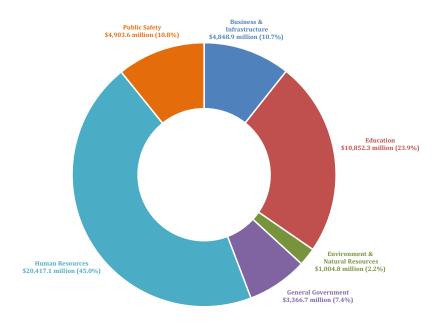
FY 2025 - 2026 Recommended Federal Funded Expenditures by Functional Area Federal Funds only (Totals \$22.76 billion)





## FY 2024-2025 EOB Total Expenditures by Functional Area

FY 2024 - 2025 EOB Total Expenditures by Functional Area All Means of Finance (Excluding Double-Counts)
(Totals \$45.39 billion)



## FY 2025-2026 Recommended Total Expenditures by Functional Area

FY 2025 - 2026 Recommended Total Expenditures by Functional Area All Means of Finance (Excluding Double-Counts) (Totals \$44.96 billion)

