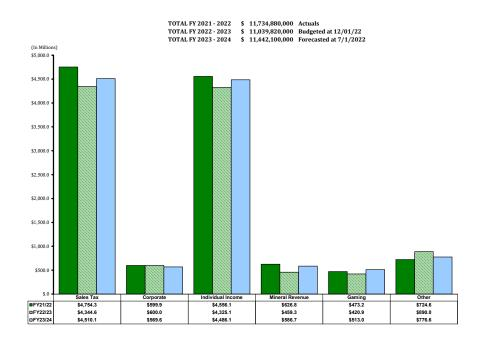
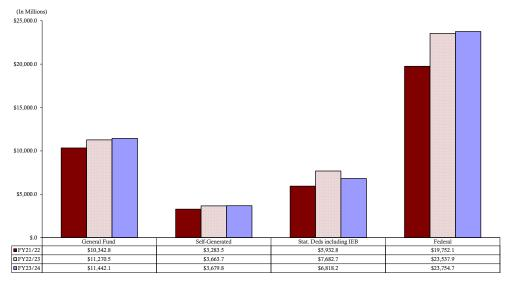
Historical Trends

State General Fund Revenue



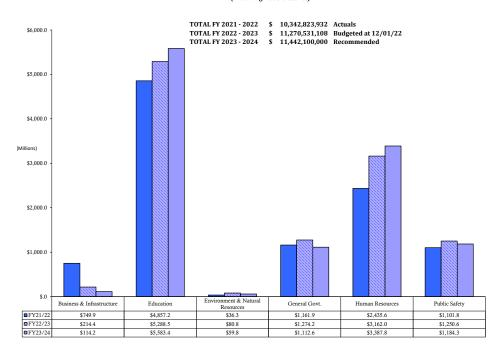
Total Means of Financing (Excluding Double Counts)

TOTAL FY 2021 - 2022 \$ 39,311,244,924 Actuals
TOTAL FY 2022 - 2023 \$ 46,154,852,965 Budgeted at 12/01/22
TOTAL FY 2023 - 2024 \$ 45,694,753,352 Recommended

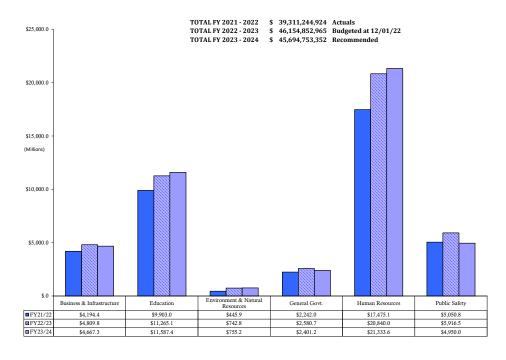




State General Fund Expenditures (Excluding Double Counts)

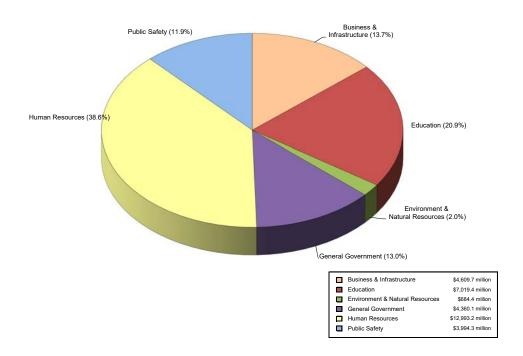


Total Expenditures (Excluding Double Counts)

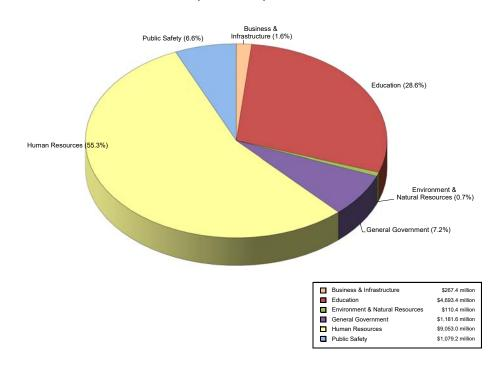




FY 2023 - 2024 Recommended Discretionary Expenditures by Functional Area All Means of Finance (Including Double-Counts)
(Totals \$33.66 billion)



FY 2023 - 2024 Recommended Non-Discretionary Expenditures by Functional Area All Means of Finance (Including Double-Counts)
(Totals \$16.38 billion)





FY 2023 - 2024 Non-Discretionary Expenditures by Category State General Fund only (Totals \$8.33 billion)

