Grantee: Louisiana

Grant: B-13-DS-22-0001

January 1, 2020 thru March 31, 2020 Performance

Grant Number: B-13-DS-22-0001

Grantee Name: Louisiana

Grant Award Amount: \$64,379,084.00

LOCCS Authorized Amount: \$64,379,084.00

Total Budget: \$64,379,084.00

Disasters:

Declaration Number

FEMA-4041-LA FEMA-4080-LA FEMA-4015-LA

Narratives

Disaster Damage:

Recovery Needs:

Obligation	Date:
------------	-------

Contract End Date: 02/11/2016

Grant Status: Active

Estimated PI/RL Funds:

Award Date:

Review by HUD: Original - In Progress

QPR Contact: No QPR Contact Found

This Report Period Overall To Date Total Projected Budget from All Sources N/A \$142,580,166.17 **Total Budget** \$0.00 \$64,379,084.00 **Total Obligated** \$415,046.79 \$64,379,084.00 **Total Funds Drawdown** \$1,366,574.88 \$58,483,065.42 **Program Funds Drawdown** \$1,366,574.88 \$58,483,065.42 **Program Income Drawdown** \$0.00 \$0.00 **Program Income Received** \$0.00 \$0.00 **Total Funds Expended** \$1,366,574.88 \$58,203,378.82 Most Impacted and Distressed Expended \$18,922,623.17 \$44,497,042.56 **Match Contributed** (\$221,103.88) \$0.00



Progress Toward Required Numeric Targets

Requirement	Target	Actual
Overall Benefit Percentage (Projected)		77.01%
Overall Benefit Percentage (Actual)		79.66%
Minimum Non-Federal Match	\$0.00	\$0.00
Limit on Public Services	\$9,656,862.60	\$0.00
Limit on Admin/Planning	\$12,875,816.80	\$2,113,699.13
Limit on Admin	\$3,218,954.20	\$2,089,478.89
Most Impacted and Distressed Threshold (Projected)	\$41,588,888.26	\$51,746,358.33



Overall Progress Narrative:

In 2020 Q1, LHC and OCD-DRU continued to provide technical assistance to Plaquemines and St. John the Baptist Parish Housing Programs as they continued with construction and elevation for households.

St. John the Baptist Parish

Homeowner Rehabilitation Program: Drawdowns in this quarter were for project delivery, construction and completion of homes.

-Garyville Redevelopment Project: Drawdowns in this quarter were for administrative costs at LHC. This project is now fully expended.

Plaquemines Parish

Homeowner Assistance: Drawdowns in this quarter were for project delivery, construction and completion of homes. Elevation Cost-Share: Drawdowns in this quarter were for project delivery and elevation construction costs.

Soft Second Mortgage

Drawdowns in this quarter were for loan/closing cost assistance to households and administrative costs at LHC.

Isaac Guidelines/Policies: OCD-DRU continued to keep grantees abreast of regulatory requirements and new state/OCD-DRU policy and procedural requirements via direct e-mails, with attachments, or OCD-DRU's E-Blast system.

Project Summary

Project #, Project Title	This Report	To Date	
	Program Funds Drawdown	Project Funds Budgeted	Program Funds Drawdown
3060-R01, State Admin and Planning-R1	\$0.00	\$726,908.63	\$726,908.63
3060-R02, State Admin and Planning-R2	\$0.00	\$25,041.64	\$25,041.64
3060-R04, State Admin and Planning-R4	\$0.00	\$101,211.91	\$101,211.91
3060-R06, State Admin and Planning-R6	\$0.00	\$85,482.41	\$85,482.41
3060-R10, State Admin and Planning-R10	\$0.00	\$337,867.75	\$337,867.75
3060-R14, State Admin and Planning-R14	\$0.00	\$78,329.17	\$78,329.17
3060-R15, State Admin and Planning-R15	\$0.00	\$366,194.56	\$366,194.56
3060-R15 (Ext), State Admin and Planning-R15 (Ext)	\$80,487.80	\$628,926.43	\$229,008.56
3061-R01, St. John the Baptist Allocation-R1	\$0.00	\$56,806.87	\$56,806.87
3061-R02, St. John the Baptist Allocation-R2	\$0.00	\$1,942,520.96	\$1,942,520.96
3061-R04, St. John the Baptist Allocation-R4	\$0.00	\$497,623.16	\$497,623.16
3061-R05, St. John the Baptist Allocation-R5	\$0.00	\$607,731.09	\$607,731.09
3061-R06, St. John the Baptist Allocation-R6	\$0.00	\$6,430,107.73	\$6,430,107.73
3061-R09, St. John the Baptist Allocation-R09	\$0.00	\$934,523.28	\$934,523.28
3061-R10, St. John the Baptist Allocation-R10	\$0.00	\$512,133.15	\$512,133.15
3061-R11, St. John the Baptist Allocation-R11	\$0.00	\$5,000,000.00	\$5,000,000.00
3061-R12, St. John the Baptist Allocation-R12	\$0.00	\$255,245.76	\$255,245.76
3061-R13, St. John the Baptist Allocation-R13	\$0.00	\$3,754,062.37	\$3,754,062.37
3061-R14, St. John The Baptist Allocation-R14	\$0.00	\$8,490,551.34	\$8,490,551.34
3061-R14 (Ext), St. John The Baptist Allocation-R14 (Ext)	\$284,948.65	\$4,252,793.26	\$3,208,415.17
3062-R01, Plaquemines Parish Allocation - R1	\$0.00	\$284.50	\$284.50
3062-R02, Plaquemines Parish Allocation-R2	\$0.00	\$358,715.50	\$358,715.50
3062-R03, Plaquemines Parish Allocation-R3	\$0.00	\$800,000.00	\$800,000.00
3062-R06, Plaquemines Parish Allocation - R6	\$0.00	\$1,010,003.86	\$1,010,003.86
3062-R07, Plaquemines Parish Allocation-R7	\$0.00	\$987,837.50	\$987,837.50
3062-R09, Plaquemines Parish Allocation-R9	\$0.00	\$1,959,996.14	\$1,959,996.14
3062-R12, Plaquemines Parish Allocation-R12	\$0.00	\$3,729,986.10	\$3,729,986.10
3062-R13, Plaquemines Parish Allocation-R13	\$0.00	\$28,820.98	\$28,820.98
3062-R14, Plaquemines Parish Allocation-R14	\$0.00	\$3,235,244.10	\$3,235,244.10



\$740,843.24	\$2,501,686.66	\$2,212,281.50
\$0.00	\$258,405.43	\$258,405.43
\$66,276.51	\$4,032,764.23	\$172,571.91
\$0.00	\$6,399,721.90	\$6,399,721.90
\$0.00	\$484,562.93	\$484,562.93
\$0.00	\$104,768.91	\$104,768.91
\$0.00	\$0.00	\$0.00
\$0.00	\$22,062.50	\$22,062.50
\$0.00	\$346,278.00	\$346,278.00
\$0.00	\$105,480.58	\$105,480.58
\$0.00	\$84,277.10	\$84,277.10
\$0.00	\$314,768.14	\$314,768.14
\$0.00	\$640,116.65	\$640,116.65
\$0.00	\$610,796.89	\$610,796.89
\$194,018.68	\$998,200.25	\$696,075.11
\$0.00	\$127,352.78	\$127,352.78
\$0.00	\$152,890.90	\$152,890.90
\$0.00	\$0.00	\$0.00
	\$0.00 \$66,276.51 \$0.000\$00 \$0.000\$00 \$0.000\$000\$	\$0.00\$258,405.43\$66,276.51\$4,032,764.23\$0.00\$6,399,721.90\$0.00\$484,562.93\$0.00\$104,768.91\$0.00\$104,768.91\$0.00\$0.00\$0.00\$22,062.50\$0.00\$346,278.00\$0.00\$346,278.00\$0.00\$3446,278.00\$0.00\$3446,278.00\$0.00\$314,768.14\$0.00\$640,116.65\$0.00\$640,116.65\$0.00\$610,796.89\$194,018.68\$998,200.25\$0.00\$127,352.78\$0.00\$152,890.90



Activities

Project # / 3060-R01 / State Admin and Planning-R1

Grantee Activity Number:65TADM1001 - State Administration - R1Activity Title:State Administration - R1

Activitiy Category:	Activity Status:
Administration	Under Way
Project Number:	Project Title:
3060-R01	State Admin and Planning-R1
Projected Start Date:	Projected End Date:
06/01/2013	12/31/2020
Benefit Type: N/A	Completed Activity Actual End Date:
National Objective:	Responsible Organization:
N/A	Office of Community Development (OCD), Disaster

Overall	Jan 1 thru Mar 31, 2020	To Date
Total Projected Budget from All Sources	N/A	\$704,528.85
Total Budget	\$0.00	\$704,528.85
Total Obligated	\$0.00	\$704,528.85
Total Funds Drawdown	\$0.00	\$704,528.85
Program Funds Drawdown	\$0.00	\$704,528.85
Program Income Drawdown	\$0.00	\$0.00
Program Income Received	\$0.00	\$0.00
Total Funds Expended	\$0.00	\$711,542.18
Office of Community Development (OCD), Disaster	\$0.00	\$711,542.18
Most Impacted and Distressed Expended	\$0.00	\$0.00
Match Contributed	\$0.00	\$0.00

Ancillary Activities

Responsible Organization	Activity Type	Project #	Grantee Activity #	Activity Title	Program Income Account
Office of Community Development (OCD), Disaster Recovery Unit (DRU) - Admin	Administration	3060-R02	65TADM1002 - State Administration - R2	State Administration - R2	General Account
Office of Community Development (OCD), Disaster Recovery Unit (DRU) - Admin	Administration	3060-R04	65TADM1004 - State Administration - R4	State Administration - R4	General Account
Office of Community Development (OCD), Disaster Recovery Unit (DRU) - Admin	Administration	3060-R06	65TADM1006- State Administration - R6	State Administration - R6	General Account
Office of Community Development (OCD),	Administration	3060-R10	65TADM1010 - State Administration - R10	State Administration -	General Account



Responsible Organization	Activity Type	Project #	Grantee Activity #	Activity Title	Program Income Account
Disaster Recovery Unit (DRU) - Admin	Administration	3060-R10	65TADM1010 - State Administration - R10	R10	General Account

This activity is for overall state administration of the Isaac D-CDBG grant.

Location Description:

Across the affected and declared parishes from Isaac in the state

Activity Progress Narrative:

There were no expenditures this quarter.

Accomplishments Performance Measures

No Accomplishments Performance Measures

Beneficiaries Performance Measures

No Beneficiaries Performance Measures found.

Activity Locations

No Activity Locations found.

Other Funding Sources Budgeted - Detail

No Other Match Funding Sources Found

Other Funding Sources No Other Funding Sources Found Total Other Funding Sources



Activity Title:

State Technical Assistance - R1

Activitiy Category:	Activity Status:
Planning	Under Way
Project Number:	Project Title:
3060-R01	State Admin and Planning-R1
Projected Start Date:	Projected End Date:
06/01/2013	12/31/2020
Benefit Type: Area Benefit (Census)	Completed Activity Actual End Date:
National Objective:	Responsible Organization:
N/A	Office of Community Development (OCD), Disaster

Overall	Jan 1 thru Mar 31, 2020	To Date
Total Projected Budget from All Sources	N/A	\$22,379.78
Total Budget	\$0.00	\$22,379.78
Total Obligated	\$0.00	\$22,379.78
Total Funds Drawdown	\$0.00	\$22,379.78
Program Funds Drawdown	\$0.00	\$22,379.78
Program Income Drawdown	\$0.00	\$0.00
Program Income Received	\$0.00	\$0.00
Total Funds Expended	\$0.00	\$22,483.57
Office of Community Development (OCD), Disaster	\$0.00	\$22,483.57
Most Impacted and Distressed Expended	\$0.00	\$0.00
Match Contributed	\$0.00	\$0.00

Ancillary Activities

Responsible Organization	Activity Type	Project #	Grantee Activity #	Activity Title	Program Income Account
Office of Community Development (OCD), Disaster Recovery Unit (DRU) - Admin	Planning	3060-R04	65TITA1004 - State Technical Assistance - R4	State Technical Assistance - R4	General Account

Activity Description:

This activity is for overall technical assistance provided to grantees by the state for the establishment of recovery plans from Isaac.

Location Description:

In the affected and presidentially declared parishes from Isaac in the state

Activity Progress Narrative:

There were no expenditures this quarter.



Accomplishments Performance Measures			
	This Report Period	Cumulative Actual Total / Expected	
	Total	Total	
# of Plans or Planning Products	0	0/0	

	Benefic	Beneficiaries - Area Benefit Census		
	Low	Mod	Total	Low/Mod
# of Persons	360468	226315	1368979	42.86
LMI%:				42.86

Activity Locations

No Activity Locations found.

Other Funding Sources Budgeted - Detail

No Other Match Funding Sources Found

Other Funding Sources No Other Funding Sources Found Total Other Funding Sources Amount

Project # / 3060-R02 / State Admin and Planning-R2

Grantee Activity Number:	65TADM1002 - State Administration - R2
Activity Title:	State Administration - R2

Activitiy Category:	Activity Status:
Administration	Under Way
Project Number:	Project Title:
3060-R02	State Admin and Planning-R2
Projected Start Date:	Projected End Date:
06/01/2013	12/31/2020
Benefit Type: N/A	Completed Activity Actual End Date:
National Objective:	Responsible Organization:
N/A	Office of Community Development (OCD), Disaster

Overall Jan 1 thru Mar 31, 2020 To Date Total Projected Budget from All Sources N/A \$25,041.64 Total Budget \$0.00 \$25,041.64 Total Obligated \$0.00 \$25,041.64 Total Projected Budget from All Sources \$0.00 \$25,041.64 Total Obligated \$0.00 \$25,041.64 Total Funds Drawdown \$0.00 \$25,041.64



Program Funds Drawdown	\$0.00	\$25,041.64
Program Income Drawdown	\$0.00	\$0.00
Program Income Received	\$0.00	\$0.00
Total Funds Expended	\$0.00	\$25,041.64
Office of Community Development (OCD), Disaster	\$0.00	\$25,041.64
Most Impacted and Distressed Expended	\$0.00	\$0.00
Match Contributed	\$0.00	\$0.00

This activity is for overall state administration of the Isaac D-CDBG grant.

Location Description:

Across the affected and declared parishes from Isaac in the state

Activity Progress Narrative:

There were no expenditures this quarter.

Accomplishments Performance Measures

No Accomplishments Performance Measures

Beneficiaries Performance Measures

No Beneficiaries Performance Measures found.

Activity Locations

No Activity Locations found.

Other Funding Sources Budgeted - Detail No Other Match Funding Sources Found

Other Funding Sources No Other Funding Sources Found Total Other Funding Sources Amount

Project # / 3060-R04 / State Admin and Planning-R4

Grantee Activity Number:	65TADM1004 - State Administration - R4
Activity Title:	State Administration - R4

Activitiy Category:	Activity Status:
Administration	Under Way
Project Number:	Project Title:
3060-R04	State Admin and Planning-R4
Projected Start Date:	Projected End Date:
06/01/2013	12/31/2020
Benefit Type: N/A	Completed Activity Actual End Date:
National Objective:	Responsible Organization:
N/A	Office of Community Development (OCD), Disaster



Overall	Jan 1 thru Mar 31, 2020	To Date
Total Projected Budget from All Sources	N/A	\$100,253.57
Total Budget	\$0.00	\$100,253.57
Total Obligated	\$0.00	\$100,253.57
Total Funds Drawdown	\$0.00	\$100,253.57
Program Funds Drawdown	\$0.00	\$100,253.57
Program Income Drawdown	\$0.00	\$0.00
Program Income Received	\$0.00	\$0.00
Total Funds Expended	\$0.00	\$100,241.57
Office of Community Development (OCD), Disaster	\$0.00	\$100,241.57
Most Impacted and Distressed Expended	\$0.00	\$0.00
Match Contributed	\$0.00	\$0.00

This activity is for overall state administration of the Isaac D-CDBG grant.

Location Description:

Across the affected and declared parishes from Isaac in the state

Activity Progress Narrative:

There were no expenditures this quarter.

Accomplishments Performance Measures

No Accomplishments Performance Measures

Beneficiaries Performance Measures

No Beneficiaries Performance Measures found.

Activity Locations

No Activity Locations found.

Other Funding Sources Budgeted - Detail

No Other Match Funding Sources Found

Other Funding Sources No Other Funding Sources Found Total Other Funding Sources



Activity Title:

State Technical Assistance - R4

Activitiy Category:	Activity Status:
Planning	Under Way
Project Number:	Project Title:
3060-R04	State Admin and Planning-R4
Projected Start Date:	Projected End Date:
06/01/2013	12/31/2020
Benefit Type: Area Benefit (Census)	Completed Activity Actual End Date:
National Objective:	Responsible Organization:
N/A	Office of Community Development (OCD), Disaster

Overall	Jan 1 thru Mar 31, 2020	To Date
Total Projected Budget from All Sources	N/A	\$958.34
Total Budget	\$0.00	\$958.34
Total Obligated	\$0.00	\$958.34
Total Funds Drawdown	\$0.00	\$958.34
Program Funds Drawdown	\$0.00	\$958.34
Program Income Drawdown	\$0.00	\$0.00
Program Income Received	\$0.00	\$0.00
Total Funds Expended	\$0.00	\$958.34
Office of Community Development (OCD), Disaster	\$0.00	\$958.34
Most Impacted and Distressed Expended	\$0.00	\$0.00
Match Contributed	\$0.00	\$0.00

Activity Description:

This activity is for overall technical assistance provided to grantees by the state for the establishment of recovery plans from Isaac.

Location Description:

In the affected and presidentially declared parishes from Isaac in the state.

Activity Progress Narrative:

There were no expenditures this quarter.

Accomplishments Performance Measures

	This Report Period	Cumulative Actual Total / Expected	
	Total	Total	
# of Plans or Planning Products	0	0/0	



No Beneficiaries Performance Measures found.

Activity Locations

No Activity Locations found.

Other Funding Sources Budgeted - Detail No Other Match Funding Sources Found

Other Funding Sources No Other Funding Sources Found Total Other Funding Sources Amount

Project # / 3060-R06 / State Admin and Planning-R6

Grantee Activity Number:	65TADM1006- State Administration - R6
Activity Title:	State Administration - R6
Activitiy Category:	Activity Status:
Administration	Under Way
Project Number:	Project Title:

3060-R06State Admin and Planning-R6Projected Start Date:Projected End Date:06/01/201312/31/2020Benefit Type:
N/ACompleted Activity Actual End Date:NAitional Objective:Responsible Organization:N/AOffice of Community Development (OCD), Disaster

Overall	Jan 1 thru Mar 31, 2020	To Date
Total Projected Budget from All Sources	N/A	\$85,482.41
Total Budget	\$0.00	\$85,482.41
Total Obligated	\$0.00	\$85,482.41
Total Funds Drawdown	\$0.00	\$85,482.41
Program Funds Drawdown	\$0.00	\$85,482.41
Program Income Drawdown	\$0.00	\$0.00
Program Income Received	\$0.00	\$0.00
Total Funds Expended	\$0.00	\$85,482.41



Office of Community Development (OCD), Disaster	\$0.00	\$85,482.41
Most Impacted and Distressed Expended	\$0.00	\$0.00
Match Contributed	\$0.00	\$0.00

This activity is for overall state administration of the Isaac D-CDBG grant.

Location Description:

Across the affected and declared parishes from Isaac in the state.

Activity Progress Narrative:

There were no expenditures this quarter.

Accomplishments Performance Measures

No Accomplishments Performance Measures

Beneficiaries Performance Measures

No Beneficiaries Performance Measures found.

Activity Locations

No Activity Locations found.

Other Funding Sources Budgeted - Detail

No Other Match Funding Sources Found

Other Funding Sources No Other Funding Sources Found Total Other Funding Sources

Amount

Project # / 3060-R10 / State Admin and Planning-R10

Grantee Activity Number:65TADM1010 - State Administration - R10Activity Title:State Administration - R10

Activitiy Category:	Activity Status:
Administration	Under Way
Project Number:	Project Title:
3060-R10	State Admin and Planning-R10
Projected Start Date:	Projected End Date:
06/01/2013	12/31/2020
Benefit Type: N/A	Completed Activity Actual End Date:
National Objective:	Responsible Organization:
N/A	Office of Community Development (OCD), Disaster

Overall

Jan 1 thru Mar 31, 2020 To Date



Total Projected Budget from All Sources	N/A	\$336,985.63
Total Budget	\$0.00	\$336,985.63
Total Obligated	\$0.00	\$336,985.63
Total Funds Drawdown	\$0.00	\$336,985.63
Program Funds Drawdown	\$0.00	\$336,985.63
Program Income Drawdown	\$0.00	\$0.00
Program Income Received	\$0.00	\$0.00
Total Funds Expended	\$0.00	\$338,484.98
Office of Community Development (OCD), Disaster	\$0.00	\$338,484.98
Most Impacted and Distressed Expended	\$0.00	\$0.00
Match Contributed	\$0.00	\$0.00

This activity is for overall state administration of the Isaac D-CDBG grant.

Location Description:

Across the affected and declared parishes from Isaac in the state

Activity Progress Narrative:

No APA necessary. Updated Activity Block Flag; pending resolution by HUD. There were no expenditures this quarter.

Accomplishments Performance Measures

No Accomplishments Performance Measures

Beneficiaries Performance Measures

No Beneficiaries Performance Measures found.

Activity Locations

No Activity Locations found.

Other Funding Sources Budgeted - Detail

No Other Match Funding Sources Found

Other Funding Sources No Other Funding Sources Found Total Other Funding Sources





Activity Title:

State Technical Assistance - R10

Activitiy Category:	Activity Status:
Planning	Under Way
Project Number:	Project Title:
3060-R10	State Admin and Planning-R10
Projected Start Date:	Projected End Date:
06/01/2013	12/31/2020
Benefit Type: Area Benefit (Census)	Completed Activity Actual End Date:
National Objective:	Responsible Organization:
N/A	Office of Community Development (OCD), Disaster

Overall	Jan 1 thru Mar 31, 2020	To Date
Total Projected Budget from All Sources	N/A	\$882.12
Total Budget	\$0.00	\$882.12
Total Obligated	\$0.00	\$882.12
Total Funds Drawdown	\$0.00	\$882.12
Program Funds Drawdown	\$0.00	\$882.12
Program Income Drawdown	\$0.00	\$0.00
Program Income Received	\$0.00	\$0.00
Total Funds Expended	\$0.00	\$882.12
Office of Community Development (OCD), Disaster	\$0.00	\$882.12
Most Impacted and Distressed Expended	\$0.00	\$0.00
Match Contributed	\$0.00	\$0.00

Activity Description:

This activity is for overall technical assistance provided to grantees by the state for the establishment of recovery plans from Isaac.

Location Description:

In the affected and presidentially declared parishes from Isaac in the state

Activity Progress Narrative:

No APA necessary. Updated Activity Block Flag; pending resolution by HUD. There were no expenditures this quarter.

Accomplishments Performance Measures

	This Report Period	Cumulative Actual Total / Expected
	Total	Total
# of Plans or Planning Products	0	0/0



No Beneficiaries Performance Measures found.

Activity Locations

No Activity Locations found.

Other Funding Sources Budgeted - Detail No Other Match Funding Sources Found

Other Funding Sources No Other Funding Sources Found Total Other Funding Sources Amount

Project # / 3060-R14 / State Admin and Planning-R14

Grantee Activity Number:	65TADM1014 - State Administration - R14
Activity Title:	State Administration - R14

Activitiy Category:
Administration
Project Number:
3060-R14
Projected Start Date:
06/01/2013
Benefit Type: N/A
National Objective: N/A

Activity Status: Under Way Project Title: State Admin and Planning-R14 Projected End Date: 09/30/2020 Completed Activity Actual End Date:

Responsible Organization: Office of Community Development (OCD), Disaster

Overall Total Projected Budget from All Sources	Jan 1 thru Mar 31, 2020 N/A	To Date \$78,329.17
Total Budget	\$0.00	\$78,329.17
Total Obligated	\$0.00	\$78,329.17
Total Funds Drawdown	\$0.00	\$78,329.17
Program Funds Drawdown	\$0.00	\$78,329.17
Program Income Drawdown	\$0.00	\$0.00
Program Income Received	\$0.00	\$0.00
Total Funds Expended	\$0.00	\$78,329.17



Office of Community Development (OCD), Disaster	\$0.00	\$78,329.17
Most Impacted and Distressed Expended	\$0.00	\$0.00
Match Contributed	\$0.00	\$0.00

This activity is for overall state administration of the Isaac D-CDBG grant.

Location Description:

Across the affected and declared parishes from Isaac in the state

Activity Progress Narrative:

No APA necessary. Updated Activity Block Flag; pending resolution by HUD. There were no expenditures this quarter.

Accomplishments Performance Measures

No Accomplishments Performance Measures

Beneficiaries Performance Measures

No Beneficiaries Performance Measures found.

Activity Locations

No Activity Locations found.

Other Funding Sources Budgeted - Detail

No Other Match Funding Sources Found

Other Funding Sources No Other Funding Sources Found Total Other Funding Sources Amount

Project # / 3060-R15 / State Admin and Planning-R15

Grantee Activity Number:	65TADM1015 - State Administration - R15
Activity Title:	65TADM1015 - State Administration - R15

Activitiy Category:	Activity Status:
Administration	Under Way
Project Number:	Project Title:
3060-R15	State Admin and Planning-R15
Projected Start Date:	Projected End Date:
08/04/2017	06/30/2020
Benefit Type: N/A	Completed Activity Actual End Date:
National Objective:	Responsible Organization:
N/A	Office of Community Development (OCD), Disaster



Overall	Jan 1 thru Mar 31, 2020	To Date
Total Projected Budget from All Sources	N/A	\$366,194.56
Total Budget	\$0.00	\$366,194.56
Total Obligated	\$0.00	\$366,194.56
Total Funds Drawdown	\$0.00	\$366,194.56
Program Funds Drawdown	\$0.00	\$366,194.56
Program Income Drawdown	\$0.00	\$0.00
Program Income Received	\$0.00	\$0.00
Total Funds Expended	\$0.00	\$366,194.56
Office of Community Development (OCD), Disaster	\$0.00	\$366,194.56
Most Impacted and Distressed Expended	\$0.00	\$0.00
Match Contributed	\$0.00	\$0.00

Admin allocation for the Isaac grant

Location Description:

Parishes affected by Hurricane Isaac

Activity Progress Narrative:

No APA necessary. Updated Activity Block Flag; pending resolution by HUD. There were no expenditures this quarter.

Accomplishments Performance Measures

No Accomplishments Performance Measures

Beneficiaries Performance Measures

No Beneficiaries Performance Measures found.

Activity Locations

No Activity Locations found.

Other Funding Sources Budgeted - Detail

No Other Match Funding Sources Found

Other Funding Sources No Other Funding Sources Found Total Other Funding Sources

Amount

Project # / 3060-R15 (Ext) / State Admin and Planning-R15 (Ext)

Grantee Activity Number:	65TADM1015 - State Administration - R15 (Ext)
Activity Title:	65TADM1015 - State Administration - R15 (Ext)

Activitiy Category:

Activity Status:



Administration	Under Way
Project Number:	Project Title:
3060-R15 (Ext)	State Admin and Planning-R15 (Ext)
Projected Start Date:	Projected End Date:
04/01/2019	09/30/2022
Benefit Type: N/A	Completed Activity Actual End Date:
National Objective:	Responsible Organization:
N/A	Office of Community Development (OCD), Disaster

Overall	Jan 1 thru Mar 31, 2020	To Date
Total Projected Budget from All Sources	N/A	\$628,926.43
Total Budget	(\$100,000.00)	\$628,926.43
Total Obligated	(\$100,000.00)	\$628,926.43
Total Funds Drawdown	\$80,487.80	\$229,008.56
Program Funds Drawdown	\$80,487.80	\$229,008.56
Program Income Drawdown	\$0.00	\$0.00
Program Income Received	\$0.00	\$0.00
Total Funds Expended	\$80,487.80	\$229,008.56
Office of Community Development (OCD), Disaster	\$80,487.80	\$229,008.56
Most Impacted and Distressed Expended	\$0.00	\$0.00
Match Contributed	\$0.00	\$0.00

Isaac Extension Activity: Admin allocation for the Isaac grant

Location Description:

Parishes affected by Hurricane Isaac

Activity Progress Narrative:

APA 15 approved March 9, 2020. Funds were moved to 65VSSD1201 - Isaac Soft Second Mortgage (Ext). No APA necessary. Updated Activity Block Flag; pending resolution by HUD. Expenditures this quarter were for state administrative expenses of the Isaac grant for Round 15 (Ext).

Accomplishments Performance Measures

No Accomplishments Performance Measures



No Beneficiaries Performance Measures found.

Activity Locations

No Activity Locations found.

Other Funding Sources Budgeted - Detail

No Other Match Funding Sources Found

Other Funding Sources No Other Funding Sources Found Total Other Funding Sources



Grantee Activity Number: Activity Title:

65TITA1015 - State TA - R15 (Ext) 65TITA1015 - State TA - R15 (Ext

Activitiy Category: Planning

Project Number: 3060-R15 (Ext) Projected Start Date: 08/14/2017 Benefit Type:

Area Benefit (Census)

National Objective: N/A

Activity Status: Under Way Project Title: State Admin and Planning-R15 (Ext) Projected End Date: 06/30/2020 Completed Activity Actual End Date:

Responsible Organization:

Office of Community Development (OCD), Disaster

Overall	Jan 1 thru Mar 31, 2020	To Date
Total Projected Budget from All Sources	N/A	\$0.00
Total Budget	\$0.00	\$0.00
Total Obligated	\$0.00	\$0.00
Total Funds Drawdown	\$0.00	\$0.00
Program Funds Drawdown	\$0.00	\$0.00
Program Income Drawdown	\$0.00	\$0.00
Program Income Received	\$0.00	\$0.00
Total Funds Expended	\$0.00	\$0.00
Office of Community Development (OCD), Disaster	\$0.00	\$0.00
Most Impacted and Distressed Expended	\$0.00	\$0.00
Match Contributed	\$0.00	\$0.00

Activity Description:

Isaac Extension Activity: Technical assistance to subrecipients

Location Description:

Throughout parishes affected by Hurricane Isaac

Activity Progress Narrative:

No APA necessary. These were activities that were never used and all metrics/budgets, etc. have been removed from them. Updated Activity Block Flag with comments "These were activities that were never used and all metrics/budgets, etc. have been removed from them." Pending resolution by HUD.

Accomplishments Performance Measures

No Accomplishments Performance Measures



No Beneficiaries Performance Measures found.

Activity Locations

No Activity Locations found.

Other Funding Sources Budgeted - Detail

No Other Match Funding Sources Found

Other Funding Sources No Other Funding Sources Found Total Other Funding Sources Amount

Project # / 3061-R01 / St. John the Baptist Allocation-R1

Grantee Activity Number:	48USJB1001 - St. John - Admin - R1
Activity Title:	St. John the Baptist - Administration - R1

Activitiy Category:	Activity Status:
Administration	Under Way
Project Number:	Project Title:
3061-R01	St. John the Baptist Allocation-R1
Projected Start Date:	Projected End Date:
05/01/2013	09/30/2020
Benefit Type: N/A	Completed Activity Actual End Date:
National Objective:	Responsible Organization:
N/A	St. John the Baptist Parish

Overall	Jan 1 thru Mar 31, 2020	To Date
Total Projected Budget from All Sources	N/A	\$56,806.87
Total Budget	\$0.00	\$56,806.87
Total Obligated	\$0.00	\$56,806.87
Total Funds Drawdown	\$0.00	\$56,806.87
Program Funds Drawdown	\$0.00	\$56,806.87
Program Income Drawdown	\$0.00	\$0.00
Program Income Received	\$0.00	\$0.00
Total Funds Expended	\$0.00	\$56,806.87
St. John the Baptist Parish	\$0.00	\$56,806.87
Most Impacted and Distressed Expended	\$56,806.87	\$56,806.87
Match Contributed	\$0.00	\$0.00



Ancillary Activities

Responsible Organization	Activity Type	Project #	Grantee Activity #	Activity Title	Program Income Account
St. John the Baptist Parish	Administration	3061-R02	48USJB1002 - St. John - Admin - R2	St. John the Baptist - Administration - R2	General Account
St. John the Baptist Parish	Administration	3061-R04	48USJB1004 - St. John - Admin - R4	St. John the Baptist - Administration - R4	General Account
St. John the Baptist Parish	Administration	3061-R06	48USJB1006 - St. John - Admin - R6	St. John the Baptist - Administration - R6	General Account

Activity Description:

This activity is for overall parish administration of the St. John the Baptist Isaac D-CDBG grant.

Location Description:

Across St. John the Baptist Parish

Activity Progress Narrative:

There were no expenditures this quarter. MID expenditures were entered to reconcile the "To Date" expended numbers in the QPR.

Accomplishments Performance Measures

No Accomplishments Performance Measures

Beneficiaries Performance Measures

No Beneficiaries Performance Measures found.

Activity Locations

No Activity Locations found.

Other Funding Sources Budgeted - Detail

No Other Match Funding Sources Found

Other Funding Sources No Other Funding Sources Found Total Other Funding Sources Amount

Project # / 3061-R02 / St. John the Baptist Allocation-R2

Grantee Activity Number:	48USJB1002 - St. John - Admin - R2
Activity Title:	St. John the Baptist - Administration - R2
Activitiy Category:	Activity Status:
Administration	Under Way
Project Number:	Project Title:
3061-R02	St. John the Baptist Allocation-R2
Projected Start Date:	Projected End Date:
05/01/2013	09/30/2020
Benefit Type: N/A	Completed Activity Actual End Date:



Responsible Organization:

St. John the Baptist Parish

Overall	Jan 1 thru Mar 31, 2020	To Date
Total Projected Budget from All Sources	N/A	\$49,908.73
Total Budget	\$0.00	\$49,908.73
Total Obligated	\$0.00	\$49,908.73
Total Funds Drawdown	\$0.00	\$49,908.73
Program Funds Drawdown	\$0.00	\$49,908.73
Program Income Drawdown	\$0.00	\$0.00
Program Income Received	\$0.00	\$0.00
Total Funds Expended	\$0.00	\$49,908.73
St. John the Baptist Parish	\$0.00	\$49,908.73
Most Impacted and Distressed Expended	\$49,908.73	\$49,908.73
Match Contributed	\$0.00	\$0.00

Activity Description:

This activity is for overall parish administration of the St. John the Baptist Isaac D-CDBG grant.

Location Description:

Across St. John the Baptist Parish

Activity Progress Narrative:

There were no expenditures this quarter. MID expenditures were entered to reconcile the "To Date" expended numbers in the QPR.

Accomplishments Performance Measures

No Accomplishments Performance Measures

Beneficiaries Performance Measures

No Beneficiaries Performance Measures found.

Activity Locations

No Activity Locations found.

Other Funding Sources Budgeted - Detail

No Other Match Funding Sources Found



No Other Funding Sources Found Total Other Funding Sources





Activity Title:

St. John - Homeowner Rehab - LMI - 48USJB1101

Activitiy Category:	Activity Status:
Rehabilitation/reconstruction of residential structures	Under Way
Project Number:	Project Title:
3061-R02	St. John the Baptist Allocation-R2
Projected Start Date:	Projected End Date:
12/30/2014	09/30/2020
Benefit Type: Direct Benefit (Households)	Completed Activity Actual End Date:
National Objective:	Responsible Organization:
Low/Mod	St. John the Baptist Parish

Overall	Jan 1 thru Mar 31, 2020	To Date
Total Projected Budget from All Sources	N/A	\$476,316.00
Total Budget	\$0.00	\$476,316.00
Total Obligated	\$0.00	\$476,316.00
Total Funds Drawdown	\$0.00	\$476,316.00
Program Funds Drawdown	\$0.00	\$476,316.00
Program Income Drawdown	\$0.00	\$0.00
Program Income Received	\$0.00	\$0.00
Total Funds Expended	\$0.00	\$476,316.00
St. John the Baptist Parish	\$0.00	\$476,316.00
Most Impacted and Distressed Expended	\$476,316.00	\$476,316.00
Match Contributed	\$0.00	\$0.00

Ancillary Activities

Responsible Organization	Activity Type	Project #	Grantee Activity #	Activity Title	Program Income Account
St. John the Baptist Parish	Rehabilitation/reconstru ction of residential	3061-R02	48USJB1102 - St. John - Homeowner Rehab -	St. John - Homeowner Rehab - UN -	General Account
	structures		UN	48USJB1102	
St. John the Baptist Parish	Rehabilitation/reconstru ction of residential structures	3061-R02	48USJB1105 - Home Rehab LMI 2 - St. John	St. John - Home Rehab LMI 2 - 48USJB1105	General Account
St. John the Baptist Parish	Rehabilitation/reconstru ction of residential structures	3061-R02	48USJB1106 - Home Rehab UN 2 - St. John	St. John - Home Rehab UN 2 - 48USJB1106	General Account
St. John the Baptist Parish	Rehabilitation/reconstru ction of residential structures	3061-R06	48USJB1109 - Home Rehab LMI 3 -St.John	St. John - Home Rehab LMI 3- 48USJB1109	General Account
St. John the Baptist Parish	Rehabilitation/reconstru ction of residential structures	3061-R06	48USJB1110 - Home Rehab UN 3 - St. John	St. John - Home Rehab UN 3 - 48USJB1110	General Account
St. John the Baptist Parish	Rehabilitation/reconstru ction of residential structures	3061-R04	48USJB1113 - Home Rehab LMI 4 - St. John	St. John - Home Rehab LMI 4 - 48USJB1113	General Account
St. John the Baptist Parish	Rehabilitation/reconstru ction of residential	3061-R05	48USJB1114 - Home Rehab LMI 3 -St.John	St. John - Home Rehab LMI 3-	General Account



Responsible Organization	Activity Type	Project #	Grantee Activity #	Activity Title	Program Income Account
St. John the Baptist Parish	structures	3061-R05	48USJB1114 - Home Rehab LMI 3 -St.John	48USJB1114	General Account

This Program will provide rehabilition and reconstruction to homeowners who sustained property damage during Hurricane Isaac. These obligated funds are for program development and application intake for the part of the program for LMI beneficiaries.

Location Description:

Throughout St. John the Baptist Parish

Activity Progress Narrative:

There were no expenditures in this activity this quarter. MID expenditures were entered to reconcile the "To Date" expended numbers in the QPR.

Accomplishments Performance Measures

	This Report Period	Cumulative Actual Total / Expected
	Total	Total
# of Properties	0	0/0
	This Report Period	Cumulative Actual Total / Expected
	Total	Total
# of Housing Units	0	0/0
# of Singlefamily Units	0	0/0

Beneficiaries Performance Measures

	This Report Period			Cumulative Actual Total / Expected			
	Low	Mod	Total	Low	Mod	Total	Low/Mod
# of Households	0	0	0	0/0	0/0	0/0	0
# Owner Households	0	0	0	0/0	0/0	0/0	0

Activity Locations

No Activity Locations found.

Other Funding Sources Budgeted - Detail

No Other Match Funding Sources Found

Other Funding Sources

No Other Funding Sources Found Total Other Funding Sources



Activity Title:

St. John - Homeowner Rehab - UN - 48USJB1102

Activitiy Category:	Activity Status:
Rehabilitation/reconstruction of residential structures	Cancelled
Project Number:	Project Title:
3061-R02	St. John the Baptist Allocation-R2
Projected Start Date:	Projected End Date:
12/30/2014	09/01/2019
Benefit Type: Direct Benefit (Households)	Completed Activity Actual End Date:
National Objective:	Responsible Organization:
Urgent Need	St. John the Baptist Parish

Overall	Jan 1 thru Mar 31, 2020	To Date
Total Projected Budget from All Sources	N/A	\$0.00
Total Budget	\$0.00	\$0.00
Total Obligated	\$0.00	\$0.00
Total Funds Drawdown	\$0.00	\$0.00
Program Funds Drawdown	\$0.00	\$0.00
Program Income Drawdown	\$0.00	\$0.00
Program Income Received	\$0.00	\$0.00
Total Funds Expended	\$0.00	\$0.00
St. John the Baptist Parish	\$0.00	\$0.00
Most Impacted and Distressed Expended	\$0.00	\$0.00
Match Contributed	\$0.00	\$0.00

Activity Description:

This Program will provide rehabilition and reconstruction to homeowners who sustained property damage during Hurricane Isaac. These obligated funds are for program development and application intake for the part of the program for Urgent Need beneficiaries.

Location Description:

Throughout St. John the Baptist Parish

Activity Progress Narrative:

There were no expenditures this quarter.

Accomplishments Performance Measures

	This Report Period	Cumulative Actual Total / Expected
	Total	Total
# of Properties	0	0/0



	This Report Period	Cumulative Actual Total / Expected
	Total	Total
# of Housing Units	0	0/0
# of Singlefamily Units	0	0/0

		This Report Period			Cumulative Actual Total / Expected		
	Low	Mod	Total	Low	Mod	Total	Low/Mod
# of Households	0	0	0	0/0	0/0	0/0	0
# Owner Households	0	0	0	0/0	0/0	0/0	0

Activity Locations

No Activity Locations found.

Other Funding Sources Budgeted - Detail

No Other Match Funding Sources Found

Other Funding Sources

No Other Funding Sources Found Total Other Funding Sources



Grantee Activity Number: Activity Title:

Activitiy Category:

Rehabilitation/reconstruction of residential structures

Project Number:

3061-R02

Projected Start Date:

12/30/2014

Benefit Type: Direct Benefit (Households)

National Objective:

Low/Mod

Activity Status:

Under Way **Project Title:** St. John the Baptist Allocation-R2 **Projected End Date:** 09/30/2020 **Completed Activity Actual End Date:**

Responsible Organization:

St. John the Baptist Parish

Overall	Jan 1 thru Mar 31, 2020	To Date
Total Projected Budget from All Sources	N/A	\$86,483.00
Total Budget	\$0.00	\$86,483.00
Total Obligated	\$0.00	\$86,483.00
Total Funds Drawdown	\$0.00	\$86,483.00
Program Funds Drawdown	\$0.00	\$86,483.00
Program Income Drawdown	\$0.00	\$0.00
Program Income Received	\$0.00	\$0.00
Total Funds Expended	\$0.00	\$65,691.75
St. John the Baptist Parish	\$0.00	\$65,691.75
Most Impacted and Distressed Expended	\$0.00	\$0.00
Match Contributed	\$0.00	\$0.00

Ancillary Activities

Responsible Organization	Activity Type	Project #	Grantee Activity #	Activity Title	Program Income Account
St. John the Baptist Parish	Rehabilitation/reconstru ction of residential structures	3061-R02	48USJB1104 -St. John - Elevation - UN	St. John - Elevation - UN - 48USJB1104	General Account
St. John the Baptist Parish	Rehabilitation/reconstru ction of residential structures	3061-R02	48USJB1107 - Elevation LMI 2 - St. John	St. John - Elevation LMI 2 - 48USB1107	General Account
St. John the Baptist Parish	Rehabilitation/reconstru ction of residential structures	3061-R02	48USJB1108 - Elevation UN 2 - St. John	St. John - Elevation UN 2 - 48USJB1108	General Account
St. John the Baptist Parish	Rehabilitation/reconstru ction of residential structures	3061-R06	48USJB1111 - Elevation LMI 3 - St. John	St. John - Elevation LMI 3 - 48USJB1111	General Account
St. John the Baptist Parish	Rehabilitation/reconstru ction of residential structures	3061-R06	48USJB1115- Elevation UN 3 - St. John	St. John - Elevation UN 3 - 48USJB1115	General Account

Activity Description:

This Program is designed to elevate properties that were damaged during Hurrican Isaac by at least 1 foot above the latest flood elevation issued by FEMA. These obligated funds are for program development and application intake for LMI beneficiaries.



Location Description:

Throughout St. John the Baptist Parish

Activity Progress Narrative:

There were no expenditures this quarter.

Accomplishments Performance Measures

	This Report Period	Cumulative Actual Total / Expected
	Total	Total
# of Properties	0	0/0
# of Elevated Structures	0	0/0

	This Report Period	Cumulative Actual Total / Expected
	Total	Total
# of Housing Units	0	0/0
# of Singlefamily Units	0	0/0

Beneficiaries Performance Measures

		This Report Pe	riod	Cumula	tive Actual Tota	I / Expected	
	Low	Mod	Total	Low	Mod	Total	Low/Mod
# of Households	0	0	0	0/0	0/0	0/0	0
# Owner Households	0	0	0	0/0	0/0	0/0	0

Activity Locations

No Activity Locations found.

Other Funding Sources Budgeted - Detail

No Other Match Funding Sources Found

Other Funding Sources

No Other Funding Sources Found Total Other Funding Sources





Grantee Activity Number: Activity Title:

Activitiy Category:

Rehabilitation/reconstruction of residential structures

Project Number:

3061-R02

Projected Start Date:

12/30/2014

Benefit Type: Direct Benefit (Households)

National Objective:

Urgent Need

Activity Status: Cancelled Project Title: St. John the Baptist Allocation-R2 Projected End Date: 09/01/2019 Completed Activity Actual End Date:

Responsible Organization:

St. John the Baptist Parish

Overall	Jan 1 thru Mar 31, 2020	To Date
Total Projected Budget from All Sources	N/A	\$0.00
Total Budget	\$0.00	\$0.00
Total Obligated	\$0.00	\$0.00
Total Funds Drawdown	\$0.00	\$0.00
Program Funds Drawdown	\$0.00	\$0.00
Program Income Drawdown	\$0.00	\$0.00
Program Income Received	\$0.00	\$0.00
Total Funds Expended	\$0.00	\$0.00
St. John the Baptist Parish	\$0.00	\$0.00
Most Impacted and Distressed Expended	\$0.00	\$0.00
Match Contributed	\$0.00	\$0.00

Activity Description:

This Program is designed to elevate properties that were damaged during Hurrican Isaac by at least 1 foot above the latest flood elevation issued by FEMA. These obligated funds are for program development and application intake for Urgent Need beneficiaries.

Location Description:

Throughout St. John the Baptist Parish

Activity Progress Narrative:

There were no expenditures this quarter.

Accomplishments Performance Measures

	This Report Period	Cumulative Actual Total / Expected
	Total	Total
# of Properties	0	0/0
# of Elevated Structures	0	0/0



	This Report Period	Cumulative Actual Total / Expected
	Total	Total
# of Housing Units	0	0/0
# of Singlefamily Units	0	0/0

		This Report Pe	riod	Cumula	tive Actual Tota	I / Expected	
	Low	Mod	Total	Low	Mod	Total	Low/Mod
# of Households	0	0	0	0/0	0/0	0/0	0
# Owner Households	0	0	0	0/0	0/0	0/0	0

Activity Locations

No Activity Locations found.

Other Funding Sources Budgeted - Detail

No Other Match Funding Sources Found

Other Funding Sources

No Other Funding Sources Found Total Other Funding Sources



Grantee Activity Number: Activity Title:

Activitiy Category:

Rehabilitation/reconstruction of residential structures

Project Number:

3061-R02

Projected Start Date:

02/12/2014

Benefit Type: Direct Benefit (Households)

National Objective:

Low/Mod

Activity Status:

Under Way **Project Title:** St. John the Baptist Allocation-R2 **Projected End Date:** 09/30/2020 **Completed Activity Actual End Date:**

Responsible Organization:

St. John the Baptist Parish

Overall	Jan 1 thru Mar 31, 2020	To Date
Total Projected Budget from All Sources	N/A	\$815,653.58
Total Budget	\$0.00	\$815,653.58
Total Obligated	\$0.00	\$815,653.58
Total Funds Drawdown	\$0.00	\$815,653.58
Program Funds Drawdown	\$0.00	\$815,653.58
Program Income Drawdown	\$0.00	\$0.00
Program Income Received	\$0.00	\$0.00
Total Funds Expended	\$0.00	\$815,653.58
St. John the Baptist Parish	\$0.00	\$815,653.58
Most Impacted and Distressed Expended	\$815,653.58	\$815,653.58
Match Contributed	\$0.00	\$0.00

Activity Description:

This Program will provide rehabilition and reconstruction to homeowners who sustained property damage during Hurricane Isaac. These obligated funds are for program development and application intake for the part of the program for LMI beneficiaries.

Location Description:

Throughout St. John the Baptist Parish

Activity Progress Narrative:

There were no expenditures in this activity this quarter. MID expenditures were entered to reconcile the "To Date" expended numbers in the QPR.

Accomplishments Performance Measures

	This Report Period	Cumulative Actual Total / Expected
	Total	Total
# of Housing Units	0	0/0
# of Singlefamily Units	0	0/0



	т	his Report Peri	iod	Cumula	tive Actual Tota	I / Expected	
	Low	Mod	Total	Low	Mod	Total	Low/Mod
# of Households	0	0	0	0/0	0/0	0/0	0
# Owner Households	0	0	0	0/0	0/0	0/0	0

Activity Locations

No Activity Locations found.

Other Funding Sources Budgeted - Detail

No Other Match Funding Sources Found

Other Funding Sources No Other Funding Sources Found

Total Other Funding Sources



Grantee Activity Number: Activity Title:

Activitiy Category:

Rehabilitation/reconstruction of residential structures

Project Number:

3061-R02

Projected Start Date:

02/12/2014

Benefit Type: Direct Benefit (Households)

National Objective:

Urgent Need

Activity Status: Cancelled Project Title: St. John the Baptist Allocation-R2 Projected End Date: 09/01/2019 Completed Activity Actual End Date:

Responsible Organization:

St. John the Baptist Parish

Overall	Jan 1 thru Mar 31, 2020	To Date
Total Projected Budget from All Sources	N/A	\$0.00
Total Budget	\$0.00	\$0.00
Total Obligated	\$0.00	\$0.00
Total Funds Drawdown	\$0.00	\$0.00
Program Funds Drawdown	\$0.00	\$0.00
Program Income Drawdown	\$0.00	\$0.00
Program Income Received	\$0.00	\$0.00
Total Funds Expended	\$0.00	\$0.00
St. John the Baptist Parish	\$0.00	\$0.00
Most Impacted and Distressed Expended	\$0.00	\$0.00
Match Contributed	\$0.00	\$0.00

Activity Description:

This Program will provide rehabilition and reconstruction to homeowners who sustained property damage during Hurricane Isaac. These obligated funds are for program development and application intake for the part of the program for LMI beneficiaries.

Location Description:

Throughout St. John the Baptist Parish

Activity Progress Narrative:

There were no expenditures this quarter.

Accomplishments Performance Measures

	This Report Period	Cumulative Actual Total / Expected
	Total	Total
# of Housing Units	0	0/0
# of Singlefamily Units	0	0/0



		This Report Period		Cumula	Cumulative Actual Total / Expected		
	Low	Mod	Total	Low	Mod	Total	Low/Mod
# of Households	0	0	0	0/0	0/0	0/0	0
# Owner Households	0	0	0	0/0	0/0	0/0	0

Activity Locations

No Activity Locations found.

Other Funding Sources Budgeted - Detail

No Other Match Funding Sources Found

Other Funding Sources No Other Funding Sources Found Total Other Funding Sources



Activitiy Category:

Rehabilitation/reconstruction of residential structures

Project Number:

3061-R02

Projected Start Date:

02/12/2014

Benefit Type: Direct Benefit (Households)

National Objective:

Low/Mod

Activity Status:

Under Way **Project Title:** St. John the Baptist Allocation-R2 **Projected End Date:** 09/30/2020 **Completed Activity Actual End Date:**

Responsible Organization:

St. John the Baptist Parish

Overall	Jan 1 thru Mar 31, 2020	To Date
Total Projected Budget from All Sources	N/A	\$142,517.39
Total Budget	\$0.00	\$142,517.39
Total Obligated	\$0.00	\$142,517.39
Total Funds Drawdown	\$0.00	\$142,517.39
Program Funds Drawdown	\$0.00	\$142,517.39
Program Income Drawdown	\$0.00	\$0.00
Program Income Received	\$0.00	\$0.00
Total Funds Expended	\$0.00	\$142,517.39
St. John the Baptist Parish	\$0.00	\$142,517.39
Most Impacted and Distressed Expended	\$142,517.39	\$142,517.39
Match Contributed	\$0.00	\$0.00

Activity Description:

This program is designed to elevate properties that were damaged during Hurricane Isaac by at least 1 foot above the latest flood elevation issued by FEMA. These obligated funds are for program development and application intake for LMI beneficiaries.

Location Description:

Throughout St. John the Baptist Parish, LA

Activity Progress Narrative:

There were no expenditures in this activity this quarter. MID expenditures were entered to reconcile the "To Date" expended numbers in the QPR.

	This Report Period	Cumulative Actual Total / Expected
	Total	Total
# of Housing Units	0	0/0
# of Singlefamily Units	0	0/0



	This Report Period		Cumula	Cumulative Actual Total / Expected			
	Low	Mod	Total	Low	Mod	Total	Low/Mod
# of Households	0	0	0	0/0	0/0	0/0	0
# Owner Households	0	0	0	0/0	0/0	0/0	0

Activity Locations

No Activity Locations found.

Other Funding Sources Budgeted - Detail

No Other Match Funding Sources Found

Other Funding Sources No Other Funding Sources Found

Total Other Funding Sources



Activitiy Category:

Rehabilitation/reconstruction of residential structures

Project Number:

3061-R02

Projected Start Date:

02/12/2014

Benefit Type: Direct Benefit (Households)

National Objective:

Urgent Need

Activity Status: Cancelled Project Title: St. John the Baptist Allocation-R2 Projected End Date: 09/01/2019 Completed Activity Actual End Date:

Responsible Organization:

St. John the Baptist Parish

Overall	Jan 1 thru Mar 31, 2020	To Date
Total Projected Budget from All Sources	N/A	\$0.00
Total Budget	\$0.00	\$0.00
Total Obligated	\$0.00	\$0.00
Total Funds Drawdown	\$0.00	\$0.00
Program Funds Drawdown	\$0.00	\$0.00
Program Income Drawdown	\$0.00	\$0.00
Program Income Received	\$0.00	\$0.00
Total Funds Expended	\$0.00	\$0.00
St. John the Baptist Parish	\$0.00	\$0.00
Most Impacted and Distressed Expended	\$0.00	\$0.00
Match Contributed	\$0.00	\$0.00

Activity Description:

This program is designed to elevate properties that were damaged during Hurricane Isaac by at least 1 foot above the latest flood elevation issued by FEMA. These obligated funds are for program development and application intake for UN beneficiaries.

Location Description:

Throughout St. John the Baptist Parish

Activity Progress Narrative:

There were no expenditures this quarter.

	This Report Period	Cumulative Actual Total / Expected
	Total	Total
# of Housing Units	0	0/0
# of Singlefamily Units	0	0/0



		This Report Period		Cumula	Cumulative Actual Total / Expected		
	Low	Mod	Total	Low	Mod	Total	Low/Mod
# of Households	0	0	0	0/0	0/0	0/0	0
# Owner Households	0	0	0	0/0	0/0	0/0	0

Activity Locations

No Activity Locations found.

Other Funding Sources Budgeted - Detail

No Other Match Funding Sources Found

Other Funding Sources No Other Funding Sources Found Total Other Funding Sources



Activity Title:

St. John - Homebuyer Assist 2 - 48USJB1202

Activitiy Category:

Homeownership Assistance to low- and moderate-income **Project Number:**

3061-R02

Projected Start Date: 02/12/2014

Benefit Type: Direct Benefit (Households)

National Objective: Low/Mod

Activity Status: Under Way Project Title: St. John the Baptist Allocation-R2 Projected End Date: 09/30/2020

Completed Activity Actual End Date:

Responsible Organization:

St. John the Baptist Parish

Overall	Jan 1 thru Mar 31, 2020	To Date
Total Projected Budget from All Sources	N/A	\$255,928.50
Total Budget	\$0.00	\$255,928.50
Total Obligated	\$0.00	\$255,928.50
Total Funds Drawdown	\$0.00	\$255,928.50
Program Funds Drawdown	\$0.00	\$255,928.50
Program Income Drawdown	\$0.00	\$0.00
Program Income Received	\$0.00	\$0.00
Total Funds Expended	\$0.00	\$255,928.50
St. John the Baptist Parish	\$0.00	\$255,928.50
Most Impacted and Distressed Expended	\$255,928.50	\$255,928.50
Match Contributed	\$0.00	\$0.00

Ancillary Activities

Responsible Organization	Activity Type	Project #	Grantee Activity #	Activity Title	Program Income Account
St. John the Baptist Parish	Homeownership Assistance to low- and moderate-income	3061-R04	48USJB1201 - St. John - Homebuyer Assist	St. John - Homebuyer Assist - 48USJB1201	General Account
St. John the Baptist Parish	Homeownership Assistance to low- and moderate-income	3061-R06	48USJB1203 - Housing Assist 3 - St. John	St. John - Housing Assist 3 - 48USJB1203	General Account

Activity Description:

This activity will provide grants to eligible homeowners to assist in rehabbing their homes from damages caused by Hurricane Isaac. This activity will be administered by the Louisiana Housing Corporation.

Location Description:

Throughout St. John the Baptist Parish



Activity Progress Narrative:

There were no expenditures in this activity this quarter. MID expenditures were entered to reconcile the "To Date" expended numbers in the QPR.

Accomplishments Performance Measures

	This Report Period	Cumulative Actual Total / Expected
	Total	Total
# of Housing Units	0	0/0
# of Singlefamily Units	0	0/0

Beneficiaries Performance Measures

		This Report Period		Cumula	Cumulative Actual Total / Expected		
	Low	Mod	Total	Low	Mod	Total	Low/Mod
# of Households	0	0	0	0/0	0/0	0/0	0
# Owner Households	0	0	0	0/0	0/0	0/0	0

Activity Locations

No Activity Locations found.

Other Funding Sources Budgeted - Detail

No Other Match Funding Sources Found

Other Funding Sources No Other Funding Sources Found Total Other Funding Sources



48USJB1502 - Sm Rental LMI 2 - St. John St. John - Sm Rental LMII 2 - 48USJB1502

Activitiy Category:

Rehabilitation/reconstruction of residential structures

Project Number:

3061-R02

Projected Start Date:

02/12/2014

Benefit Type: Direct Benefit (Households)

National Objective:

Low/Mod

Activity Status:

Under Way **Project Title:** St. John the Baptist Allocation-R2 **Projected End Date:** 09/30/2020 **Completed Activity Actual End Date:**

Responsible Organization:

St. John the Baptist Parish

Overall	Jan 1 thru Mar 31, 2020	To Date
Total Projected Budget from All Sources	N/A	\$115,713.76
Total Budget	\$0.00	\$115,713.76
Total Obligated	\$0.00	\$115,713.76
Total Funds Drawdown	\$0.00	\$115,713.76
Program Funds Drawdown	\$0.00	\$115,713.76
Program Income Drawdown	\$0.00	\$0.00
Program Income Received	\$0.00	\$0.00
Total Funds Expended	\$0.00	\$115,713.76
St. John the Baptist Parish	\$0.00	\$115,713.76
Most Impacted and Distressed Expended	\$115,713.76	\$115,713.76
Match Contributed	\$0.00	\$0.00

Ancillary Activities

Responsible Organization	Activity Type	Project #	Grantee Activity #	Activity Title	Program Income Account
St. John the Baptist Parish	Rehabilitation/reconstru ction of residential structures	3061-R04	48USJB1501 - St. John - Sm Rental - LMI	St. John - Sm Rental - LMI - 48USJB1501	General Account
St. John the Baptist Parish	Rehabilitation/reconstru ction of residential structures	3061-R06	48USJB1503 - Sm Rental LMI 3 - St. John	St. John - Sm Rental LMI 3 - 48USJB1503	General Account

Activity Description:

This Program is designed to provide rehabilitation or reconstruction to Owners of one to four unit rental properties who sustained damage during Hurricane Isaac. These obligated funds are for program development and application intake for LMI beneficiaries.

Location Description:

Throughout St. John the Baptist Parish, LA

Activity Progress Narrative:

There were no expenditures in this activity this quarter. MID expenditures were entered to reconcile the "To Date" expended numbers in the QPR.





Accomplishments Performance Measures

	This Report Period	Cumulative Actual Total / Expected
	Total	Total
# of Housing Units	0	0/0
# of Multifamily Units	0	0/0

Beneficiaries Performance Measures

		This Report Period		Cumula	Cumulative Actual Total / Expected		
	Low	Mod	Total	Low	Mod	Total	Low/Mod
# of Households	0	0	0	0/0	0/0	0/0	0
# Renter Households	0	0	0	0/0	0/0	0/0	0

Activity Locations

No Activity Locations found.

Other Funding Sources Budgeted - Detail No Other Match Funding Sources Found

Other Funding Sources

No Other Funding Sources Found Total Other Funding Sources Amount

Project # / 3061-R04 / St. John the Baptist Allocation-R4

Grantee Activity Number:	48USJB1004 - St. John - Admin - R4
Activity Title:	St. John the Baptist - Administration - R4

Activitiy Category:	Activity Status:
Administration	Under Way
Project Number:	Project Title:
3061-R04	St. John the Baptist Allocation-R4
Projected Start Date:	Projected End Date:
12/30/2014	09/30/2020
Benefit Type: N/A	Completed Activity Actual End Date:
National Objective:	Responsible Organization:
N/A	St. John the Baptist Parish

Overall Total Projected Budget from All Sources	Jan 1 thru Mar 31, 2020 N/A	To Date \$43,295.16
Total Budget	\$0.00	\$43,295.16
Total Obligated	\$0.00	\$43,295.16
Total Funds Drawdown	\$0.00	\$43,295.16
Program Funds Drawdown	\$0.00	\$43,295.16



Program Income Drawdown	\$0.00	\$0.00
Program Income Received	\$0.00	\$0.00
Total Funds Expended	\$0.00	\$43,295.16
St. John the Baptist Parish	\$0.00	\$43,295.16
Most Impacted and Distressed Expended	\$43,295.16	\$43,295.16
Match Contributed	\$0.00	\$0.00

Activity Description:

This activity the 2nd obligation of funds is for overall parish administration of the St. John the Baptist Isaac D-CDBG grant.

Location Description:

Throughout St. John the Baptist Parish

Activity Progress Narrative:

There were no expenditures this quarter. MID expenditures were entered to reconcile the "To Date" expended numbers in the QPR.

Accomplishments Performance Measures

No Accomplishments Performance Measures

Beneficiaries Performance Measures

No Beneficiaries Performance Measures found.

Activity Locations

No Activity Locations found.

Other Funding Sources Budgeted - Detail

No Other Match Funding Sources Found

Other Funding Sources No Other Funding Sources Found Total Other Funding Sources



Activitiy Category:

Rehabilitation/reconstruction of residential structures

Project Number:

3061-R04

Projected Start Date:

12/30/2014 **Benefit Type:**

Direct Benefit (Households)

National Objective:

Low/Mod

Activity Status:

Under Way **Project Title:** St. John the Baptist Allocation-R4 **Projected End Date:** 09/30/2020 **Completed Activity Actual End Date:**

Responsible Organization:

St. John the Baptist Parish

Overall	Jan 1 thru Mar 31, 2020	To Date
Total Projected Budget from All Sources	N/A	\$42,014.21
Total Budget	\$0.00	\$42,014.21
Total Obligated	\$0.00	\$42,014.21
Total Funds Drawdown	\$0.00	\$42,014.21
Program Funds Drawdown	\$0.00	\$42,014.21
Program Income Drawdown	\$0.00	\$0.00
Program Income Received	\$0.00	\$0.00
Total Funds Expended	\$0.00	\$42,014.21
St. John the Baptist Parish	\$0.00	\$42,014.21
Most Impacted and Distressed Expended	\$42,014.21	\$42,014.21
Match Contributed	\$0.00	\$0.00

Activity Description:

Allocation for homeowner rehabilitation program for St. John the Baptist Parish

Location Description:

Throughout St. John the Baptist Parish

Activity Progress Narrative:

There were no expenditures in this activity this quarter. MID expenditures were entered to reconcile the "To Date" expended numbers in the QPR.

	This Report Period	Cumulative Actual Total / Expected
	Total	Total
# of Housing Units	0	0/165
# of Singlefamily Units	0	0/165



		This Report Period		Cumula	Cumulative Actual Total / Expected		
	Low	Mod	Total	Low	Mod	Total	Low/Mod
# of Households	0	0	0	0/0	0/165	0/165	0
# Owner Households	0	0	0	0/0	0/165	0/165	0

Activity Locations

No Activity Locations found.

Other Funding Sources Budgeted - Detail

No Other Match Funding Sources Found

Other Funding Sources No Other Funding Sources Found Total Other Funding Sources



48USJB1201 - St. John - Homebuyer As	sist
St. John - Homebuyer Assist - 48USJB1	201

Activitiy Category:

Homeownership Assistance to low- and moderate-income

Project Number:

3061-R04

Projected Start Date:

12/30/2014 Benefit Type:

Direct Benefit (Households)

National Objective:

Low/Mod

Activity Status:

Under Way **Project Title:** St. John the Baptist Allocation-R4 **Projected End Date:** 09/30/2020 **Completed Activity Actual End Date:**

Responsible Organization:

St. John the Baptist Parish

Overall	Jan 1 thru Mar 31, 2020	To Date
Total Projected Budget from All Sources	N/A	\$143,628.00
Total Budget	\$0.00	\$143,628.00
Total Obligated	\$0.00	\$143,628.00
Total Funds Drawdown	\$0.00	\$143,628.00
Program Funds Drawdown	\$0.00	\$143,628.00
Program Income Drawdown	\$0.00	\$0.00
Program Income Received	\$0.00	\$0.00
Total Funds Expended	\$0.00	\$2,067.86
St. John the Baptist Parish	\$0.00	\$2,067.86
Most Impacted and Distressed Expended	\$0.00	\$0.00
Match Contributed	\$0.00	\$0.00

Activity Description:

This program is is to provide CDBG-DR soft second mortgages to eligible homebuyers who wish to purchase an existing single family home in St. John the Baptist Parish. These obligated funds are for program development and application intake.

Location Description:

Throughout St. John the Baptist Parish

Activity Progress Narrative:

There were no expenditures this quarter.

	This Report Period	Cumulative Actual Total / Expected
	Total	Total
# of Housing Units	0	0/0
# of Singlefamily Units	0	0/0



		This Report Period			Cumulative Actual Total / Expected		
	Low	Mod	Total	Low	Mod	Total	Low/Mod
# of Households	0	0	0	0/0	0/0	0/0	0
# Owner Households	0	0	0	0/0	0/0	0/0	0

Activity Locations

No Activity Locations found.

Other Funding Sources Budgeted - Detail

No Other Match Funding Sources Found

Other Funding Sources No Other Funding Sources Found Total Other Funding Sources



48USJB1501 - St. John - Sm Rental - LMI St. John - Sm Rental - LMI - 48USJB1501

Activitiy Category:

Rehabilitation/reconstruction of residential structures

Project Number:

3061-R04

Projected Start Date:

12/30/2014

Benefit Type: Direct Benefit (Households)

National Objective:

Low/Mod

Activity Status:

Under Way **Project Title:** St. John the Baptist Allocation-R4 **Projected End Date:** 09/30/2020 **Completed Activity Actual End Date:**

Responsible Organization:

St. John the Baptist Parish

Overall	Jan 1 thru Mar 31, 2020	To Date
Total Projected Budget from All Sources	N/A	\$218,814.95
Total Budget	\$0.00	\$218,814.95
Total Obligated	\$0.00	\$218,814.95
Total Funds Drawdown	\$0.00	\$218,814.95
Program Funds Drawdown	\$0.00	\$218,814.95
Program Income Drawdown	\$0.00	\$0.00
Program Income Received	\$0.00	\$0.00
Total Funds Expended	\$0.00	\$218,814.95
St. John the Baptist Parish	\$0.00	\$218,814.95
Most Impacted and Distressed Expended	\$218,814.95	\$218,814.95
Match Contributed	\$0.00	\$0.00

Activity Description:

This Program is designed to provide rehabilitation or reconstruction assistance to Owners of one to four unit rental properties who sustained damage during Hurricane Isaac. These obligated funds are for program development and application intake for LMI beneficiaries.

Location Description:

Throughout St. John the Baptist Parish

Activity Progress Narrative:

There were no expenditures in this activity this quarter. MID expenditures were entered to reconcile the "To Date" expended numbers in the QPR.

	This Report Period	Cumulative Actual Total / Expected
	Total	Total
# of Properties	0	0/0



	This Report Period	Cumulative Actual Total / Expected
	Total	Total
# of Housing Units	0	0/0
# of Multifamily Units	0	0/0

		This Report Period			Cumulative Actual Total / Expected		
	Low	Mod	Total	Low	Mod	Total	Low/Mod
# of Households	0	0	0	0/0	0/0	0/0	0
# Renter Households	0	0	0	0/0	0/0	0/0	0

Activity Locations

No Activity Locations found.

Other Funding Sources Budgeted - Detail

No Other Match Funding Sources Found

Other Funding Sources

No Other Funding Sources Found Total Other Funding Sources



Activity Title:

St. John - Demo and Clearance - SB - 48USJB1701

Activitiy Category:	Activity Status:
Clearance and Demolition	Completed
Project Number:	Project Title:
3061-R04	St. John the Baptist Allocation-R4
Projected Start Date:	Projected End Date:
12/30/2014	11/10/2016
Benefit Type: Direct Benefit (Households)	Completed Activity Actual End Date:
National Objective:	Responsible Organization:
Slums and Blight	St. John the Baptist Parish

Overall	Jan 1 thru Mar 31, 2020	To Date
Total Projected Budget from All Sources	N/A	\$49,870.84
Total Budget	\$0.00	\$49,870.84
Total Obligated	\$0.00	\$49,870.84
Total Funds Drawdown	\$0.00	\$49,870.84
Program Funds Drawdown	\$0.00	\$49,870.84
Program Income Drawdown	\$0.00	\$0.00
Program Income Received	\$0.00	\$0.00
Total Funds Expended	\$0.00	\$49,870.84
St. John the Baptist Parish	\$0.00	\$49,870.84
Most Impacted and Distressed Expended	\$49,870.84	\$49,870.84
Match Contributed	\$0.00	\$0.00

Ancillary Activities

Responsible Organization	Activity Type	Project #	Grantee Activity #	Activity Title	Program Income Account
St. John the Baptist Parish	Clearance and Demolition	3061-R04	48USJB1702 - St. John - Demo and Clearance - UN		General Account
St. John the Baptist Parish	Clearance and Demolition	3061-R06	48USJB1703 - St. John - Demo and Clearance - SB		General Account

Activity Description:

This Program is designed to revitalize neighborhoods by clearing out damaged or destroyed residential units that have a negative impact on the community and to leave land that can be returned to commerce. Initial obligation of funds are for program design serving the national objective of Slum and Blight.

Location Description:

Throughout St. John the Baptist Parish

Activity Progress Narrative:



There were no expenditures in this activity this quarter. MID expenditures were entered to reconcile the "To Date" expended numbers in the QPR.

Accomplishments Performance Measures

	This Report Period	Cumulative Actual Total / Expected
	Total	Total
# of Properties	0	0/0
	This Report Period	Cumulative Actual Total / Expected
	Total	Total
# of Housing Units	0	0/0
# of Singlefamily Units	0	0/0

Beneficiaries Performance Measures

		This Report Period			Cumulative Actual Total / Expected		
	Low	Mod	Total	Low	Mod	Total	Low/Mod
# of Households	0	0	0	0/0	0/0	0/0	0
# Renter Households	0	0	0	0/0	0/0	0/0	0

Activity Locations

No Activity Locations found.

Other Funding Sources Budgeted - Detail

No Other Match Funding Sources Found

Other Funding Sources

No Other Funding Sources Found Total Other Funding Sources



Grantee Activity Number:

48USJB1702 - St. John - Demo and Clearance - UN

Activity Title:

St. John - Demo and Clearance - UN - 48-USJB1702

Activitiy Category:	Activity Status:
Clearance and Demolition	Cancelled
Project Number:	Project Title:
3061-R04	St. John the Baptist Allocation-R4
Projected Start Date:	Projected End Date:
12/30/2014	05/07/2019
Benefit Type: Direct Benefit (Households)	Completed Activity Actual End Date:
National Objective:	Responsible Organization:
Urgent Need	St. John the Baptist Parish

Overall	Jan 1 thru Mar 31, 2020	To Date
Total Projected Budget from All Sources	N/A	\$0.00
Total Budget	\$0.00	\$0.00
Total Obligated	\$0.00	\$0.00
Total Funds Drawdown	\$0.00	\$0.00
Program Funds Drawdown	\$0.00	\$0.00
Program Income Drawdown	\$0.00	\$0.00
Program Income Received	\$0.00	\$0.00
Total Funds Expended	\$0.00	\$0.00
St. John the Baptist Parish	\$0.00	\$0.00
Most Impacted and Distressed Expended	\$0.00	\$0.00
Match Contributed	\$0.00	\$0.00

Activity Description:

This Program is designed to revitalize neighborhoods by clearing out damaged or destroyed residential units that have a negative impact on the community and to leave land that can be returned to commerce. Initial obligation of funds are for program design serving the national objective of Urgent Need.

Location Description:

Throughout St. John the Baptist Parish

Activity Progress Narrative:

There were no expenditures this quarter.

	This Report Period	Cumulative Actual Total / Expected
	Total	Total
# of Properties	0	0/0



	This Report Period	Cumulative Actual Total / Expected
	Total	Total
# of Housing Units	0	0/0
# of Singlefamily Units	0	0/0

	Thi	This Report Period		Cumulative Actual Total / Expected			
	Low	Mod	Total	Low	Mod	Total	Low/Mod
# of Households	0	0	0	0/0	0/0	0/0	0

Activity Locations

No Activity Locations found.

Other Funding Sources Budgeted - Detail

No Other Match Funding Sources Found

Other Funding Sources No Other Funding Sources Found Total Other Funding Sources Amount

Project # / 3061-R05 / St. John the Baptist Allocation-R5

Grantee Activity Number:	48USJB1114 - Home Rehab LMI 3 -St.John
Activity Title:	St. John - Home Rehab LMI 3- 48USJB1114

Activitiy Category:

Rehabilitation/reconstruction of residential structures **Project Number:** 3061-R05 **Projected Start Date:** 04/27/2015 **Benefit Type:** Direct Benefit (Households) **National Objective:** Low/Mod

Activity Status: Under Way Project Title: St. John the Baptist Allocation-R5 Projected End Date: 09/30/2020 Completed Activity Actual End Date:

Responsible Organization: St. John the Baptist Parish

Overall	Jan 1 thru Mar 31, 2020	To Date
Total Projected Budget from All Sources	N/A	\$607,731.09
Total Budget	\$0.00	\$607,731.09
Total Obligated	\$0.00	\$607,731.09
Total Funds Drawdown	\$0.00	\$607,731.09
Program Funds Drawdown	\$0.00	\$607,731.09
Program Income Drawdown	\$0.00	\$0.00
Program Income Received	\$0.00	\$0.00





Total Funds Expended	\$0.00	\$607,731.09
St. John the Baptist Parish	\$0.00	\$607,731.09
Most Impacted and Distressed Expended	\$607,731.09	\$607,731.09
Match Contributed	\$0.00	\$0.00

Activity Description:

Homeowner rehabilitation program for St. John the Baptist Parish

Location Description:

Throughout St. John the Baptist Parish

Activity Progress Narrative:

There were no expenditures in this activity this quarter. MID expenditures were entered to reconcile the "To Date" expended numbers in the QPR.

Accomplishments Performance Measures

	This Report Period	Cumulative Actual Total / Expected
	Total	Total
# of Housing Units	0	0/165
# of Singlefamily Units	0	0/165

Beneficiaries Performance Measures

		This Report Period		Cumula	Cumulative Actual Total / Expected		
	Low	Mod	Total	Low	Mod	Total	Low/Mod
# of Households	0	0	0	0/0	0/165	0/165	0
# Owner Households	0	0	0	0/0	0/165	0/165	0

Activity Locations

No Activity Locations found.

Other Funding Sources Budgeted - Detail

No Other Match Funding Sources Found

Other Funding Sources

No Other Funding Sources Found Total Other Funding Sources Amount

Project # / 3061-R06 / St. John the Baptist Allocation-R6

Grantee Activity Number:	48USJB1006 - St. John - Admin - R6
Activity Title:	St. John the Baptist - Administration - R6

Activitiy Category:	Activity Status:
Administration	Under Way
Project Number:	Project Title:
3061-R06	St. John the Baptist Allocation-R6
Projected Start Date:	Projected End Date:
07/13/2015	09/30/2020
Benefit Type: N/A	Completed Activity Actual End Date:
National Objective:	Responsible Organization:



Overall	Jan 1 thru Mar 31, 2020	To Date
Total Projected Budget from All Sources	N/A	\$1,226.09
Total Budget	\$0.00	\$1,226.09
Total Obligated	\$0.00	\$1,226.09
Total Funds Drawdown	\$0.00	\$1,226.09
Program Funds Drawdown	\$0.00	\$1,226.09
Program Income Drawdown	\$0.00	\$0.00
Program Income Received	\$0.00	\$0.00
Total Funds Expended	\$0.00	\$1,226.09
St. John the Baptist Parish	\$0.00	\$1,226.09
Most Impacted and Distressed Expended	\$1,226.09	\$1,226.09
Match Contributed	\$0.00	\$0.00

Activity Description:

Allocation #3 for overall administrative expenses for St. John the Baptist's allocation.

Location Description:

St. John the Baptist Parish

Activity Progress Narrative:

There were no expenditures this quarter. MID expenditures were entered to reconcile the "To Date" expended numbers in the QPR.

Accomplishments Performance Measures

No Accomplishments Performance Measures

Beneficiaries Performance Measures

No Beneficiaries Performance Measures found.

Activity Locations

No Activity Locations found.

Other Funding Sources Budgeted - Detail

No Other Match Funding Sources Found





No Other Funding Sources Found Total Other Funding Sources





48USJB1109 - Home Rehab LMI 3 -St.John
St. John - Home Rehab LMI 3- 48USJB1109

Activitiy Category:

Rehabilitation/reconstruction of residential structures

Project Number:

3061-R06

Projected Start Date:

07/13/2015 **Benefit Type:**

Direct Benefit (Households)

National Objective:

Low/Mod

Activity Status:

Under Way **Project Title:** St. John the Baptist Allocation-R6 **Projected End Date:** 09/30/2020 **Completed Activity Actual End Date:**

Responsible Organization:

St. John the Baptist Parish

Overall	Jan 1 thru Mar 31, 2020	To Date
Total Projected Budget from All Sources	N/A	\$4,000,000.00
Total Budget	\$0.00	\$4,000,000.00
Total Obligated	\$0.00	\$4,000,000.00
Total Funds Drawdown	\$0.00	\$4,000,000.00
Program Funds Drawdown	\$0.00	\$4,000,000.00
Program Income Drawdown	\$0.00	\$0.00
Program Income Received	\$0.00	\$0.00
Total Funds Expended	\$0.00	\$4,000,000.00
St. John the Baptist Parish	\$0.00	\$4,000,000.00
Most Impacted and Distressed Expended	\$3,970,612.76	\$4,000,000.00
Match Contributed	\$0.00	\$0.00

Activity Description:

3rd allocation for homeowner rehabilitation program for St. John the Baptist Parish

Location Description:

Throughout St. John the Baptist Parish

Activity Progress Narrative:

There were no expenditures in this activity this quarter. MID expenditures were entered to reconcile the "To Date" expended numbers in the QPR.

	This Report Period	Cumulative Actual Total / Expected
	Total	Total
# of Housing Units	0	125/165
# of Singlefamily Units	0	125/165



		This Report Period		Cumula	Cumulative Actual Total / Expected			
	Low	Mod	Total	Low	Mod	Total	Low/Mod	
# of Households	0	0	0	80/0	45/165	125/165	100.00	
# Owner Households	0	0	0	80/0	45/165	125/165	100.00	

Activity Locations

No Activity Locations found.

Other Funding Sources Budgeted - Detail

No Other Match Funding Sources Found

Other Funding Sources No Other Funding Sources Found Total Other Funding Sources



48USJB1110 - Home Rehab UN 3 - St. John
St. John - Home Rehab UN 3 - 48USJB1110

Activitiy Category:

Rehabilitation/reconstruction of residential structures

Project Number:

3061-R06

Projected Start Date:

07/13/2015 Benefit Type: Direct Benefit (Households)

National Objective:

Urgent Need

Activity Status:

Under Way **Project Title:** St. John the Baptist Allocation-R6 **Projected End Date:** 09/30/2020 **Completed Activity Actual End Date:**

Responsible Organization:

St. John the Baptist Parish

Overall	Jan 1 thru Mar 31, 2020	To Date
Total Projected Budget from All Sources	N/A	\$943,201.35
Total Budget	\$0.00	\$943,201.35
Total Obligated	\$0.00	\$943,201.35
Total Funds Drawdown	\$0.00	\$943,201.35
Program Funds Drawdown	\$0.00	\$943,201.35
Program Income Drawdown	\$0.00	\$0.00
Program Income Received	\$0.00	\$0.00
Total Funds Expended	\$0.00	\$968,014.27
St. John the Baptist Parish	\$0.00	\$968,014.27
Most Impacted and Distressed Expended	\$0.00	\$26,490.16
Match Contributed	\$0.00	\$0.00

Activity Description:

3rd allocation for homeowner rehabilitation program in St. John the Baptist Parish

Location Description:

throughout St. John the Baptist Parish

Activity Progress Narrative:

There were no expenditures this quarter.

	This Report Period	Cumulative Actual Total / Expected
	Total	Total
# of Housing Units	0	35/0
# of Singlefamily Units	0	35/0





		This Report Period		Cumula	Cumulative Actual Total / Expected			
	Low	Mod	Total	Low	Mod	Total	Low/Mod	
# of Households	0	0	0	0/0	0/0	35/0	0.00	
# Owner Households	0	0	0	0/0	0/0	35/0	0.00	

Activity Locations

No Activity Locations found.

Other Funding Sources Budgeted - Detail

No Other Match Funding Sources Found

Other Funding Sources No Other Funding Sources Found Total Other Funding Sources



Activitiy Category:

Rehabilitation/reconstruction of residential structures

Project Number:

3061-R06

Projected Start Date:

07/13/2015 **Benefit Type:**

Direct Benefit (Households)

National Objective:

Low/Mod

Activity Status:

Under Way **Project Title:** St. John the Baptist Allocation-R6 **Projected End Date:** 09/30/2020 **Completed Activity Actual End Date:**

Responsible Organization:

St. John the Baptist Parish

Overall	Jan 1 thru Mar 31, 2020	To Date
Total Projected Budget from All Sources	N/A	\$375,396.99
Total Budget	\$0.00	\$375,396.99
Total Obligated	\$0.00	\$375,396.99
Total Funds Drawdown	\$0.00	\$375,396.99
Program Funds Drawdown	\$0.00	\$375,396.99
Program Income Drawdown	\$0.00	\$0.00
Program Income Received	\$0.00	\$0.00
Total Funds Expended	\$0.00	\$375,396.99
St. John the Baptist Parish	\$0.00	\$375,396.99
Most Impacted and Distressed Expended	\$375,396.99	\$375,396.99
Match Contributed	\$0.00	\$0.00

Activity Description:

Allocation #3 for housing elevation program in St. John the Baptist Parish.

Location Description:

Throughout St. John the Baptist Parish.

Activity Progress Narrative:

There were no expenditures in this activity this quarter. MID expenditures were entered to reconcile the "To Date" expended numbers in the QPR.

	This Report Period	Cumulative Actual Total / Expected
	Total	Total
# of Housing Units	0	3/8
# of Singlefamily Units	0	3/8





		This Report Period		Cumula	Cumulative Actual Total / Expected		
	Low	Mod	Total	Low	Mod	Total	Low/Mod
# of Households	0	0	0	2/0	1/8	3/8	100.00
# Owner Households	0	0	0	2/0	1/8	3/8	100.00

Activity Locations

No Activity Locations found.

Other Funding Sources Budgeted - Detail

No Other Match Funding Sources Found

Other Funding Sources No Other Funding Sources Found Total Other Funding Sources



48USJB1115-	Elevation	UN 3 - St.	John
St. John - Elev	vation UN	3 - 48USJ	B1115

Activitiy Category:

Rehabilitation/reconstruction of residential structures

Project Number:

3061-R06

Projected Start Date:

07/13/2015 **Benefit Type:**

Direct Benefit (Households)

National Objective:

Urgent Need

Activity Status:

Under Way **Project Title:** St. John the Baptist Allocation-R6 **Projected End Date:** 09/30/2020 **Completed Activity Actual End Date:**

Responsible Organization:

St. John the Baptist Parish

Overall	Jan 1 thru Mar 31, 2020	To Date
Total Projected Budget from All Sources	N/A	\$0.00
Total Budget	\$0.00	\$0.00
Total Obligated	\$0.00	\$0.00
Total Funds Drawdown	\$0.00	\$0.00
Program Funds Drawdown	\$0.00	\$0.00
Program Income Drawdown	\$0.00	\$0.00
Program Income Received	\$0.00	\$0.00
Total Funds Expended	\$0.00	\$0.00
St. John the Baptist Parish	\$0.00	\$0.00
Most Impacted and Distressed Expended	\$0.00	\$0.00
Match Contributed	\$0.00	\$0.00

Activity Description:

Allocation #3 for housing elevation program for St. John the Baptist Parish

Location Description:

Throughout St. John the Baptist parish

Activity Progress Narrative:

There were no expenditures this quarter.

	This Report Period	Cumulative Actual Total / Expected
	Total	Total
# of Housing Units	0	4/0
# of Singlefamily Units	0	4/0



		This Report Period		Cumula	Cumulative Actual Total / Expected		
	Low	Mod	Total	Low	Mod	Total	Low/Mod
# of Households	0	0	0	0/0	0/0	4/0	0.00
# Owner Households	0	0	0	0/0	0/0	4/0	0.00

Activity Locations

No Activity Locations found.

Other Funding Sources Budgeted - Detail

No Other Match Funding Sources Found

Other Funding Sources No Other Funding Sources Found Total Other Funding Sources



48USJB1203 - Housing Assist 3 - St. John
St. John - Housing Assist 3 - 48USJB1203

Activity Status:

Under Way

Activitiy Category:

Homeownership Assistance to low- and moderate-income **Project Number:**

3061-R06

Projected Start Date:

07/13/2015 Benefit Type:

Direct Benefit (Households)

National Objective: Low/Mod

Project Title: St. John the Baptist Allocation-R6

Projected End Date: 09/30/2020 Completed Activity Actual End Date:

Responsible Organization:

St. John the Baptist Parish

Overall	Jan 1 thru Mar 31, 2020	To Date
Total Projected Budget from All Sources	N/A	\$151,308.40
Total Budget	\$0.00	\$151,308.40
Total Obligated	\$0.00	\$151,308.40
Total Funds Drawdown	\$0.00	\$151,308.40
Program Funds Drawdown	\$0.00	\$151,308.40
Program Income Drawdown	\$0.00	\$0.00
Program Income Received	\$0.00	\$0.00
Total Funds Expended	\$0.00	\$151,308.40
St. John the Baptist Parish	\$0.00	\$151,308.40
Most Impacted and Distressed Expended	\$151,308.40	\$151,308.40
Match Contributed	\$0.00	\$0.00

Activity Description:

Allocation #3 for homownership assistance program in St. John the Baptist Parish.

Location Description:

Throughout St. John the Baptist Parish

Activity Progress Narrative:

There were no expenditures in this activity this quarter. MID expenditures were entered to reconcile the "To Date" expended numbers in the QPR.

	This Report Period	Cumulative Actual Total / Expected
	Total	Total
# of Housing Units	0	0/24
# of Singlefamily Units	0	0/24



		This Report Period		Cumula	Cumulative Actual Total / Expected		
	Low	Mod	Total	Low	Mod	Total	Low/Mod
# of Households	0	0	0	0/0	0/24	0/24	0
# Owner Households	0	0	0	0/0	0/24	0/24	0

Activity Locations

No Activity Locations found.

Other Funding Sources Budgeted - Detail

No Other Match Funding Sources Found

Other Funding Sources No Other Funding Sources Found Total Other Funding Sources



48USJB1503 - Sm Rental LMI 3 - St. John St. John - Sm Rental LMI 3 - 48USJB1503

Activitiy Category:

Rehabilitation/reconstruction of residential structures

Project Number:

3061-R06

Projected Start Date:

07/13/2015

Benefit Type: Direct Benefit (Households)

National Objective:

Low/Mod

Activity Status:

Under Way **Project Title:** St. John the Baptist Allocation-R6 **Projected End Date:** 09/30/2020 **Completed Activity Actual End Date:**

Responsible Organization:

St. John the Baptist Parish

Overall	Jan 1 thru Mar 31, 2020	To Date
Total Projected Budget from All Sources	N/A	\$242,348.76
Total Budget	\$0.00	\$242,348.76
Total Obligated	\$0.00	\$242,348.76
Total Funds Drawdown	\$0.00	\$242,348.76
Program Funds Drawdown	\$0.00	\$242,348.76
Program Income Drawdown	\$0.00	\$0.00
Program Income Received	\$0.00	\$0.00
Total Funds Expended	\$0.00	\$242,348.76
St. John the Baptist Parish	\$0.00	\$242,348.76
Most Impacted and Distressed Expended	\$242,348.76	\$242,348.76
Match Contributed	\$0.00	\$0.00

Activity Description:

3rd allocation for Small Rental Rehabilitaiton Program in St. John the Baptist Parish

Location Description:

Throughout St. John the Baptist Parish

Activity Progress Narrative:

There were no expenditures in this activity this quarter. MID expenditures were entered to reconcile the "To Date" expended numbers in the QPR.

	This Report Period	Cumulative Actual Total / Expected
	Total	Total
# of Housing Units	0	1/11
# of Multifamily Units	0	1/11



		This Report Period		Cumula	Cumulative Actual Total / Expected		
	Low	Mod	Total	Low	Mod	Total	Low/Mod
# of Households	0	0	0	1/0	0/11	1/11	100.00
# Renter Households	0	0	0	1/0	0/11	1/11	100.00

Activity Locations

No Activity Locations found.

Other Funding Sources Budgeted - Detail

No Other Match Funding Sources Found

Other Funding Sources No Other Funding Sources Found Total Other Funding Sources



Activity Title:

St. John - Demo and Clearance - SB - 48USJB1703

Activitiy Category:	Activity Status:
Clearance and Demolition	Completed
Project Number:	Project Title:
3061-R06	St. John the Baptist Allocation-R6
Projected Start Date:	Projected End Date:
07/13/2015	05/04/2018
Benefit Type: N/A	Completed Activity Actual End Date:
National Objective:	Responsible Organization:
Slums and Blight	St. John the Baptist Parish

Overall	Jan 1 thru Mar 31, 2020	To Date
Total Projected Budget from All Sources	N/A	\$0.00
Total Budget	\$0.00	\$0.00
Total Obligated	\$0.00	\$0.00
Total Funds Drawdown	\$0.00	\$0.00
Program Funds Drawdown	\$0.00	\$0.00
Program Income Drawdown	\$0.00	\$0.00
Program Income Received	\$0.00	\$0.00
Total Funds Expended	\$0.00	\$0.00
St. John the Baptist Parish	\$0.00	\$0.00
Most Impacted and Distressed Expended	\$0.00	\$0.00
Match Contributed	\$0.00	\$0.00

Activity Description:

This Program is designed to revitalize neighborhoods by clearing out damaged or destroyed residential units that have a negative impact on the community and to leave land that can be returned to commerce. Initial obligation of funds are for program design serving the national objective of Slum and Blight.

Location Description:

Throughout St. John the Baptist Parish

Activity Progress Narrative:

There were no expenditures this quarter.

Accomplishments Performance Measures

This Report Period Total Cumulative Actual Total / Expected Total



No Beneficiaries Performance Measures found.

Activity Locations

No Activity Locations found.

Other Funding Sources Budgeted - Detail

No Other Match Funding Sources Found

Other Funding Sources No Other Funding Sources Found Total Other Funding Sources





St. John - LM Small Business GL - 48USJB7003

Activitiy Category:

Activity Title:

Econ. development or recovery activity that creates/retains **Project Number:**

3061-R06

Projected Start Date: 02/01/2016

Benefit Type: Direct Benefit (Persons)

National Objective: Low/Mod

Activity Status: Completed Project Title: St. John the Baptist Allocation-R6 Projected End Date: 12/20/2016 Completed Activity Actual End Date:

Responsible Organization:

St. John the Baptist Parish

Overall	Jan 1 thru Mar 31, 2020	To Date
Total Projected Budget from All Sources	N/A	\$716,626.14
Total Budget	\$0.00	\$716,626.14
Total Obligated	\$0.00	\$716,626.14
Total Funds Drawdown	\$0.00	\$716,626.14
Program Funds Drawdown	\$0.00	\$716,626.14
Program Income Drawdown	\$0.00	\$0.00
Program Income Received	\$0.00	\$0.00
Total Funds Expended	\$0.00	\$716,626.14
St. John the Baptist Parish	\$0.00	\$716,626.14
Most Impacted and Distressed Expended	\$716,626.14	\$716,626.14
Match Contributed	\$0.00	\$0.00

Activity Description:

Provide grants/loans to existing small businesses and microenterprises impacted by Hurricane Isaac and create a long-term revolving loan fund to support economic development and make capital available for entrepreneurs, expansions, and business retention purposes.

Location Description:

Across St. John Parish

Activity Progress Narrative:

There were no expenditures in this activity this quarter. MID expenditures were entered to reconcile the "To Date" expended numbers in the QPR.

Accomplishments Performance Measures

No Accomplishments Performance Measures

ber: 48USJB7003 - LM Small Business GL - St. John

	Thi	This Report Period		Cumulative Actual Total / Expected			
	Low	Mod	Total	Low	Mod	Total	Low/Mod
# of Persons	0	0	0	0/0	0/1	0/1	0

Activity Locations

No Activity Locations found.

Other Funding Sources Budgeted - Detail

No Other Match Funding Sources Found

Other Funding Sources No Other Funding Sources Found **Total Other Funding Sources**

Amount

3061-R09 / St. John the Baptist Allocation-R09 Project # /

48USJB1127 - St. John - Elevation - LMI **Grantee Activity Number: Activity Title:**

Activitiy Category:

Rehabilitation/reconstruction of residential structures

Project Number: 3061-R09

Projected Start Date: 12/30/2014

Benefit Type: Direct Benefit (Households)

National Objective: Low/Mod

St. John - Elevation - LMI - 48USJB1127

Activity Status: Under Way **Project Title:** St. John the Baptist Allocation-R09 **Projected End Date:** 09/30/2020 **Completed Activity Actual End Date:**

Responsible Organization:

St. John the Baptist Parish

Overall	Jan 1 thru Mar 31, 2020	To Date
Total Projected Budget from All Sources	N/A	\$261,900.00
Total Budget	\$0.00	\$261,900.00
Total Obligated	\$0.00	\$261,900.00
Total Funds Drawdown	\$0.00	\$261,900.00
Program Funds Drawdown	\$0.00	\$261,900.00
Program Income Drawdown	\$0.00	\$0.00
Program Income Received	\$0.00	\$0.00
Total Funds Expended	\$0.00	\$261,900.00
St. John the Baptist Parish	\$0.00	\$261,900.00
Most Impacted and Distressed Expended	\$0.00	\$261,900.00



Match Contributed

Activity Description:

This Program is designed to elevate properties that were damaged during Hurricane Isaac by at least 1 foot above the latest flood elevation issued by FEMA. These obligated funds are for program development and application intake for LMI beneficiaries.

Location Description:

Throughout St. John the Baptist Parish

Activity Progress Narrative:

There were no expenditures this quarter.

Accomplishments Performance Measures

	This Report Period	Cumulative Actual Total / Expected
	Total	Total
# of Housing Units	0	0/0
# of Singlefamily Units	0	0/0

Beneficiaries Performance Measures

	Th	This Report Period		Cumulative Actual Total / Expected			
	Low	Mod	Total	Low	Mod	Total	Low/Mod
# of Households	0	0	0	0/0	0/0	0/0	0
# Owner Households	0	0	0	0/0	0/0	0/0	0

Activity Locations

No Activity Locations found.

Other Funding Sources Budgeted - Detail

No Other Match Funding Sources Found

Other Funding Sources

No Other Funding Sources Found Total Other Funding Sources



48USJB1128 - St. John - Elevation - UN St. John - Elevation - UN - 48USJB1128

Activitiy Category:

Rehabilitation/reconstruction of residential structures

Project Number:

3061-R09

Projected Start Date:

12/30/2014 Benefit Type:

Direct Benefit (Households)

National Objective:

Urgent Need

Activity Status:

Under Way **Project Title:** St. John the Baptist Allocation-R09 **Projected End Date:** 09/30/2020 **Completed Activity Actual End Date:**

Responsible Organization:

St. John the Baptist Parish

Overall	Jan 1 thru Mar 31, 2020	To Date
Total Projected Budget from All Sources	N/A	\$469,374.00
Total Budget	\$0.00	\$469,374.00
Total Obligated	\$0.00	\$469,374.00
Total Funds Drawdown	\$0.00	\$469,374.00
Program Funds Drawdown	\$0.00	\$469,374.00
Program Income Drawdown	\$0.00	\$0.00
Program Income Received	\$0.00	\$0.00
Total Funds Expended	\$0.00	\$469,374.00
St. John the Baptist Parish	\$0.00	\$469,374.00
Most Impacted and Distressed Expended	\$0.00	\$469,374.00
Match Contributed	\$0.00	\$0.00

Activity Description:

This Program is designed to elevate properties that were damaged during Hurricane Isaac by at least 1 foot above the latest flood elevation issued by FEMA. These obligated funds are for program development and application intake for LMI beneficiaries.

Location Description:

Throughout St. John the Baptist Parish

Activity Progress Narrative:

There were no expenditures this quarter.

	This Report Period	Cumulative Actual Total / Expected
	Total	Total
# of Housing Units	0	0/0
# of Singlefamily Units	0	0/0



		This Report Period		Cumula	Cumulative Actual Total / Expected		
	Low	Mod	Total	Low	Mod	Total	Low/Mod
# of Households	0	0	0	0/0	0/0	0/0	0
# Owner Households	0	0	0	0/0	0/0	0/0	0

Activity Locations

No Activity Locations found.

Other Funding Sources Budgeted - Detail

No Other Match Funding Sources Found

Other Funding Sources No Other Funding Sources Found Total Other Funding Sources



48USJB1505 - St. John - Sm Rental - LMI St. John - Sm Rental - LMI - 48USJB1505

Activitiy Category:

Rehabilitation/reconstruction of residential structures

Project Number:

3061-R09

Projected Start Date:

12/30/2014

Benefit Type: Direct Benefit (Households)

National Objective:

Low/Mod

Activity Status:

Under Way **Project Title:** St. John the Baptist Allocation-R09 **Projected End Date:** 09/30/2020 **Completed Activity Actual End Date:**

Responsible Organization:

St. John the Baptist Parish

Overall	Jan 1 thru Mar 31, 2020	To Date
Total Projected Budget from All Sources	N/A	\$203,249.28
Total Budget	\$0.00	\$203,249.28
Total Obligated	\$0.00	\$203,249.28
Total Funds Drawdown	\$0.00	\$203,249.28
Program Funds Drawdown	\$0.00	\$203,249.28
Program Income Drawdown	\$0.00	\$0.00
Program Income Received	\$0.00	\$0.00
Total Funds Expended	\$0.00	\$203,249.28
St. John the Baptist Parish	\$0.00	\$203,249.28
Most Impacted and Distressed Expended	\$0.00	\$203,249.28
Match Contributed	\$0.00	\$0.00

Activity Description:

This Program is designed to provide rehabilitation or reconstruction assistance to Owners of one to four unit rental properties who sustained damage during Hurricane Isaac. These obligated funds are for program development and application intake for LMI beneficiaries.

Location Description:

Throughout St. John the Baptist Parish

Activity Progress Narrative:

There were no expenditures this quarter.

	This Report Period	Cumulative Actual Total / Expected
	Total	Total
# of Housing Units	0	0/0
# of Multifamily Units	0	0/0



		This Report Period		Cumula	Cumulative Actual Total / Expected		
	Low	Mod	Total	Low	Mod	Total	Low/Mod
# of Households	0	0	0	0/0	0/0	0/0	0
# Renter Households	0	0	0	0/0	0/0	0/0	0

Activity Locations

No Activity Locations found.

Other Funding Sources Budgeted - Detail

No Other Match Funding Sources Found

Other Funding Sources No Other Funding Sources Found Total Other Funding Sources Amount

Project # / 3061-R10 / St. John the Baptist Allocation-R10

Grantee Activity Number:48USJB1010 - St. John - Admin - R10Activity Title:St. John the Baptist - Administration - R10

Activitiy Category: Administration Project Number: 3061-R10 Projected Start Date: 05/01/2013 Benefit Type: N/A National Objective: N/A

John the Baptist - Administration - R10

Activity Status: Under Way Project Title: St. John the Baptist Allocation-R10 Projected End Date: 06/30/2020 Completed Activity Actual End Date:

Responsible Organization:

St. John the Baptist Parish

Overall	Jan 1 thru Mar 31, 2020	To Date
Total Projected Budget from All Sources	N/A	\$12,133.15
Total Budget	\$0.00	\$12,133.15
Total Obligated	\$0.00	\$12,133.15
Total Funds Drawdown	\$0.00	\$12,133.15
Program Funds Drawdown	\$0.00	\$12,133.15
Program Income Drawdown	\$0.00	\$0.00
Program Income Received	\$0.00	\$0.00
Total Funds Expended	\$0.00	\$12,133.15
St. John the Baptist Parish	\$0.00	\$12,133.15
Most Impacted and Distressed Expended	\$0.00	\$12,133.15



Match Contributed

Activity Description:

This activity is for overall parish administration of the St. John the Baptist Isaac D-CDBG grant.

Location Description:

Across St. John the Baptist Parish

Activity Progress Narrative:

No APA necessary. Updated Activity Block Flag; pending resolution by HUD. There were no expenditures this quarter.

Accomplishments Performance Measures

No Accomplishments Performance Measures

Beneficiaries Performance Measures No Beneficiaries Performance Measures found.

Activity Locations No Activity Locations found.

Other Funding Sources Budgeted - Detail

No Other Match Funding Sources Found

Other Funding Sources No Other Funding Sources Found Total Other Funding Sources





Activity Title:

St. John - LM Small Business GL - 48USJB7001

Activitiy Category:

Econ. development or recovery activity that creates/retains **Project Number:**

3061-R10

Projected Start Date: 02/01/2016

Benefit Type: Direct Benefit (Persons)

National Objective: Low/Mod

Activity Status: Completed Project Title: St. John the Baptist Allocation-R10 Projected End Date: 06/14/2018

Completed Activity Actual End Date:

Responsible Organization:

St. John the Baptist Parish

Overall	Jan 1 thru Mar 31, 2020	To Date
Total Projected Budget from All Sources	N/A	\$300,000.00
Total Budget	\$0.00	\$300,000.00
Total Obligated	\$0.00	\$300,000.00
Total Funds Drawdown	\$0.00	\$300,000.00
Program Funds Drawdown	\$0.00	\$300,000.00
Program Income Drawdown	\$0.00	\$0.00
Program Income Received	\$0.00	\$0.00
Total Funds Expended	\$0.00	\$300,000.05
St. John the Baptist Parish	\$0.00	\$300,000.05
Most Impacted and Distressed Expended	\$228,149.83	\$300,000.00
Match Contributed	\$0.00	\$0.00

Ancillary Activities

Responsible Organization	Activity Type	Project #	Grantee Activity #	Activity Title	Program Income Account
St. John the Baptist Parish	Econ. development or recovery activity that creates/retains jobs	3061-R10	48USJB7002 - UN Small Business GL - St. John	St. John - UN Small Business GL - 48USJB7002	General Account
St. John the Baptist Parish	Econ. development or recovery activity that creates/retains jobs	3061-R06	48USJB7003 - LM Small Business GL - St. John	St. John - LM Small Business GL - 48USJB7003	General Account

Activity Description:

Provide grants/loans to existing small businesses and microenterprises impacted by Hurricane Isaac and create a long-term revolving loan fund to support economic development and make capital available for entrepreneurs, expansions, and business retention purposes.

Location Description:

Across St. John Parish



Activity Progress Narrative:

There were no expenditures in this activity this quarter. MID expenditures were entered to reconcile the "To Date" expended numbers in the QPR.

Accomplishments Performance Measures

	This Report Period	Cumulative Actual Total / Expected
	Total	Total
# of Businesses	0	14/14

Beneficiaries Performance Measures

	Th	This Report Period		Cumulative	Cumulative Actual Total / Expected		
	Low	Mod	Total	Low	Mod	Total	Low/Mod%
# of Permanent Jobs Created	0	0	0	0/0	0/0	21/21	0.00
# of Permanent Jobs	0	0	0	0/0	0/0	50/50	0.00

	This Report Period		Cumulative Actual Total / Expected					
	Low	Mod	Total	Low	Mod	Total	Low/Mod	
# of Persons	0	0	0	1/0	39/0	111/71	36.04	

Activity Locations

No Activity Locations found.

Other Funding Sources Budgeted - Detail

No Other Match Funding Sources Found

Other Funding Sources No Other Funding Sources Found Total Other Funding Sources





St. John - UN Small Business GL - 48USJB7002

48USJB7002 - UN Small Business GL - St. John

Activitiy Category:

Activity Title:

Econ. development or recovery activity that creates/retains **Project Number:**

3061-R10

Projected Start Date: 02/01/2016

Benefit Type: Direct Benefit (Persons)

National Objective: Urgent Need

Activity Status: Completed Project Title: St. John the Baptist Allocation-R10 Projected End Date: 06/13/2018

Completed Activity Actual End Date:

Responsible Organization:

St. John the Baptist Parish

Overall	Jan 1 thru Mar 31, 2020	To Date
Total Projected Budget from All Sources	N/A	\$200,000.00
Total Budget	\$0.00	\$200,000.00
Total Obligated	\$0.00	\$200,000.00
Total Funds Drawdown	\$0.00	\$200,000.00
Program Funds Drawdown	\$0.00	\$200,000.00
Program Income Drawdown	\$0.00	\$0.00
Program Income Received	\$0.00	\$0.00
Total Funds Expended	\$0.00	\$200,000.00
St. John the Baptist Parish	\$0.00	\$200,000.00
Most Impacted and Distressed Expended	\$199,162.68	\$200,000.00
Match Contributed	\$0.00	\$0.00

Activity Description:

Provide grants/loans to existing small businesses and microenterprises impacted by Hurricane Isaac and create a long-term revolving loan fund to support economic development and make capital available for entrepreneurs, expansions, and business retention purposes.

Location Description:

Across St. John Parish

Activity Progress Narrative:

There were no expenditures in this activity this quarter. MID expenditures were entered to reconcile the "To Date" expended numbers in the QPR.

84

Accomplishments Performance Measures

This Report Period	
Total	

Cumulative Actual Total / Expected Total



	This Report Period		Cumulative	Cumulative Actual Total / Expected			
	Low	Mod	Total	Low	Mod	Total	Low/Mod%
# of Permanent Jobs Created	0	0	0	0/0	0/0	3/3	0.00
# of Permanent Jobs	0	0	0	0/0	0/0	14/14	0.00

	This	This Report Period		Cumulative Actual Total / Expected			
	Low	Mod	Total	Low	Mod	Total	Low/Mod
# of Persons	0	0	0	0/0	0/0	21/17	0.00

Activity Locations

No Activity Locations found.

Other Funding Sources Budgeted - Detail

No Other Match Funding Sources Found

Other Funding Sources

No Other Funding Sources Found Total Other Funding Sources Amount

Project # / 3061-R11 / St. John the Baptist Allocation-R11

Grantee Activity Number:	48USCH2701 - SJB School Board Cost Share
Activity Title:	SJB School Board Cost Share - 48USCH2701

Activitiy Category:	Activity Status:
Rehabilitation/reconstruction of public facilities	Completed
Project Number:	Project Title:
3061-R11	St. John the Baptist Allocation-R11
Projected Start Date:	Projected End Date:
07/06/2016	12/31/2018
Benefit Type: Area Benefit (Census)	Completed Activity Actual End Date:
National Objective:	Responsible Organization:
Low/Mod	St. John the Baptist Public Schools

Overall	Jan 1 thru Mar 31, 2020	To Date
Total Projected Budget from All Sources	N/A	\$5,000,000.00
Total Budget	\$0.00	\$5,000,000.00
Total Obligated	\$0.00	\$5,000,000.00
Total Funds Drawdown	\$0.00	\$5,000,000.00



Program Funds Drawdown	\$0.00	\$5,000,000.00
Program Income Drawdown	\$0.00	\$0.00
Program Income Received	\$0.00	\$0.00
Total Funds Expended	\$0.00	\$5,000,000.00
St. John the Baptist Public Schools	\$0.00	\$5,000,000.00
Most Impacted and Distressed Expended	\$5,000,000.00	\$5,000,000.00
Match Contributed	\$0.00	\$0.00

Activity Description:

Assist with FEMA cost share for repairs and hardening of Lake Pontchartrain Elementary and East St. John High Schools.

Location Description:

Lake Pontchartrain Elementary School, 70068 East St. John High School, 70084

Activity Progress Narrative:

There were no expenditures this quarter. MID expenditures were entered to reconcile the "To Date" expended numbers in the QPR.

Accomplishments Performance Measures

	This Report Period	Cumulative Actual Total / Expected
	Total	Total
# of public facilities	0	2/2

Beneficiaries Performance Measures

	Beneficiaries - Area Benefit Census		Census	
	Low	Mod	Total	Low/Mod
# of Persons	4853	326	5994	86.40
LMI%:				

Activity Locations

No Activity Locations found.

Other Funding Sources Budgeted - Detail	
Match Sources	Amount
FEMA Public Assistance	\$27,567,711.00
Local Funds	\$25,037,713.00
Subtotal Match Sources	\$52,605,424.00
Other Funding Sources	Amount
No Other Funding Sources Found Total Other Funding Sources	\$52,605,424.00





Project # /

Grantee Activity Number: Activity Title:

48USJB1121 - Home Rehab LMI 12 -St.John St. John - Home Rehab LMI 12 - 48USJB1121

Activitiy Category:
Rehabilitation/reconstruction of residential structures
Project Number:
3061-R12
Projected Start Date:
07/03/2015
Benefit Type: Direct Benefit (Households)
National Objective:
Low/Mod

Activity Status: Under Way Project Title: St. John the Baptist Allocation-R12 Projected End Date: 09/30/2020 Completed Activity Actual End Date:

Responsible Organization:

St. John the Baptist Parish

Overall	Jan 1 thru Mar 31, 2020	To Date
Total Projected Budget from All Sources	N/A	\$255,245.76
Total Budget	\$0.00	\$255,245.76
Total Obligated	\$0.00	\$255,245.76
Total Funds Drawdown	\$0.00	\$255,245.76
Program Funds Drawdown	\$0.00	\$255,245.76
Program Income Drawdown	\$0.00	\$0.00
Program Income Received	\$0.00	\$0.00
Total Funds Expended	\$0.00	\$255,245.76
St. John the Baptist Parish	\$0.00	\$255,245.76
Most Impacted and Distressed Expended	\$0.00	\$255,245.76
Match Contributed	\$0.00	\$0.00

Activity Description:

Allocation for homeowner rehabilitation program for St. John the Baptist Parish

Location Description:

Throughout St. John the Baptist Parish

Activity Progress Narrative:

No APA necessary. Updated Activity Block Flag; pending resolution by HUD. There were no expenditures this quarter.



Accomplishments Performance Measures

	This Report Period	Cumulative Actual Total / Expected
	Total	Total
# of Housing Units	0	0/165
# of Singlefamily Units	0	0/165

Beneficiaries Performance Measures

		This Report Per	riod	Cumula	ative Actual Tota	I / Expected	
	Low	Mod	Total	Low	Mod	Total	Low/Mod
# of Households	0	0	0	0/0	0/165	0/165	0
# Owner Households	0	0	0	0/0	0/165	0/165	0

Activity Locations

No Activity Locations found.

Other Funding Sources Budgeted - Detail

No Other Match Funding Sources Found

Other Funding Sources

No Other Funding Sources Found Total Other Funding Sources Amount

Project # / 3061-R13 / St. John the Baptist Allocation-R13

Grantee Activity Number:	48USJB1129 - St. John - Elevation - LMI
Activity Title:	St. John - Elevation - LMI - 48USJB1129

Activitiy Category:

Rehabilitation/reconstruction of residential structures

Project Number: 3061-R13

Projected Start Date: 12/30/2014

Benefit Type: Direct Benefit (Households)

National Objective: Low/Mod

Activity Status:

Under Way **Project Title:** St. John the Baptist Allocation-R13 **Projected End Date:** 09/30/2020 **Completed Activity Actual End Date:**

Responsible Organization:

St. John the Baptist Parish

Overall	Jan 1 thru Mar 31, 2020	To Date
Total Projected Budget from All Sources	N/A	\$169,059.98
Total Budget	\$0.00	\$169,059.98
Total Obligated	\$0.00	\$169,059.98
Total Funds Drawdown	\$0.00	\$169,059.98
Program Funds Drawdown	\$0.00	\$169,059.98
Program Income Drawdown	\$0.00	\$0.00



Program Income Received	\$0.00	\$0.00
Total Funds Expended	\$0.00	\$169,059.98
St. John the Baptist Parish	\$0.00	\$169,059.98
Most Impacted and Distressed Expended	\$0.00	\$169,059.98
Match Contributed	\$0.00	\$0.00

Activity Description:

This Program is designed to elevate properties that were damaged during Hurricane Isaac by at least 1 foot above the latest flood elevation issued by FEMA. These obligated funds are for program development and application intake for LMI beneficiaries.

Location Description:

Throughout St. John the Baptist Parish

Activity Progress Narrative:

No APA necessary. Updated Activity Block Flag; pending resolution by HUD. There were no expenditures this quarter.

Accomplishments Performance Measures

	This Report Period	Cumulative Actual Total / Expected
	Total	Total
# of Housing Units	0	0/0
# of Singlefamily Units	0	0/0

Beneficiaries Performance Measures

	This Report Period			Cumula	Cumulative Actual Total / Expected		
	Low	Mod	Total	Low	Mod	Total	Low/Mod
# of Households	0	0	0	0/0	0/0	0/0	0
# Owner Households	0	0	0	0/0	0/0	0/0	0

Activity Locations

No Activity Locations found.

Other Funding Sources Budgeted - Detail No Other Match Funding Sources Found

Other Funding Sources

No Other Funding Sources Found Total Other Funding Sources



Activitiy Category:

Rehabilitation/reconstruction of residential structures

Project Number:

3061-R13

Projected Start Date:

12/30/2014

Benefit Type: Direct Benefit (Households)

National Objective:

Urgent Need

Activity Status:

Under Way **Project Title:** St. John the Baptist Allocation-R13 **Projected End Date:** 09/30/2020 **Completed Activity Actual End Date:**

Responsible Organization:

St. John the Baptist Parish

Overall	Jan 1 thru Mar 31, 2020	To Date
Total Projected Budget from All Sources	N/A	\$81,999.80
Total Budget	\$0.00	\$81,999.80
Total Obligated	\$0.00	\$81,999.80
Total Funds Drawdown	\$0.00	\$81,999.80
Program Funds Drawdown	\$0.00	\$81,999.80
Program Income Drawdown	\$0.00	\$0.00
Program Income Received	\$0.00	\$0.00
Total Funds Expended	\$0.00	\$81,999.80
St. John the Baptist Parish	\$0.00	\$81,999.80
Most Impacted and Distressed Expended	\$0.00	\$81,999.80
Match Contributed	\$0.00	\$0.00

Activity Description:

This Program is designed to elevate properties that were damaged during Hurricane Isaac by at least 1 foot above the latest flood elevation issued by FEMA. These obligated funds are for program development and application intake for LMI beneficiaries.

Location Description:

Throughout St. John the Baptist Parish

Activity Progress Narrative:

No APA necessary. Updated Activity Block Flag; pending resolution by HUD. There were no expenditures this quarter.

	This Report Period	Cumulative Actual Total / Expected
	Total	Total
# of Housing Units	0	0/0



of Singlefamily Units

0

0/0

Beneficiaries Performance Measures

	This Report Period			Cumula	Cumulative Actual Total / Expected		
	Low	Mod	Total	Low	Mod	Total	Low/Mod
# of Households	0	0	0	0/0	0/0	0/0	0
# Owner Households	0	0	0	0/0	0/0	0/0	0

Activity Locations

No Activity Locations found.

Other Funding Sources Budgeted - Detail No Other Match Funding Sources Found

Other Funding Sources

No Other Funding Sources Found Total Other Funding Sources



Activity Title:

St. John - Homeowner Rehab - LMI - 48USJB1131

Activitiy Category:	Activity Status:
Rehabilitation/reconstruction of residential structures	Under Way
Project Number:	Project Title:
3061-R13	St. John the Baptist Allocation-R13
Projected Start Date:	Projected End Date:
12/30/2014	09/30/2020
Benefit Type: Direct Benefit (Households)	Completed Activity Actual End Date:
National Objective:	Responsible Organization:
Low/Mod	St. John the Baptist Parish

Overall	Jan 1 thru Mar 31, 2020	To Date
Total Projected Budget from All Sources	N/A	\$3,329,760.09
Total Budget	\$0.00	\$3,329,760.09
Total Obligated	\$0.00	\$3,329,760.09
Total Funds Drawdown	\$0.00	\$3,329,760.09
Program Funds Drawdown	\$0.00	\$3,329,760.09
Program Income Drawdown	\$0.00	\$0.00
Program Income Received	\$0.00	\$0.00
Total Funds Expended	\$0.00	\$3,329,760.09
St. John the Baptist Parish	\$0.00	\$3,329,760.09
Most Impacted and Distressed Expended	\$0.00	\$3,329,760.09
Match Contributed	\$0.00	\$0.00

Activity Description:

This Program will provide rehabilition and reconstruction to homeowners who sustained property damage during Hurricane Isaac. These obligated funds are for program development and application intake for the part of the program for LMI beneficiaries.

Location Description:

Throughout St. John the Baptist Parish

Activity Progress Narrative:

No APA necessary. Updated Activity Block Flag; pending resolution by HUD. There were no expenditures this quarter.

Accomplishments Performance Measures

This Report Period Total Cumulative Actual Total / Expected Total





# of Housing Units	0	0/0
# of Singlefamily Units	0	0/0

		This Report Period			Cumulative Actual Total / Expected		
	Low	Mod	Total	Low	Mod	Total	Low/Mod
# of Households	0	0	0	0/0	0/0	0/0	0
# Owner Households	0	0	0	0/0	0/0	0/0	0

Activity Locations

No Activity Locations found.

Other Funding Sources Budgeted - Detail No Other Match Funding Sources Found

Other Funding Sources

No Other Funding Sources Found Total Other Funding Sources



48USJB1506 - St. John - Sm Rental - LMI St. John - Sm Rental - LMI - 48USJB1506

Activitiy Category:

Rehabilitation/reconstruction of residential structures

Project Number:

3061-R13

Projected Start Date:

12/30/2014

Benefit Type: Direct Benefit (Households)

National Objective:

Low/Mod

Activity Status:

Under Way **Project Title:** St. John the Baptist Allocation-R13 **Projected End Date:** 09/30/2020 **Completed Activity Actual End Date:**

Responsible Organization:

St. John the Baptist Parish

Overall	Jan 1 thru Mar 31, 2020	To Date
Total Projected Budget from All Sources	N/A	\$161,650.00
Total Budget	\$0.00	\$161,650.00
Total Obligated	\$0.00	\$161,650.00
Total Funds Drawdown	\$0.00	\$161,650.00
Program Funds Drawdown	\$0.00	\$161,650.00
Program Income Drawdown	\$0.00	\$0.00
Program Income Received	\$0.00	\$0.00
Total Funds Expended	\$0.00	\$161,650.00
St. John the Baptist Parish	\$0.00	\$161,650.00
Most Impacted and Distressed Expended	\$0.00	\$161,650.00
Match Contributed	\$0.00	\$0.00

Activity Description:

This Program is designed to provide rehabilitation or reconstruction assistance to Owners of one to four unit rental properties who sustained damage during Hurricane Isaac. These obligated funds are for program development and application intake for LMI beneficiaries.

Location Description:

Throughout St. John the Baptist Parish

Activity Progress Narrative:

No APA necessary. Updated Activity Block Flag; pending resolution by HUD. There were no expenditures this quarter.

	This Report Period	Cumulative Actual Total / Expected
	Total	Total
# of Housing Units	0	0/0



of Multifamily Units

0

Beneficiaries Performance Measures

		This Report Period			Cumulative Actual Total / Expected		
	Low	Mod	Total	Low	Mod	Total	Low/Mod
# of Households	0	0	0	0/0	0/0	0/0	0
# Renter Households	0	0	0	0/0	0/0	0/0	0

Activity Locations

No Activity Locations found.

Other Funding Sources Budgeted - Detail No Other Match Funding Sources Found

Other Funding Sources

No Other Funding Sources Found Total Other Funding Sources Amount

Community Development Systems Disaster Recovery Grant Reporting System (DRGR)



0/0

Activity Title:

St. John - Demo and Clearance - SB - 48USJB1705

Activitiy Category:	Activity Status:
Clearance and Demolition	Completed
Project Number:	Project Title:
3061-R13	St. John the Baptist Allocation-R13
Projected Start Date:	Projected End Date:
07/13/2015	07/05/2018
Benefit Type: Area Benefit (Census)	Completed Activity Actual End Date:
National Objective:	Responsible Organization:
Slums and Blight	St. John the Baptist Parish

Overall	Jan 1 thru Mar 31, 2020	To Date
Total Projected Budget from All Sources	N/A	\$11,592.50
Total Budget	\$0.00	\$11,592.50
Total Obligated	\$0.00	\$11,592.50
Total Funds Drawdown	\$0.00	\$11,592.50
Program Funds Drawdown	\$0.00	\$11,592.50
Program Income Drawdown	\$0.00	\$0.00
Program Income Received	\$0.00	\$0.00
Total Funds Expended	\$0.00	\$11,592.50
St. John the Baptist Parish	\$0.00	\$11,592.50
Most Impacted and Distressed Expended	\$0.00	\$11,592.50
Match Contributed	\$0.00	\$0.00

Activity Description:

This Program is designed to revitalize neighborhoods by clearing out damaged or destroyed residential units that have a negative impact on the community and to leave land that can be returned to commerce. Initial obligation of funds are for program design serving the national objective of Slum and Blight.

Location Description:

Throughout St. John the Baptist Parish

Activity Progress Narrative:

There were no expenditures this quarter.

	This Report Period	Cumulative Actual Total / Expected
	Total	Total
# of Properties	0	0/11



	This Report Period	Cumulative Actual Total / Expected
	Total	Total
# of Housing Units	0	0/11
# of Multifamily Units	0	0/0
# of Singlefamily Units	0	0/11

	Beneficiarie	Beneficiaries - Area Benefit Census		
	Low	Mod	Total	Low/Mod
# of Persons	0	0	11	0.00
LMI%:				

Activity Locations

No Activity Locations found.

Other Funding Sources Budgeted - Detail

No Other Match Funding Sources Found

Other Funding Sources

No Other Funding Sources Found Total Other Funding Sources Amount

Project # / 3061-R14	/ St. John The Baptist Allocation-R14	k.		
Grantee Activity Number:	48UGAR1701 - SJB - Garyville De Clearance	mo and		
Activity Title:	SJB - Garyville Demo and Cleara 48UGAR1701	nce -		
Activitiy Category:	Activity Status:			
Clearance and Demolition	Under Way			
Project Number: Project Title:				
3061-R14	061-R14 St. John The Baptist Allocation-R14			
Projected Start Date:	Projected Start Date: Projected End Date:			
09/25/2017	09/30/2020			
Benefit Type: Direct Benefit (Persons)	Completed Activity Actual End Date:			
National Objective:	Responsible Organization:	:		
Urgent Need	St. John the Baptist Parish Hous	sing Authority		
Overall	Jan 1 thru Mar 31, 2020	To Date		
Total Projected Budget from All Source	s N/A	\$200,000.00		
Total Budget	\$0.00	\$200.000.00		

Total Budget Total Obligated Total Funds Drawdown

Jan 1 thru Mar 31, 2020	To Date
N/A	\$200,000.00
\$0.00	\$200,000.00
\$0.00	\$200,000.00
\$0.00	\$200,000.00



Program Funds Drawdown	\$0.00	\$200,000.00
Program Income Drawdown	\$0.00	\$0.00
Program Income Received	\$0.00	\$0.00
Total Funds Expended	\$0.00	\$200,000.00
St. John the Baptist Parish Housing Authority	\$0.00	\$200,000.00
Most Impacted and Distressed Expended	\$0.00	\$200,000.00
Match Contributed	\$0.00	\$0.00

Activity Description:

This activity will remove 9 dwellings and one non-dwelling building on St. John the Baptist Public Housing Authority (SJBPHA) Garyville public housing site that were damaged by Hurricane Isaac. A portion of the site is being redeveloped with \$5.1 million in CDBG-DR funds. This supplemental activity will be used to demolish storm-damaged units adjacent to, but not on, the portion of the site to be occupied by new construction units.

Location Description:

This grant will be used to demolish buildings at the following address (all on Historic East Street, Garyville, LA): 356-58, 360-62, 357-59, 363-65, 369-71, 404, 403-07, 409, 411-413 and one non-dwelling building (no address, adjacent to 360-62).

Block Group 1, Census Tract 706, St. John the Baptist Parish; Block Group 2, Census Tract 706, St. John the Baptist Parish

Activity Progress Narrative:

No APA necessary. Updated Activity Block Flag; pending resolution by HUD. There were no expenditures this quarter.

Accomplishments Performance Measures

	This Report Period	Cumulative Actual Total / Expected
	Total	Total
# of Properties	0	0/10
# of buildings (non-residential)	0	0/1

	This Report Period	Cumulative Actual Total / Expected
	Total	Total
# of Housing Units	0	0/9
# of Multifamily Units	0	0/9

Beneficiaries Performance Measures

	Thi	This Report Period		Cumulative Actual Total / Expected			
	Low	Mod	Total	Low	Mod	Total	Low/Mod
# of Persons	0	0	0	0/1020	0/240	0/2685	0

Activity Locations

No Activity Locations found.

Other Funding Sources Budgeted - Detail

No Other Match Funding Sources Found

Other Funding Sources No Other Funding Sources Found

Total Other Funding Sources





48UGAR1702 - SJB - Garyville Construction SJB - Garyville Construction - 48UGAR1702

Activitiy	Category:
-----------	-----------

Construction of new housing

Project Number:

3061-R14

Projected Start Date: 10/01/2017

Benefit Type: Direct Benefit (Households)

National Objective:

Low/Mod

Activity Status: Under Way Project Title: St. John The Baptist Allocation-R14 Projected End Date: 06/30/2020 Completed Activity Actual End Date:

Responsible Organization:

New St. John Partnership Phase 1, LLC

Overall	Jan 1 thru Mar 31, 2020	To Date
Total Projected Budget from All Sources	N/A	\$3,276,291.14
Total Budget	\$0.00	\$3,276,291.14
Total Obligated	\$0.00	\$3,276,291.14
Total Funds Drawdown	\$0.00	\$3,276,291.14
Program Funds Drawdown	\$0.00	\$3,276,291.14
Program Income Drawdown	\$0.00	\$0.00
Program Income Received	\$0.00	\$0.00
Total Funds Expended	\$0.00	\$3,276,287.49
New St. John Partnership Phase 1, LLC	\$0.00	\$0.00
St. John the Baptist Parish Housing Authority	\$0.00	\$3,276,287.49
Most Impacted and Distressed Expended	\$0.00	\$3,276,287.49
Match Contributed	\$0.00	\$0.00

Activity Description:

Construction of 22 new affordable multi-family rental units on Site 1A of the Garyville Redevelopment Project.

Location Description:

Site 1A of the Garyville Redevelopment Project in Garyville, LA.

Activity Progress Narrative:

No APA necessary. Updated Activity Block Flag; pending resolution by HUD. There were no expenditures this quarter.

	This Report Period	Cumulative Actual Total / Expected
	Total	Total
# of Housing Units	0	0/22



of Multifamily Units

0

0/22

Beneficiaries Performance Measures

		This Report Per	riod	Cumula	ative Actual Tota	I / Expected	
	Low	Mod	Total	Low	Mod	Total	Low/Mod
# of Households	0	0	0	0/11	0/11	0/22	0
# Renter Households	0	0	0	0/11	0/11	0/22	0

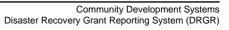
Activity Locations

No Activity Locations found.

Other Funding Sources Budgeted - Detail No Other Match Funding Sources Found

Other Funding Sources

No Other Funding Sources Found Total Other Funding Sources





Activity Title:

48USJB1123 - St. John Home Rehab LMI - 14

Activitiy Category:
Rehabilitation/reconstruction of residential structures
Project Number:
3061-R14
Projected Start Date:
01/01/2017
Benefit Type: Direct Benefit (Households)
National Objective:
Low/Mod

Activity Status: Under Way Project Title: St. John The Baptist Allocation-R14 Projected End Date: 09/30/2020 Completed Activity Actual End Date:

Responsible Organization:

St. John the Baptist Parish

Overall	Jan 1 thru Mar 31, 2020	To Date
Total Projected Budget from All Sources	N/A	\$1,491,646.28
Total Budget	\$0.00	\$1,491,646.28
Total Obligated	\$0.00	\$1,491,646.28
Total Funds Drawdown	\$0.00	\$1,491,646.28
Program Funds Drawdown	\$0.00	\$1,491,646.28
Program Income Drawdown	\$0.00	\$0.00
Program Income Received	\$0.00	\$0.00
Total Funds Expended	\$0.00	\$1,491,646.28
St. John the Baptist Parish	\$0.00	\$1,491,646.28
Most Impacted and Distressed Expended	\$0.00	\$1,491,646.28
Match Contributed	\$0.00	\$0.00

Activity Description:

Allocation for St. John's Homeowner Rehab program, through grant agreement #14.

Location Description:

St. John the Baptist Parish

Activity Progress Narrative:

No APA necessary. Updated Activity Block Flag; pending resolution by HUD. There were no expenditures this quarter.

-	This Report Period	Cumulative Actual Total / Expected
	Total	Total
# of Housing Units	0	6/1



of Singlefamily Units

0

Beneficiaries Performance Measures

		This Report Per	riod	Cumula	tive Actual Tota	I / Expected	
	Low	Mod	Total	Low	Mod	Total	Low/Mod
# of Households	0	0	0	3/1	3/0	6/1	100.00
# Owner Households	0	0	0	3/1	3/0	6/1	100.00

Activity Locations

No Activity Locations found.

Other Funding Sources Budgeted - Detail No Other Match Funding Sources Found

Other Funding Sources

No Other Funding Sources Found Total Other Funding Sources





Activity Title:

48USJB1124 - St. John Home Rehab UN - 14

48USJB1124 - St. John Home Rehab UN - 14

Activitiy Category:
Rehabilitation/reconstruction of residential structures
Project Number:
3061-R14
Projected Start Date:
01/01/2017
Benefit Type: Direct Benefit (Households)
National Objective:
Urgent Need

Activity Status: Under Way Project Title: St. John The Baptist Allocation-R14 Projected End Date: 09/30/2020 Completed Activity Actual End Date:

Responsible Organization:

St. John the Baptist Parish

Overall	Jan 1 thru Mar 31, 2020	To Date
Total Projected Budget from All Sources	N/A	\$2,050,715.05
Total Budget	\$0.00	\$2,050,715.05
Total Obligated	\$0.00	\$2,050,715.05
Total Funds Drawdown	\$0.00	\$2,050,715.05
Program Funds Drawdown	\$0.00	\$2,050,715.05
Program Income Drawdown	\$0.00	\$0.00
Program Income Received	\$0.00	\$0.00
Total Funds Expended	\$0.00	\$2,050,715.05
St. John the Baptist Parish	\$0.00	\$2,050,715.05
Most Impacted and Distressed Expended	\$0.00	\$2,050,715.05
Match Contributed	\$0.00	\$0.00

Activity Description:

Allocation for St. John the Baptist's homeowner rehab program for Grant Agreement #14.

Location Description:

St. John the Baptist Parish

Activity Progress Narrative:

No APA necessary. Updated Activity Block Flag; pending resolution by HUD. There were no expenditures this quarter.

	This Report Period	Cumulative Actual Total / Expected
	Total	Total
# of Housing Units	0	1/1



of Singlefamily Units

0

Beneficiaries Performance Measures

	Thi	is Report Period		Cumulative	Actual Total / Ex	cpected	
	Low	Mod	Total	Low	Mod	Total	Low/Mod
# of Households	0	0	0	0/0	0/0	1/1	0.00
# Owner Households	0	0	0	0/0	0/0	1/1	0.00

Activity Locations

No Activity Locations found.

Other Funding Sources Budgeted - Detail No Other Match Funding Sources Found

Other Funding Sources

No Other Funding Sources Found Total Other Funding Sources





48USJB1125 - St. John Elevation LMI - 14 48USJB1125 - St. John Elevation LMI - 14

Activitiy Category:

Rehabilitation/reconstruction of residential structures

Project Number:

3061-R14

Projected Start Date:

01/01/2017 **Benefit Type:**

Direct Benefit (Households)

National Objective:

Low/Mod

Activity Status:

Under Way **Project Title:** St. John The Baptist Allocation-R14 **Projected End Date:** 09/30/2020 **Completed Activity Actual End Date:**

Responsible Organization:

St. John the Baptist Parish

Overall	Jan 1 thru Mar 31, 2020	To Date
Total Projected Budget from All Sources	N/A	\$477,331.33
Total Budget	\$0.00	\$477,331.33
Total Obligated	\$0.00	\$477,331.33
Total Funds Drawdown	\$0.00	\$477,331.33
Program Funds Drawdown	\$0.00	\$477,331.33
Program Income Drawdown	\$0.00	\$0.00
Program Income Received	\$0.00	\$0.00
Total Funds Expended	\$0.00	\$477,331.33
St. John the Baptist Parish	\$0.00	\$477,331.33
Most Impacted and Distressed Expended	\$0.00	\$477,331.33
Match Contributed	\$0.00	\$0.00

Activity Description:

Allocation for St. John the Baptist Elevation program through Grant Agreement #14.

Location Description:

St. John the Baptist Parish

Activity Progress Narrative:

No APA necessary. Updated Activity Block Flag; pending resolution by HUD. There were no expenditures this quarter.

	This Report Period	Cumulative Actual Total / Expected
	Total	Total
# of Housing Units	0	1/1
# of Singlefamily Units	0	1/1



		This Report Period		Cumula	Cumulative Actual Total / Expected		
	Low	Mod	Total	Low	Mod	Total	Low/Mod
# of Households	0	0	0	1/1	0/0	1/1	100.00
# Owner Households	0	0	0	1/1	0/0	1/1	100.00

Activity Locations

No Activity Locations found.

Other Funding Sources Budgeted - Detail

No Other Match Funding Sources Found

Other Funding Sources No Other Funding Sources Found Total Other Funding Sources



48USJB1126 - St. John Elevation UN -14 48USJB1126 - St. John Elevation UN -14

Activitiy Category:

Rehabilitation/reconstruction of residential structures

Project Number:

3061-R14

Projected Start Date: 01/01/2017

Benefit Type: Direct Benefit (Households)

National Objective:

Urgent Need

Activity Status:

Under Way **Project Title:** St. John The Baptist Allocation-R14 **Projected End Date:** 09/30/2020 **Completed Activity Actual End Date:**

Responsible Organization:

St. John the Baptist Parish

Overall	Jan 1 thru Mar 31, 2020	To Date
Total Projected Budget from All Sources	N/A	\$432,259.80
Total Budget	\$0.00	\$432,259.80
Total Obligated	\$0.00	\$432,259.80
Total Funds Drawdown	\$0.00	\$432,259.80
Program Funds Drawdown	\$0.00	\$432,259.80
Program Income Drawdown	\$0.00	\$0.00
Program Income Received	\$0.00	\$0.00
Total Funds Expended	\$0.00	\$432,259.80
St. John the Baptist Parish	\$0.00	\$432,259.80
Most Impacted and Distressed Expended	\$0.00	\$432,259.80
Match Contributed	\$0.00	\$0.00

Activity Description:

Allocation for St. John the Baptist elevation cost share program through Grant Agreement #14.

Location Description:

St. John the Baptist Parish

Activity Progress Narrative:

No APA necessary. Updated Activity Block Flag; pending resolution by HUD. There were no expenditures this quarter.

	This Report Period	Cumulative Actual Total / Expected		
	Total	Total		
# of Housing Units	0	0/1		
# of Singlefamily Units	0	0/1		



		This Report Period		Cumula	Cumulative Actual Total / Expected		
	Low	Mod	Total	Low	Mod	Total	Low/Mod
# of Households	0	0	0	0/0	0/0	0/1	0
# Owner Households	0	0	0	0/0	0/0	0/1	0

Activity Locations

No Activity Locations found.

Other Funding Sources Budgeted - Detail

No Other Match Funding Sources Found

Other Funding Sources No Other Funding Sources Found Total Other Funding Sources



48USJB1504 - St. John Small Rental LMI - 14

Activitiy Category:
Rehabilitation/reconstruction of residential structures
Project Number:
3061-R14
Projected Start Date:
01/01/2017
Benefit Type: Direct Benefit (Households)
National Objective:
Low/Mod

Activity Status: Under Way Project Title: St. John The Baptist Allocation-R14 Projected End Date: 09/30/2020 Completed Activity Actual End Date:

Responsible Organization:

St. John the Baptist Parish

Overall	Jan 1 thru Mar 31, 2020	To Date
Total Projected Budget from All Sources	N/A	\$178,202.17
Total Budget	\$0.00	\$178,202.17
Total Obligated	\$0.00	\$178,202.17
Total Funds Drawdown	\$0.00	\$178,202.17
Program Funds Drawdown	\$0.00	\$178,202.17
Program Income Drawdown	\$0.00	\$0.00
Program Income Received	\$0.00	\$0.00
Total Funds Expended	\$0.00	\$178,202.17
St. John the Baptist Parish	\$0.00	\$178,202.17
Most Impacted and Distressed Expended	\$0.00	\$178,202.17
Match Contributed	\$0.00	\$0.00

Activity Description:

Allocation for St. John the Baptist Small Rental program through Grant Agreement #14.

Location Description:

St. John the Baptist Parish

Activity Progress Narrative:

No APA necessary. Updated Activity Block Flag; pending resolution by HUD. There were no expenditures this quarter.

Accomplishments Performance Measures

	This Report Period	Cumulative Actual Total / Expected
	Total	Total
# of Housing Units	0	0/2



# of Multifamily Units	0	0/1
# of Singlefamily Units	0	0/1

		This Report Period		Cumula	Cumulative Actual Total / Expected		
	Low	Mod	Total	Low	Mod	Total	Low/Mod
# of Households	0	0	0	0/2	0/0	0/2	0
# Renter Households	0	0	0	0/2	0/0	0/2	0

Activity Locations

No Activity Locations found.

Other Funding Sources Budgeted - Detail No Other Match Funding Sources Found

Other Funding Sources

No Other Funding Sources Found Total Other Funding Sources Amount

Community Development Systems Disaster Recovery Grant Reporting System (DRGR)



48USJB1704 - St. John Demo and Clearance SB

Activitiy Category:	Activity Status:
Clearance and Demolition	Completed
Project Number:	Project Title:
3061-R14	St. John The Baptist Allocation-R14
Projected Start Date:	Projected End Date:
01/01/2017	09/10/2018
Benefit Type: Area Benefit (Census)	Completed Activity Actual End Date:
National Objective:	Responsible Organization:
Slums and Blight	St. John the Baptist Parish

Overall	Jan 1 thru Mar 31, 2020	To Date
Total Projected Budget from All Sources	N/A	\$95,912.55
Total Budget	\$0.00	\$95,912.55
Total Obligated	\$0.00	\$95,912.55
Total Funds Drawdown	\$0.00	\$95,912.55
Program Funds Drawdown	\$0.00	\$95,912.55
Program Income Drawdown	\$0.00	\$0.00
Program Income Received	\$0.00	\$0.00
Total Funds Expended	\$0.00	\$95,912.55
St. John the Baptist Parish	\$0.00	\$95,912.55
Most Impacted and Distressed Expended	\$0.00	\$95,912.55
Match Contributed	\$0.00	\$0.00

Activity Description:

Allocation for St. John the Baptist Parish Demo and Clearance program through Grant Agreement #14.

Location Description:

St. John the Baptist Parish

Activity Progress Narrative:

There were no expenditures this quarter.

Accomplishments Performance Measures

No Accomplishments Performance Measures



	Benefic	Beneficiaries - Area Benefit Census			
Low Mod				Low/Mod	
# of Persons	0	0	1	0.00	
LMI%:					

Activity Locations

No Activity Locations found.

Other Funding Sources Budgeted - Detail

No Other Match Funding Sources Found

Other Funding Sources

No Other Funding Sources Found Total Other Funding Sources



48USJB7005 - St. John Small Business GL LMI - 14

Activitiy Category:

Activity Title:

Econ. development or recovery activity that creates/retains **Project Number:**

3061-R14 **Projected Start Date:** 01/01/2017

Benefit Type: Direct Benefit (Persons)

National Objective: Low/Mod

Activity Status: Completed Project Title: St. John The Baptist Allocation-R14 Projected End Date: 01/15/2019 Completed Activity Actual End Date:

Responsible Organization:

St. John the Baptist Parish

Overall	lon 1 thru Mar 21, 2020	To Date
	Jan 1 thru Mar 31, 2020	
Total Projected Budget from All Sources	N/A	\$168,182.57
Total Budget	\$0.00	\$168,182.57
Total Obligated	\$0.00	\$168,182.57
Total Funds Drawdown	\$0.00	\$168,182.57
Program Funds Drawdown	\$0.00	\$168,182.57
Program Income Drawdown	\$0.00	\$0.00
Program Income Received	\$0.00	\$0.00
Total Funds Expended	\$0.00	\$168,182.57
St. John the Baptist Parish	\$0.00	\$168,182.57
Most Impacted and Distressed Expended	\$0.00	\$168,182.57
Match Contributed	\$0.00	\$0.00

Activity Description:

Small Business G&L allocation through grant agreement #15.

Location Description:

St. John the Baptist Parish

Activity Progress Narrative:

There were no expenditures this quarter.

Accomplishments Performance Measures

No Accomplishments Performance Measures

48USJB7005 - St. John Small Business GL LMI - 14

	Th	This Report Period		Cumulative Actual Total / Expected			
	Low	Mod	Total	Low	Mod	Total	Low/Mod
# of Persons	0	0	0	0/1	0/0	0/1	0

Activity Locations

No Activity Locations found.

Other Funding Sources Budgeted - Detail

No Other Match Funding Sources Found

Other Funding Sources

No Other Funding Sources Found Total Other Funding Sources



48USJB7006 - St. John Small Business GL UN - 14

48USJB7006 - St. John Small Business GL UN - 14

Activitiy Category:

Econ. development or recovery activity that creates/retains **Project Number:**

3061-R14 **Projected Start Date:**

01/01/2017

Benefit Type: Direct Benefit (Persons)

National Objective: **Urgent Need**

Activity Status: Completed **Project Title:** St. John The Baptist Allocation-R14 **Projected End Date:** 01/15/2019 **Completed Activity Actual End Date:**

Responsible Organization:

St. John the Baptist Parish

Overall	Jan 1 thru Mar 31, 2020	To Date
Total Projected Budget from All Sources	N/A	\$120,010.45
Total Budget	\$0.00	\$120,010.45
Total Obligated	\$0.00	\$120,010.45
Total Funds Drawdown	\$0.00	\$120,010.45
Program Funds Drawdown	\$0.00	\$120,010.45
Program Income Drawdown	\$0.00	\$0.00
Program Income Received	\$0.00	\$0.00
Total Funds Expended	\$0.00	\$120,010.45
St. John the Baptist Parish	\$0.00	\$120,010.45
Most Impacted and Distressed Expended	\$0.00	\$120,010.45
Match Contributed	\$0.00	\$0.00

Activity Description:

Small Business G&L allocation through grant agreement #14.

Location Description:

St. John the Baptist Parish

Activity Progress Narrative:

There were no expenditures this quarter.

Accomplishments Performance Measures

No Accomplishments Performance Measures

	This Report Period		Cumulative Actual Total / Expected				
	Low	Mod	Total	Low	Mod	Total	Low/Mod
# of Persons	0	0	0	0/0	0/0	0/1	0

Activity Locations

No Activity Locations found.

Other Funding Sources Budgeted - Detail

No Other Match Funding Sources Found

Other Funding Sources No Other Funding Sources Found Total Other Funding Sources

Amount

Project # / 3061-R14 (Ext) / St. John The Baptist Allocation-R14 (Ext)

Grantee Activity Number:	48UGAR1701 - SJB - Garyville DandC (Ext)
Activity Title:	SJB - Garyville DandC - 48UGAR1701 (E

Activitiy Category:	Activity Status:
Clearance and Demolition	Under Way
Project Number:	Project Title:
3061-R14 (Ext)	St. John The Baptist Allocation-R14 (Ext)
Projected Start Date:	Projected End Date:
04/01/2019	09/30/2022
Benefit Type: Direct Benefit (Persons)	Completed Activity Actual End Date:
National Objective:	Responsible Organization:
Urgent Need	St. John the Baptist Parish Housing Authority

Overall Jan 1 thru Mar 31, 2020 **To Date Total Projected Budget from All Sources** N/A \$0.00 **Total Budget** \$0.00 \$0.00 **Total Obligated** \$0.00 \$0.00 **Total Funds Drawdown** \$0.00 \$0.00 **Program Funds Drawdown** \$0.00 \$0.00 **Program Income Drawdown** \$0.00 \$0.00 **Program Income Received** \$0.00 \$0.00 **Total Funds Expended** \$0.00 \$0.00 St. John the Baptist Parish Housing Authority \$0.00 \$0.00 Most Impacted and Distressed Expended \$0.00 \$0.00 **Match Contributed** \$0.00 \$0.00





Activity Description:

Isaac Extension Activity: This activity will remove 9 dwellings and one non-dwelling building on St. John the Baptist Public Housing Authority (SJBPHA) Garyville public housing site that were damaged by Hurricane Isaac. A portion of the site is being redeveloped with \$5.1 million in CDBG-DR funds. This supplemental activity will be used to demolish storm-damaged units adjacent to, but not on, the portion of the site to be occupied by new construction units.

Location Description:

This grant will be used to demolish buildings at the following address (all on Historic East Street, Garyville, LA): 356-58, 360-62, 357-59, 363-65, 369-71, 404, 403-07, 409, 411-413 and one non-dwelling building (no address, adjacent to 360-62).

Block Group 1, Census Tract 706, St. John the Baptist Parish; Block Group 2, Census Tract 706, St. John the Baptist Parish

Activity Progress Narrative:

There were no expenditures this quarter.

Accomplishments Performance Measures

	This Report Period	Cumulative Actual Total / Expected
	Total	Total
# of Properties	0	0/10
# of buildings (non-residential)	0	0/1
	This Report Period	Cumulative Actual Total / Expected
	Total	Total
# of Housing Units	0	0/9
# of Multifamily Units	0	0/9

Beneficiaries Performance Measures

	This Report Period		Cumulative Actual Total / Expected				
	Low	Mod	Total	Low	Mod	Total	Low/Mod
# of Persons	0	0	0	0/1020	0/240	0/2685	0

Activity Locations

No Activity Locations found.

Other Funding Sources Budgeted - Detail

No Other Match Funding Sources Found

Other Funding Sources

No Other Funding Sources Found Total Other Funding Sources



48UGAR1702 - SJB - Garyville Construction (Ext)

SJB - Garyville Construction - 48UGAR1702 (Ext)

Activitiy Category:	Activity Status:
Construction of new housing	Under Way
Project Number:	Project Title:
3061-R14 (Ext)	St. John The Baptist Allocation-R14 (Ext)
Projected Start Date:	Projected End Date:
04/01/2019	09/30/2022
Benefit Type: Direct Benefit (Households)	Completed Activity Actual End Date:
National Objective:	Responsible Organization:
Low/Mod	New St. John Partnership Phase 1, LLC

Overall	Jan 1 thru Mar 31, 2020	To Date
Total Projected Budget from All Sources	N/A	\$1,805,423.52
Total Budget	(\$98,285.34)	\$1,805,423.52
Total Obligated	(\$33,285.34)	\$1,805,423.52
Total Funds Drawdown	\$1,380.00	\$1,805,423.52
Program Funds Drawdown	\$1,380.00	\$1,805,423.52
Program Income Drawdown	\$0.00	\$0.00
Program Income Received	\$0.00	\$0.00
Total Funds Expended	\$1,380.00	\$1,805,423.52
New St. John Partnership Phase 1, LLC	(\$642,772.72)	\$0.00
St. John the Baptist Parish Housing Authority	\$644,152.72	\$1,805,423.52
Most Impacted and Distressed Expended	\$1,380.00	\$1,805,423.52
Match Contributed	\$0.00	\$0.00

Activity Description:

Isaac Extension Activity: Construction of 22 new affordable multi-family rental units on Site 1A of the Garyville Redevelopment Project.

Location Description:

Site 1A of the Garyville Redevelopment Project in Garyville, LA.

Activity Progress Narrative:

APA 15 approved March 9, 2020. Remaining funds were moved moved funds from one Responsible Org to another. Funds were moved to 65VSSD1201 - Isaac Soft Second Mortgage (Ext). No APA necessary. Updated Activity Block Flag; pending resolution by HUD. Expenditures this quarter were for administrative costs at LHC.



Accomplishments Performance Measures

	This Report Period	Cumulative Actual Total / Expected
	Total	Total
# of Housing Units	0	38/22
# of Multifamily Units	0	38/22

Beneficiaries Performance Measures

		This Report Per	riod	Cumula	tive Actual Tota	I / Expected	
	Low	Mod	Total	Low	Mod	Total	Low/Mod
# of Households	0	0	0	38/11	0/11	38/22	100.00
# Renter Households	0	0	0	38/11	0/11	38/22	100.00

Activity Locations

No Activity Locations found.

Other Funding Sources Budgeted - Detail

No Other Match Funding Sources Found

Other Funding Sources

No Other Funding Sources Found Total Other Funding Sources



48USJB1123 - St. John Home Rehab LMI - 14 (Ext)

Activitiy Category:
Rehabilitation/reconstruction of residential structures
Project Number:
3061-R14 (Ext)
Projected Start Date:
04/01/2019
Benefit Type: Direct Benefit (Households)
National Objective:
Low/Mod

Activity Status: Under Way Project Title: St. John The Baptist Allocation-R14 (Ext) Projected End Date: 09/30/2022 Completed Activity Actual End Date:

Responsible Organization:

St. John the Baptist Parish

Overall	Jan 1 thru Mar 31, 2020	To Date
Total Projected Budget from All Sources	N/A	\$1,917,503.45
Total Budget	\$0.00	\$1,917,503.45
Total Obligated	\$187,523.39	\$1,917,503.45
Total Funds Drawdown	\$265,544.33	\$1,141,528.91
Program Funds Drawdown	\$265,544.33	\$1,141,528.91
Program Income Drawdown	\$0.00	\$0.00
Program Income Received	\$0.00	\$0.00
Total Funds Expended	\$265,544.33	\$1,141,528.91
St. John the Baptist Parish	\$265,544.33	\$1,141,528.91
Most Impacted and Distressed Expended	\$265,544.33	\$1,141,528.91
Match Contributed	\$0.00	\$0.00

Activity Description:

Isaac Extension Activity: Allocation for St. John's Homeowner Rehab program, through grant agreement #14.

Location Description:

St. John the Baptist Parish

Activity Progress Narrative:

No APA necessary. Updated Activity Block Flag; pending resolution by HUD. Obligation change. Expenditures this quarter were for project delivery and construction.

Accomplishments Performance Measures

	This Report Period	Cumulative Actual Total / Expected
	Total	Total
# of Housing Units	4	33/1



of Singlefamily Units

4

33/1

Beneficiaries Performance Measures

	This Report Period		Cumula	Cumulative Actual Total / Expected			
	Low	Mod	Total	Low	Mod	Total	Low/Mod
# of Households	1	3	4	14/1	19/0	33/1	100.00
# Owner Households	1	3	4	14/1	19/0	33/1	100.00

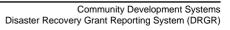
Activity Locations

No Activity Locations found.

Other Funding Sources Budgeted - Detail No Other Match Funding Sources Found

Other Funding Sources

No Other Funding Sources Found Total Other Funding Sources





48USJB1124 - St. John Home Rehab UN - 14 (Ext)

Activitiy Category:
Rehabilitation/reconstruction of residential structures
Project Number:
3061-R14 (Ext)
Projected Start Date:
04/01/2019
Benefit Type: Direct Benefit (Households)
National Objective:
Urgent Need

Activity Status: Under Way Project Title: St. John The Baptist Allocation-R14 (Ext) Projected End Date: 09/30/2022 Completed Activity Actual End Date:

Responsible Organization:

St. John the Baptist Parish

Overall	law d three Mar 24, 2020	
Overall	Jan 1 thru Mar 31, 2020	To Date
Total Projected Budget from All Sources	N/A	\$466,341.45
Total Budget	\$0.00	\$466,341.45
Total Obligated	\$162,523.40	\$466,341.45
Total Funds Drawdown	\$18,024.32	\$197,937.90
Program Funds Drawdown	\$18,024.32	\$197,937.90
Program Income Drawdown	\$0.00	\$0.00
Program Income Received	\$0.00	\$0.00
Total Funds Expended	\$18,024.32	\$197,937.90
St. John the Baptist Parish	\$18,024.32	\$197,937.90
Most Impacted and Distressed Expended	\$18,024.32	\$197,937.90
Match Contributed	\$0.00	\$0.00

Activity Description:

Isaac Extension Activity: Allocation for St. John the Baptist's homeowner rehab program for Grant Agreement #14.

Location Description:

St. John the Baptist Parish

Activity Progress Narrative:

No APA necessary. Obligation change. Updated Activity Block Flag; pending resolution by HUD. Expenditures this quarter were for project delivery costs.

Accomplishments Performance Measures

This Report Period Total Cumulative Actual Total / Expected Total



# of Housing Units	0	19/1
# of Singlefamily Units	0	19/1

	This Report Period		Cumulative Actual Total / Expected				
	Low	Mod	Total	Low	Mod	Total	Low/Mod
# of Households	0	0	0	0/1	0/0	19/1	0.00
# Owner Households	0	0	0	0/1	0/0	19/1	0.00

Activity Locations

No Activity Locations found.

Other Funding Sources Budgeted - Detail No Other Match Funding Sources Found

Other Funding Sources

No Other Funding Sources Found Total Other Funding Sources



48USJB1125 - St. John Elevation LMI - 14 (Ext)

Activitiy Category:
Rehabilitation/reconstruction of residential structures
Project Number:
3061-R14 (Ext)
Projected Start Date:
04/01/2019
Benefit Type: Direct Benefit (Households)
National Objective:
Low/Mod

Activity Status: Under Way Project Title: St. John The Baptist Allocation-R14 (Ext) Projected End Date: 09/30/2022 Completed Activity Actual End Date:

Responsible Organization:

St. John the Baptist Parish

Overall	Jan 1 thru Mar 31, 2020	To Date
Total Projected Budget from All Sources	N/A	\$16,690.00
Total Budget	\$0.00	\$16,690.00
Total Obligated	\$0.00	\$16,690.00
Total Funds Drawdown	\$0.00	\$16,690.00
Program Funds Drawdown	\$0.00	\$16,690.00
Program Income Drawdown	\$0.00	\$0.00
Program Income Received	\$0.00	\$0.00
Total Funds Expended	\$0.00	\$16,690.00
St. John the Baptist Parish	\$0.00	\$16,690.00
Most Impacted and Distressed Expended	\$0.00	\$16,690.00
Match Contributed	\$0.00	\$0.00

Activity Description:

Isaac Extension Activity: Allocation for St. John the Baptist Elevation Program through Grant Agreement #14 (LMI)

Location Description:

St. John the Baptist Parish

Activity Progress Narrative:

No APA necessary. Updated Activity Block Flag; pending resolution by HUD. There were no expenditures this quarter.

Accomplishments Performance Measures

This Report Period Total Cumulative Actual Total / Expected Total





# of Housing Units	0	2/1
# of Singlefamily Units	0	2/1

	This Report Period		Cumula	Cumulative Actual Total / Expected			
	Low	Mod	Total	Low	Mod	Total	Low/Mod
# of Households	0	0	0	0/1	2/0	2/1	100.00
# Owner Households	0	0	0	0/1	2/0	2/1	100.00

Activity Locations

No Activity Locations found.

Other Funding Sources Budgeted - Detail No Other Match Funding Sources Found

Other Funding Sources

No Other Funding Sources Found Total Other Funding Sources



48USJB1126 - St. John Elevation UN -14 (Ext)

Activitiy Category:
Rehabilitation/reconstruction of residential structures
Project Number:
3061-R14 (Ext)
Projected Start Date:
04/01/2019
Benefit Type: Direct Benefit (Households)
National Objective:
Urgent Need

Activity Status: Under Way Project Title: St. John The Baptist Allocation-R14 (Ext) Projected End Date: 09/30/2022 Completed Activity Actual End Date:

Responsible Organization: St. John the Baptist Parish

Overall	Jan 1 thru Mar 31, 2020	To Date
Total Projected Budget from All Sources	N/A	\$29,260.00
Total Budget	\$0.00	\$29,260.00
Total Obligated	\$0.00	\$29,260.00
Total Funds Drawdown	\$0.00	\$29,260.00
Program Funds Drawdown	\$0.00	\$29,260.00
Program Income Drawdown	\$0.00	\$0.00
Program Income Received	\$0.00	\$0.00
Total Funds Expended	\$0.00	\$29,260.00
St. John the Baptist Parish	\$0.00	\$29,260.00
Most Impacted and Distressed Expended	\$0.00	\$29,260.00
Match Contributed	\$0.00	\$0.00

Activity Description:

Isaac Extension Activity: Allocation for St. John the Baptist Elevation Program through Grant #14 (UN)

Location Description:

St. John the Baptist Parish

Activity Progress Narrative:

No APA necessary. Updated Activity Block Flag; pending resolution by HUD. There were no expenditures this quarter.

Accomplishments Performance Measures

	This Report Period	Cumulative Actual Total / Expected
	Total	Total
# of Housing Units	0	3/1



of Singlefamily Units

0

Beneficiaries Performance Measures

	Т	This Report Period			Cumulative Actual Total / Expected		
	Low	Mod	Total	Low	Mod	Total	Low/Mod
# of Households	0	0	0	0/1	0/0	3/1	0.00
# Owner Households	0	0	0	0/1	0/0	3/1	0.00

Activity Locations

No Activity Locations found.

Other Funding Sources Budgeted - Detail No Other Match Funding Sources Found

Other Funding Sources

No Other Funding Sources Found Total Other Funding Sources



48USJB1504 - St. John Small Rental LMI - 14 (Ext)

Activitiy Category:	Activity Status:
Rehabilitation/reconstruction of residential structures	Under Way
Project Number:	Project Title:
3061-R14 (Ext)	St. John The Baptist Allocation-R14 (Ext)
Projected Start Date:	Projected End Date:
04/01/2019	09/30/2022
Benefit Type: Direct Benefit (Households)	Completed Activity Actual End Date:
National Objective:	Responsible Organization:
Low/Mod	St. John the Baptist Parish

Overall	Jan 1 thru Mar 31, 2020	To Date
Total Projected Budget from All Sources	N/A	\$17,574.84
Total Budget	\$0.00	\$17,574.84
Total Obligated	\$0.00	\$17,574.84
Total Funds Drawdown	\$0.00	\$17,574.84
Program Funds Drawdown	\$0.00	\$17,574.84
Program Income Drawdown	\$0.00	\$0.00
Program Income Received	\$0.00	\$0.00
Total Funds Expended	\$0.00	\$17,574.84
St. John the Baptist Parish	\$0.00	\$17,574.84
Most Impacted and Distressed Expended	\$0.00	\$17,574.84
Match Contributed	\$0.00	\$0.00

Activity Description:

Isaac Extension Activity: Allocation for St. John the Baptist Small Rental program through Grant Agreement #14.

Location Description:

St. John the Baptist Parish

Activity Progress Narrative:

No APA necessary. Updated Activity Block Flag; pending resolution by HUD. There were no expenditures this quarter.

Accomplishments Performance Measures

	This Report Period	Cumulative Actual Total / Expected
	Total	Total
# of Housing Units	0	0/2



# of Multifamily Units	0	0/1
# of Singlefamily Units	0	0/1

	This Report Period			Cumula	Cumulative Actual Total / Expected		
	Low	Mod	Total	Low	Mod	Total	Low/Mod
# of Households	0	0	0	0/2	0/0	0/2	0
# Renter Households	0	0	0	0/2	0/0	0/2	0

Activity Locations

No Activity Locations found.

Other Funding Sources Budgeted - Detail No Other Match Funding Sources Found

Other Funding Sources

No Other Funding Sources Found Total Other Funding Sources Amount

Community Development Systems Disaster Recovery Grant Reporting System (DRGR)



Grantee Activity Number:

Activity Title:

48USJB7005 - St. John Small Bus. GL LMI - 14 (Ext) 48USJB7005 - St. John Small Bus GL LMI - 14 (

Activitiy Category:

Econ. development or recovery activity that creates/retains **Project Number:**

3061-R14 (Ext)

Projected Start Date: 04/01/2019

Benefit Type: Direct Benefit (Persons)

National Objective: Low/Mod

Activity Status: Under Way Project Title: St. John The Baptist Allocation-R14 (Ext) Projected End Date: 09/30/2022 Completed Activity Actual End Date:

Responsible Organization:

St. John the Baptist Parish

Overall	Jan 1 thru Mar 31, 2020	To Date
Total Projected Budget from All Sources	N/A	\$0.00
Total Budget	\$0.00	\$0.00
Total Obligated	\$0.00	\$0.00
Total Funds Drawdown	\$0.00	\$0.00
Program Funds Drawdown	\$0.00	\$0.00
Program Income Drawdown	\$0.00	\$0.00
Program Income Received	\$0.00	\$0.00
Total Funds Expended	\$0.00	\$0.00
St. John the Baptist Parish	\$0.00	\$0.00
Most Impacted and Distressed Expended	\$0.00	\$0.00
Match Contributed	\$0.00	\$0.00

Activity Description:

Isaac Extension Activity: Small Business G&L allocation through grant agreement #15.

Location Description:

St. John the Baptist Parish

Activity Progress Narrative:

No APA necessary. Due to Flag review combined with OCD Closeout Status review, found this was a Null Activity with an Action Plan with beneficiaries and performance measures. These were updated to zero. The QPR was updated with comments reflecting this change. Updated Activity Block Flag with comments "These were activities that were never used and all metrics/budgets, etc. have been removed from them." Pending resolution by HUD.



Accomplishments Performance Measures

No Accomplishments Performance Measures

Beneficiaries Performance Measures

	This	This Report Period			Cumulative Actual Total / Expected		
	Low	Mod	Total	Low	Mod	Total Low/Mod	d
# of Persons	0	0	0	0/0	0/0	0/0	0
Activity Locations No Activity Locations found	ł.						
Other Funding Sources Budgeted - Detail No Other Match Funding Sources Found							
Other Funding Sources No Other Funding Sources Found						Amount	
Total Other Funding Sources							





48USJB7006 - St. John Small Bus GL UN - 14 (E

Activitiy Category:

Activity Title:

Econ. development or recovery activity that creates/retains **Project Number:**

3061-R14 (Ext)

Projected Start Date: 04/01/2019

Benefit Type: Direct Benefit (Persons)

National Objective: Urgent Need

Activity Status: Under Way Project Title: St. John The Baptist Allocation-R14 (Ext) Projected End Date: 09/30/2022 Completed Activity Actual End Date:

Responsible Organization:

St. John the Baptist Parish

Overall	Jan 1 thru Mar 31, 2020	To Date
Total Projected Budget from All Sources	N/A	\$0.00
Total Budget	\$0.00	\$0.00
Total Obligated	\$0.00	\$0.00
Total Funds Drawdown	\$0.00	\$0.00
Program Funds Drawdown	\$0.00	\$0.00
Program Income Drawdown	\$0.00	\$0.00
Program Income Received	\$0.00	\$0.00
Total Funds Expended	\$0.00	\$0.00
St. John the Baptist Parish	\$0.00	\$0.00
Most Impacted and Distressed Expended	\$0.00	\$0.00
Match Contributed	\$0.00	\$0.00

Activity Description:

Isaac Extension Activity: Small Business G&L allocation through grant agreement #14.

Location Description:

St. John the Baptist Parish

Activity Progress Narrative:

No APA necessary. Due to Flag review combined with OCD Closeout Status review, found this was a Null Activity with an Action Plan with beneficiaries and performance measures. These were updated to zero. The QPR was updated with comments reflecting this change. Updated Activity Block Flag with comments "These were activities that were never used and all metrics/budgets, etc. have been removed from them." Pending resolution by HUD.



48USJB7006 - St. John Small Bus. GL UN - 14 (Ext)

Accomplishments Performance Measures

No Accomplishments Performance Measures

Beneficiaries Performance Measures

	This	This Report Period			Cumulative Actual Total / Expected		
	Low	Mod	Total	Low	Mod	Total	Low/Mod
# of Persons	0	0	0	0/0	0/0	0/0	0

Activity Locations

No Activity Locations found.

Other Funding Sources Budgeted - Detail No Other Match Funding Sources Found

Other Funding Sources

No Other Funding Sources Found Total Other Funding Sources Amount

Project # / 3062-R01 / Plaquemines Parish Allocation - R1

Grantee Activity Number:	38UPLQ1001 - Plaquemines - Admin - R1
Activity Title:	Plaquemines - Administration - R1
Activitiv Category:	Activity Status:

Activity Category:	Activity Status:
Administration	Under Way
Project Number:	Project Title:
3062-R01	Plaquemines Parish Allocation - R1
Projected Start Date:	Projected End Date:
05/01/2013	06/30/2020
Benefit Type: N/A	Completed Activity Actual End Date:
National Objective:	Responsible Organization:
N/A	Plaquemines Parish Government

Overall Total Projected Budget from All Sources	Jan 1 thru Mar 31, 2020 N/A	To Date \$284.50
Total Budget	\$0.00	\$284.50
Total Obligated	\$0.00	\$284.50
Total Funds Drawdown	\$0.00	\$284.50
Program Funds Drawdown	\$0.00	\$284.50
Program Income Drawdown	\$0.00	\$0.00
Program Income Received	\$0.00	\$0.00
Total Funds Expended	\$0.00	\$284.50



Plaquemines Parish Government	\$0.00	\$284.50
Most Impacted and Distressed Expended	\$284.50	\$284.50
Match Contributed	\$0.00	\$0.00

Activity Description:

This activity is for overall parish administration of the Plaqemines Parish Isaac D-CDBG allocatioin

Location Description:

Across Plaquemines Parish

Activity Progress Narrative:

There were no expenditures this quarter. MID expenditures were entered to reconcile the "To Date" expended numbers in the QPR.

Accomplishments Performance Measures

No Accomplishments Performance Measures

Beneficiaries Performance Measures

No Beneficiaries Performance Measures found.

Activity Locations

No Activity Locations found.

Other Funding Sources Budgeted - Detail

No Other Match Funding Sources Found

Other Funding Sources No Other Funding Sources Found Total Other Funding Sources Amount

Project # / 3062-R02 / Plaquemines Parish Allocation-R2

Grantee Activity Number:	38UPLQ1103 - HAP2 -LMI - Plaquemines
Activity Title:	Plaquemines - HAP2 -LMI - 38PLQ1103

Activity Status:

Under Way **Project Title:** Plaquemines Parish Allocation-R2 **Projected End Date:** 06/30/2020 **Completed Activity Actual End Date:**

Responsible Organization: Plaquemines Parish Government



Overall	Jan 1 thru Mar 31, 2020	To Date
Total Projected Budget from All Sources	N/A	\$358,715.50
Total Budget	\$0.00	\$358,715.50
Total Obligated	\$0.00	\$358,715.50
Total Funds Drawdown	\$0.00	\$358,715.50
Program Funds Drawdown	\$0.00	\$358,715.50
Program Income Drawdown	\$0.00	\$0.00
Program Income Received	\$0.00	\$0.00
Total Funds Expended	\$0.00	\$358,715.50
Plaquemines Parish Government	\$0.00	\$358,715.50
Most Impacted and Distressed Expended	\$328,715.50	\$358,715.50
Match Contributed	\$0.00	\$0.00

Ancillary Activities

Responsible Organization	Activity Type	Project #	Grantee Activity #	Activity Title	Program Income Account
Plaquemines Parish Government	Rehabilitation/reconstru ction of residential structures	3062-R03	38UPLQ1101 - HAP - LMI - Plaquemines	Plaquemines - HAP - LMI - 38UPLQ1101	General Account
Plaquemines Parish Government	Rehabilitation/reconstru ction of residential structures	3062-R03	38UPLQ1102 - HAP - UN - Plaquemines	Plaquemines - HAP - UN - 38UPLQ1102	General Account
Plaquemines Parish Government	Rehabilitation/reconstru ction of residential structures	3062-R02	38UPLQ1104 - HAP2 - UN - Plaquemines	Plaquemines - HAP2 - UN - 38UPLQ1104	General Account

Activity Description:

This activity is for the Plaquemines Homeowner Assistance Program which will provide homeowner rehabilitation assistance to parish residents. These initial funds are for program development and initial applicant intake for LMI beneficiaries.

Location Description:

Throughout Plaquemines Parish, LA

Activity Progress Narrative:

There were no expenditures in this activity this quarter. MID expenditures were entered to reconcile the "To Date" expended numbers in the QPR.

Accomplishments Performance Measures

	This Report Period	Cumulative Actual Total / Expected
	Total	Total
# of Housing Units	0	0/0
# of Singlefamily Units	0	0/0

Beneficiaries Performance Measures

		This Report Period		Cumula	Cumulative Actual Total / Expected		
	Low	Mod	Total	Low	Mod	Total	Low/Mod
# of Households	0	0	0	0/0	0/0	0/0	0
# Owner Households	0	0	0	0/0	0/0	0/0	0



Other Funding Sources Budgeted - Detail

No Other Match Funding Sources Found

Other Funding Sources

No Other Funding Sources Found Total Other Funding Sources



Grantee Activity Number: Activity Title:

38UPLQ1104 - HAP2 - UN - Plaquemines Plaquemines - HAP2 - UN - 38UPLQ1104

Activitiy Category:

Rehabilitation/reconstruction of residential structures

Project Number:

3062-R02

Projected Start Date:

02/12/2014

Benefit Type: Direct Benefit (Households)

National Objective:

Urgent Need

Activity Status: Cancelled Project Title: Plaquemines Parish Allocation-R2 Projected End Date: 05/01/2018 Completed Activity Actual End Date:

Responsible Organization:

Plaquemines Parish Government

Overall	Jan 1 thru Mar 31, 2020	To Date
Total Projected Budget from All Sources	N/A	\$0.00
Total Budget	\$0.00	\$0.00
Total Obligated	\$0.00	\$0.00
Total Funds Drawdown	\$0.00	\$0.00
Program Funds Drawdown	\$0.00	\$0.00
Program Income Drawdown	\$0.00	\$0.00
Program Income Received	\$0.00	\$0.00
Total Funds Expended	\$0.00	\$0.00
Plaquemines Parish Government	\$0.00	\$0.00
Most Impacted and Distressed Expended	\$0.00	\$0.00
Match Contributed	\$0.00	\$0.00

Activity Description:

This activity is for the Plaquemines Homeowner Assistance Program which will provide homeowner rehabilitation assistance to parish residents. These initial funds are for program development and initial applicant intake for UN beneficiaries.

Location Description:

Throughout Plaquemines Parish, LA

Activity Progress Narrative:

There were no expenditures this quarter.

Accomplishments Performance Measures

	This Report Period	Cumulative Actual Total / Expected
	Total	Total
# of Housing Units	0	0/0
# of Singlefamily Units	0	0/0



		This Report Period		Cumula	Cumulative Actual Total / Expected		
	Low	Mod	Total	Low	Mod	Total	Low/Mod
# of Households	0	0	0	0/0	0/0	0/0	0
# Owner Households	0	0	0	0/0	0/0	0/0	0

Activity Locations

No Activity Locations found.

Other Funding Sources Budgeted - Detail

No Other Match Funding Sources Found

Other Funding Sources No Other Funding Sources Found **Total Other Funding Sources**

Amount

3062-R03 / Plaquemines Parish Allocation-R3 Project # /

Grantee Activity Number:	38UPLQ1101 - HAP - LMI - Plaquemines
Activity Title:	Plaquemines - HAP - LMI - 38UPLQ1101

Activitiy Category:

Rehabilitation/reconstruction of residential structures

Project Number: 3062-R03

Projected Start Date: 10/01/2014

Benefit Type: Direct Benefit (Households)

National Objective: Low/Mod

Activity Status: Under Way **Project Title:** Plaquemines Parish Allocation-R3 **Projected End Date:** 06/30/2020 **Completed Activity Actual End Date:**

Responsible Organization:

Plaquemines Parish Government

Overall	Jan 1 thru Mar 31, 2020	To Date
Total Projected Budget from All Sources	N/A	\$800,000.00
Total Budget	\$0.00	\$800,000.00
Total Obligated	\$0.00	\$800,000.00
Total Funds Drawdown	\$0.00	\$800,000.00
Program Funds Drawdown	\$0.00	\$800,000.00
Program Income Drawdown	\$0.00	\$0.00
Program Income Received	\$0.00	\$0.00
Total Funds Expended	\$0.00	\$564,285.50
Plaquemines Parish Government	\$0.00	\$564,285.50
Most Impacted and Distressed Expended	\$0.00	\$0.00



Activity Description:

This activity is for the Plaquemines Homeowner Assistance Program which will provide homeowner rehabilitation assistance to parish residents. These initial funds are for program development and initial applicant intake for LMI beneficiaries. These funds were approved under Partial Action Plan 3.

Location Description:

Throughout Plaquemines Parish, LA

Activity Progress Narrative:

There were no expenditures this quarter.

Accomplishments Performance Measures

	This Report Period	Cumulative Actual Total / Expected
	Total	Total
# of Properties	0	0/0
	This Report Period	Cumulative Actual Total / Expected
	Total	Total
# of Housing Units	0	0/0

Beneficiaries Performance Measures

		This Report Period		Cumula	Cumulative Actual Total / Expected			
	Low	Mod	Total	Low	Mod	Total	Low/Mod	
# of Households	0	0	0	0/0	0/0	0/0	0	
# Owner Households	0	0	0	0/0	0/0	0/0	0	

Activity Locations

No Activity Locations found.

Other Funding Sources Budgeted - Detail

No Other Match Funding Sources Found

Other Funding Sources

No Other Funding Sources Found Total Other Funding Sources



Grantee Activity Number: Activity Title:

38UPLQ1102 - HAP - UN - Plaquemines Plaquemines - HAP - UN - 38UPLQ1102

Activitiy Category:

Rehabilitation/reconstruction of residential structures

Project Number:

3062-R03

Projected Start Date:

10/01/2014

Benefit Type: Direct Benefit (Households)

National Objective:

Urgent Need

Activity Status: Under Way Project Title: Plaquemines Parish Allocation-R3 Projected End Date: 06/30/2020 Completed Activity Actual End Date:

Responsible Organization:

Plaquemines Parish Government

Overall	Jan 1 thru Mar 31, 2020	To Date
Total Projected Budget from All Sources	N/A	\$0.00
Total Budget	\$0.00	\$0.00
Total Obligated	\$0.00	\$0.00
Total Funds Drawdown	\$0.00	\$0.00
Program Funds Drawdown	\$0.00	\$0.00
Program Income Drawdown	\$0.00	\$0.00
Program Income Received	\$0.00	\$0.00
Total Funds Expended	\$0.00	\$235,714.50
Plaquemines Parish Government	\$0.00	\$235,714.50
Most Impacted and Distressed Expended	\$0.00	\$0.00
Match Contributed	\$0.00	\$0.00

Activity Description:

This activity is for the Plaquemines Homeowner Assistance Program which will provide homeowner rehabilitation assistance to parish residents. These initial funds are for program development and initial applicant intake for Urgent Need beneficiaries. These funds were approved under Partial Action Plan 3.

Location Description:

Throughout Plaquemines Parish

Activity Progress Narrative:

There were no expenditures this quarter.

Accomplishments Performance Measures

	This Report Period	Cumulative Actual Total / Expected
	Total	Total
# of Properties	0	0/0



	This Report Period	Cumulative Actual Total / Expected
	Total	Total
# of Housing Units	0	0/0
# of Singlefamily Units	0	0/0

		This Report Period		Cumula	Cumulative Actual Total / Expected			
	Low	Mod	Total	Low	Mod	Total	Low/Mod	
# of Households	0	0	0	0/0	0/0	0/0	0	
# Owner Households	0	0	0	0/0	0/0	0/0	0	

Activity Locations

No Activity Locations found.

Other Funding Sources Budgeted - Detail

No Other Match Funding Sources Found

Other Funding Sources No Other Funding Sources Found

Total Other Funding Sources

Amount

Project # / 3062-R06 / Plaquemines Parish Allocation - R6

Grantee Activity Number:	38UPLQ1120 - HAP - LMI - Plaquemines
Activity Title:	Plaquemines - HAP - LMI - 38PLQ1120

Activitiy Category:

Rehabilitation/reconstruction of residential structures

Project Number: 3062-R06 Projected Start Date:

02/12/2014

Benefit Type: Direct Benefit (Households)

National Objective: Low/Mod

Activity Status:

Under Way **Project Title:** Plaquemines Parish Allocation - R6 **Projected End Date:** 06/30/2020 **Completed Activity Actual End Date:**

Responsible Organization:

Plaquemines Parish Government

Overall Total Projected Budget from All Sources	Jan 1 thru Mar 31, 2020 N/A	To Date \$1,010,003.86
Total Budget	\$0.00	\$1,010,003.86
Total Obligated	\$0.00	\$1,010,003.86
Total Funds Drawdown	\$0.00	\$1,010,003.86
Program Funds Drawdown	\$0.00	\$1,010,003.86
Program Income Drawdown	\$0.00	\$0.00



Program Income Received	\$0.00	\$0.00
Total Funds Expended	\$0.00	\$1,010,003.86
Plaquemines Parish Government	\$0.00	\$1,010,003.86
Most Impacted and Distressed Expended	\$0.00	\$1,010,003.86
Match Contributed	\$0.00	\$0.00

Activity Description:

This activity is for the Plaquemines Homeowner Assistance Program which will provide homeowner rehabilitation assistance to parish residents. These initial funds are for program development and initial applicant intake for LMI beneficiaries.

Location Description:

Throughout Plaquemines Parish, LA

Activity Progress Narrative:

There were no expenditures this quarter.

Accomplishments Performance Measures

	This Report Period	Cumulative Actual Total / Expected
	Total	Total
# of Housing Units	0	0/0
# of Singlefamily Units	0	0/0

Beneficiaries Performance Measures

	This Report Period		Cumula	Cumulative Actual Total / Expected			
	Low	Mod	Total	Low	Mod	Total	Low/Mod
# of Households	0	0	0	0/0	0/0	0/0	0
# Owner Households	0	0	0	0/0	0/0	0/0	0

Activity Locations

No Activity Locations found.

Other Funding Sources Budgeted - Detail No Other Match Funding Sources Found

Other Funding Sources No Other Funding Sources Found Total Other Funding Sources

Project # / 3062-R07 / Plaquemines Parish Allocation-R7

Grantee Activity Number:	38UPLQ1105 - Elev Cost Share - UN - Plaquemines
Activity Title:	Plaquemines - Elev Cost Share - UN - 38UPLQ1105

Activitiy Category: Rehabilitation/reconstruction of residential structures Project Number: 3062-R07 Projected Start Date:

Activity Status: Under Way Project Title: Plaquemines Parish Allocation-R7 Projected End Date:



08/14/2015

Benefit Type: Direct Benefit (Households)

National Objective: Urgent Need

09/30/2020

Completed Activity Actual End Date:

Responsible Organization:

Plaquemines Parish Government

Overall	Jan 1 thru Mar 31, 2020	To Date	
Total Projected Budget from All Sources	N/A	\$860,934.03	
Total Budget	\$0.00	\$860,934.03	
Total Obligated	\$0.00	\$860,934.03	
Total Funds Drawdown	\$0.00	\$860,934.03	
Program Funds Drawdown	\$0.00	\$860,934.03	
Program Income Drawdown	\$0.00	\$0.00	
Program Income Received	\$0.00	\$0.00	
Total Funds Expended	\$0.00	\$860,934.03	
Plaquemines Parish Government	\$0.00	\$860,934.03	
Most Impacted and Distressed Expended	\$876,899.27	\$860,934.03	
Match Contributed	\$0.00	\$0.00	

Ancillary Activities

Responsible Organization	Activity Type	Project #	Grantee Activity #	Activity Title	Program Income Account
Plaquemines Parish Government	Rehabilitation/reconstru ction of residential structures	3062-R07	38UPLQ1106 - Elev Cost Share - LMI - Plaquemines	Plaquemines - Elev Cost Share - LMI - 38UPLQ1106	General Account

Activity Description:

The Housing Elevation/HMGP Non-Federal Match Program is a voluntary elevation program, implemented and administered in conjunction with homeowner elevation activities conducted in accordance with the parish's FEMA-funded Hazard Mitigation Grant Program (HMGP) for those homes located in flood-prone areas throughout the parish.

Location Description:

Throughout Plaquemines Parish, LA

Activity Progress Narrative:

There were no expenditures in this activity this quarter. MID expenditures were entered to reconcile the "To Date" expended numbers in the QPR.

Accomplishments Performance Measures

	This Report Period	Cumulative Actual Total / Expected		
	Total	Total		
# of Housing Units	0	3/0		
# of Singlefamily Units	0	3/0		



Beneficiaries Performance Measures

	This Report Period		Cumula	Cumulative Actual Total / Expected			
	Low	Mod	Total	Low	Mod	Total	Low/Mod
# of Households	0	0	0	0/0	4/0	7/0	57.14
# Owner Households	0	0	0	0/0	4/0	7/0	57.14

Activity Locations

No Activity Locations found.

Other Funding Sources Budgeted - Detail

No Other Match Funding Sources Found

Other Funding Sources No Other Funding Sources Found Total Other Funding Sources



Grantee Activity Number:

Activity Title:

Activitiy Category:

Rehabilitation/reconstruction of residential structures

Project Number: 3062-R07

Projected Start Date: 08/14/2015

Benefit Type: Direct Benefit (Households)

National Objective: Low/Mod

38UPLQ1106 - Elev Cost Share - LMI -**Plaguemines** Plaquemines - Elev Cost Share - LMI -38UPLQ1106

Activity Status: Under Way **Project Title:** Plaquemines Parish Allocation-R7 **Projected End Date:** 09/30/2020 **Completed Activity Actual End Date:**

Responsible Organization:

Plaquemines Parish Government

Overall	Jan 1 thru Mar 31, 2020	To Date
Total Projected Budget from All Sources	N/A	\$126,903.47
Total Budget	\$0.00	\$126,903.47
Total Obligated	\$0.00	\$126,903.47
Total Funds Drawdown	\$0.00	\$126,903.47
Program Funds Drawdown	\$0.00	\$126,903.47
Program Income Drawdown	\$0.00	\$0.00
Program Income Received	\$0.00	\$0.00
Total Funds Expended	\$0.00	\$126,903.47
Plaquemines Parish Government	\$0.00	\$126,903.47
Most Impacted and Distressed Expended	\$126,903.47	\$126,903.47
Match Contributed	\$0.00	\$0.00

Activity Description:

The Housing Elevation/HMGP Non-Federal Match Program is a voluntary elevation program, implemented and administered in conjunction with homeowner elevation activities conducted in accordance with the parish's FEMA-funded Hazard Mitigation Grant Program (HMGP) for those homes located in flood-prone areas throughout the parish.

Location Description:

Throughout Plaquemines Parish, LA

Activity Progress Narrative:

There were no expenditures in this activity this quarter. MID expenditures were entered to reconcile the "To Date" expended numbers in the QPR.

Accomplishments Performance Measures

This Report Period	Cumulative Actual Total / Expected
Total	Total



# of Housing Units	0	0/0
# of Singlefamily Units	0	0/0

Beneficiaries Performance Measures

	This Report Period		Cumula	Cumulative Actual Total / Expected			
	Low	Mod	Total	Low	Mod	Total	Low/Mod
# of Households	0	0	0	0/0	0/0	0/0	0
# Owner Households	0	0	0	0/0	0/0	0/0	0

Activity Locations

No Activity Locations found.

Other Funding Sources Budgeted - Detail

No Other Match Funding Sources Found

Other Funding Sources

No Other Funding Sources Found Total Other Funding Sources Amount

Project # / 3062-R09 / Plaquemines Parish Allocation-R9

Grantee Activity Number:	38UPLQ1107 - HAP3 - LMI - Plaquemines
Activity Title:	Plaquemines - HAP3 - LMI - 38UPLQ1107

Activitiy Category: Rehabilitation/reconstruction of residential structures Project Number: 3062-R09 Projected Start Date: 10/01/2014 Benefit Type: Direct Benefit (Households) National Objective:

Under Way **Project Title:** Plaquemines Parish Allocation-R9 **Projected End Date:** 06/30/2020

Activity Status:

Completed Activity Actual End Date:

Responsible Organization: Plaquemines Parish Government

Overall	Jan 1 thru Mar 31, 2020	To Date
Total Projected Budget from All Sources	N/A	\$1,959,996.14
, ,	\$0.00	. , ,
Total Budget	•	\$1,959,996.14
Total Obligated	\$0.00	\$1,959,996.14
Total Funds Drawdown	\$0.00	\$1,959,996.14
Program Funds Drawdown	\$0.00	\$1,959,996.14
Program Income Drawdown	\$0.00	\$0.00
Program Income Received	\$0.00	\$0.00
Total Funds Expended	\$0.00	\$1,959,996.14



Low/Mod

Plaquemines Parish Government	\$0.00	\$1,959,996.14
Most Impacted and Distressed Expended	\$1,959,996.14	\$1,959,996.14
Match Contributed	\$0.00	\$0.00

Activity Description:

This activity is for the Plaquemines Homeowner Assistance Program which will provide homeowner rehabilitation assistance to parish residents.

Location Description:

Throughout Plaquemines Parish, LA

Activity Progress Narrative:

There were no expenditures in this activity this quarter. MID expenditures were entered to reconcile the "To Date" expended numbers in the QPR.

Accomplishments Performance Measures

	This Report Period	Cumulative Actual Total / Expected
	Total	Total
# of Properties	0	4/0
	This Report Period	Cumulative Actual Total / Expected
	Total	Total
# of Housing Units	Total 0	Total 8/0

Beneficiaries Performance Measures

	-	This Report Per	iod	Cumula	ative Actual Tota	I / Expected	
	Low	Mod	Total	Low	Mod	Total	Low/Mod
# of Households	0	0	0	8/0	0/0	8/0	100.00
# Owner Households	0	0	0	8/0	0/0	8/0	100.00

Activity Locations

No Activity Locations found.

Other Funding Sources Budgeted - Detail No Other Match Funding Sources Found

Other Funding Sources

No Other Funding Sources Found Total Other Funding Sources



Grantee Activity Number: Activity Title:

38UPLQ1108 - HAP3 - UN - Plaquemines Plaquemines - HAP3 - UN - 38UPLQ1108

Activitiy Category:

Rehabilitation/reconstruction of residential structures

Project Number:

3062-R09

Projected Start Date:

10/01/2014 Benefit Type:

Direct Benefit (Households)

National Objective:

Urgent Need

Activity Status:

Under Way **Project Title:** Plaquemines Parish Allocation-R9 **Projected End Date:** 06/30/2020 **Completed Activity Actual End Date:**

Responsible Organization:

Plaquemines Parish Government

Overall	Jan 1 thru Mar 31, 2020	To Date
Total Projected Budget from All Sources	N/A	\$0.00
Total Budget	\$0.00	\$0.00
Total Obligated	\$0.00	\$0.00
Total Funds Drawdown	\$0.00	\$0.00
Program Funds Drawdown	\$0.00	\$0.00
Program Income Drawdown	\$0.00	\$0.00
Program Income Received	\$0.00	\$0.00
Total Funds Expended	\$0.00	\$0.00
Plaquemines Parish Government	\$0.00	\$0.00
Most Impacted and Distressed Expended	\$0.00	\$0.00
Match Contributed	\$0.00	\$0.00

Activity Description:

This activity is for the Plaquemines Homeowner Assistance Program which will provide homeowner rehabilitation assistance to parish residents.

Location Description:

Throughout Plaquemines Parish, LA

Activity Progress Narrative:

There were no expenditures this quarter.

	This Report Period	Cumulative Actual Total / Expected
	Total	Total
# of Properties	0	0/0
	This Report Period	Cumulative Actual Total / Expected
	Total	Total



# of Housing Units	0	0/0
# of Singlefamily Units	0	0/0

Beneficiaries Performance Measures

	This Report Period		Cumula	Cumulative Actual Total / Expected			
	Low	Mod	Total	Low	Mod	Total	Low/Mod
# of Households	0	0	0	0/0	0/0	0/0	0
# Owner Households	0	0	0	0/0	0/0	0/0	0

Activity Locations

No Activity Locations found.

Other Funding Sources Budgeted - Detail

No Other Match Funding Sources Found

Other Funding Sources

No Other Funding Sources Found Total Other Funding Sources Amount

Project # / 3062-R12 / Plaquemines Parish Allocation-R12

Grantee Activity Number:	38UPLQ1109 - HAP4 - LMI - Plaquemines
Activity Title:	Plaquemines - HAP4 - LMI - 38UPLQ1109

Activitiy Category: Rehabilitation/reconstruction of residential structures Project Number: 3062-R12 Projected Start Date: 10/01/2014 Benefit Type: Direct Benefit (Households)

National Objective: Low/Mod

Activity Status:

Under Way **Project Title:** Plaquemines Parish Allocation-R12 **Projected End Date:** 06/30/2020 **Completed Activity Actual End Date:**

Responsible Organization:

Plaquemines Parish Government

Overall	Jan 1 thru Mar 31, 2020	To Date
Total Projected Budget from All Sources	N/A	\$3,242,329.80
Total Budget	\$0.00	\$3,242,329.80
Total Obligated	\$0.00	\$3,242,329.80
Total Funds Drawdown	\$0.00	\$3,242,329.80
Program Funds Drawdown	\$0.00	\$3,242,329.80
Program Income Drawdown	\$0.00	\$0.00
Program Income Received	\$0.00	\$0.00
Total Funds Expended	\$0.00	\$3,242,329.80



Plaquemines Parish Government	\$0.00	\$3,242,329.80
Most Impacted and Distressed Expended	\$579,311.78	\$3,242,329.80
Match Contributed	\$0.00	\$0.00

Activity Description:

This activity is for the Plaquemines Homeowner Assistance Program which will provide homeowner rehabilitation assistance to parish residents.

Location Description:

Throughout Plaquemines Parish, LA

Activity Progress Narrative:

No APA necessary. Updated Activity Block Flag; pending resolution by HUD. There were no expenditures in this activity this quarter. MID expenditures were entered to reconcile the "To Date" expended numbers in the QPR.

Accomplishments Performance Measures

	This Report Period	Cumulative Actual Total / Expected
	Total	Total
# of Housing Units	0	6/0
# of Singlefamily Units	0	6/0

Beneficiaries Performance Measures

		This Report Period		Cumula	Cumulative Actual Total / Expected		
	Low	Mod	Total	Low	Mod	Total	Low/Mod
# of Households	0	0	0	6/0	2/0	8/0	100.00
# Owner Households	0	0	0	6/0	2/0	8/0	100.00

Activity Locations

No Activity Locations found.

Other Funding Sources Budgeted - Detail

No Other Match Funding Sources Found

Other Funding Sources

No Other Funding Sources Found Total Other Funding Sources



Grantee Activity Number: Activity Title:

38UPLQ1110 - HAP4 - UN - Plaquemines Plaquemines - HAP4 - UN - 38UPLQ1110

Activitiy Category:

Rehabilitation/reconstruction of residential structures

Project Number:

3062-R12

Projected Start Date:

10/01/2014 Benefit Type:

Direct Benefit (Households)

National Objective:

Urgent Need

Activity Status:

Under Way **Project Title:** Plaquemines Parish Allocation-R12 **Projected End Date:** 06/30/2020 **Completed Activity Actual End Date:**

Responsible Organization:

Plaquemines Parish Government

Overall	Jan 1 thru Mar 31, 2020	To Date
Total Projected Budget from All Sources	N/A	\$0.00
Total Budget	\$0.00	\$0.00
Total Obligated	\$0.00	\$0.00
Total Funds Drawdown	\$0.00	\$0.00
Program Funds Drawdown	\$0.00	\$0.00
Program Income Drawdown	\$0.00	\$0.00
Program Income Received	\$0.00	\$0.00
Total Funds Expended	\$0.00	\$0.00
Plaquemines Parish Government	\$0.00	\$0.00
Most Impacted and Distressed Expended	\$0.00	\$0.00
Match Contributed	\$0.00	\$0.00

Activity Description:

This activity is for the Plaquemines Homeowner Assistance Program which will provide homeowner rehabilitation assistance to parish residents.

Location Description:

Throughout Plaquemines Parish, LA

Activity Progress Narrative:

There were no expenditures this quarter.

	This Report Period	Cumulative Actual Total / Expected
	Total	Total
# of Housing Units	0	0/0
# of Singlefamily Units	0	0/0



Beneficiaries Performance Measures

	This Report Period		Cumula	Cumulative Actual Total / Expected			
	Low	Mod	Total	Low	Mod	Total	Low/Mod
# of Households	0	0	0	0/0	0/0	0/0	0
# Owner Households	0	0	0	0/0	0/0	0/0	0

Activity Locations

No Activity Locations found.

Other Funding Sources Budgeted - Detail

No Other Match Funding Sources Found

Other Funding Sources No Other Funding Sources Found

Total Other Funding Sources



Activity Title:

Plaquemines - Elev Cost Share - UN - 38UPLQ1114

Activitiy Category:	Activity Status:
Rehabilitation/reconstruction of residential structures	Under Way
Project Number:	Project Title:
3062-R12	Plaquemines Parish Allocation-R12
Projected Start Date:	Projected End Date:
08/14/2015	09/30/2020
Benefit Type: Direct Benefit (Households)	Completed Activity Actual End Date:
National Objective:	Responsible Organization:
Urgent Need	Plaquemines Parish Government

Overall	Jan 1 thru Mar 31, 2020	To Date
Total Projected Budget from All Sources	N/A	\$487,656.30
Total Budget	\$0.00	\$487,656.30
Total Obligated	\$0.00	\$487,656.30
Total Funds Drawdown	\$0.00	\$487,656.30
Program Funds Drawdown	\$0.00	\$487,656.30
Program Income Drawdown	\$0.00	\$0.00
Program Income Received	\$0.00	\$0.00
Total Funds Expended	\$0.00	\$487,656.30
Plaquemines Parish Government	\$0.00	\$487,656.30
Most Impacted and Distressed Expended	\$0.00	\$487,656.30
Match Contributed	\$0.00	\$0.00

Activity Description:

The Housing Elevation/HMGP Non-Federal Match Program is a voluntary elevation program, implemented and administered in conjunction with homeowner elevation activities conducted in accordance with the parish's FEMA-funded Hazard Mitigation Grant Program (HMGP) for those homes located in flood-prone areas throughout the parish.

Location Description:

Throughout Plaquemines Parish, LA

Activity Progress Narrative:

No APA necessary. Updated Activity Block Flag; pending resolution by HUD. There were no expenditures this quarter.



Accomplishments Performance Measures

	This Report Period	Cumulative Actual Total / Expected
	Total	Total
# of Housing Units	0	0/0
# of Singlefamily Units	0	0/0

Beneficiaries Performance Measures

	This Report Period		Cumula	Cumulative Actual Total / Expected			
	Low	Mod	Total	Low	Mod	Total	Low/Mod
# of Households	0	0	0	0/0	0/0	0/0	0
# Owner Households	0	0	0	0/0	0/0	0/0	0

Activity Locations

No Activity Locations found.

Other Funding Sources Budgeted - Detail

No Other Match Funding Sources Found

Other Funding Sources No Other Funding Sources Found

Total Other Funding Sources

Amount

Project # / 3062-R13 / Plaquemines Parish Allocation-R13

Grantee Activity Number:	38UPLQ1111 - HAP5 - LMI - Plaquemines
Activity Title:	Plaquemines - HAP5 - LMI - 38UPLQ1111

Activitiy Category:

Rehabilitation/reconstruction of residential structures

Project Number: 3062-R13

Projected Start Date: 02/13/2017

Benefit Type: Direct Benefit (Households)

National Objective: Low/Mod

Activity Status:

Under Way **Project Title:** Plaquemines Parish Allocation-R13 **Projected End Date:** 06/30/2020 **Completed Activity Actual End Date:**

Responsible Organization:

Plaquemines Parish Government

Overall Total Projected Budget from All Sources	Jan 1 thru Mar 31, 2020 N/A	To Date \$0.00
Total Budget	\$0.00	\$0.00
Total Obligated	\$0.00	\$0.00
Total Funds Drawdown	\$0.00	\$0.00
Program Funds Drawdown	\$0.00	\$0.00
Program Income Drawdown	\$0.00	\$0.00



Program Income Received	\$0.00	\$0.00
Total Funds Expended	\$0.00	\$0.00
Plaquemines Parish Government	\$0.00	\$0.00
Most Impacted and Distressed Expended	\$0.00	\$0.00
Match Contributed	\$0.00	\$0.00

Activity Description:

This activity is for the Plaquemines Homeowner Assistance Program which will provide homeowner rehabilitation assistance to parish residents.

Location Description:

Throughout Plaquemines Parish, LA

Activity Progress Narrative:

There were no expenditures this quarter.

Accomplishments Performance Measures

	This Report Period	Cumulative Actual Total / Expected
	Total	Total
# of Housing Units	0	0/0
# of Singlefamily Units	0	0/0

Beneficiaries Performance Measures

		This Report Period		Cumula	Cumulative Actual Total / Expected		
	Low	Mod	Total	Low	Mod	Total	Low/Mod
# of Households	0	0	0	0/0	0/0	0/0	0
# Owner Households	0	0	0	0/0	0/0	0/0	0

Activity Locations

No Activity Locations found.

Other Funding Sources Budgeted - Detail

No Other Match Funding Sources Found

Other Funding Sources

No Other Funding Sources Found Total Other Funding Sources



Grantee Activity Number:

Activity Title:

Activitiy Category:

Rehabilitation/reconstruction of residential structures

Project Number: 3062-R13

Projected Start Date: 02/13/2017

Benefit Type: Direct Benefit (Households)

National Objective: Low/Mod

38UPLQ1112 - Elev Cost Share - LMI -Plaquemines Plaquemines - Elev Cost Share - LMI -38UPLQ1112

Activity Status: Under Way Project Title: Plaquemines Parish Allocation-R13 Projected End Date: 06/30/2020 Completed Activity Actual End Date:

Responsible Organization:

Plaquemines Parish Government

Overall	Jan 1 thru Mar 31, 2020	To Date
Total Projected Budget from All Sources	N/A	\$22,062.50
Total Budget	\$0.00	\$22,062.50
Total Obligated	\$0.00	\$22,062.50
Total Funds Drawdown	\$0.00	\$22,062.50
Program Funds Drawdown	\$0.00	\$22,062.50
Program Income Drawdown	\$0.00	\$0.00
Program Income Received	\$0.00	\$0.00
Total Funds Expended	\$0.00	\$22,062.50
Plaquemines Parish Government	\$0.00	\$22,062.50
Most Impacted and Distressed Expended	\$0.00	\$22,062.50
Match Contributed	\$0.00	\$0.00

Activity Description:

The Housing Elevation/HMGP Non-Federal Match Program is a voluntary elevation program, implemented and administered in conjunction with homeowner elevation activities conducted in accordance with the parish's FEMA-funded Hazard Mitigation Grant Program (HMGP) for those homes located in flood-prone areas throughout the parish.

Location Description:

Throughout Plaquemines Parish, LA

Activity Progress Narrative:

No APA necessary. Updated Activity Block Flag; pending resolution by HUD. There were no expenditures this quarter.



Accomplishments Performance Measures

	This Report Period	Cumulative Actual Total / Expected
	Total	Total
# of Housing Units	0	0/0
# of Singlefamily Units	0	0/0

Beneficiaries Performance Measures

		This Report Period		Cumula	Cumulative Actual Total / Expected		
	Low	Mod	Total	Low	Mod	Total	Low/Mod
# of Households	0	0	0	0/0	0/0	0/0	0
# Owner Households	0	0	0	0/0	0/0	0/0	0

Activity Locations

No Activity Locations found.

Other Funding Sources Budgeted - Detail

No Other Match Funding Sources Found

Other Funding Sources

No Other Funding Sources Found Total Other Funding Sources



Activity Title:

Plaquemines - Elev Cost Share - UN - 38UPLQ1113

Activitiy Category:	Activity Status:
Rehabilitation/reconstruction of residential structures	Under Way
Project Number:	Project Title:
3062-R13	Plaquemines Parish Allocation-R13
Projected Start Date:	Projected End Date:
02/13/2017	06/30/2020
Benefit Type: Direct Benefit (Households)	Completed Activity Actual End Date:
National Objective:	Responsible Organization:
Urgent Need	Plaquemines Parish Government

Overall	Jan 1 thru Mar 31, 2020	To Date
Total Projected Budget from All Sources	N/A	\$6,758.48
Total Budget	\$0.00	\$6,758.48
Total Obligated	\$0.00	\$6,758.48
Total Funds Drawdown	\$0.00	\$6,758.48
Program Funds Drawdown	\$0.00	\$6,758.48
Program Income Drawdown	\$0.00	\$0.00
Program Income Received	\$0.00	\$0.00
Total Funds Expended	\$0.00	\$6,758.48
Plaquemines Parish Government	\$0.00	\$6,758.48
Most Impacted and Distressed Expended	\$0.00	\$6,758.48
Match Contributed	\$0.00	\$0.00

Activity Description:

The Housing Elevation/HMGP Non-Federal Match Program is a voluntary elevation program, implemented and administered in conjunction with homeowner elevation activities conducted in accordance with the parish's FEMA-funded Hazard Mitigation Grant Program (HMGP) for those homes located in flood-prone areas throughout the parish.

Location Description:

Throughout Plaquemines Parish, LA

Activity Progress Narrative:

No APA necessary. Updated Activity Block Flag; pending resolution by HUD. There were no expenditures this quarter.



Accomplishments Performance Measures

	This Report Period	Cumulative Actual Total / Expected
	Total	Total
# of Housing Units	0	0/0
# of Singlefamily Units	0	0/0

Beneficiaries Performance Measures

	This Report Period		Cumula	Cumulative Actual Total / Expected			
	Low	Mod	Total	Low	Mod	Total	Low/Mod
# of Households	0	0	0	0/0	0/0	0/0	0
# Owner Households	0	0	0	0/0	0/0	0/0	0

Activity Locations

No Activity Locations found.

Other Funding Sources Budgeted - Detail

No Other Match Funding Sources Found

Other Funding Sources

No Other Funding Sources Found Total Other Funding Sources Amount

Project # / 3062-R14 / Plaquemines Parish Allocation-R14

Grantee Activity Number:	38UPLQ1115 - Plaquemines HAP LMI - 14
Activity Title:	38UPLQ1115 - Plaquemines HAP LMI - 14

Activitiy Category:

Rehabilitation/reconstruction of residential structures

Project Number: 3062-R14

Projected Start Date: 01/01/2017

Benefit Type: Direct Benefit (Households)

National Objective: Low/Mod

Activity Status:

Under Way **Project Title:** Plaquemines Parish Allocation-R14 **Projected End Date:** 09/30/2020 **Completed Activity Actual End Date:**

Responsible Organization:

Plaquemines Parish Government

Overall	Jan 1 thru Mar 31, 2020	To Date
Total Projected Budget from All Sources	N/A	\$2,979,675.82
Total Budget	\$0.00	\$2,979,675.82
Total Obligated	\$0.00	\$2,979,675.82
Total Funds Drawdown	\$0.00	\$2,979,675.82
Program Funds Drawdown	\$0.00	\$2,979,675.82
Program Income Drawdown	\$0.00	\$0.00



Program Income Received	\$0.00	\$0.00
Total Funds Expended	\$0.00	\$2,979,675.82
Plaquemines Parish Government	\$0.00	\$2,979,675.82
Most Impacted and Distressed Expended	\$0.00	\$2,979,675.82
Match Contributed	\$0.00	\$0.00

Activity Description:

Allocation for Plaquemines Parish Homeowner Assistance Program through Grant Agreement #14.

Location Description:

Plaquemines Parish

Activity Progress Narrative:

No APA necessary. Updated Activity Block Flag; pending resolution by HUD. There were no expenditures this quarter.

Accomplishments Performance Measures

	This Report Period	Cumulative Actual Total / Expected
	Total	Total
# of Housing Units	0	6/1
# of Singlefamily Units	0	6/1

Beneficiaries Performance Measures

		This Report Period		Cumula	Cumulative Actual Total / Expected		
	Low	Mod	Total	Low	Mod	Total	Low/Mod
# of Households	0	0	0	6/1	0/0	6/1	100.00
# Owner Households	0	0	0	6/1	0/0	6/1	100.00

Activity Locations

No Activity Locations found.

Other Funding Sources Budgeted - Detail No Other Match Funding Sources Found

Other Funding Sources No Other Funding Sources Found Total Other Funding Sources



Grantee Activity Number:

Activity Title:

Plaquemines - Elev Cost Share - UN - 38UPLQ1120

Activitiy Category:	Activity Status:
Rehabilitation/reconstruction of residential structures	Under Way
Project Number:	Project Title:
3062-R14	Plaquemines Parish Allocation-R14
Projected Start Date:	Projected End Date:
08/14/2015	09/30/2020
Benefit Type: Direct Benefit (Households)	Completed Activity Actual End Date:
National Objective:	Responsible Organization:
Urgent Need	Plaquemines Parish Government

Overall	Jan 1 thru Mar 31, 2020	To Date
Total Projected Budget from All Sources	N/A	\$255,568.28
Total Budget	\$0.00	\$255,568.28
Total Obligated	\$0.00	\$255,568.28
Total Funds Drawdown	\$0.00	\$255,568.28
Program Funds Drawdown	\$0.00	\$255,568.28
Program Income Drawdown	\$0.00	\$0.00
Program Income Received	\$0.00	\$0.00
Total Funds Expended	\$0.00	\$255,568.28
Plaquemines Parish Government	\$0.00	\$255,568.28
Most Impacted and Distressed Expended	\$221,103.88	\$255,568.28
Match Contributed	(\$221,103.88)	\$0.00

Activity Description:

The Housing Elevation/HMGP Non-Federal Match Program is a voluntary elevation program, implemented and administered in conjunction with homeowner elevation activities conducted in accordance with the parish's FEMA-funded Hazard Mitigation Grant Program (HMGP) for those homes located in flood-prone areas throughout the parish.

Location Description:

Throughout Plaquemines Parish, LA

Activity Progress Narrative:

No APA necessary. Updated Activity Block Flag; pending resolution by HUD. There were no expenditures in this activity this quarter. MID expenditures were entered to reconcile the "To Date" expended numbers in the QPR. There were no matching contributions in Isaac. This figure was corrected.



Accomplishments Performance Measures

	This Report Period	Cumulative Actual Total / Expected
	Total	Total
# of Housing Units	0	0/0
# of Singlefamily Units	0	0/0

Beneficiaries Performance Measures

		This Report Period		Cumula	Cumulative Actual Total / Expected		
	Low	Mod	Total	Low	Mod	Total	Low/Mod
# of Households	0	0	0	0/0	0/0	0/0	0
# Owner Households	0	0	0	0/0	0/0	0/0	0

Activity Locations

No Activity Locations found.

Other Funding Sources Budgeted - Detail

No Other Match Funding Sources Found

Other Funding Sources No Other Funding Sources Found Total Other Funding Sources Amount

Project # / 3062-R14 (Ext) / Plaquemines Parish Allocation-R14 (Ext)

Activity Title:

38UPLQ1115 - Plaquemines HAP LMI - 14 (Ext)

Activitiy Category:

Rehabilitation/reconstruction of residential structures **Project Number:** 3062-R14 (Ext) **Projected Start Date:** 04/01/2019 **Benefit Type:** Direct Benefit (Households) **National Objective:** Low/Mod

Activity Status: Under Way Project Title:

Plaquemines Parish Allocation-R14 (Ext) **Projected End Date:** 06/30/2020 **Completed Activity Actual End Date:**

Responsible Organization:

Plaquemines Parish Government

Overall	Jan 1 thru Mar 31, 2020	To Date
Total Projected Budget from All Sources	N/A	\$1,905,977.25
Total Budget	\$0.00	\$1,905,977.25
Total Obligated	\$0.00	\$1,905,977.25
Total Funds Drawdown	\$666,406.99	\$1,905,977.25
Program Funds Drawdown	\$666,406.99	\$1,905,977.25



Program Income Drawdown	\$0.00	\$0.00
Program Income Received	\$0.00	\$0.00
Total Funds Expended	\$666,406.99	\$1,905,977.25
Plaquemines Parish Government	\$666,406.99	\$1,905,977.25
Most Impacted and Distressed Expended	\$666,406.99	\$1,905,977.25
Match Contributed	\$0.00	\$0.00

Activity Description:

Isaac Extension Activity: Allocation for Plaquemines Parish Homeowner Assistance Program through Grant Agreement #14.

Location Description:

Plaquemines Parish

Activity Progress Narrative:

No APA necessary. Updated Activity Block Flag; pending resolution by HUD. Expenditures this quarter were for project delivery and construction.

Accomplishments Performance Measures

	This Report Period	Cumulative Actual Total / Expected
	Total	Total
# of Housing Units	1	8/1
# of Singlefamily Units	1	8/1

Beneficiaries Performance Measures

		This Report Per	riod	Cumula	ative Actual Tota	I / Expected	
	Low	Mod	Total	Low	Mod	Total	Low/Mod
# of Households	1	0	1	9/1	2/0	11/1	100.00
# Owner Households	1	0	1	9/1	2/0	11/1	100.00

Activity Locations

No Activity Locations found.

Other Funding Sources Budgeted - Detail

No Other Match Funding Sources Found

Other Funding Sources

No Other Funding Sources Found Total Other Funding Sources



Plaq - Elev Cost Share - UN - 38UPLQ1120 (E

Activitiy Category:
Rehabilitation/reconstruction of residential structures
Project Number:
3062-R14 (Ext)
Projected Start Date:
04/01/2019
Benefit Type: Direct Benefit (Households)
National Objective:
Urgent Need

Activity Status: Under Way Project Title: Plaquemines Parish Allocation-R14 (Ext) Projected End Date: 09/30/2022 Completed Activity Actual End Date:

Responsible Organization:

Plaquemines Parish Government

Overall	Jan 1 thru Mar 31, 2020	To Date
Total Projected Budget from All Sources	N/A	\$595,709.41
Total Budget	(\$148,268.00)	\$595,709.41
Total Obligated	(\$148,268.00)	\$595,709.41
Total Funds Drawdown	\$74,436.25	\$306,304.25
Program Funds Drawdown	\$74,436.25	\$306,304.25
Program Income Drawdown	\$0.00	\$0.00
Program Income Received	\$0.00	\$0.00
Total Funds Expended	\$74,436.25	\$306,304.25
Plaquemines Parish Government	\$74,436.25	\$306,304.25
Most Impacted and Distressed Expended	\$74,436.25	\$306,304.25
Match Contributed	\$0.00	\$0.00

Activity Description:

Isaac Extension Activity: The Housing Elevation/HMGP Non-Federal Match Program is a voluntary elevation program, implemented and administered in conjunction with homeowner elevation activities conducted in accordance with the parish's FEMA-funded Hazard Mitigation Grant Program (HMGP) for those homes located in flood-prone areas throughout the parish.

Location Description:

Throughout Plaquemines Parish, LA

Activity Progress Narrative:

No APA necessary. Funds within in the same program moved to another activity within the same program from UN (38UPLQ1120) to LMI (38UPLQ1119). Updated Activity Block Flag; pending resolution by HUD. Expenditures this quarter were for project delivery and for initial elevation construction costs.



Accomplishments Performance Measures

	This Report Period	Cumulative Actual Total / Expected
	Total	Total
# of Housing Units	0	1/0
# of Singlefamily Units	0	1/0

Beneficiaries Performance Measures

		This Report Per	riod	Cumula	ative Actual Tota	al / Expected	
	Low	Mod	Total	Low	Mod	Total	Low/Mod
# of Households	0	0	0	0/0	0/0	0/0	0
# Owner Households	0	0	0	0/0	0/0	0/0	0

Activity Locations

No Activity Locations found.

Other Funding Sources Budgeted - Detail

No Other Match Funding Sources Found

Other Funding Sources

No Other Funding Sources Found Total Other Funding Sources Amount

Project # / 3062-R15 / Plaquemines Parish Allocation-R15

Grantee Activity Number:	38UPLQ1117 - Plaquemines HAP LMI - 15
Activity Title:	38UPLQ1117 - Plaquemines HAP LMI - 15

Activitiy Category:

Rehabilitation/reconstruction of residential structures

Project Number: 3062-R15

Projected Start Date: 01/01/2017

Benefit Type: Direct Benefit (Households)

National Objective: Low/Mod

Activity Status:

Under Way **Project Title:** Plaquemines Parish Allocation-R15 **Projected End Date:** 09/30/2020 **Completed Activity Actual End Date:**

Responsible Organization:

Plaquemines Parish Government

Overall Total Projected Budget from All Sources	Jan 1 thru Mar 31, 2020 N/A	To Date \$127,005.43
Total Budget	\$0.00	\$127,005.43
Total Obligated	\$0.00	\$127,005.43
Total Funds Drawdown	\$0.00	\$127,005.43
Program Funds Drawdown	\$0.00	\$127,005.43
Program Income Drawdown	\$0.00	\$0.00



Program Income Received	\$0.00	\$0.00
Total Funds Expended	\$0.00	\$127,005.43
Plaquemines Parish Government	\$0.00	\$127,005.43
Most Impacted and Distressed Expended	\$0.00	\$127,005.43
Match Contributed	\$0.00	\$0.00

Activity Description:

Plaquemines HAP allocation through Grant Agreement #15.

Location Description:

Plaquemines Parish

Activity Progress Narrative:

No APA necessary. Updated Activity Block Flag; pending resolution by HUD. There were no expenditures this quarter.

Accomplishments Performance Measures

	This Report Period	Cumulative Actual Total / Expected
	Total	Total
# of Housing Units	0	0/1
# of Singlefamily Units	0	0/1

Beneficiaries Performance Measures

	This Report Period		Cumula	Cumulative Actual Total / Expected			
	Low	Mod	Total	Low	Mod	Total	Low/Mod
# of Households	0	0	0	0/1	0/0	0/1	0
# Owner Households	0	0	0	0/1	0/0	0/1	0

Activity Locations

No Activity Locations found.

Other Funding Sources Budgeted - Detail No Other Match Funding Sources Found

Other Funding Sources No Other Funding Sources Found Total Other Funding Sources



Grantee Activity Number:

Activity Title:

38UPLQ1119 - Plaquemines Elev Cost Share LMI - 15
38UPLQ1119 - Plaquemines Elev Cost Share LMI - 15

Activitiy Category:	Activity Status:
Rehabilitation/reconstruction of residential structures	Under Way
Project Number:	Project Title:
3062-R15	Plaquemines Parish Allocation-R15
Projected Start Date:	Projected End Date:
01/01/2017	09/30/2020
Benefit Type: Direct Benefit (Households)	Completed Activity Actual End Date:
National Objective:	Responsible Organization:
Low/Mod	Plaquemines Parish Government

Overall	Jan 1 thru Mar 31, 2020	To Date
Total Projected Budget from All Sources	N/A	\$131,400.00
Total Budget	\$0.00	\$131,400.00
Total Obligated	\$0.00	\$131,400.00
Total Funds Drawdown	\$0.00	\$131,400.00
Program Funds Drawdown	\$0.00	\$131,400.00
Program Income Drawdown	\$0.00	\$0.00
Program Income Received	\$0.00	\$0.00
Total Funds Expended	\$0.00	\$131,400.00
Plaquemines Parish Government	\$0.00	\$131,400.00
Most Impacted and Distressed Expended	\$0.00	\$131,400.00
Match Contributed	\$0.00	\$0.00

Activity Description:

Elevation cost share through grant agreement #15

Location Description:

Plaquemines Parish

Activity Progress Narrative:

No APA necessary. Updated Activity Block Flag; pending resolution by HUD. There were no expenditures this quarter.

	This Report Period	Cumulative Actual Total / Expected
	Total	Total
# of Housing Units	0	0/1



of Singlefamily Units

0

Beneficiaries Performance Measures

	This Report Period		Cumula	Cumulative Actual Total / Expected			
	Low	Mod	Total	Low	Mod	Total	Low/Mod
# of Households	0	0	0	1/1	0/0	1/1	100.00
# Owner Households	0	0	0	1/1	0/0	1/1	100.00

Activity Locations

No Activity Locations found.

Other Funding Sources Budgeted - Detail No Other Match Funding Sources Found

Other Funding Sources

No Other Funding Sources Found Total Other Funding Sources Amount

Project # / 3062-R15 (Ext) / Plaquemines Parish Allocation-R15 (Ext)

Grantee Activity Number: 38UPLQ	1117 - Plaquemines HAP LMI - 15 (Ext)
---------------------------------	---------------------------------------

Activity Title:	38UPLQ1117 - Plaquemines HAP LMI - 15 (Ext)

Activitiy Category:

Rehabilitation/reconstruction of residential structures **Project Number:** 3062-R15 (Ext) **Projected Start Date:** 04/01/2019 **Benefit Type:** Direct Benefit (Households)

National Objective: Low/Mod Activity Status: Under Way Project Title: Plaquemines Parish Allocation-R15 (Ext) Projected End Date: 09/30/2022 Completed Activity Actual End Date:

Responsible Organization: Plaquemines Parish Government

Overall	Jan 1 thru Mar 31, 2020	To Date
Total Projected Budget from All Sources	N/A	\$1,215,799.70
Total Budget	\$0.00	\$1,215,799.70
Total Obligated	\$0.00	\$1,215,799.70
Total Funds Drawdown	\$33,410.88	\$33,410.88
Program Funds Drawdown	\$33,410.88	\$33,410.88
Program Income Drawdown	\$0.00	\$0.00
Program Income Received	\$0.00	\$0.00





0/1

Total Funds Expended	\$33,410.88	\$33,410.88
Plaquemines Parish Government	\$33,410.88	\$33,410.88
Most Impacted and Distressed Expended	\$33,410.88	\$33,410.88
Match Contributed	\$0.00	\$0.00

Activity Description:

Isaac Extension Activity: Plaquimines Homeowner Assistance Program LMI

Location Description:

Plaquemines Parish

Activity Progress Narrative:

No APA necessary. Updated Activity Block Flag; pending resolution by HUD. Expenditures this quarter were for project delivery and construction.

Accomplishments Performance Measures

	This Report Period	Cumulative Actual Total / Expected
	Total	Total
# of Housing Units	0	0/1
# of Singlefamily Units	0	0/1

Beneficiaries Performance Measures

		This Report Period		Cumula	Cumulative Actual Total / Expected		
	Low	Mod	Total	Low	Mod	Total	Low/Mod
# of Households	0	0	0	0/1	0/0	0/1	0
# Owner Households	0	0	0	0/1	0/0	0/1	0

Activity Locations

No Activity Locations found.

Other Funding Sources Budgeted - Detail

No Other Match Funding Sources Found

Other Funding Sources

No Other Funding Sources Found Total Other Funding Sources



Activity Title:

38UPLQ1118 - Plaquemines HAP UN - 15 (Ext)

Activitiy Category:	Activity Status:
Rehabilitation/reconstruction of residential structures	Under Way
Project Number:	Project Title:
3062-R15 (Ext)	Plaquemines Parish Allocation-R15 (Ext)
Projected Start Date:	Projected End Date:
01/01/2017	09/30/2020
Benefit Type: Direct Benefit (Households)	Completed Activity Actual End Date:
National Objective:	Responsible Organization:
Urgent Need	Plaquemines Parish Government

Overall	Jan 1 thru Mar 31, 2020	To Date
Total Projected Budget from All Sources	N/A	\$2,200,000.00
Total Budget	\$0.00	\$2,200,000.00
Total Obligated	\$0.00	\$2,200,000.00
Total Funds Drawdown	\$0.00	\$0.00
Program Funds Drawdown	\$0.00	\$0.00
Program Income Drawdown	\$0.00	\$0.00
Program Income Received	\$0.00	\$0.00
Total Funds Expended	\$0.00	\$0.00
Plaquemines Parish Government	\$0.00	\$0.00
Most Impacted and Distressed Expended	\$0.00	\$0.00
Match Contributed	\$0.00	\$0.00

Activity Description:

Isaac Extension Activity: Homeowner assistance program through grant agreement #15

Location Description:

Plaquemines Parish

Activity Progress Narrative:

No APA necessary. Updated Activity Block Flag; pending resolution by HUD. There were no expenditures this quarter.

-	This Report Period	Cumulative Actual Total / Expected
	Total	Total
# of Housing Units	0	0/1



of Singlefamily Units

0

Beneficiaries Performance Measures

	This Report Period		Cumulative	Cumulative Actual Total / Expected			
	Low	Mod	Total	Low	Mod	Total	Low/Mod
# of Households	0	0	0	0/0	0/0	0/1	0
# Owner Households	0	0	0	0/0	0/0	0/1	0

Activity Locations

No Activity Locations found.

Other Funding Sources Budgeted - Detail No Other Match Funding Sources Found

Other Funding Sources

No Other Funding Sources Found Total Other Funding Sources Amount



0/1

Activity Title:

38UPLQ1119 - Plaq Elev Cost Share LMI - 15

Activitive Cotogony
Activitiy Category:
Rehabilitation/reconstruction of residential structures
Project Number:
3062-R15 (Ext)
Projected Start Date:
04/01/2019
Benefit Type:
Direct Benefit (Households)
National Objective:
Low/Mod

Activity Status: Under Way **Project Title:** Plaquemines Parish Allocation-R15 (Ext) **Projected End Date:** 09/30/2022 **Completed Activity Actual End Date:**

Responsible Organization:

Plaquemines Parish Government

Overall	Jan 1 thru Mar 31, 2020	To Date
Total Projected Budget from All Sources	N/A	\$616,964.53
Total Budget	\$148,268.00	\$616,964.53
Total Obligated	\$148,268.00	\$616,964.53
Total Funds Drawdown	\$32,865.63	\$139,161.03
Program Funds Drawdown	\$32,865.63	\$139,161.03
Program Income Drawdown	\$0.00	\$0.00
Program Income Received	\$0.00	\$0.00
Total Funds Expended	\$32,865.63	\$139,161.03
Plaquemines Parish Government	\$32,865.63	\$139,161.03
Most Impacted and Distressed Expended	\$32,865.63	\$139,161.03
Match Contributed	\$0.00	\$0.00

Activity Description:

Isaac Extension Activity: Elevation cost share through grant agreement #15

Location Description:

Plaquemines Parish

Activity Progress Narrative:

No APA necessary. Funds within in the same program moved to another activity within the same program from UN (38UPLQ1120) to LMI (38UPLQ1119). Updated Activity Block Flag; pending resolution by HUD. Expenditures this quarter were for project delivery and for initial elevation construction costs.

	This Report Period	Cumulative Actual Total / Expected
	Total	Total
# of Housing Units	0	0/1



of Singlefamily Units

0

Beneficiaries Performance Measures

	This Report Period			Cumulative Actual Total / Expected			
	Low	Mod	Total	Low	Mod	Total	Low/Mod
# of Households	0	0	0	0/1	0/0	0/1	0
# Owner Households	0	0	0	0/1	0/0	0/1	0

Activity Locations

No Activity Locations found.

Other Funding Sources Budgeted - Detail No Other Match Funding Sources Found

Other Funding Sources

No Other Funding Sources Found Total Other Funding Sources Amount

Project # / 3063-R02 / State Programs-R2 **Grantee Activity Number:** 32VHCS1101 - LMI HMA Cost Share - Livingston **Activity Title:** Livingston - LMI HMA Cost Share - 32VHCS1101 Activity Status: **Activitiy Category:** Rehabilitation/reconstruction of residential structures Under Way **Project Number: Project Title:** 3063-R02 State Programs-R2 **Projected Start Date: Projected End Date:** 01/01/2014 06/30/2020 **Completed Activity Actual End Date: Benefit Type:** Direct Benefit (Households) National Objective: **Responsible Organization:** Low/Mod Livingston Parish Council Jan 1 thru Mar 31, 2020 **Overall** To Date

Total Projected Budget from All Sources	N/A	\$137,115.58
Total Budget	\$0.00	\$137,115.58
Total Obligated	\$0.00	\$137,115.58
Total Funds Drawdown	\$0.00	\$137,115.58
Program Funds Drawdown	\$0.00	\$137,115.58
Program Income Drawdown	\$0.00	\$0.00
Program Income Received	\$0.00	\$0.00



Total Funds Expended	\$0.00	\$137,115.58
Livingston Parish Council	\$0.00	\$137,115.58
Most Impacted and Distressed Expended	\$0.00	\$0.00
Match Contributed	\$0.00	\$0.00

Ancillary Activities

Responsible Organization	Activity Type	Project #	Grantee Activity #	Activity Title	Program Income Account
Livingston Parish Council	Rehabilitation/reconstru ction of residential structures	3063-R10	32VHCS1102 - LMI HMA Cost Share - Livingston	Livingston - LMI HMA Cost Share - 32VHCS1102	General Account

Activity Description:

This activity is for cost shares to Livingston Parish related to providing hazard mitigation assistance to residences for approximately 11 LMI households.

Location Description:

Throughout Livingston Parish, LA

Activity Progress Narrative:

There were no expenditures this quarter.

Accomplishments Performance Measures

	This Report Period	Cumulative Actual Total / Expected
	Total	Total
# of Housing Units	0	5/1
# of Singlefamily Units	0	5/1

Beneficiaries Performance Measures

	This Report Period		Cumula	Cumulative Actual Total / Expected			
	Low	Mod	Total	Low	Mod	Total	Low/Mod
# of Households	0	0	0	5/0	0/1	5/1	100.00
# Owner Households	0	0	0	5/0	0/1	5/1	100.00

Activity Locations

No Activity Locations found.

Other Funding Sources Budgeted - Detail

No Other Match Funding Sources Found

Other Funding Sources

No Other Funding Sources Found Total Other Funding Sources



Grantee Activity Number: Activity Title:

Activitiy Category:

Rehabilitation/reconstruction of public facilities

Project Number:

3063-R02

Projected Start Date: 09/01/2014

Benefit Type: Area Benefit (Census)

National Objective:

Urgent Need

Activity Status: Completed Project Title: State Programs-R2 Projected End Date: 09/08/2015 Completed Activity Actual End Date:

Responsible Organization:

St. Bernard Parish Government

Overall	Jan 1 thru Mar 31, 2020	To Date
Total Projected Budget from All Sources	N/A	\$150,000.00
Total Budget	\$0.00	\$150,000.00
Total Obligated	\$0.00	\$150,000.00
Total Funds Drawdown	\$0.00	\$150,000.00
Program Funds Drawdown	\$0.00	\$150,000.00
Program Income Drawdown	\$0.00	\$0.00
Program Income Received	\$0.00	\$0.00
Total Funds Expended	\$0.00	\$150,000.00
St. Bernard Parish Government	\$0.00	\$150,000.00
Most Impacted and Distressed Expended	\$0.00	\$0.00
Match Contributed	\$0.00	\$0.00

Activity Description:

Project is to restore the St. Bernard Parish Courthouse which was damaged by high winds and high storm surge caused by Hurrican Isaac.

Location Description:

1100 W. St. Bernard Hwy, St. Bernard, LA 70043

Activity Progress Narrative:

There were no expenditures this quarter.

	This Report Period	Cumulative Actual Total / Expected
	Total	Total
# of public facilities	0	2/1



Beneficiaries Performance Measures

	Beneficia	Beneficiaries - Area Benefit Census		
	Low	Mod	Total	Low/Mod
# of Persons	14294	13342	62175	44.45
LMI%:				41.05

Activity Locations

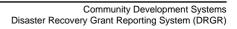
No Activity Locations found.

Other Funding Sources Budgeted - Detail

No Other Match Funding Sources Found

Other Funding Sources

No Other Funding Sources Found Total Other Funding Sources





Grantee Activity Number: Activity Title:

Activitiy Category:

Public services **Project Number:** 3063-R02 **Projected Start Date:** 01/01/2012 **Benefit Type:** Area Benefit (Census)

National Objective: Urgent Need

47VPRP3401 - Debris Removal - St James St James - Debris Removal - 47VPRP3401

Responsible Organization:

St. James Parish

Overall	Jan 1 thru Mar 31, 2020	To Date
Total Projected Budget from All Sources	N/A	\$150,000.00
Total Budget	\$0.00	\$150,000.00
Total Obligated	\$0.00	\$150,000.00
Total Funds Drawdown	\$0.00	\$150,000.00
Program Funds Drawdown	\$0.00	\$150,000.00
Program Income Drawdown	\$0.00	\$0.00
Program Income Received	\$0.00	\$0.00
Total Funds Expended	\$0.00	\$150,000.00
St. James Parish	\$0.00	\$150,000.00
Most Impacted and Distressed Expended	\$0.00	\$0.00
Match Contributed	\$0.00	\$0.00

Activity Description:

Approximately 19,000 cubic-yards of debris was collected and disposed of on public right of ways from Hurricane Isaac. This activity is related to cost share measures for the debris removal.

Location Description:

5800 LA Highway 44, Convent, LA 70723

Activity Progress Narrative:

No APA necessary. Program closeout. There were no expenditures this quarter.

	This Report Period	Cumulative Actual Total / Expected
	Total	Total
# of public facilities	0	1/1



Beneficiaries Performance Measures

Beneficiaries			- Area Benefit Census		
	Low	Mod	Total	Low/Mod	
# of Persons	4855	4206	22102	41.00	
LMI%:					

Activity Locations

No Activity Locations found.

Other Funding Sources Budgeted - Detail

No Other Match Funding Sources Found

Other Funding Sources

No Other Funding Sources Found Total Other Funding Sources



Activity Title:

Tangipahoa - LMI HMA Cost Share - 53VHCS1101

Activitiy Category:	Activity Status:
Rehabilitation/reconstruction of residential structures	Completed
Project Number:	Project Title:
3063-R02	State Programs-R2
Projected Start Date:	Projected End Date:
01/01/2014	12/21/2017
Benefit Type: Direct Benefit (Households)	Completed Activity Actual End Date:
National Objective:	Responsible Organization:
Low/Mod	Tangipahoa Parish

Overall	Jan 1 thru Mar 31, 2020	To Date
Total Projected Budget from All Sources	N/A	\$0.00
Total Budget	\$0.00	\$0.00
Total Obligated	\$0.00	\$0.00
Total Funds Drawdown	\$0.00	\$0.00
Program Funds Drawdown	\$0.00	\$0.00
Program Income Drawdown	\$0.00	\$0.00
Program Income Received	\$0.00	\$0.00
Total Funds Expended	\$0.00	\$0.00
Tangipahoa Parish	\$0.00	\$0.00
Most Impacted and Distressed Expended	\$0.00	\$0.00
Match Contributed	\$0.00	\$0.00

Activity Description:

This activity is for cost shares to Tangipahoa Parish related to providing hazard mitigation assistance to residences for approximately 7 LMI households.

Location Description:

Throughout Tangipahoa Parish, LA

Activity Progress Narrative:

There were no expenditures this quarter.

	This Report Period	Cumulative Actual Total / Expected
	Total	Total
# of Housing Units	0	0/0



of Singlefamily Units

0

0/0

Beneficiaries Performance Measures

		This Report Per	iod	Cumula	tive Actual Tota	I / Expected	
	Low	Mod	Total	Low	Mod	Total	Low/Mod
# of Households	0	0	0	0/0	0/0	0/0	0
# Owner Households	0	0	0	0/0	0/0	0/0	0


Activity Locations

No Activity Locations found.

Other Funding Sources Budgeted - Detail No Other Match Funding Sources Found

Other Funding Sources

No Other Funding Sources Found Total Other Funding Sources





Activity Title:

Tangipahoa - Wardline Rd Drainage - 53VPRP2101

Construction/reconstruction of water/sewer lines or systems

Project Number: 3063-R02

Projected Start Date: 12/15/2014

Benefit Type: Area Benefit (Census)

National Objective: Low/Mod

Activity Status: Under Way Project Title: State Programs-R2 Projected End Date: 06/30/2020 Completed Activity Actual End Date:

Responsible Organization:

Tangipahoa Parish

Overall	Jan 1 thru Mar 31, 2020	To Date
Total Projected Budget from All Sources	N/A	\$32,373.00
Total Budget	\$0.00	\$32,373.00
Total Obligated	\$0.00	\$32,373.00
Total Funds Drawdown	\$0.00	\$32,373.00
Program Funds Drawdown	\$0.00	\$32,373.00
Program Income Drawdown	\$0.00	\$0.00
Program Income Received	\$0.00	\$0.00
Total Funds Expended	\$0.00	\$32,373.00
Tangipahoa Parish	\$0.00	\$32,373.00
Most Impacted and Distressed Expended	\$0.00	\$0.00
Match Contributed	\$0.00	\$0.00

Activity Description:

This activity will mitigate drainage flooding problems while also increasing traffic safety within a .67 mile stretch of Wardline Rd on the west side of I-55 outside the City of Hammond. Partial deobligation of \$267,627 in non-substantial amendment dated 3/19/15.

Location Description:

Wardline Rd area west of I-55 and west of Hammond, LA

Activity Progress Narrative:

There were no expenditures this quarter.

Accomplishments Performance Measures

	This Report Period	Cumulative Actual Total / Expected
	Total	Total
# of public facilities	0	1/1



No Beneficiaries Performance Measures found.

Activity Locations

No Activity Locations found.

Other Funding Sources Budgeted - Detail

No Other Match Funding Sources Found

Other Funding Sources No Other Funding Sources Found Total Other Funding Sources



Activity Title:

Terrebonne - LMI HMA Cost Share - 55VHCS1101

Activitiy Category:	Activity Status:
Rehabilitation/reconstruction of residential structures	Completed
Project Number:	Project Title:
3063-R02	State Programs-R2
Projected Start Date:	Projected End Date:
01/01/2014	05/30/2018
Benefit Type:	Completed Activity Actual End Date:
Direct Benefit (Households)	05/30/2018
National Objective:	Responsible Organization:
Low/Mod	Terrebonne Parish

Overall	Jan 1 thru Mar 31, 2020	To Date
Total Projected Budget from All Sources	N/A	\$28,796.25
Total Budget	\$0.00	\$28,796.25
Total Obligated	\$0.00	\$28,796.25
Total Funds Drawdown	\$0.00	\$28,796.25
Program Funds Drawdown	\$0.00	\$28,796.25
Program Income Drawdown	\$0.00	\$0.00
Program Income Received	\$0.00	\$0.00
Total Funds Expended	\$0.00	\$28,796.25
Terrebonne Parish	\$0.00	\$28,796.25
Most Impacted and Distressed Expended	\$0.00	\$0.00
Match Contributed	\$0.00	\$0.00

Ancillary Activities

Responsible Organization	Activity Type	Project #	Grantee Activity #	Activity Title	Program Income Account
Terrebonne Parish	Rehabilitation/reconstru ction of residential structures	3063-R08	55VHCS1102 - LMI HMA Cost Share - Terrebonne	Terrebonne - LMI HMA Cost Share - 55VHCS1102	General Account

Activity Description:

This activity is for cost shares to Terrebonne Parish related to providing hazard mitigation assistance to residences for approximately 11 LMI households.

Location Description:

Throughout Terrebonne Parish, LA

Activity Progress Narrative:

No APA necessary. Activity closeout. There were no expenditures this quarter.



Accomplishments Performance Measures

	This Report Period	Cumulative Actual Total / Expected
	Total	Total
# of Housing Units	15	17/13
# of Singlefamily Units	15	17/13

Beneficiaries Performance Measures

		This Report Per	iod	Cumula	ative Actual Tota	I / Expected	
	Low	Mod	Total	Low	Mod	Total	Low/Mod
# of Households	6	9	15	7/5	10/8	17/13	100.00
# Owner Households	6	9	15	7/5	10/8	17/13	100.00

Activity Locations

No Activity Locations found.

Other Funding Sources Budgeted - Detail No Other Match Funding Sources Found

Other Funding Sources

No Other Funding Sources Found Total Other Funding Sources



Grantee Activity Number:

59VPRP9201 - Bogalusa Cost Share - Washington

Activity Title:

Activitiy Category:

Public services **Project Number:** 3063-R02 **Projected Start Date:** 01/01/2014 **Benefit Type:** N/A **National Objective:**

Urgent Need

Washington - Bogalusa Cost Share - 59VPRPR9201

Activity Status:
Completed
Project Title:
State Programs-R2
Projected End Date:
12/23/2015
Completed Activity Actual End Date:

Responsible Organization: Washington Parish

Overall	Jan 1 thru Mar 31, 2020	To Date
Total Projected Budget from All Sources	N/A	\$10,874.42
Total Budget	\$0.00	\$10,874.42
Total Obligated	\$0.00	\$10,874.42
Total Funds Drawdown	\$0.00	\$10,874.42
Program Funds Drawdown	\$0.00	\$10,874.42
Program Income Drawdown	\$0.00	\$0.00
Program Income Received	\$0.00	\$0.00
Total Funds Expended	\$0.00	\$10,874.42
Washington Parish	\$0.00	\$10,874.42
Most Impacted and Distressed Expended	\$0.00	\$0.00
Match Contributed	\$0.00	\$0.00

Activity Description:

This activity is to fund the 25% match for FEMA funding related to costs associated with the town of Bogalusa's response to Hurricane Isaac.

Location Description:

202 Arkansas Ave., Bogalusa, LA 70427

Activity Progress Narrative:

There were no expenditures this quarter.

Accomplishments Performance Measures

	This Report Period	Cumulative Actual Total / Expected
	Total	Total
# of public facilities	0	1/1



No Beneficiaries Performance Measures found.

Activity Locations

No Activity Locations found.

Other Funding Sources Budgeted - Detail No Other Match Funding Sources Found

Other Funding Sources No Other Funding Sources Found Total Other Funding Sources



59VPRP9202 - Franklinton Cost Share -**Grantee Activity Number:** Washington **Activity Title:** Washington - Franklinton Cost Share -59VPRPR9202 Activity Status: **Activitiy Category:** Public services Completed **Project Title: Project Number:** State Programs-R2 3063-R02 **Projected Start Date: Projected End Date:** 01/01/2014 12/23/2015 **Benefit Type: Completed Activity Actual End Date:** N/A National Objective: **Responsible Organization:**

Urgent Need

Washington Parish

Overall	Jan 1 thru Mar 31, 2020	To Date
Total Projected Budget from All Sources	N/A	\$4,562.65
Total Budget	\$0.00	\$4,562.65
Total Obligated	\$0.00	\$4,562.65
Total Funds Drawdown	\$0.00	\$4,562.65
Program Funds Drawdown	\$0.00	\$4,562.65
Program Income Drawdown	\$0.00	\$0.00
Program Income Received	\$0.00	\$0.00
Total Funds Expended	\$0.00	\$4,562.65
Washington Parish	\$0.00	\$4,562.65
Most Impacted and Distressed Expended	\$0.00	\$0.00
Match Contributed	\$0.00	\$0.00

Activity Description:

Hurricane Isaac caused Franklinton to make emergency preparations. The water treatment plan was inundated and 15 Ultra-Voilet treatment system lamps were destroyed. The town mobilized the maintenance staff, members of the administrative staff, and the police department. During the hurricane, public work consisted of 34 persons working 258.5 hours. This project is for 25% match to FEMA funding for recovery efforts during the storm.

Location Description:

301 11th Ave., Franklinton, LA 70438

Activity Progress Narrative:

There were no expenditures this quarter.

Accomplishments Performance Measures

This Report Period Total

Cumulative Actual Total / Expected Total



No Beneficiaries Performance Measures found.

Activity Locations

No Activity Locations found.

Other Funding Sources Budgeted - Detail

No Other Match Funding Sources Found

Other Funding Sources No Other Funding Sources Found Total Other Funding Sources



65VFCS9201 - GOHSEP - TSA Cost Share TSA Cost Share - GOHSEP - 65VFCS9201

Activitiy	Category:
Durk Karaan	

Public services **Project Number:** 3063-R02 **Projected Start Date:** 02/28/2013 **Benefit Type:**

Direct Benefit (Persons)
National Objective:

Low/Mod

Activity Status: Completed Project Title: State Programs-R2 Projected End Date: 01/15/2018 Completed Activity Actual End Date:

Responsible Organization:

Louisiana Governor's Office of Homeland Security

Overall	Jan 1 thru Mar 31, 2020	To Date
Total Projected Budget from All Sources	N/A	\$2,225,154.29
Total Budget	\$0.00	\$2,225,154.29
Total Obligated	\$0.00	\$2,225,154.29
Total Funds Drawdown	\$0.00	\$2,225,154.29
Program Funds Drawdown	\$0.00	\$2,225,154.29
Program Income Drawdown	\$0.00	\$0.00
Program Income Received	\$0.00	\$0.00
Total Funds Expended	\$0.00	\$2,225,154.29
Louisiana Governor's Office of Homeland Security and	\$0.00	\$2,225,154.29
Most Impacted and Distressed Expended	\$0.00	\$0.00
Match Contributed	\$0.00	\$0.00

Activity Description:

Providing FEMA cost shares to GOHSEP for Transitional Shelter Assistance payments as a result of the immediate aftermath of Hurricane Isaac. There are no contracts over \$25,000 associated with this activity.

Location Description:

Throughout Louisiana.

Activity Progress Narrative:

There were no expenditures this quarter.

Accomplishments Performance Measures

No Accomplishments Performance Measures



	This Report Period			Cumulativ	ve Actual Total /	Expected	
	Low	Mod	Total	Low	Mod	Total	Low/Mod
# of Persons	0	0	0	0/0	1722/5381	2295/7027	75.03

Activity Locations

No Activity Locations found.

Other Funding Sources Budgeted - Detail	
Match Sources	Amount
FEMA Public Assistance	\$8,900,617.15
Subtotal Match Sources	\$8,900,617.15
Other Funding Sources	Amount
No Other Funding Sources Found	
Total Other Funding Sources	\$8,900,617.15



65VFCS9202 - GOHSEP - EPM Cost Share EPM Cost Share - GOHSEP - 65VFCS9202

Activitiy Category:	Activity Status:
Public services	Completed
Project Number:	Project Title:
3063-R02	State Programs-R2
Projected Start Date:	Projected End Date:
02/28/2013	01/15/2018
Benefit Type: Direct Benefit (Persons)	Completed Activity Actual End Date:
National Objective:	Responsible Organization:
Urgent Need	Louisiana Governor's Office of Homeland Security

Overall	Jan 1 thru Mar 31, 2020	To Date
Total Projected Budget from All Sources	N/A	\$3,234,642.85
Total Budget	\$0.00	\$3,234,642.85
Total Obligated	\$0.00	\$3,234,642.85
Total Funds Drawdown	\$0.00	\$3,234,642.85
Program Funds Drawdown	\$0.00	\$3,234,642.85
Program Income Drawdown	\$0.00	\$0.00
Program Income Received	\$0.00	\$0.00
Total Funds Expended	\$0.00	\$3,234,642.85
Louisiana Governor's Office of Homeland Security and	\$0.00	\$3,234,642.85
Most Impacted and Distressed Expended	\$0.00	\$0.00
Match Contributed	\$0.00	\$0.00

Activity Description:

Covering Statewide Cost Share for FEMA Public Assistance (PA) Category B assoicated with certain federal funds provided to Louisiana's state agencies as a result of Hurricane Isaac. FEMA Category B funds cover Emergency Protective Measures that were necessary to eliminate and reduce the immediate threat to life, public health and safety, and to reduce the threat of significant damage to improved public and private property. Since FEMA's preparation for Hurricane Isaac was designed to protect the entire state, the state's population were direct beneficiaries of this project. With the exception of the CEA between OCD-DRU and GOHSEP, there are no contracts over \$25,000 associated with this activity.

Location Description:

Throughout Louisiana

Activity Progress Narrative:

There were no expenditures this quarter.



Accomplishments Performance Measures

No Accomplishments Performance Measures

Beneficiaries Performance Measures

	This Report Period			Cumulative Actual Total / Expected			
	Low	Mod	Total	Low	Mod	Total	Low/Mod%
# of Cases opened	0	0	0	0/0	0/0	0/0	0
# of Cases closed	0	0	0	0/0	0/0	0/0	0

	This Report Period			Cumulative Actual Total / Expected				
	Low	Mod	Total	Low	Mod	Total	Low/Mod	
# of Persons	0	0	0	1177322/1177	713210/71321	4332884/4332	43.63	

Activity Locations

No Activity Locations found.

Other Funding Sources Budgeted - Detail	
Match Sources	Amount
FEMA Public Assistance	\$16,597,642.19
Subtotal Match Sources	\$16,597,642.19
Other Funding Sources	Amount
No Other Funding Sources Found	
Total Other Funding Sources	\$16,597,642.19



65VFCS9203 - DCFS - CAT B Cost Share CAT B Cost Share - DCFS - 65VFCS9203

Activitiy Category:

Public services **Project Number:** 3063-R02 **Projected Start Date:** 02/28/2013 **Benefit Type:** Direct Benefit (Persons)

National Objective:

Low/Mod

Activity Status: Under Way Project Title: State Programs-R2 Projected End Date: 06/30/2020 Completed Activity Actual End Date:

Responsible Organization:

Department of Children and Family Services

Overall	Jan 1 thru Mar 31, 2020	To Date
Total Projected Budget from All Sources	N/A	\$426,202.86
Total Budget	\$0.00	\$426,202.86
Total Obligated	\$0.00	\$426,202.86
Total Funds Drawdown	\$0.00	\$426,202.86
Program Funds Drawdown	\$0.00	\$426,202.86
Program Income Drawdown	\$0.00	\$0.00
Program Income Received	\$0.00	\$0.00
Total Funds Expended	\$0.00	\$426,202.86
Department of Children and Family Services	\$0.00	\$426,202.86
Most Impacted and Distressed Expended	\$0.00	\$0.00
Match Contributed	\$0.00	\$0.00

Activity Description:

Cost share for the public service provided for the provision of emergency shelter following a major disaster. DCFS was responsible for the safe, secure and sanitary evacuation and sheltering of Louisiana citizens put at risk as a reult of Hurricane Isaac. This included contract costs, materials and rented equipment required to set up and maintain emergency shelters throughout the state.

Location Description:

Throughout the State of Louisiana

Activity Progress Narrative:

There were no expenditures this quarter.

Accomplishments Performance Measures

No Accomplishments Performance Measures



	This Report Period			Cumulative	Actual Total /	Expected	
	Low	Mod	Total	Low	Mod	Total	Low/Mod
# of Persons	0	0	0	0/2036	3891/0	3891/3891	100.00

Activity Locations

No Activity Locations found.

Other Funding Sources Budgeted - Detail

No Other Match Funding Sources Found

Other Funding Sources

No Other Funding Sources Found Total Other Funding Sources



Grantee Activity Number: Activity Title:

Activitiy Category:

Rehabilitation/reconstruction of residential structures

Project Number:

3063-R02

Projected Start Date:

09/23/2014

Benefit Type: Direct Benefit (Households)

National Objective:

Low/Mod

Activity Status: Cancelled Project Title: State Programs-R2 Projected End Date: 09/01/2019 Completed Activity Actual End Date:

Responsible Organization:

Louisiana Housing Corporation

Overall	Jan 1 thru Mar 31, 2020	To Date
Total Projected Budget from All Sources	N/A	\$0.00
Total Budget	\$0.00	\$0.00
Total Obligated	\$0.00	\$0.00
Total Funds Drawdown	\$0.00	\$0.00
Program Funds Drawdown	\$0.00	\$0.00
Program Income Drawdown	\$0.00	\$0.00
Program Income Received	\$0.00	\$0.00
Total Funds Expended	\$0.00	\$0.00
Louisiana Housing Corporation	\$0.00	\$0.00
Most Impacted and Distressed Expended	\$0.00	\$0.00
Match Contributed	\$0.00	\$0.00

Ancillary Activities

Responsible Organization	Activity Type	Project #	Grantee Activity #	Activity Title	Program Income Account
Louisiana Housing Corporation	Rehabilitation/reconstru ction of residential structures	3063-R05	65VHRP1102 - Homeowner Rehab Program 2	Homeowner Rehab Program 2 - 65VHRP1102	General Account
Louisiana Housing Corporation	Rehabilitation/reconstru ction of residential structures	3063-R08	65VHRP1103 - Homeowner Rehab Program 3	Homeowner Rehab Program 3 - 65VHRP1103	General Account

Activity Description:

This activity will provides grants to eligible homeowners to assist in rehabing their homes from damages caused by Hurricane Isaac. The activity will be administered by the Louisiana Housing Corporation. Funds we deobligated from this activity with non-substantial amendment dated 3/19/15/

Location Description:

Throughout the Isaac declared parishes in Louisiana

Activity Progress Narrative:

There were no expenditures this quarter.



Accomplishments Performance Measures

	This Report Period	Cumulative Actual Total / Expected
	Total	Total
# of Housing Units	0	0/50
# of Singlefamily Units	0	0/50

Beneficiaries Performance Measures

	-	This Report Period		Cumula	Cumulative Actual Total / Expected		
	Low	Mod	Total	Low	Mod	Total	Low/Mod
# of Households	0	0	0	0/0	0/50	0/50	0
# Owner Households	0	0	0	0/0	0/50	0/50	0

Activity Locations

No Activity Locations found.

Other Funding Sources Budgeted - Detail No Other Match Funding Sources Found

Other Funding Sources

No Other Funding Sources Found Total Other Funding Sources Amount

Project # / 3063-R04 / State Programs-R4

Grantee Activity Number:	32VPRP3401 - Debris Removal - Livingston
Activity Title:	Livingston - Debris Removal - 32VPRP3401

Activitiy Category:	Activity Status:
Debris removal	Completed
Project Number:	Project Title:
3063-R04	State Programs-R4
Projected Start Date:	Projected End Date:
01/31/2014	04/22/2016
Benefit Type: Area Benefit (Survey)	Completed Activity Actual End Date:
National Objective:	Responsible Organization:
Urgent Need	Livingston Parish Council

Overall Total Projected Budget from All Sources	Jan 1 thru Mar 31, 2020 N/A	To Date \$181,905.45
Total Budget	\$0.00	\$181,905.45
Total Obligated	\$0.00	\$181,905.45
Total Funds Drawdown	\$0.00	\$181,905.45
Program Funds Drawdown	\$0.00	\$181,905.45



Program Income Drawdown	\$0.00	\$0.00
Program Income Received	\$0.00	\$0.00
Total Funds Expended	\$0.00	\$181,905.45
Livingston Parish Council	\$0.00	\$181,905.45
Most Impacted and Distressed Expended	\$0.00	\$0.00
Match Contributed	\$0.00	\$0.00

Activity Description:

This project will fund debris removal at 13 waterways throughout Livingston Parish.

Location Description:

13 waterways throughout Livingston Parish, LA

Activity Progress Narrative:

There were no expenditures this quarter.

Accomplishments Performance Measures

	This Report Period	Cumulative Actual Total / Expected
	Total	Total
# of Properties	0	13/13

Beneficiaries Performance Measures

	Beneficiaries - Area Benefit Survey			
	Low	Mod	Total	Low/Mod
# of Persons	0	5	13	38.46

Activity Locations

No Activity Locations found.

Other Funding Sources Budgeted - Detail No Other Match Funding Sources Found

Other Funding Sources

No Other Funding Sources Found Total Other Funding Sources



Activity Title:

Livingston - Public Assistance CS - 32VPRP9201

Activitiy Category:	Activity Status:
Public services	Completed
Project Number:	Project Title:
3063-R04	State Programs-R4
Projected Start Date:	Projected End Date:
03/31/2016	04/12/2016
Benefit Type: Area Benefit (Survey)	Completed Activity Actual End Date:
National Objective:	Responsible Organization:
Urgent Need	Livingston Parish Council

Overall	Jan 1 thru Mar 31, 2020	To Date
Total Projected Budget from All Sources	N/A	\$118,094.55
Total Budget	\$0.00	\$118,094.55
Total Obligated	\$0.00	\$118,094.55
Total Funds Drawdown	\$0.00	\$118,094.55
Program Funds Drawdown	\$0.00	\$118,094.55
Program Income Drawdown	\$0.00	\$0.00
Program Income Received	\$0.00	\$0.00
Total Funds Expended	\$0.00	\$118,094.55
Livingston Parish Council	\$0.00	\$118,094.55
Most Impacted and Distressed Expended	\$0.00	\$0.00
Match Contributed	\$0.00	\$0.00

Activity Description:

Emergency Protective Measures - Overtime hours and equipment were used to perform search and rescue operations, barricade impassable roads and bridges, provide early warning measures, and fill sandbags for the citizens of Livingston Parish for the protection of lives and property within the parish. This is a 25% match to FEMA funding.

Location Description:

Livingston Parish, LA

Activity Progress Narrative:

There were no expenditures this quarter.

Accomplishments Performance Measures

No Accomplishments Performance Measures



Activity Locations

No Activity Locations found.

Other Funding Sources Budgeted - Detail No Other Match Funding Sources Found

Other Funding Sources No Other Funding Sources Found Total Other Funding Sources

Beneficiaries - Area Benefit Survey			
Low	Mod	Total	Low/Mod
14293	23857	125732	30.34



Grantee Activity Number:

Activity Title:

Activitiy Category:

Rehabilitation/reconstruction of public facilities **Project Number:** 3063-R04

Projected Start Date: 10/29/2012

Benefit Type: Area Benefit (Census)

National Objective: Urgent Need

59VPRP3201 - Govt Facility Expansion -Washington Washington - Govt Facility Expansion -59VPRP3201

Activity Status: Completed Project Title: State Programs-R4 Projected End Date: 05/20/2016 Completed Activity Actual End Date: 05/20/2016 Responsible Organization: Washington Parish

Overall	Jan 1 thru Mar 31, 2020	To Date
Total Projected Budget from All Sources	N/A	\$162,497.73
Total Budget	\$0.00	\$162,497.73
Total Obligated	\$0.00	\$162,497.73
Total Funds Drawdown	\$0.00	\$162,497.73
Program Funds Drawdown	\$0.00	\$162,497.73
Program Income Drawdown	\$0.00	\$0.00
Program Income Received	\$0.00	\$0.00
Total Funds Expended	\$0.00	\$162,497.73
Washington Parish	\$0.00	\$162,497.73
Most Impacted and Distressed Expended	\$0.00	\$0.00
Match Contributed	\$0.00	\$0.00

Activity Description:

This activity is for expansion of the Washington Parish Governmental Facility in order to respond to future disasters.

Location Description:

909 Pearl St., Franklinton, LA 70438

Activity Progress Narrative:

No APA necessary. Program closeout. There were no expenditures this quarter.

Accomplishments Performance Measures

	This Report Period	Cumulative Actual Total / Expected
	Total	Total
# of public facilities	0	1/1



	Benefic	iaries - Area Ber	nefit Census	
	Low	Mod	Total	Low/Mod
# of Persons	0	0	42134	0.00
LMI%:				41.05

Activity Locations

No Activity Locations found.

Other Funding Sources Budgeted - Detail

No Other Match Funding Sources Found

Other Funding Sources

No Other Funding Sources Found Total Other Funding Sources



Grantee Activity Number: Activity Title:

Activitiy Category:

Public services **Project Number:** 3063-R04 **Projected Start Date:** 01/01/2014 **Benefit Type:** Area Benefit (Census)

National Objective: Urgent Need

59VPRP9203 - Cost Share Washington Washington Cost Share - 59VPRP9203

Activity Status: Completed Project Title: State Programs-R4 Projected End Date: 02/04/2016 Completed Activity Actual End Date:

Responsible Organization:

Washington Parish

Overall	Jan 1 thru Mar 31, 2020	To Date
Total Projected Budget from All Sources	N/A	\$22,065.20
Total Budget	\$0.00	\$22,065.20
Total Obligated	\$0.00	\$22,065.20
Total Funds Drawdown	\$0.00	\$22,065.20
Program Funds Drawdown	\$0.00	\$22,065.20
Program Income Drawdown	\$0.00	\$0.00
Program Income Received	\$0.00	\$0.00
Total Funds Expended	\$0.00	\$22,065.20
Washington Parish	\$0.00	\$22,065.20
Most Impacted and Distressed Expended	\$0.00	\$0.00
Match Contributed	\$0.00	\$0.00

Activity Description:

This activity is to fund the 25% match for FEMA funding to Washington Parish for Emergency Protective Measures efforts related to Hurricane Isaac.

Location Description:

Throughout Washington Parish

Activity Progress Narrative:

There were no expenditures this quarter.

Accomplishments Performance Measures

No Accomplishments Performance Measures



Benefic		eneficiaries - Area Benefit Census		
	Low	Mod	Total	Low/Mod
# of Persons	149	206	1530	23.20
LMI%:				

Activity Locations

No Activity Locations found.

Other Funding Sources Budgeted - Detail

Match Sources	Amount
FEMA Public Assistance	\$97,398.83
Subtotal Match Sources	\$97,398.83
Other Funding Sources	Amount
Other Funding Sources No Other Funding Sources Found	Amount

Project # / 3063-R05 / State Programs-R5

Grantee Activity Number: 65VHRP1102 - Homeowner Rehab Program 2

Activity Title:	Homeowner Rehab Program 2 - 65VHRP1102

Activitiy Category:ARehabilitation/reconstruction of residential structuresCProject Number:P3063-R05SProjected Start Date:P04/28/20150Benefit Type:CDirect Benefit (Households)C

National Objective: Low/Mod

Activity Status: Completed Project Title: State Programs-R5 Projected End Date: 04/05/2017 Completed Activity Actual End Date:

Responsible Organization: Louisiana Housing Corporation

Overall Total Projected Budget from All Sources	Jan 1 thru Mar 31, 2020 N/A	To Date \$104,768.91
Total Budget	\$0.00	\$104,768.91
Total Obligated	\$0.00	\$104,768.91
Total Funds Drawdown	\$0.00	\$104,768.91
Program Funds Drawdown	\$0.00	\$104,768.91
Program Income Drawdown	\$0.00	\$0.00



Program Income Received	\$0.00	\$0.00
Total Funds Expended	\$0.00	\$104,768.91
Louisiana Housing Corporation	\$0.00	\$104,768.91
Most Impacted and Distressed Expended	\$0.00	\$0.00
Match Contributed	\$0.00	\$0.00

Activity Description:

This activity will provides grants to eligible homeowners to assist in rehabbing their homes from damages caused by Hurricane Isaac. The activity will be administered by the Louisiana Housing Corporation.

Location Description:

Throughout the State of Louisiana in disaster affected parishes.

Activity Progress Narrative:

There were no expenditures this quarter.

Accomplishments Performance Measures

	This Report Period	Cumulative Actual Total / Expected
	Total	Total
# of Housing Units	0	0/2
# of Singlefamily Units	0	0/2

Beneficiaries Performance Measures

		This Report Period		Cumula	Cumulative Actual Total / Expected		
	Low	Mod	Total	Low	Mod	Total	Low/Mod
# of Households	0	0	0	0/1	0/2	0/3	0
# Owner Households	0	0	0	0/1	0/2	0/3	0

Activity Locations

No Activity Locations found.

Other Funding Sources Budgeted - Detail

No Other Match Funding Sources Found

Other Funding Sources No Other Funding Sources Found

Total Other Funding Sources

Project # / 3063-R06 /	State Programs-R6
Grantee Activity Number:	65VHRP1104 - Homeowner Rehab Program 4
Activity Title:	Homeowner Rehab Program 4 - 65VHRP1104
Activitiy Category:	Activity Status:
Rehabilitation/reconstruction of residential st	ructures Under Way
Project Number:	Project Title:
3063-R06	State Programs-R6
Projected Start Date:	Projected End Date:
07/13/2015	09/30/2020



Benefit Type: Direct Benefit (Households)

Completed Activity Actual End Date:

National Objective:

Low/Mod

Responsible Organization:

Louisiana Housing Corporation

Overall	Jan 1 thru Mar 31, 2020	To Date
Total Projected Budget from All Sources	N/A	\$0.00
Total Budget	\$0.00	\$0.00
Total Obligated	\$0.00	\$0.00
Total Funds Drawdown	\$0.00	\$0.00
Program Funds Drawdown	\$0.00	\$0.00
Program Income Drawdown	\$0.00	\$0.00
Program Income Received	\$0.00	\$0.00
Total Funds Expended	\$0.00	\$0.00
Louisiana Housing Corporation	\$0.00	\$0.00
Most Impacted and Distressed Expended	\$0.00	\$0.00
Match Contributed	\$0.00	\$0.00

Activity Description:

This activity will provides grants to eligible homeowners to assist in rehabbing their homes from damages caused by Hurricane Isaac. The activity will be administered by the Louisiana Housing Corporation.

Location Description:

Throughout the State of Louisiana in disaster affected parishes.

Activity Progress Narrative:

There were no expenditures this quarter.

Accomplishments Performance Measures

	This Report Period	Cumulative Actual Total / Expected		
	Total	Total		
# of Housing Units	0	0/0		
# of Singlefamily Units	0	0/0		

Beneficiaries Performance Measures

		This Report Period		Cumula	Cumulative Actual Total / Expected		
	Low	Mod	Total	Low	Mod	Total	Low/Mod
# of Households	0	0	0	0/0	0/0	0/0	0
# Owner Households	0	0	0	0/0	0/0	0/0	0

Activity Locations

No Activity Locations found.



Other Funding Sources Budgeted - Detail No Other Match Funding Sources Found

Other Funding Sources

No Other Funding Sources Found Total Other Funding Sources

Project # / 3063-R07 / State Programs-R07

53VHCS1107 - LMI HMA Cost Share - Tangipahoa

Activity Title:

Tangipahoa - LMI HMA Cost Share - 53VHCS1107

Activitiy Category: Rehabilitation/reconstruction of residential structures Project Number: 3063-R07 Projected Start Date: 01/01/2014 Benefit Type: Direct Benefit (Households) National Objective:

Low/Mod

Activity Status: Completed Project Title: State Programs-R07 Projected End Date: 07/05/2018 Completed Activity Actual End Date: 07/05/2018 Responsible Organization: Tangipahoa Parish

Overall	Jan 1 thru Mar 31, 2020	To Date
Total Projected Budget from All Sources	N/A	\$22,062.50
Total Budget	\$0.00	\$22,062.50
Total Obligated	\$0.00	\$22,062.50
Total Funds Drawdown	\$0.00	\$22,062.50
Program Funds Drawdown	\$0.00	\$22,062.50
Program Income Drawdown	\$0.00	\$0.00
Program Income Received	\$0.00	\$0.00
Total Funds Expended	\$0.00	\$22,062.50
Office of Community Development (OCD), Disaster	\$0.00	\$0.00
Tangipahoa Parish	\$0.00	\$22,062.50
Most Impacted and Distressed Expended Match Contributed	(\$22,062.50) \$0.00	\$0.00 \$0.00

Activity Description:



This activity is for cost shares to Tangipahoa Parish related to providing hazard mitigation assistance to residences for approximately 7 LMI households.

Location Description:

Throughout Tangipahoa Parish, LA

Activity Progress Narrative:

There were no expenditures in this activity this quarter. Tangipahoa is not a MID parish. MID expenditures corrected. No APA necessary. Program closeout.

Accomplishments Performance Measures

	This Report Period	Cumulative Actual Total / Expected		
	Total	Total		
# of Housing Units	0	0/0		
# of Singlefamily Units	0	0/0		

Beneficiaries Performance Measures

	This Report Period		Cumula	Cumulative Actual Total / Expected			
	Low	Mod	Total	Low	Mod	Total	Low/Mod
# of Households	0	0	0	0/0	0/0	0/0	0
# Owner Households	0	0	0	0/0	0/0	0/0	0

Activity Locations

No Activity Locations found.

Other Funding Sources Budgeted - Detail

No Other Match Funding Sources Found

Other Funding Sources No Other Funding Sources Found Total Other Funding Sources Amount

Project # / 3063-R08 / State Programs-R8

Grantee Activity Number:	53VHCS1102 - LMI HMA Cost Share - Tangipahoa
Activity Title:	Tangipahoa - LMI HMA Cost Share - 53VHCS1102

Activitiy Category:	Activity Status:
Rehabilitation/reconstruction of residential structures	Completed
Project Number:	Project Title:
3063-R08	State Programs-R8
Projected Start Date:	Projected End Date:
01/01/2014	07/05/2018
Benefit Type:	Completed Activity Actual End Date:
Direct Benefit (Households)	07/05/2018
National Objective:	Responsible Organization:
Low/Mod	Tangipahoa Parish



Overall	Jan 1 thru Mar 31, 2020	To Date
Total Projected Budget from All Sources	N/A	\$3,033.78
Total Budget	\$0.00	\$3,033.78
Total Obligated	\$0.00	\$3,033.78
Total Funds Drawdown	\$0.00	\$3,033.78
Program Funds Drawdown	\$0.00	\$3,033.78
Program Income Drawdown	\$0.00	\$0.00
Program Income Received	\$0.00	\$0.00
Total Funds Expended	\$0.00	\$3,033.78
Tangipahoa Parish	\$0.00	\$3,033.78
Most Impacted and Distressed Expended	\$0.00	\$0.00
Match Contributed	\$0.00	\$0.00

Ancillary Activities

Responsible Organization	Activity Type	Project #	Grantee Activity #	Activity Title	Program Income Account
Tangipahoa Parish	Rehabilitation/reconstru ction of residential structures	3063-R02	53VHCS1101 - LMI HMA Cost Share - Tangipahoa	Tangipahoa - LMI HMA Cost Share - 53VHCS1101	General Account
Activity Decoription					

Activity Description:

This activity is for cost shares to Tangipahoa Parish related to providing hazard mitigation assistance to residences for approximately 7 LMI households.

Location Description:

Throughout Tangipahoa Parish, LA

Activity Progress Narrative:

No APA necessary. Program closeout. There were no expenditures this quarter.

Accomplishments Performance Measures

-	This Report Period	Cumulative Actual Total / Expected
	Total	Total
# of Housing Units	0	0/1
# of Singlefamily Units	0	0/1

Beneficiaries Performance Measures

	Thi	This Report Period			Cumulative Actual Total / Expected		
	Low	Mod	Total	Low	Mod	Total	Low/Mod
# of Households	0	0	0	0/0	1/1	1/1	100.00
# Owner Households	0	0	0	0/0	1/1	1/1	100.00

Activity Locations

No Activity Locations found.



Other Funding Sources Budgeted - Detail No Other Match Funding Sources Found

Other Funding Sources No Other Funding Sources Found Total Other Funding Sources





Activity Title:

Terrebonne - LMI HMA Cost Share - 55VHCS1102

Activitiy Category:	Activity Status:
Rehabilitation/reconstruction of residential structures	Completed
Project Number:	Project Title:
3063-R08	State Programs-R8
Projected Start Date:	Projected End Date:
01/01/2014	06/14/2018
Benefit Type:	Completed Activity Actual End Date:
Direct Benefit (Households)	06/14/2018
National Objective:	Responsible Organization:
Low/Mod	Terrebonne Parish

Overall	Jan 1 thru Mar 31, 2020	To Date
Total Projected Budget from All Sources	N/A	\$226,597.12
Total Budget	\$0.00	\$226,597.12
Total Obligated	\$0.00	\$226,597.12
Total Funds Drawdown	\$0.00	\$226,597.12
Program Funds Drawdown	\$0.00	\$226,597.12
Program Income Drawdown	\$0.00	\$0.00
Program Income Received	\$0.00	\$0.00
Total Funds Expended	\$0.00	\$226,597.12
Terrebonne Parish	\$0.00	\$226,597.12
Most Impacted and Distressed Expended	\$0.00	\$0.00
Match Contributed	\$0.00	\$0.00

Activity Description:

This activity is for cost shares to Terrebonne Parish related to providing hazard mitigation assistance to residences for approximately 11 LMI households.

Location Description:

Throughout Terrebonne Parish, LA

Activity Progress Narrative:

No APA necessary. Activity closeout. See activity 55VHCS1101 for performance metrics. There were no expenditures this quarter.

Accomplishments Performance Measures

This Report Period Total Cumulative Actual Total / Expected Total





# of Housing Units	0	2/5
# of Singlefamily Units	0	2/5

	This Report Period			Cumulative Actual Total / Expected			
	Low	Mod	Total	Low	Mod	Total	Low/Mod
# of Households	0	0	0	0/0	15/5	15/5	100.00
# Owner Households	0	0	0	0/0	15/5	15/5	100.00

Activity Locations

No Activity Locations found.

Other Funding Sources Budgeted - Detail No Other Match Funding Sources Found

Other Funding Sources

No Other Funding Sources Found Total Other Funding Sources



Activity Title:

Homeowner Rehab Program 3 - 65VHRP1103

Activitiy Category:	Activity Status:
Rehabilitation/reconstruction of residential structures	Completed
Project Number:	Project Title:
3063-R08	State Programs-R8
Projected Start Date:	Projected End Date:
04/28/2015	11/09/2017
Benefit Type: Direct Benefit (Households)	Completed Activity Actual End Date:
National Objective:	Responsible Organization:
Low/Mod	Louisiana Housing Corporation

Overall	Jan 1 thru Mar 31, 2020	To Date
Total Projected Budget from All Sources	N/A	\$116,647.10
Total Budget	\$0.00	\$116,647.10
Total Obligated	\$0.00	\$116,647.10
Total Funds Drawdown	\$0.00	\$116,647.10
Program Funds Drawdown	\$0.00	\$116,647.10
Program Income Drawdown	\$0.00	\$0.00
Program Income Received	\$0.00	\$0.00
Total Funds Expended	\$0.00	\$117,647.10
Louisiana Housing Corporation	\$0.00	\$117,647.10
Most Impacted and Distressed Expended	\$0.00	\$0.00
Match Contributed	\$0.00	\$0.00

Activity Description:

This activity will provides grants to eligible homeowners to assist in rehabbing their homes from damages caused by Hurricane Isaac. The activity will be administered by the Louisiana Housing Corporation. See activity 65VHRP1102 - Homeowner Rehab Program 2 for performance measures.

Location Description:

Throughout the State of Louisiana in disaster affected parishes.

Activity Progress Narrative:

There were no expenditures this quarter.

Accomplishments Performance Measures

	This Report Period	Cumulative Actual Total / Expected
	Total	Total
# of Housing Units	0	0/0



of Singlefamily Units

0

Beneficiaries Performance Measures

	This Report Period			Cumulative Actual Total / Expected			
	Low	Mod	Total	Low	Mod	Total	Low/Mod
# of Households	0	0	0	0/0	0/0	0/0	0
# Owner Households	0	0	0	0/0	0/0	0/0	0

Activity Locations

No Activity Locations found.

Other Funding Sources Budgeted - Detail No Other Match Funding Sources Found

Other Funding Sources

No Other Funding Sources Found Total Other Funding Sources Amount

Project # / 3063-R09 / State Programs-R09

Grantee Activity Number:65VHRP1106 - Homeowner Rehab ProgramActivity Title:65VHRP1106 - Homeowner Rehab Program

Activitiy Category: Rehabilitation/reconstruction of residential structures

Project Number: 3063-R09

Projected Start Date: 09/23/2014

Benefit Type: Direct Benefit (Households)

National Objective: Low/Mod

Activity Status:

Completed **Project Title:** State Programs-R09 **Projected End Date:** 08/18/2017 **Completed Activity Actual End Date:**

Responsible Organization:

Louisiana Housing Corporation

Overall Total Projected Budget from All Sources	Jan 1 thru Mar 31, 2020 N/A	To Date \$105,480.58
Total Budget	\$0.00	\$105,480.58
Total Obligated	\$0.00	\$105,480.58
Total Funds Drawdown	\$0.00	\$105,480.58
Program Funds Drawdown	\$0.00	\$105,480.58
Program Income Drawdown	\$0.00	\$0.00
Program Income Received	\$0.00	\$0.00
Total Funds Expended	\$0.00	\$105,480.58





Louisiana Housing Corporation	\$0.00	\$105,480.58
Office of Community Development (OCD), Disaster	\$0.00	\$0.00
Most Impacted and Distressed Expended	\$0.00	\$0.00
Match Contributed	\$0.00	\$0.00

Activity Description:

This activity will provides grants to eligible homeowners to assist in rehabing their homes from damages caused by Hurricane Isaac. The activity will be administered by the Louisiana Housing Corporation. See activity 65VHRP1102 - Homeowner Rehab Program 2 for performance measures.

Location Description:

Throughout the Isaac declared parishes in Louisiana

Activity Progress Narrative:

There were no expenditures this quarter.

Accomplishments Performance Measures

	This Report Period	Cumulative Actual Total / Expected
	Total	Total
# of Housing Units	0	0/0
# of Singlefamily Units	0	0/0

Beneficiaries Performance Measures

		This Report Period		Cumula	Cumulative Actual Total / Expected		
	Low	Mod	Total	Low	Mod	Total	Low/Mod
# of Households	0	0	0	0/0	0/0	0/0	0
# Owner Households	0	0	0	0/0	0/0	0/0	0

Activity Locations

No Activity Locations found.

Other Funding Sources Budgeted - Detail

No Other Match Funding Sources Found

Other Funding Sources No Other Funding Sources Found **Total Other Funding Sources**

3063-R10 / State Programs-R10 Project # /

Grantee Activity Number:	32VHCS1102 - LMI HMA Cost Share - Livingston
--------------------------	--

Activity Title:

Livingston - LMI HMA Cost Share - 32VHCS1102

Activitiy Category:
Rehabilitation/reconstruction of residential structures
Project Number:
3063-R10
Projected Start Date:
01/01/2014

Activity Status: Under Way **Project Title:** State Programs-R10 **Projected End Date:** 06/30/2029



Benefit Type: Direct Benefit (Households)

Completed Activity Actual End Date:

National Objective:

Low/Mod

Responsible Organization:

Livingston Parish Council

Overall	Jan 1 thru Mar 31, 2020	To Date
Total Projected Budget from All Sources	N/A	\$598.35
Total Budget	\$0.00	\$598.35
Total Obligated	\$0.00	\$598.35
Total Funds Drawdown	\$0.00	\$598.35
Program Funds Drawdown	\$0.00	\$598.35
Program Income Drawdown	\$0.00	\$0.00
Program Income Received	\$0.00	\$0.00
Total Funds Expended	\$0.00	\$598.35
Livingston Parish Council	\$0.00	\$598.35
Most Impacted and Distressed Expended	\$0.00	\$0.00
Match Contributed	\$0.00	\$0.00

Activity Description:

This activity is for cost shares to Livingston Parish related to providing hazard mitigation assistance to residences for approximately 11 LMI households.

Location Description:

Throughout Livingston Parish, LA

Activity Progress Narrative:

No APA necessary. Updated Activity Block Flag; pending resolution by HUD. There were no expenditures this quarter.

Accomplishments Performance Measures

	This Report Period	Cumulative Actual Total / Expected		
	Total	Total		
# of Housing Units	0	0/1		
# of Singlefamily Units	0	0/1		

Beneficiaries Performance Measures

		This Report Period		Cumula	Cumulative Actual Total / Expected		
	Low	Mod	Total	Low	Mod	Total	Low/Mod
# of Households	0	0	0	0/0	0/1	0/1	0
# Owner Households	0	0	0	0/0	0/1	0/1	0

Activity Locations

No Activity Locations found.



Other Funding Sources Budgeted - Detail No Other Match Funding Sources Found

Other Funding Sources No Other Funding Sources Found Total Other Funding Sources





Tangipahoa - LMI HMA Cost Share - 53VHCS1108

Activitiy Category:	Activity Status:
Rehabilitation/reconstruction of residential structures	Completed
Project Number:	Project Title:
3063-R10	State Programs-R10
Projected Start Date:	Projected End Date:
01/01/2014	07/05/2018
Benefit Type:	Completed Activity Actual End Date:
Direct Benefit (Households)	07/05/2018
National Objective:	Responsible Organization:
Low/Mod	Tangipahoa Parish

Overall	Jan 1 thru Mar 31, 2020	To Date
Total Projected Budget from All Sources	N/A	\$10,253.72
Total Budget	\$0.00	\$10,253.72
Total Obligated	\$0.00	\$10,253.72
Total Funds Drawdown	\$0.00	\$10,253.72
Program Funds Drawdown	\$0.00	\$10,253.72
Program Income Drawdown	\$0.00	\$0.00
Program Income Received	\$0.00	\$0.00
Total Funds Expended	\$0.00	\$10,253.72
Tangipahoa Parish	\$0.00	\$10,253.72
Most Impacted and Distressed Expended	\$0.00	\$0.00
Match Contributed	\$0.00	\$0.00

Activity Description:

This activity is for cost shares to Tangipahoa Parish related to providing hazard mitigation assistance to residences for approximately 7 LMI households.

Location Description:

Throughout Tangipahoa Parish, LA

Activity Progress Narrative:

No APA necessary. Program closeout. There were no expenditures this quarter.

Accomplishments Performance Measures

	This Report Period	Cumulative Actual Total / Expected
	Total	Total
# of Housing Units	0	0/0



of Singlefamily Units

0

0/0

Beneficiaries Performance Measures

		This Report Per	iod	Cumula	tive Actual Tota	I / Expected	
	Low	Mod	Total	Low	Mod	Total	Low/Mod
# of Households	0	0	0	0/0	0/0	0/0	0
# Owner Households	0	0	0	0/0	0/0	0/0	0


Activity Locations

No Activity Locations found.

Other Funding Sources Budgeted - Detail No Other Match Funding Sources Found

Other Funding Sources

No Other Funding Sources Found Total Other Funding Sources





Terrebonne - LMI HMA Cost Share - 55VHCS1103

Activitiy Category:	Activity Status:
Rehabilitation/reconstruction of residential structures	Completed
Project Number:	Project Title:
3063-R10	State Programs-R10
Projected Start Date:	Projected End Date:
01/01/2014	06/14/2018
Benefit Type:	Completed Activity Actual End Date:
Direct Benefit (Households)	06/14/2018
National Objective:	Responsible Organization:
Low/Mod	Terrebonne Parish

Overall	Jan 1 thru Mar 31, 2020	To Date
Overall	Jan i thiu wai 51, 2020	TO Date
Total Projected Budget from All Sources	N/A	\$73,425.03
Total Budget	\$0.00	\$73,425.03
Total Obligated	\$0.00	\$73,425.03
Total Funds Drawdown	\$0.00	\$73,425.03
Program Funds Drawdown	\$0.00	\$73,425.03
Program Income Drawdown	\$0.00	\$0.00
Program Income Received	\$0.00	\$0.00
Total Funds Expended	\$0.00	\$73,425.03
Terrebonne Parish	\$0.00	\$73,425.03
Most Impacted and Distressed Expended	\$0.00	\$0.00
Match Contributed	\$0.00	\$0.00

Activity Description:

This activity is for cost shares to Terrebonne Parish related to providing hazard mitigation assistance to residences for approximately 11 LMI households.

Location Description:

Throughout Terrebonne Parish, LA

Activity Progress Narrative:

No APA necessary. Activity closeout. See activity 55VHCS1101 for performance metrics. There were no expenditures this quarter.

Accomplishments Performance Measures

This Report Period Total Cumulative Actual Total / Expected Total





# of Housing Units	0	0/5
# of Singlefamily Units	0	0/5

	TI	nis Report Period	I	Cumulative	e Actual Total / E	xpected	
	Low	Mod	Total	Low	Mod	Total	Low/Mod
# of Households	0	0	0	0/0	0/5	0/5	0
# Owner Households	0	0	0	0/0	0/5	0/5	0

Activity Locations

No Activity Locations found.

Other Funding Sources Budgeted - Detail

No Other Match Funding Sources Found

Other Funding Sources

No Other Funding Sources Found Total Other Funding Sources Amount

Project # / 3063-R12 / State Programs-R12

Grantee Activity Number:	29VHCS1101 - LMI HMA Cost Share - Lafourche
Activity Title:	Lafourche - LMI HMA Cost Share - 29VHCS1101

Activitiy Category:
Rehabilitation/reconstruction of residential structures
Project Number:
3063-R12
Projected Start Date:
01/01/2014
Benefit Type: Direct Benefit (Households)
National Objective:

National Objective

Activity Status: Under Way Project Title: State Programs-R12 Projected End Date: 06/30/2020 Completed Activity Actual End Date:

Responsible Organization: Lafourche Parish Council

Overall	Jan 1 thru Mar 31, 2020	To Date
Total Projected Budget from All Sources	N/A	\$2,316.22
Total Budget	\$0.00	\$2,316.22
Total Obligated	\$0.00	\$2,316.22
Total Funds Drawdown	\$0.00	\$2,316.22
Program Funds Drawdown	\$0.00	\$2,316.22
Program Income Drawdown	\$0.00	\$0.00
Program Income Received	\$0.00	\$0.00



Total Funds Expended	\$0.00	(\$119,432.78)
Lafourche Parish Council	\$0.00	(\$119,432.78)
Most Impacted and Distressed Expended	\$0.00	\$0.00
Match Contributed	\$0.00	\$0.00

Activity Description:

This activity is for cost shares to Lafourche Parish related to providing hazard mitigation assistance to residences for LMI households.

Location Description:

Throughout Lafourche Parish, LA

Activity Progress Narrative:

No APA necessary. Updated Activity Block Flag; pending resolution by HUD. There were no expenditures this quarter.

Accomplishments Performance Measures

	This Report Period	Cumulative Actual Total / Expected
	Total	Total
# of Housing Units	0	0/0
# of Singlefamily Units	0	0/0

Beneficiaries Performance Measures

		This Report Period		Cumula	Cumulative Actual Total / Expected		
	Low	Mod	Total	Low	Mod	Total	Low/Mod
# of Households	0	0	0	0/0	0/0	0/0	0
# Owner Households	0	0	0	0/0	0/0	0/0	0

Activity Locations

No Activity Locations found.

Other Funding Sources Budgeted - Detail

No Other Match Funding Sources Found

Other Funding Sources

No Other Funding Sources Found Total Other Funding Sources



Livingston - LMI HMA Cost Share - 32VHCS1103

Activitiy Category:	Activity Status:
Rehabilitation/reconstruction of residential structures	Under Way
Project Number:	Project Title:
3063-R12	State Programs-R12
Projected Start Date:	Projected End Date:
01/01/2014	06/30/2020
Benefit Type: N/A	Completed Activity Actual End Date:
National Objective:	Responsible Organization:
Low/Mod	Livingston Parish Council

Overall	Jan 1 thru Mar 31, 2020	To Date
Total Projected Budget from All Sources	N/A	\$110,398.88
Total Budget	\$0.00	\$110,398.88
Total Obligated	\$0.00	\$110,398.88
Total Funds Drawdown	\$0.00	\$110,398.88
Program Funds Drawdown	\$0.00	\$110,398.88
Program Income Drawdown	\$0.00	\$0.00
Program Income Received	\$0.00	\$0.00
Total Funds Expended	\$0.00	\$110,398.88
Livingston Parish Council	\$0.00	\$110,398.88
Most Impacted and Distressed Expended	\$0.00	\$0.00
Match Contributed	\$0.00	\$0.00

Activity Description:

This activity is for cost shares to Livingston Parish related to providing hazard mitigation assistance to residences for LMI households.

Location Description:

Throughout Livingston Parish, LA

Activity Progress Narrative:

No APA necessary. Updated Activity Block Flag; pending resolution by HUD. There were no expenditures this quarter.

Accomplishments Performance Measures

This Report Period Total Cumulative Actual Total / Expected Total





# of Housing Units	0	1/0
# of Singlefamily Units	0	1/0

	This Report Period		Cumula	Cumulative Actual Total / Expected			
	Low	Mod	Total	Low	Mod	Total	Low/Mod
# of Households	0	0	0	4/0	0/0	4/0	100.00
# Owner Households	0	0	0	4/0	0/0	4/0	100.00

Activity Locations

No Activity Locations found.

Other Funding Sources Budgeted - Detail No Other Match Funding Sources Found

Other Funding Sources

No Other Funding Sources Found Total Other Funding Sources



Terrebonne - LMI HMA Cost Share - 55VHCS1104

Activitiy Category:	Activity Status:
Rehabilitation/reconstruction of residential structures	Completed
Project Number:	Project Title:
3063-R12	State Programs-R12
Projected Start Date:	Projected End Date:
01/01/2014	06/14/2018
Benefit Type:	Completed Activity Actual End Date:
Direct Benefit (Households)	06/14/2018
National Objective:	Responsible Organization:
Low/Mod	Terrebonne Parish

Overall	Jan 1 thru Mar 31, 2020	To Date
Total Projected Budget from All Sources	N/A	\$202,053.04
Total Budget	\$0.00	\$202,053.04
Total Obligated	\$0.00	\$202,053.04
Total Funds Drawdown	\$0.00	\$202,053.04
Program Funds Drawdown	\$0.00	\$202,053.04
Program Income Drawdown	\$0.00	\$0.00
Program Income Received	\$0.00	\$0.00
Total Funds Expended	\$0.00	\$202,053.04
Terrebonne Parish	\$0.00	\$202,053.04
Most Impacted and Distressed Expended	\$0.00	\$0.00
Match Contributed	\$0.00	\$0.00

Activity Description:

This activity is for cost shares to Terrebonne Parish related to providing hazard mitigation assistance to residences for approximately 11 LMI households.

Location Description:

Throughout Terrebonne Parish, LA

Activity Progress Narrative:

No APA necessary. Activity closeout. See activity 55VHCS1101 for performance metrics. There were no expenditures this quarter.

Accomplishments Performance Measures

This Report Period Total Cumulative Actual Total / Expected Total





# of Housing Units	0	0/5
# of Singlefamily Units	0	0/5

	This Report Period		Cumulative	Cumulative Actual Total / Expected			
	Low	Mod	Total	Low	Mod	Total	Low/Mod
# of Households	0	0	0	0/0	0/5	0/5	0
# Owner Households	0	0	0	0/0	0/5	0/5	0

Activity Locations

No Activity Locations found.

Other Funding Sources Budgeted - Detail

No Other Match Funding Sources Found

Other Funding Sources

No Other Funding Sources Found Total Other Funding Sources Amount

Project # / 3063-R13 / State Programs-R13

Grantee Activity Number:	29VHCS1102 - LMI HMA Cost Share - Lafourche
Activity Title:	Lafourche - LMI HMA Cost Share - 29VHCS1102

Activitiy Category: Rehabilitation/reconstruction of residential structures Project Number: 3063-R13 Projected Start Date: 01/01/2014 Benefit Type: Direct Benefit (Households) National Objective:

National Objective

Activity Status: Under Way Project Title: State Programs-R13 Projected End Date: 06/30/2020 Completed Activity Actual End Date:

Responsible Organization: Lafourche Parish Council

Overall	Jan 1 thru Mar 31, 2020	To Date
Total Projected Budget from All Sources	N/A	\$0.00
Total Budget	\$0.00	\$0.00
Total Obligated	\$0.00	\$0.00
Total Funds Drawdown	\$0.00	\$0.00
Program Funds Drawdown	\$0.00	\$0.00
Program Income Drawdown	\$0.00	\$0.00
Program Income Received	\$0.00	\$0.00



Total Funds Expended	\$0.00	\$0.00
Lafourche Parish Council	\$0.00	\$0.00
Most Impacted and Distressed Expended	\$0.00	\$0.00
Match Contributed	\$0.00	\$0.00

Activity Description:

This activity is for cost shares to Lafourche Parish related to providing hazard mitigation assistance to residences for LMI households.

Location Description:

Throughout Lafourche Parish, LA

Activity Progress Narrative:

There were no expenditures this quarter.

Accomplishments Performance Measures

	This Report Period	Cumulative Actual Total / Expected
	Total	Total
# of Housing Units	0	0/0
# of Singlefamily Units	0	0/0

Beneficiaries Performance Measures

		This Report Pe	riod	Cumula	tive Actual Tota	I / Expected	
	Low	Mod	Total	Low	Mod	Total	Low/Mod
# of Households	0	0	0	0/0	0/0	0/0	0
# Owner Households	0	0	0	0/0	0/0	0/0	0

Activity Locations

No Activity Locations found.

Other Funding Sources Budgeted - Detail

No Other Match Funding Sources Found

Other Funding Sources

No Other Funding Sources Found Total Other Funding Sources



Grantee Activity Number: Activity Title:

Activitiy Category:	Activity Status:
Rehabilitation/reconstruction of public facilities	Completed
Project Number:	Project Title:
3063-R13	State Programs-R13
Projected Start Date:	Projected End Date:
02/13/2017	01/23/2019
Benefit Type: Area Benefit (Census)	Completed Activity Actual End Date:
National Objective:	Responsible Organization:
Urgent Need	Livingston Parish Council

Overall	Jan 1 thru Mar 31, 2020	To Date
Total Projected Budget from All Sources	N/A	\$215,212.93
Total Budget	\$0.00	\$215,212.93
Total Obligated	\$0.00	\$215,212.93
Total Funds Drawdown	\$0.00	\$215,212.93
Program Funds Drawdown	\$0.00	\$215,212.93
Program Income Drawdown	\$0.00	\$0.00
Program Income Received	\$0.00	\$0.00
Total Funds Expended	\$0.00	\$215,212.93
Livingston Parish Council	\$0.00	\$215,212.93
Most Impacted and Distressed Expended	\$0.00	\$0.00
Match Contributed	\$0.00	\$0.00

Activity Description:

The project/activity is to construct a communications tower for Livingston Parish that will include Parish operations, the sheriff, 12 fire parish operations, 7 municipal governments, 911 and room for the Governor's Office of Homeland Security. Lower tower space between 200 and 350 feet would be available to lease to private interests, such as cell phone companies. The proposed communications tower is expected to be at elevation of 800 feet to 1,000 feet depending on the design and specified area of coverage. It will be constructed on land already owned by the parish adjacent to the sheriff's training facility.

Location Description:

Livingston Parish, Louisiana

Activity Progress Narrative:

There were no expenditures this quarter.

Accomplishments Performance Measures

	This Report Period	Cumulative Actual Total / Expected
	Total	Total
# of public facilities	0	1/1



	Beneficiaries - Area Ben	efit Census	
	Low Mod	Total	Low/Mod
# of Persons	102 50	386	39.38
LMI%:			

Activity Locations

No Activity Locations found.

Other Funding Sources Budgeted - Detail

No Other Match Funding Sources Found

Other Funding Sources

No Other Funding Sources Found Total Other Funding Sources



Tangipahoa - Club Deluxe Rd - 53VPRP2102

Activitiy Category:	Activity Status:
Construction/reconstruction of streets	Under Way
Project Number:	Project Title:
3063-R13	State Programs-R13
Projected Start Date:	Projected End Date:
02/13/2017	06/30/2020
Benefit Type: Area Benefit (Census)	Completed Activity Actual End Date:
National Objective:	Responsible Organization:
Urgent Need	Tangipahoa Parish

Overall	Jan 1 thru Mar 31, 2020	To Date
Total Projected Budget from All Sources	N/A	\$414,650.00
Total Budget	\$0.00	\$414,650.00
Total Obligated	\$0.00	\$414,650.00
Total Funds Drawdown	\$0.00	\$414,650.00
Program Funds Drawdown	\$0.00	\$414,650.00
Program Income Drawdown	\$0.00	\$0.00
Program Income Received	\$0.00	\$0.00
Total Funds Expended	\$0.00	\$414,650.00
Tangipahoa Parish	\$0.00	\$414,650.00
Most Impacted and Distressed Expended	\$0.00	\$0.00
Match Contributed	\$0.00	\$0.00

Activity Description:

The Tangipahoa Parish Council is proposing to make improvements to Club Deluxe Road, south of Hammond, Louisiana.

Location Description:

Amite, La. - Tangipahoa

Activity Progress Narrative:

No APA necessary. Updated Activity Block Flag; pending resolution by HUD. There were no expenditures this quarter.

Accomplishments Performance Measures

	This Report Period	Cumulative Actual Total / Expected
	Total	Total
# of Linear feet of Public	0	0/7900



	Benefi	iciaries - Area Ber	nefit Census	
	Low	Mod	Total	Low/Mod
# of Persons	8170	5438	35603	38.22
LMI%:				41.05

Activity Locations

No Activity Locations found.

Other Funding Sources Budgeted - Detail

No Other Match Funding Sources Found

Other Funding Sources

No Other Funding Sources Found Total Other Funding Sources



Terrebonne - LMI HMA Cost Share - 55VHCS1105

Activitiy Category:	Activity Status:
Rehabilitation/reconstruction of residential structures	Completed
Project Number:	Project Title:
3063-R13	State Programs-R13
Projected Start Date:	Projected End Date:
02/13/2017	07/05/2018
Benefit Type:	Completed Activity Actual End Date:
Direct Benefit (Households)	07/05/2018
National Objective:	Responsible Organization:
Low/Mod	Terrebonne Parish

Overall	Jan 1 thru Mar 31, 2020	To Date
Total Projected Budget from All Sources	N/A	\$10,253.72
Total Budget	\$0.00	\$10,253.72
Total Obligated	\$0.00	\$10,253.72
Total Funds Drawdown	\$0.00	\$10,253.72
Program Funds Drawdown	\$0.00	\$10,253.72
Program Income Drawdown	\$0.00	\$0.00
Program Income Received	\$0.00	\$0.00
Total Funds Expended	\$0.00	\$10,253.72
Terrebonne Parish	\$0.00	\$10,253.72
Most Impacted and Distressed Expended	\$0.00	\$0.00
Match Contributed	\$0.00	\$0.00

Activity Description:

This activity is for cost shares to Terrebonne Parish related to providing hazard mitigation assistance to residences.

Location Description:

Throughout Terrebonne Parish, LA

Activity Progress Narrative:

No APA necessary. Activity closeout. See activity 55VHCS1101 for performance metrics. There were no expenditures this quarter.

Accomplishments Performance Measures

This Report Period Total Cumulative Actual Total / Expected Total



# of Housing Units	0	0/0
# of Singlefamily Units	0	0/0

	This Report Period		Cumulat	Cumulative Actual Total / Expected			
	Low	Mod	Total	Low	Mod	Total	Low/Mod
# of Households	0	0	0	0/0	0/0	0/0	0
# Owner Households	0	0	0	0/0	0/0	0/0	0

Activity Locations

No Activity Locations found.

Other Funding Sources Budgeted - Detail

No Other Match Funding Sources Found

Other Funding Sources

No Other Funding Sources Found Total Other Funding Sources Amount

Project # / 3063-R14 / State Programs-R14

Grantee Activity Number:	50VHCS1101 - LMI HMA Cost Share - St. Martin

Activity Title:

St. Martin - LMI HMA Cost Share - 50VHCS1101

Activitiy Category: Rehabilitation/reconstruction of residential structures Project Number: 3063-R14 Projected Start Date: 08/01/2016 Benefit Type: Direct Benefit (Households) National Objective: Low/Mod

Activity Status: Completed Project Title: State Programs-R14 Projected End Date: 09/10/2018 Completed Activity Actual End Date: 09/10/2018 Responsible Organization: St. Martin Parish

Overall	Jan 1 thru Mar 31, 2020	To Date
Total Projected Budget from All Sources	N/A	\$65,084.25
Total Budget	\$0.00	\$65,084.25
Total Obligated	\$0.00	\$65,084.25
Total Funds Drawdown	\$0.00	\$65,084.25
Program Funds Drawdown	\$0.00	\$65,084.25
Program Income Drawdown	\$0.00	\$0.00
Program Income Received	\$0.00	\$0.00



Total Funds Expended	\$0.00	\$65,084.25
St. Martin Parish	\$0.00	\$65,084.25
Most Impacted and Distressed Expended	\$0.00	\$0.00
Match Contributed	\$0.00	\$0.00

Activity Description:

This activity is for cost shares to St. Martin Parish related to providing hazard mitigation assistance to residences for LMI households.

Location Description:

Throughout St. Martin Parish, LA

Activity Progress Narrative:

No APA necessary. Activity closeout. There were no expenditures this quarter.

Accomplishments Performance Measures

	This Report Period	Cumulative Actual Total / Expected
	Total	Total
# of Housing Units	2	2/2
# of Singlefamily Units	2	2/2

Beneficiaries Performance Measures

		This Report Period		Cumula	Cumulative Actual Total / Expected		
	Low	Mod	Total	Low	Mod	Total	Low/Mod
# of Households	0	2	2	0/0	2/2	2/2	100.00
# Owner Households	0	2	2	0/0	2/2	2/2	100.00

Activity Locations

No Activity Locations found.

Other Funding Sources Budgeted - Detail

No Other Match Funding Sources Found

Other Funding Sources

No Other Funding Sources Found Total Other Funding Sources



Tangipahoa - Club Deluxe Rd - 53VPRP2103

Activitiy Category:	Activity Status:
Construction/reconstruction of streets	Under Way
Project Number:	Project Title:
3063-R14	State Programs-R14
Projected Start Date:	Projected End Date:
02/13/2017	06/30/2020
Benefit Type: Area Benefit (Census)	Completed Activity Actual End Date:
National Objective:	Responsible Organization:
Urgent Need	Tangipahoa Parish

Overall	Jan 1 thru Mar 31, 2020	To Date
Total Projected Budget from All Sources	N/A	\$0.00
Total Budget	\$0.00	\$0.00
Total Obligated	\$0.00	\$0.00
Total Funds Drawdown	\$0.00	\$0.00
Program Funds Drawdown	\$0.00	\$0.00
Program Income Drawdown	\$0.00	\$0.00
Program Income Received	\$0.00	\$0.00
Total Funds Expended	\$0.00	\$0.00
Tangipahoa Parish	\$0.00	\$0.00
Most Impacted and Distressed Expended	\$0.00	\$0.00
Match Contributed	\$0.00	\$0.00

Activity Description:

The Tangipahoa Parish Council is proposing to make improvements to Club Deluxe Road, south of Hammond, Louisiana.

Location Description:

Amite, La. - Tangipahoa

Activity Progress Narrative:

There were no expenditures this quarter.

Accomplishments Performance Measures

	This Report Period	Cumulative Actual Total / Expected
	Total	Total
# of Linear feet of Public	0	0/7900



	Benefi	Beneficiaries - Area Benefit Census			
	Low	Mod	Total	Low/Mod	
# of Persons	8170	5438	35603	38.22	
LMI%:				41.05	

Activity Locations

No Activity Locations found.

Other Funding Sources Budgeted - Detail

No Other Match Funding Sources Found

Other Funding Sources

No Other Funding Sources Found Total Other Funding Sources



Tangipahoa - Wardline Rd Drainage - 53VPRP2104

Activitiy	Category
-----------	----------

Construction/reconstruction of water/sewer lines or systems

Project Number:

3063-R14 Projected Start Date:

12/15/2014

Benefit Type:

Area Benefit (Census)

National Objective: Low/Mod

Activity Status: Under Way Project Title: State Programs-R14 Projected End Date: 06/30/2020 Completed Activity Actual End Date:

Responsible Organization: Tangipahoa Parish

Overall Jan 1 thru Mar 31, 2020 To Date **Total Projected Budget from All Sources** N/A \$193,537.08 **Total Budget** \$0.00 \$193,537.08 **Total Obligated** \$0.00 \$193,537.08 **Total Funds Drawdown** \$0.00 \$193,537.08 **Program Funds Drawdown** \$0.00 \$193,537.08 **Program Income Drawdown** \$0.00 \$0.00 **Program Income Received** \$0.00 \$0.00 **Total Funds Expended** \$0.00 \$193,537.08 **Tangipahoa** Parish \$0.00 \$193,537.08 Most Impacted and Distressed Expended \$0.00 \$0.00 **Match Contributed** \$0.00 \$0.00

Activity Description:

This activity will mitigate drainage flooding problems while also increasing traffic safety within a .67 mile stretch of Wardline Rd on the west side of I-55 outside the City of Hammond. Partial deobligation of \$267,627 in non-substantial amendment dated 3/19/15.

Location Description:

Wardline Rd area west of I-55 and west of Hammond, LA

Activity Progress Narrative:

No APA necessary. Updated Activity Block Flag; pending resolution by HUD. There were no expenditures this quarter.

Accomplishments Performance Measures

This Report Period
Total

Cumulative Actual Total / Expected Total





# of public facilities	
# of Linear feet of Public	

0

0

0/1 0/5400

Beneficiaries Performance Measures

No Beneficiaries Performance Measures found.

Activity Locations

No Activity Locations found.

Other Funding Sources Budgeted - Detail

No Other Match Funding Sources Found

Other Funding Sources

No Other Funding Sources Found Total Other Funding Sources



Washington - LMI HMA Cost Share - 59VHCS1102

Activitiy Category:	Activity Status:
Rehabilitation/reconstruction of residential structures	Completed
Project Number:	Project Title:
3063-R14	State Programs-R14
Projected Start Date:	Projected End Date:
04/01/2017	02/12/2019
Benefit Type:	Completed Activity Actual End Date:
Direct Benefit (Households)	02/12/2019
National Objective:	Responsible Organization:
Low/Mod	Washington Parish

Overall	Jan 1 thru Mar 31, 2020	To Date
Total Projected Budget from All Sources	N/A	\$103,477.20
Total Budget	\$0.00	\$103,477.20
Total Obligated	\$0.00	\$103,477.20
Total Funds Drawdown	\$0.00	\$103,477.20
Program Funds Drawdown	\$0.00	\$103,477.20
Program Income Drawdown	\$0.00	\$0.00
Program Income Received	\$0.00	\$0.00
Total Funds Expended	\$0.00	\$103,477.20
Washington Parish	\$0.00	\$103,477.20
Most Impacted and Distressed Expended	\$0.00	\$0.00
Match Contributed	\$0.00	\$0.00

Activity Description:

This activity is for cost shares to Washington Parish related to providing hazard mitigation assistance to residences for LMI households.

Location Description:

Throughout Washington Parish, LA

Activity Progress Narrative:

No APA necessary. Activity closeout. There were no expenditures this quarter.

Accomplishments Performance Measures

This Report Period Total Cumulative Actual Total / Expected Total





# of Housing Units	4	4/4
# of Singlefamily Units	4	4/4

	This Report Period		Cumula	Cumulative Actual Total / Expected			
	Low	Mod	Total	Low	Mod	Total	Low/Mod
# of Households	2	2	4	2/2	2/2	4/4	100.00
# Owner Households	2	2	4	2/2	2/2	4/4	100.00

Activity Locations

No Activity Locations found.

Other Funding Sources Budgeted - Detail No Other Match Funding Sources Found

Other Funding Sources

No Other Funding Sources Found Total Other Funding Sources



Grantee Activity Number: Activity Title:

Activitiy Category:

Homeownership Assistance to low- and moderate-income

Project Number:

3063-R14

Projected Start Date:

07/01/2018 Benefit Type:

Direct Benefit (Households)

National Objective:

Low/Mod

Activity Status: Under Way Project Title: State Programs-R14 Projected End Date: 09/30/2020 Completed Activity Actual End Date:

Responsible Organization:

Louisiana Housing Corporation

Overall	Jan 1 thru Mar 31, 2020	To Date
Total Projected Budget from All Sources	N/A	\$248,698.36
Total Budget	\$0.00	\$248,698.36
Total Obligated	\$0.00	\$248,698.36
Total Funds Drawdown	\$0.00	\$248,698.36
Program Funds Drawdown	\$0.00	\$248,698.36
Program Income Drawdown	\$0.00	\$0.00
Program Income Received	\$0.00	\$0.00
Total Funds Expended	\$0.00	\$248,698.36
Louisiana Housing Corporation	\$0.00	\$248,698.36
Most Impacted and Distressed Expended	\$0.00	\$0.00
Match Contributed	\$0.00	\$0.00

Activity Description:

The Soft Second Mortgage Program seeks to provide homeownership assistance to first time homebuyers located in eligible disaster-impacted areas by providing soft second loans and closing cost assistance.

For the purchase of a primary residence CDBG funds will be provided in the form of a soft second loan up to 20% of the purchase price up to, but not exceeding \$30,000 with an additional up to \$5,000 for closing costs. The award may be structured as a loan, soft second fully/partially forgivable loan and/or a grant.

In order to be eligible for the program, applicants must be first time homebuyers and the household income must be at or below 80% of area median income. Applicants must provide a minimum investment of at least 1% of the purchase price or \$1,500, whichever is greater. Borrowers must meet the credit score requirements for the first mortgage loan. Applicants must complete a Homeownership Education class that meets the National Industry standards. Applicants must meet all qualifications for eligibility to receive a 30 year fixed rate FHA/VA, Rural Development or Conventional first mortgage loan product.

Repayment of a portion of the principal amount, up to \$35,000 shall be due if the first Mortgage Loan is paid in full either through sale or refinance within five (5) years from the date of closing the first mortgage as follows: 0-36 Months 100% of the Soft Second Loan 37-48 Months

80% of the Soft Second Loan 49-60 Months



Location Description:

Throughout the parishes affected by Hurricane Isaac -

Allen, Ascension, Assumption, East Baton Rouge, East Feliciana, Iberville, Jefferson, Lafourche, Livingston, Morehouse, Orleans, Plaquemines, Pointe Coupee, St. Bernard, St. Charles, St. Helena, St. James, St. John the Baptist, St. Martin, St. Mary, St. Tammany, Tangipahoa, Terrebonne, Washington, West Baton Rouge and West Feliciana.

Activity Progress Narrative:

No APA necessary. Updated Activity Block Flag; pending resolution by HUD. There were no expenditures this quarter.

Accomplishments Performance Measures

	This Report Period	Cumulative Actual Total / Expected
	Total	Total
# of Housing Units	0	8/23
# of Singlefamily Units	0	8/23

Beneficiaries Performance Measures

		This Report Period		Cumula	Cumulative Actual Total / Expected		
	Low	Mod	Total	Low	Mod	Total	Low/Mod
# of Households	0	0	0	7/13	1/10	8/23	100.00
# Owner Households	0	0	0	7/13	1/10	8/23	100.00

Activity Locations

No Activity Locations found.

Other Funding Sources Budgeted - Detail

No Other Match Funding Sources Found

Other Funding Sources

No Other Funding Sources Found Total Other Funding Sources Amount

Project # / 3063-R14 (Ext) / State Programs-R14 (Ext)

Grantee Activity Number:	53VPRP2104 - Wardline Rd Drain - Tangipahoa (Ext)
Activity Title:	Tangipahoa - Wardline Rd Drain - 53VPRP2104 (Ex

Activitiy Category: Construction/reconstruction of water/sewer lines or systems Project Number: 3063-R14 (Ext) Projected Start Date: 04/01/2019 Benefit Type: Activity Status: Under Way Project Title: State Programs-R14 (Ext) Projected End Date: 09/30/2022 Completed Activity Actual End Date:



Area Benefit (Census)

Responsible Organization:

Tangipahoa Parish

Overall	Jan 1 thru Mar 31, 2020	To Date
Total Projected Budget from All Sources	N/A	\$74,089.92
Total Budget	\$0.00	\$74,089.92
Total Obligated	\$0.00	\$74,089.92
Total Funds Drawdown	\$0.00	\$74,089.92
Program Funds Drawdown	\$0.00	\$74,089.92
Program Income Drawdown	\$0.00	\$0.00
Program Income Received	\$0.00	\$0.00
Total Funds Expended	\$0.00	\$74,089.92
Tangipahoa Parish	\$0.00	\$74,089.92
Most Impacted and Distressed Expended	\$0.00	\$0.00
Match Contributed	\$0.00	\$0.00

Activity Description:

Isaac Extension Activity: This activity will mitigate drainage flooding problems while also increasing traffic safety within a .67 mile stretch of Wardline Rd on the west side of I-55 outside the City of Hammond. Partial deobligation of \$267,627 in non-substantial amendment dated 3/19/15.

Location Description:

Wardline Rd area west of I-55 and west of Hammond, LA

Activity Progress Narrative:

No APA necessary. Updated Activity Block Flag; pending resolution by HUD. There were no expenditures this quarter.

Accomplishments Performance Measures

	This Report Period	Cumulative Actual Total / Expected
	Total	Total
# of public facilities	0	0/1
# of Linear feet of Public	0	0/5400

Beneficiaries Performance Measures

No Beneficiaries Performance Measures found.

Activity Locations

No Activity Locations found.



Other Funding Sources Budgeted - Detail No Other Match Funding Sources Found

Other Funding Sources No Other Funding Sources Found Total Other Funding Sources





Grantee Activity Number:

Activity Title:

59VHCS1102 - LMI HMA Cost Share - Washington (Ext) Washington - LMI HMA Cost Share - 59VHCS1102 (Ext)

Activitiy Category:	Activity Status:
Rehabilitation/reconstruction of residential structures	Completed
Project Number:	Project Title:
3063-R14 (Ext)	State Programs-R14 (Ext)
Projected Start Date:	Projected End Date:
04/01/2019	06/11/2019
Benefit Type:	Completed Activity Actual End Date:
Direct Benefit (Households)	06/11/2019
National Objective:	Responsible Organization:
Low/Mod	Washington Parish

Overall	Jan 1 thru Mar 31, 2020	To Date
Total Projected Budget from All Sources	N/A	\$24,639.06
Total Budget	\$0.00	\$24,639.06
Total Obligated	\$0.00	\$24,639.06
Total Funds Drawdown	\$0.00	\$24,639.06
Program Funds Drawdown	\$0.00	\$24,639.06
Program Income Drawdown	\$0.00	\$0.00
Program Income Received	\$0.00	\$0.00
Total Funds Expended	\$0.00	\$24,639.06
Washington Parish	\$0.00	\$24,639.06
Most Impacted and Distressed Expended	\$0.00	\$0.00
Match Contributed	\$0.00	\$0.00

Activity Description:

Isaac Extension Activity: This activity is for cost shares to Washington Parish related to providing hazard mitigation assistance to residences for LMI households.

Location Description:

Throughout Washington Parish, LA

Activity Progress Narrative:

No APA necessary. Activity closeout. See activity 59VHCS1102 for performance metrics. There were no expenditures this quarter.

Accomplishments Performance Measures

This Report Period Total Cumulative Actual Total / Expected Total



# of Housing Units	0	3/0
# of Singlefamily Units	0	3/0

	This Report Period			Cumula	Cumulative Actual Total / Expected		
	Low	Mod	Total	Low	Mod	Total	Low/Mod
# of Households	0	0	0	1/0	2/0	3/0	100.00
# Owner Households	0	0	0	1/0	2/0	3/0	100.00

Activity Locations

No Activity Locations found.

Other Funding Sources Budgeted - Detail No Other Match Funding Sources Found

Other Funding Sources

No Other Funding Sources Found Total Other Funding Sources



Grantee Activity Number:

Activity Title:

65VHRP1105 - Homeowner Rehab Program 14 (Ext) 65VHRP1105 - Homeowner Rehab Program 14 (Ext)

Activitiy Category:	Activity Status:
Rehabilitation/reconstruction of residential structures	Under Way
Project Number:	Project Title:
3063-R14 (Ext)	State Programs-R14 (Ext)
Projected Start Date:	Projected End Date:
01/01/2017	09/30/2020
Benefit Type: Direct Benefit (Households)	Completed Activity Actual End Date:
National Objective:	Responsible Organization:
Low/Mod	Louisiana Housing Corporation

Overall	Jan 1 thru Mar 31, 2020	To Date
Total Projected Budget from All Sources	N/A	\$0.00
Total Budget	\$0.00	\$0.00
Total Obligated	\$0.00	\$0.00
Total Funds Drawdown	\$0.00	\$0.00
Program Funds Drawdown	\$0.00	\$0.00
Program Income Drawdown	\$0.00	\$0.00
Program Income Received	\$0.00	\$0.00
Total Funds Expended	\$0.00	\$0.00
Louisiana Housing Corporation	\$0.00	\$0.00
Most Impacted and Distressed Expended	\$0.00	\$0.00
Match Contributed	\$0.00	\$0.00

Activity Description:

Isaac Extension Activity: Allocation for the Statewide Homeowner Rehab Program through Grant Agreement #14.

Location Description:

Throughout the parishes affected by Hurricane Isaac

Activity Progress Narrative:

There were no expenditures this quarter.

Accomplishments Performance Measures

	This Report Period	Cumulative Actual Total / Expected
	Total	Total
# of Housing Units	0	0/1



of Singlefamily Units

0

Beneficiaries Performance Measures

	This Report Period		Cumula	Cumulative Actual Total / Expected			
	Low	Mod	Total	Low	Mod	Total	Low/Mod
# of Households	0	0	0	0/1	0/0	0/1	0
# Owner Households	0	0	0	0/1	0/0	0/1	0

Activity Locations

No Activity Locations found.

Other Funding Sources Budgeted - Detail No Other Match Funding Sources Found

Other Funding Sources

No Other Funding Sources Found Total Other Funding Sources Amount



0/1

65VSSD1201 - Isaac Soft Second Mortgage (Ext)

Activity Title:

Isaac Soft Second Mortgage - 65VSSD1201 (Ext)

Activitiy Category:

Homeownership Assistance to low- and moderate-income **Project Number:**

3063-R14 (Ext)

Projected Start Date: 04/01/2019

Benefit Type: Direct Benefit (Households)

National Objective: Low/Mod

Activity Status: Under Way Project Title: State Programs-R14 (Ext) Projected End Date: 09/30/2022 Completed Activity Actual End Date:

Responsible Organization:

Louisiana Housing Corporation

Overall	Jan 1 thru Mar 31, 2020	To Date
Total Projected Budget from All Sources	N/A	\$899,471.27
Total Budget	\$198,285.34	\$899,471.27
Total Obligated	\$198,285.34	\$899,471.27
Total Funds Drawdown	\$194,018.68	\$597,346.13
Program Funds Drawdown	\$194,018.68	\$597,346.13
Program Income Drawdown	\$0.00	\$0.00
Program Income Received	\$0.00	\$0.00
Total Funds Expended	\$194,018.68	\$597,346.13
Louisiana Housing Corporation	\$194,018.68	\$597,346.13
Most Impacted and Distressed Expended	\$0.00	\$0.00
Match Contributed	\$0.00	\$0.00

Activity Description:

Isaac Extension Activity: The Soft Second Mortgage Program seeks to provide homeownership assistance to first time homebuyers located in eligible disaster-impacted areas by providing soft second loans and closing cost assistance.

For the purchase of a primary residence CDBG funds will be provided in the form of a soft second loan up to 20% of the purchase price up to, but not exceeding \$30,000 with an additional up to \$5,000 for closing costs. The award may be structured as a loan, soft second fully/partially forgivable loan and/or a grant.

In order to be eligible for the program, applicants must be first time homebuyers and the household income must be at or below 80% of area median income. Applicants must provide a minimum investment of at least 1% of the purchase price or \$1,500, whichever is greater. Borrowers must meet the credit score requirements for the first mortgage loan. Applicants must complete a Homeownership Education class that meets the National Industry standards. Applicants must meet all qualifications for eligibility to receive a 30 year fixed rate FHA/VA, Rural Development or Conventional first mortgage loan product.

Repayment of a portion of the principal amount, up to \$35,000 shall be due if the first Mortgage Loan is paid in full either through sale or refinance within five (5) years from the date of closing the first mortgage as follows: 0-36 Months



100% of the Soft Second Loan 37-48 Months 80% of the Soft Second Loan 49-60 Months 60% of the Soft Second Loan After 60 Months 0%

Location Description:

Throughout the parishes affected by Hurricane Isaac -

Allen, Ascension, Assumption, East Baton Rouge, East Feliciana, Iberville, Jefferson, Lafourche, Livingston, Morehouse, Orleans, Plaquemines, Pointe Coupee, St. Bernard, St. Charles, St. Helena, St. James, St. John the Baptist, St. Martin, St. Mary, St. Tammany, Tangipahoa, Terrebonne, Washington, West Baton Rouge and West Feliciana.

Activity Progress Narrative:

No APA necessary. Updated Activity Block Flag; pending resolution by HUD. Expenditures this quarter were for administrative costs and assistance in the construction of households.

Accomplishments Performance Measures

	This Report Period	Cumulative Actual Total / Expected
	Total	Total
# of Housing Units	8	22/23
# of Singlefamily Units	8	22/23

Beneficiaries Performance Measures

		This Report Period		Cumula	Cumulative Actual Total / Expected		
	Low	Mod	Total	Low	Mod	Total	Low/Mod
# of Households	3	5	8	9/13	13/10	22/23	100.00
# Owner Households	3	5	8	9/13	13/10	22/23	100.00

Activity Locations

No Activity Locations found.

Other Funding Sources Budgeted - Detail

No Other Match Funding Sources Found

Other Funding Sources

No Other Funding Sources Found Total Other Funding Sources Amount

Project # / 3063-R15 / State Programs-R15

Grantee Activity Number:	29VHCS1103 - LMI HMA Cost Share - Lafourche
Activity Title:	29VHCS1103 - LMI HMA Cost Share - Lafourche

Activitiy Category: Rehabilitation/reconstruction of residential structures Project Number: 3063-R15 Projected Start Date: 01/01/2017 Benefit Type: Activity Status: Under Way Project Title: State Programs-R15 Projected End Date: 09/30/2020 Completed Activity Actual End Date:



Direct Benefit (Households)

National Objective:

Low/Mod

Responsible Organization:

Lafourche Parish Council

Overall	Jan 1 thru Mar 31, 2020	To Date
Total Projected Budget from All Sources	N/A	\$127,352.78
Total Budget	\$0.00	\$127,352.78
Total Obligated	\$0.00	\$127,352.78
Total Funds Drawdown	\$0.00	\$127,352.78
Program Funds Drawdown	\$0.00	\$127,352.78
Program Income Drawdown	\$0.00	\$0.00
Program Income Received	\$0.00	\$0.00
Total Funds Expended	\$0.00	\$97,352.78
Lafourche Parish Council	\$91,749.00	\$97,352.78
Office of Community Development (OCD), Disaster	(\$91,749.00)	\$0.00
Most Impacted and Distressed Expended	\$0.00	\$0.00
Match Contributed	\$0.00	\$0.00

Activity Description:

State run LMI Hazard Mitigation Assistance cost share.

Location Description:

Lafourche Parish

Activity Progress Narrative:

There were no expenditures in this activity this quarter. Correction was made to the Organization in which Total Funds Expended was listed. No APA necessary. Updated Activity Block Flag; pending resolution by HUD.

Accomplishments Performance Measures

	This Report Period	Cumulative Actual Total / Expected
	Total	Total
# of Housing Units	0	3/1
# of Singlefamily Units	0	3/1

Beneficiaries Performance Measures

	This Report Period			Cumula	Cumulative Actual Total / Expected		
	Low	Mod	Total	Low	Mod	Total	Low/Mod
# of Households	0	0	0	2/1	1/0	3/1	100.00
# Owner Households	0	0	0	2/1	1/0	3/1	100.00

Activity Locations

No Activity Locations found.



Other Funding Sources Budgeted - Detail No Other Match Funding Sources Found

Other Funding Sources

No Other Funding Sources Found Total Other Funding Sources

Project # /	3063-R15 (Ext) / Stat	e Programs-R15 (Ext)
Grantee Activity	Number: 29VHC (Ext)	S1103 - LMI HMA Cost Share - Lafourche
Activity Title:	29VHC (Ext)	S1103 - LMI HMA Cost Share - Lafourche
Activitiy Category:		Activity Status:
Rehabilitation/reconstructio	n of residential structures	Under Way
Project Number:		Project Title:
3063-R15 (Ext)		State Programs-R15 (Ext)
Projected Start Date:		Projected End Date:
04/01/2019		09/30/2022
Benefit Type: Direct Benefit (Households))	Completed Activity Actual End Date:
National Objective:		Responsible Organization:
Low/Mod		Lafourche Parish Council

Overall	Jan 1 thru Mar 31, 2020	To Date
Total Projected Budget from All Sources	N/A	\$17,215.05
Total Budget	\$0.00	\$17,215.05
Total Obligated	\$0.00	\$17,215.05
Total Funds Drawdown	\$0.00	\$17,215.05
Program Funds Drawdown	\$0.00	\$17,215.05
Program Income Drawdown	\$0.00	\$0.00
Program Income Received	\$0.00	\$0.00
Total Funds Expended	\$0.00	\$17,215.05
Lafourche Parish Council	\$0.00	\$17,215.05
Most Impacted and Distressed Expended	\$0.00	\$0.00
Match Contributed	\$0.00	\$0.00

Activity Description:

Isaac Extension Activity: State run LMI Hazard Mitigation Assistance cost share



Location Description:

Lafourche Parish

Activity Progress Narrative:

No APA necessary. Updated Activity Block Flag; pending resolution by HUD. There were no expenditures this quarter.

Accomplishments Performance Measures

	This Report Period	Cumulative Actual Total / Expected
	Total	Total
# of Housing Units	0	1/1
# of Singlefamily Units	0	1/1

Beneficiaries Performance Measures

	This Report Period			Cumulative Actual Total / Expected			
	Low	Mod	Total	Low	Mod	Total	Low/Mod
# of Households	0	0	0	1/1	0/0	1/1	100.00
# Owner Households	0	0	0	1/1	0/0	1/1	100.00

Activity Locations

No Activity Locations found.

Other Funding Sources Budgeted - Detail

No Other Match Funding Sources Found

Other Funding Sources No Other Funding Sources Found Total Other Funding Sources



Grantee Activity Number:

Activity Title:

32VHCS1104 - LMI HMA Cost Share - Livingston (Ext) 32VHCS1104 - LMI HMA Cost Share - Livingston (Ext)

Activitiy Category:	Activity Status:
Rehabilitation/reconstruction of residential structures	Under Way
Project Number:	Project Title:
3063-R15 (Ext)	State Programs-R15 (Ext)
Projected Start Date:	Projected End Date:
01/01/2017	09/30/2020
Benefit Type: Direct Benefit (Households)	Completed Activity Actual End Date:
National Objective:	Responsible Organization:
Low/Mod	Livingston Parish Council

Overall	Jan 1 thru Mar 31, 2020	To Date
Total Projected Budget from All Sources	N/A	\$0.00
Total Budget	\$0.00	\$0.00
Total Obligated	\$0.00	\$0.00
Total Funds Drawdown	\$0.00	\$0.00
Program Funds Drawdown	\$0.00	\$0.00
Program Income Drawdown	\$0.00	\$0.00
Program Income Received	\$0.00	\$0.00
Total Funds Expended	\$0.00	\$0.00
Livingston Parish Council	\$0.00	\$0.00
Office of Community Development (OCD), Disaster	\$0.00	\$0.00
Most Impacted and Distressed Expended	\$0.00	\$0.00
Match Contributed	\$0.00	\$0.00

Activity Description:

Isaac Extension Activity: State run Hazard Mitigation Assistance cost share program

Location Description:

Livingston Parish

Activity Progress Narrative:

No APA necessary. Due to Flag review combined with OCD Closeout Status review, found this was a Null Activity with an Action Plan with beneficiaries and performance measures. These were updated to zero. The QPR was updated with comments reflecting this change. Updated Activity Block Flag "These were activities that were never used and all metrics/budgets, etc. have been removed from them."; pending resolution by HUD.



Accomplishments Performance Measures

	This Report Period	Cumulative Actual Total / Expected
	Total	Total
# of Housing Units	0	0/0
# of Singlefamily Units	0	0/0

Beneficiaries Performance Measures

		This Report Period			Cumulative Actual Total / Expected		
	Low	Mod	Total	Low	Mod	Total	Low/Mod
# of Households	0	0	0	0/0	0/0	0/0	0
# Owner Households	0	0	0	0/0	0/0	0/0	0

Activity Locations

No Activity Locations found.

Other Funding Sources Budgeted - Detail

No Other Match Funding Sources Found

Other Funding Sources

No Other Funding Sources Found Total Other Funding Sources



Grantee Activity Number:

Activity Title:

55VHCS1106 - LMI HMA Cost Share - Terrebonne (Ext) 55VHCS1106 - LMI HMA Cost Share - Terrebonne (Ext)

Activitiy Category:	Activity Status:
Rehabilitation/reconstruction of residential structures	Completed
Project Number:	Project Title:
3063-R15 (Ext)	State Programs-R15 (Ext)
Projected Start Date:	Projected End Date:
01/01/2017	07/23/2019
Benefit Type:	Completed Activity Actual End Date:
Direct Benefit (Households)	07/23/2019
National Objective:	Responsible Organization:
Low/Mod	Terrebonne Parish

Overall	Jan 1 thru Mar 31, 2020	To Date
Total Projected Budget from All Sources	N/A	\$135,675.85
Total Budget	\$0.00	\$135,675.85
Total Obligated	\$0.00	\$135,675.85
Total Funds Drawdown	\$0.00	\$135,675.85
Program Funds Drawdown	\$0.00	\$135,675.85
Program Income Drawdown	\$0.00	\$0.00
Program Income Received	\$0.00	\$0.00
Total Funds Expended	\$0.00	\$135,675.85
Office of Community Development (OCD), Disaster	\$0.00	\$0.00
Terrebonne Parish	\$0.00	\$135,675.85
Most Impacted and Distressed Expended	\$0.00	\$0.00
Match Contributed	\$0.00	\$0.00

Activity Description:

Isaac Extension Activity: State run LMI Hazard Mitigation Assistance cost share

Location Description:

Terrebonne Parish

Activity Progress Narrative:

No APA necessary. Activity closeout. See activity 55VHCS1101 for performance metrics. There were no expenditures this quarter.



Accomplishments Performance Measures

	This Report Period	Cumulative Actual Total / Expected		
	Total	Total		
# of Housing Units	0	4/1		
# of Singlefamily Units	0	4/1		

Beneficiaries Performance Measures

		This Report Period		Cumula	Cumulative Actual Total / Expected		
	Low	Mod	Total	Low	Mod	Total	Low/Mod
# of Households	0	0	0	4/1	0/0	4/1	100.00
# Owner Households	0	0	0	4/1	0/0	4/1	100.00

Activity Locations

No Activity Locations found.

Other Funding Sources Budgeted - Detail

No Other Match Funding Sources Found

Other Funding Sources

No Other Funding Sources Found Total Other Funding Sources Amount

Monitoring, Audit, and Technical Assistance

Event Type	This Report Period	To Date
Monitoring, Audits, and Technical Assistance	0	363
Monitoring Visits	0	0
Audit Visits	0	0
Technical Assistance Visits	0	363
Monitoring/Technical Assistance Visits	0	0
Report/Letter Issued	0	0

