Grantee: State of Louisiana

Grant: B-06-DG-22-0001

July 1, 2011 thru September 30, 2011 Performance Report





Grant Number:

B-06-DG-22-0001

Grantee Name: State of Louisiana

Grant Amount: \$6,210,000,000.00

Estimated PI/RL Funds: \$3,123,819.35

Total Budget: \$6,213,123,819.35

Disasters:

Declaration Number

No Disasters Found

Narratives

Disaster Damage:

Hurricanes Katrina and Rita's legacy to coastal Louisiana was an unprecedented wake of death. destruction and devastation. Taken together. 1,464 people lost their lives, more than 200,000 homes and 18,000 businesses were destroyed and billions of dollars in property was impacted. Hurricane Katrina approached New Orleans and the Louisiana-Mississippi state border on August 29, 2005 at a Category 5 level. and the fifth-strongest ever recorded hurricane. Before reaching land it was downgraded to a Category 3, but caused massive destruction and severe damage up to 76 miles east of the storm&rsquos center. Orleans, Plaquemines, and St. Bernard Parishes suffered widespread flooding as a result of storm surge overtopping or breaching area levees. Along the north shore of Lake Pontchartrain, up to six feet of water inundated the cities of Mandeville and Slidell. The City of New Orleans was under a mandatory evacuation for more than a month. Less than a month later on September 24. Hurricane Rita, the second strongest ever to enter the Gulf of Mexico came ashore, also as a Category 3, and flooded the coastal areas of southwestern Louisiana in the area around Lake Charles, impacting nearly a half million households. Hurricane Katrina will most likely be categorized as the third deadliest and the costliest storm in U.S. history. While hurricane Rita exacted a lower death toll, taken together, these storms wrought catastrophic destruction on the Louisiana coastal areas, exacting an enormous toll on the material, financial and emotional resources of hundred&rsquos of thousands of Louisianans. While the impact was wide-spread and indiscriminate of income and social status, the impact of the hurricanes on the poor was particularly devastating, especially in Orleans Parish where the U.S. Census in 2000 reports only a 46.5% homeownership rate (compared to 67.9% in the State), a median household income of \$27,133 (compared to \$32,566 in the State), and a poverty rate of 27.9% (compared to a state rate of 19.6%). In contrast, while Calcasieu, Cameron, Plaquemines and St. Bernard Parishes sustained major damage, they had higher homeownership rates (ranging between 71% and 85%), higher median incomes (ranging between \$34,000 and \$38,000) and lower poverty rates (12% to 18%). The concentration and number or persons in extreme poverty neighborhoods exacerbated the negative impact on the poor principally in New Orleans. According to the Brookings Institution (October 2005), one out of every four neighborhoods in the city of New Orleans was classified as an &ldquoextremepoverty&rdquo neighborhood, with at least 40% of its residents living below the federal poverty threshold. These 47 neighborhoods were home to nearly 100,000 residents and had an average household income which lagged the City&rsquos by over \$17,000. The Congressional Research Service (CRS) calculates that the poverty rate in the flooded and damaged areas in the State of Louisiana was 21.4%, confirming the widespread sentiment that high poverty neighborhoods were disproportionately flooded (CRS, November 4, 2005). The social impacts were also greater for those most vulnerable before the storms. These individuals were less connected to the workforce, had educational disadvantages, were elderly or disabled, or were children. Nearly 90,000 persons aged 65 and older were likely displaced by the storms, many of whom lived alone and had at least one disability. Displaced aged persons also we

Disaster Damage:

re poor (an estimated 15%) and one quarter lacked vehicles. The child poverty rate in the areas affected by the hurricanes was over 30% (CRS, November 4, 2005). The fragility of the most affected populations places a greater burden on the federal, state and local resources available for recovery efforts. The poor standing of the impacted population before the hurricanes severely stretches Louisiana&rsquos state and local resources, making the need for federal assistance even more critical.

Recovery Needs:

The current and projected financial impact on Louisiana from Hurricanes Katrina and Rita has reached into the tens of billions of dollars, according to estimates from a number of groups, think tanks and government agencies. Given the extensiveness of the damage, there is a great deal of uncertainty regarding estimates of the impact on property, on governments and on the economy. The variation in the estimates of different organizations creates a greater challenge for the State in assessing its needs and the resources necessary to address those needs. For example, according to preliminary estimates from the Louisiana Recovery Authority (LRA), the Governor&rsquos State-wide coordinating

Obligation Date: 05/16/2006

Contract End Date:

Grant Status: Active Award Date: 05/09/2006

Review by HUD: Reviewed and Approved

QPR Contact: Laurie Brown



body for all recovery efforts, the 2005 hurricanes had an impact of \$75 - \$100 billion on property and infrastructure and \$15 - \$20 billion in temporary relief services. However, the Federal Emergency Management Agency (FEMA) projects an \$18 - \$25 billion impact on property and infrastructure. For the State&rsquos economy, the LRA states that the storms are expected to inflict from \$50 - \$70 billion in losses to Louisiana&rsquos economy (defined as nominal Gross State Product) and cause \$8 - \$10 billion in lost state and local revenue over the next five years. On the other hand, the Louisiana Legislative Fiscal Office projects a \$40 - \$60 billion impact on the economy and a \$4 - \$8 billion in lost revenues. Even before the hurricanes, the State was in a precarious situation, with many unmet needs in the areas of infrastructure, education, economic investment, health care and social services. The impact of the storms on the executive budget and on state revenues makes it even more difficult to deal with the critical needs caused by the hurricanes without substantial assistance from the federal government. According to FEMA, the total number of applicants for FEMA assistance related to hurricanes Katrina and Rita was 1.89 million as of January 10, 2006. These applicants have received individual level assistance such as clothing, food, and temporary housing as described below. Additional resources are needed for the estimated 900 families or 2,700 people that have exhausted the subsidized hotel room assistance as of February 7, 2006.

Public Comment:

| Overall | This Report Period | To Date |
|---|--------------------|----------------------|
| Total Projected Budget from All Sources | N/A | \$8,088,218,502.00 |
| Total Budget | \$0.00 | \$6,206,808,765.66 |
| Total Obligated | \$48,245,875.38 | \$6,129,986,800.09 |
| Total Funds Drawdown | \$87,969,518.64 | \$5,338,666,775.24 |
| Program Funds Drawdown | \$87,969,518.64 | \$5,332,920,272.02 |
| Program Income Drawdown | \$0.00 | \$5,746,503.22 |
| Program Income Received | \$55,565.37 | \$3,084,192.30 |
| Total Funds Expended | \$91,084,386.27 | \$5,339,175,903.29 |
| Match Contributed | \$0.00 | (\$1,425,000,000.00) |

Progress Toward Required Numeric Targets

| Requirement | Required | To Date |
|--|--------------------|----------------------|
| Overall Benefit Percentage (Projected) | | 53.59% |
| Overall Benefit Percentage (Actual) | | 54.12% |
| Minimum Non-Federal Match | \$0.00 | (\$1,425,000,000.00) |
| Limit on Public Services | \$931,968,572.90 | \$84,722,775.35 |
| Limit on Admin/Planning | \$1,242,624,763.87 | \$114,958,649.01 |
| Limit on State Admin | \$310,656,190.97 | \$83,334,995.20 |

Progress Toward Activity Type Targets

Progress Toward National Objective Targets

Overall Progress Narrative:

Activity update for the 3rd quarter of 2011.





Project Summary

| Project #, Project Title | This Report Period | To Da | ate |
|--|---------------------------|---------------------------|---------------------------|
| | Program Funds Drawdown | Project Funds Budgeted | Program Funds Drawdown |
| 0003, Housing for Renters | \$4,121,410.87 | \$261,300,000.00 | \$241,267,132.00 |
| 0004, First Time Homebuyers | \$331,758.11 | \$40,000,000.00 | \$31,304,482.75 |
| 0005, Soft Seconds | \$0.00 | \$75,000,000.00 | \$0.00 |
| 0007, Restoration HomelessSupport | \$849,025.47 | \$25,900,000.00 | \$14,133,350.51 |
| 0009, Other Housing Activities | \$0.00 | \$36,940,000.00 | \$21,739,385.84 |
| 0010, Environmental Clearance | \$0.00 | \$5,283,475.00 | \$5,244,266.81 |
| 0021, Infrastructure - Long Term Community Recovery | \$54,855,207.23 | \$621,393,334.00 | \$231,024,413.33 |
| 0022, Infrastructure - Local Government | \$14,113,571.81 | \$129,290,731.00 | \$68,959,580.19 |
| 0023, Privately Owned Utilities | \$0.00 | \$200,000,000.00 | \$200,000,000.00 |
| 0024, Infrastructure - Primary and Secondary Education | \$1,825,799.53 | \$247,500,000.00 | \$117,123,261.21 |
| 0025, Infrastructure - Fisheries Assistance | \$2,408,270.00 | \$28,750,000.00 | \$7,207,265.76 |
| 0030, Economic Development | \$2,887,039.64 | \$322,555,663.00 | \$275,068,538.40 |
| 0031, Economic Development Revolving Loan Fund | \$0.00 | \$0.00 | \$0.00 |
| 0040, Public Services | \$2,645,174.52 | \$46,750,000.00 | \$18,781,871.13 |
| 0065, Homeowner Programs | \$0.00 | \$4,020,577,179.00 | \$4,019,532,779.68 |
| 0091, Planning | \$36,566.96 | \$15,500,000.00 | \$13,352,296.55 |
| 0092, Technical Assistance | \$22,910.99 | \$1,420,000.00 | \$429,902.50 |
| 0099, Administrative Costs | \$3,872,783.51 | \$131,837,000.00 | \$67,751,745.36 |
| BCKT, Bucket Project | \$0.00 | \$0.00 | \$0.00 |



Activities

Grantee Activity Number: Admin (SAAD) **Activity Title:** Admin (SAAD)

Activitiy Category: Administration **Project Number:** 0099 **Projected Start Date:** 05/09/2006 **Benefit Type:** ()

National Objective: N/A

Overall

Jul 1 thru Sep 30, 2011 **Total Projected Budget from All Sources** N/A \$131,837,000.00 **Total Budget** \$0.00 \$131,837,000.00 \$131,837,000.00 **Total Obligated** \$44,442,790.03 **Total Funds Drawdown** \$3,872,783.51 \$67,751,745.36 **Program Funds Drawdown** \$3,872,783.51 \$67,751,745.36 **Program Income Drawdown** \$0.00 \$0.00 **Program Income Received** \$0.00 \$0.00 \$4,124,883.01 **Total Funds Expended** \$67,765,978.01 ACL Services LTD ACL Software \$0.00 \$4,389.00 Allfax Specialties Inc. \$0.00 \$472.76 \$0.00 \$645.00 American Planning Association **Applied Language Solutions** \$0.00 Associated Time Instruments Co. \$0.00 AT&T Computer Sciences Corporation \$420.53 AT&T Mobility II LLC DBA AT&T Mobility \$8,658.47 Beau Box Property Management LLC \$0.00 **Bellsouth Communication Systems LLC** \$0.00 Brian K. Sennett Jr. \$0.00 Business Cards Tommorow "BCT" \$0.00 Capital City Press The Advocate \$358.35 Central Parking System of Louisiana Inc. \$0.00 CGI Technologies and Solutions \$409,494.02 Chevron USA \$590.80 Civigenics Inc. DBA Secon \$84.00 Clerk U.S. District Court Eastern District of Louisiana \$0.00 Com-Net Services Inc. \$0.00

Activity Status: Under Way **Project Title:** Administrative Costs **Projected End Date:** 05/09/2016 **Completed Activity Actual End Date:**

Responsible Organization: Office of Community Development (OCD), Disaster

To Date

| \$325.84 |
|------------------------------|
| \$64.00 |
| \$10,034.38 |
| \$79,835.08 |
| \$275.00 |
| \$1,056.05 |
| \$180.00 |
| \$28.00 |
| \$3,030.88 |
| \$3,079.51 |
| \$409,494.02 |
| \$8,332.85 |
| \$1,092.00 |
| \$22.50 |
| \$72,000.52 |
| |
| |
| Community Development Cyster |



| Commercial Design Interiors LLC | \$0.00 | \$43,500.00 |
|--|--------------|----------------|
| Contract Furniture Group LLC | \$0.00 | \$1,106.43 |
| Council of State Community Development Agencies | \$1,200.00 | \$19,423.57 |
| Covalent Logic, LLC | \$0.00 | \$1,050.00 |
| Crockett's Security Guard Service, Inc. | \$150.12 | \$263.57 |
| Dell Marketing LP State & Local Governments | \$0.00 | \$29,606.63 |
| EAN Holdings, LLC DBA Enterprise Rent A Car | \$2.04 | \$1,124.74 |
| East Skelly LLC | \$0.00 | \$81,383.77 |
| Education Research & Information Services Inc. | \$0.00 | \$2,000.00 |
| Enterprise Holdings Inc. EAN Services, LLC | \$344.05 | \$344.05 |
| Environmental Systems Research Institute Inc. | \$0.00 | \$27,811.36 |
| Exxon Mobil Corp. | \$195.71 | \$3,344.04 |
| Federal Express Corp. | \$1,440.51 | \$24,229.77 |
| FGS Building Venture LLC | \$0.00 | \$0.00 |
| Frost-Barber Inc. | \$0.00 | \$11,185.00 |
| FuelTrac Inc. | \$36.28 | \$36.28 |
| Gannett River States Pub. Corp. DBA The Times, DBA Daily | \$0.00 | \$2,587.33 |
| Gannett River States Publishing Co. DBA Gannett | \$0.00 | \$548.00 |
| Global Data Systems Inc. | \$0.00 | \$1,111.30 |
| Gordon, Arata, Mccollam, Duplantis & Eagan, LLP | \$23,492.21 | \$190,176.85 |
| Gregory C. Rigamer & Assoc. Inc. | \$0.00 | \$30,240.00 |
| Hazel R. Bowser | \$0.00 | \$210.00 |
| Housing & Development Services, Inc. | \$0.00 | \$229,554.97 |
| Hunt, Guillot, & Associates, LLC | \$0.00 | \$1,732,706.14 |
| International Consulting Acquisition Co/STA Consulting | \$384,615.00 | \$450,105.00 |
| International Right of Way Association | \$0.00 | \$1,510.00 |
| Konica Minolta Business Solutions USA Inc. | \$1,281.13 | \$1,488.53 |
| KPMG LLP | \$7,767.00 | \$2,188,754.60 |
| LA Electric Co. | \$0.00 | \$8,184.75 |
| Lamar Construction & Development LLC | \$0.00 | \$5,200.00 |
| Laporte, Sehrt, Romig, & Hand, APAC | \$0.00 | \$25,000.00 |
| Louisiana Attorney Disciplinary Board | \$587.50 | \$1,292.50 |
| Louisiana Department of Culture, Recreation and Tourism | \$0.00 | \$61,030.20 |
| Louisiana Municipal Association | \$0.00 | \$570.35 |
| Louisiana Office of Telecommunications Management | \$240,582.25 | \$288,176.50 |
| Louisiana Solutions, LLC | \$203,761.26 | \$1,978,496.62 |
| Louisiana State Bar Association | \$500.00 | \$1,100.00 |
| Louisiana Workforce Commission | \$494.00 | \$18,142.18 |
| Mac Paper Converters Inc. | \$193.05 | \$193.05 |
| Michael Business Machines Corp. | \$0.00 | \$290.00 |
| | | |



| | National Center for Housing Management | \$0.00 | \$1,950.00 |
|----|---|------------------|-----------------|
| | National Council for Community Development | \$0.00 | \$1,560.00 |
| | O'neill J. Vappie III | \$0.00 | \$2,010.00 |
| | Office Facilities Corporation Division of Administration Office | \$15,607.48 | \$40,868.72 |
| | Office of Community Development (OCD), Disaster Recover | ry\$1,873,909.84 | \$47,476,189.72 |
| | Office of Computing Services | (\$26.25) | \$338,524.11 |
| | Police Jury Association of Louisiana | \$0.00 | \$283.33 |
| | Postlethwaite & Netterville | \$0.00 | \$63,660.00 |
| | Quadel Consulting Corp. | \$0.00 | \$504,810.71 |
| | Reznick Group P. C. | \$359,404.50 | \$6,771,325.00 |
| | Safeguard Business Systems | \$0.00 | \$98.13 |
| | Salvaggio & Teal LTD Salvaggio, Teal & Associates | \$0.00 | \$1,777,917.50 |
| | Sharp Electronics Corp. Government Sales | (\$54.00) | \$37,089.37 |
| | Shaw Environmental & Infrastructure Inc. (HMGP) | \$552,709.75 | \$2,220,781.37 |
| | Shearman Company, LLC DBA American Press | \$0.00 | \$499.00 |
| | SHI International Inc. | \$386.00 | \$8,150.42 |
| | Signature Destination Management, LLC | \$120.00 | \$120.00 |
| | Standard Parking Corporation Heal Garage | \$621.98 | \$1,434.62 |
| | Steffes, Vingiello & McKenzie | \$0.00 | \$3,553.71 |
| | Technical Assistance Collaborative Inc. (DRU) | \$0.00 | \$66,234.63 |
| | Tele-Communication Inc. | \$0.00 | \$410.46 |
| | Tembua, Inc. | \$429.24 | \$2,232.07 |
| | The Hon Company C/O Frost-Barber Inc. | \$0.00 | \$11,280.49 |
| | The Houma Courier Newspaper Corp. | \$49.50 | \$679.58 |
| | The Risk Management Association | \$0.00 | \$312.00 |
| | The St. Tammany Farmer | \$0.00 | \$257.25 |
| | The Times-Picayune, LLC | \$44.33 | \$2,478.04 |
| | Tone Commander Systems Inc. | \$0.00 | \$783.82 |
| | Troy Gibson | \$0.00 | \$1,650.00 |
| | U.S. Courts AO-Pacer Service Center | \$0.00 | \$32.24 |
| | Unisource Worldwide, Inc. | \$0.00 | \$12,294.66 |
| | Valassis Direct Mail Inc. One Targeting Centre | \$10,250.00 | \$10,250.00 |
| | Verizon Wireless Services LLC | \$32.62 | \$32.62 |
| | Voyager Fleet Systems Inc. | \$0.00 | \$1,979.01 |
| | West Publishing Group | \$2,691.44 | \$23,615.83 |
| | Westaff (USA) Inc. | \$0.00 | \$6,482.48 |
| | Western Economic Services LLC | \$21,541.30 | \$307,559.98 |
| | Xerox Corp. | \$917.00 | \$9,017.18 |
| | Zinsel Glass and Mirror LLC DBA Capital Glass and Mirror, | \$0.00 | \$134.49 |
| Ма | atch Contributed | \$0.00 | \$0.00 |
| | | | |



Activity Description:

Supports the administrative work conducted to implement disaster recovery projects funded with these resources. This includes technical assistance as well as general administrative costs.

Location Description:

Office of Community Development (OCD)

Activity Progress Narrative:

The Disaster Recovery Unit (DRU) of the Office of Community Development (OCD), Division of Administration (DOA), was created in the aftermath of the 2005 hurricanes Katrina and Rita. The DRU administers the CDBG Disaster Recovery funds approved by Congress on December 23, 2005; June 30, 2007; and January 15, 2008. Personnel were hired from around the United States, as well as within Louisiana, with experience in all aspects of CDBG programs. Managers and staff were retained in the areas of homeownership housing; multifamily, rental, and supportive housing; infrastructure; economic development; policy and reporting; legal; finance and auditing.

Experienced employees of the OCD-CDBG Program provide training as needed to newly hired. In addition, the OCD continues to supply CDBG training in partnership with the Council of State Community Development Agencies. The DOA&rsquos resources are available to augment the DRU with expertise in budgeting, accounting, contract review, and legal matters. The DRU is in close contact with the Louisiana Legislative Auditors, although the last contract (Agreed Upon Procedures) the DRU had with the Legislative Auditor Recovery Assistance Services (RAS) expired June 30, 2010. This contract was for RAS to review contractor invoices. RAS elected not to extend the services. The Division of Administration is currently conducting internal audits of the OCD/DRU.

At the close of this quarter, the OCD-DRU had 8 student workers, 103 full-time, 3 part-time, and 12 temporary employees. The DRU received approval in May, 2010, to raise the total number of staff to 89. This does not include the 30 approved LRA positions. The administrative budget is used to fund salaries and related benefits, travel expenses, operating supplies and services, professional services, and inter-agency transfers. As the OCD-DRU further develops and implements program monitoring plans this quarter, travel expenses remain steady. The state follows the State Procurement Code. All sub-recipients are required to follow Title 24 Part 84 and Part 85. Monitoring plans are still being developed for the new disaster recovery activities funded under this program.

Laurie Brown Data Manager

Accomplishments Performance Measures

No Accomplishments Performance Measures found.

Beneficiaries Performance Measures

No Beneficiaries Performance Measures found.

Activity Locations

No Activity Locations found.

Other Funding Sources Budgeted - Detail

No Other Match Funding Sources Found

Other Funding Sources

No Other Funding Sources Found Total Other Funding Sources



Admin Technical Assistance - (SATA) Admin Technical Assistance - (SATA)

| Activitiy Category: | Activity Status: |
|-----------------------|---|
| Administration | Under Way |
| Project Number: | Project Title: |
| 0092 | Technical Assistance |
| Projected Start Date: | Projected End Date: |
| 05/30/2006 | 05/30/2045 |
| Benefit Type: | Completed Activity Actual End Date: |
| () | |
| National Objective: | Responsible Organization: |
| N/A | Office of Community Development (OCD), Disaster |

Office of Community Development (OCD), Disaster

| Overall | Jul 1 thru Sep 30, 2011 | To Date |
|--|-------------------------|----------------|
| Total Projected Budget from All Sources | N/A | \$1,420,000.00 |
| Total Budget | \$0.00 | \$1,420,000.00 |
| Total Obligated | \$0.00 | \$921,493.93 |
| Total Funds Drawdown | \$22,910.99 | \$429,902.50 |
| Program Funds Drawdown | \$22,910.99 | \$429,902.50 |
| Program Income Drawdown | \$0.00 | \$0.00 |
| Program Income Received | \$0.00 | \$0.00 |
| Total Funds Expended | \$22,910.99 | \$451,396.43 |
| AT&T Computer Sciences Corporation | \$0.00 | \$11.22 |
| Louisiana Services Network Data Consortium | \$8,325.80 | \$252,911.07 |
| Office of Community Development (OCD), Disaster Reco | overy\$0.00 | \$42,987.86 |
| Southeast Louisiana Flood Protection Authority East | \$14,585.19 | \$155,486.28 |
| Match Contributed | \$0.00 | \$0.00 |

Activity Description:

Provides funding for technical assistance to the Office of Community Development for the administration of the disaster recover program.

Location Description:

State technical assistance.

Activity Progress Narrative:

From July through September of 2011, the focus of the LSNDC has been to train and equip the regional administrators for utilization of the merged MIS, and the upgraded versions of ServicePoint, and ART (Reporting Tools). The website is under development for standardized reporting and &ldquodata warehousing&rdquo and the statewide Human Services Resource Database &ldquoCommunityPoint.&rdquo There have been resource de-duplication processes directed by LSNDC for data quality, but performed by the 2-1-1 providers around the state, where the data entries are made for an excess number of 10,000 human service in Louisiana. LSNDC has received its first report request for a customized Annual Progress Report for five Shelter Plus Care providers that transcend the formerly segregation of regional databases. Since standardized reporting will be the typical data accessible upon the website for the HMIS utilization, developing these &ldquocanned&rdquo reports is the next level of service for the statewide administrators for easier access with only varying parameters of data elements including period and programs. Additional training at the Vendor level has been identified in consult with the OCD/DRU, and conversations with LSNDC and the proposed provider for such have occurred. A proposal for shadow training, and train the



trainer models at different levels of skill sets, as well as data entry access and utilization is being developed.

Nicole Sweazy Social Services Manager 225-219-9600

Accomplishments Performance Measures

No Accomplishments Performance Measures found.

Beneficiaries Performance Measures

No Beneficiaries Performance Measures found.

Activity Locations

No Activity Locations found.

Other Funding Sources Budgeted - Detail

No Other Match Funding Sources Found

Other Funding Sources

No Other Funding Sources Found Total Other Funding Sources



Bldg Code - LMI (HBCE) Bldg Code - LMI (HBCE)

| Activitiy Category: | Activity Status: | |
|---|---------------------------------------|----------------|
| Code enforcement | Under Way | |
| Project Number: | Project Title: | |
| 0009 | Other Housing Activities | |
| Projected Start Date: | Projected End Date: | |
| 01/01/2007 | 03/31/2012 | |
| Benefit Type: Area() | Completed Activity Actual End Date: | |
| National Objective: | Responsible Organization: | |
| Low/Mod | Louisiana Department of Public Safety | |
| Overall | Jul 1 thru Sep 30, 2011 | To Date |
| Total Projected Budget from All Sources | N/A | \$6,462,757.74 |
| Total Budget | \$0.00 | \$6,462,757.74 |
| Total Obligated | (\$469,168.85) | \$6,303,588.89 |
| Total Funds Drawdown | \$0.00 | \$6,303,588.89 |
| Program Funds Drawdown | \$0.00 | \$6,303,588.89 |
| Program Income Drawdown | \$0.00 | \$0.00 |
| Program Income Received | \$0.00 | \$0.00 |

Total Funds Expended

Match Contributed

Activity Description:

Without special assistance being provided to local governments, it is expected that a major impediment to housing development will be the lack of building, electrical and plumbing inspectors and permit processing staff. In addition, architects and builders will need inspectors and plan reviewers to help communities adapt to the new State Uniform Construction Code and to interpret the latest available advisory base flood elevations. Therefore, the State has budgeted \$13,090,000 for the hiring and training of such staff for local government over a number of years, based on the numbers of damaged/destroyed units in each parish. It is expected that this amount will fund at least 70 field inspectors and plan reviewers, as well as a limited number of support staff. The State will also support the expansion of code enforcement capacity by sponsoring additional training opportunities for inspectors, engineers and architects. While building code enforcement by local authorities will be supported by permitting and inspection fees in the long run, this initial CDBG funding is necessary to immediately expand enforcement capacity to expedite the construction of safer and stronger homes where the storm impact was most concentrated. Until the activity is started, the exact number of buildings and housing units that are brought up to code is unknown.

\$0.00

\$0.00

Location Description:

Orleans Parish.

Activity Progress Narrative:

Accomplishments Performance Measures

This Report Period

Cumulative Actual Total / Expected Total

\$6,303,588.89

\$0.00



| # of Plans Reviewed | 0 | 2110/1405 |
|-----------------------------|---|------------|
| # of Building Inspections | 0 | 13016/7946 |
| # of Electrical Inspections | 0 | 13248/9812 |
| # of People Trained | 0 | 38/0 |

| | This Report Period | Cumulative Actual Total / Expected |
|--------------------|--------------------|------------------------------------|
| | Total | Total |
| # of Housing Units | 0 | 0/0 |

Beneficiaries Performance Measures

No Beneficiaries Performance Measures found.

Activity Locations

No Activity Locations found.

Other Funding Sources Budgeted - Detail

No Other Match Funding Sources Found

Other Funding Sources

No Other Funding Sources Found Total Other Funding Sources



Bridge Loan - (EBLP) Bridge Loan - (EBLP)

Activitiy Category:

Econ. development or recovery activity that creates/retains jobs

Project Number:

0030

Projected Start Date:

09/15/2006

Benefit Type: Area ()

National Objective: Urgent Need

Activity Status: Under Way Project Title: Economic Development Projected End Date: 12/31/2012 Completed Activity Actual End Date:

Responsible Organization:

LPFA LA Hurricane Small Bus

| Overall | Jul 1 thru Sep 30, 2011 | To Date |
|--|-------------------------|----------------|
| Total Projected Budget from All Sources | N/A | \$6,563,641.00 |
| Total Budget | \$0.00 | \$6,563,641.00 |
| Total Obligated | (\$163,183.04) | \$6,563,641.00 |
| Total Funds Drawdown | \$0.00 | \$6,107,397.98 |
| Program Funds Drawdown | \$0.00 | \$6,107,397.98 |
| Program Income Drawdown | \$0.00 | \$0.00 |
| Program Income Received | (\$92,767.40) | \$2,810,643.69 |
| Total Funds Expended | \$0.00 | \$6,107,397.98 |
| LPFA LA Hurricane Small Bus | \$0.00 | \$6,107,397.98 |
| Office of Community Development (OCD), Disaste | r Recovery\$0.00 | \$0.00 |
| Match Contributed | \$0.00 | \$0.00 |

Activity Description:

This program provided temporary six-month working capital loan guarantees to owners of small businesses with less than 100 employees. There were three different releases of bridge loan funds. Each release varied slightly in how it was administered. The first bridge loan program was for \$10 million, the second totaled \$30 million and the last installment totaled \$55 million. The Bridge Loan program had no leverage requirement; therefore, information on the amount of private funds generated by the businesses is unavailable. The number of businesses reported could include businesses that have more than one bridge loan.

Location Description:

In Hurricanes Katrina and Rita affected parishes.

Activity Progress Narrative:

Funds de-obligated to the budgeted amount of the activity this quarter. As of September 30, 2011, the State of Louisiana has paid out \$4,961,227.31 in defaulted bridge loans. The state has collected back \$2,700,230.36. The amount collected back is 54.4% of the amount paid out. Harlan Smith Economic Development Specialist 225-219-9600



Accomplishments Performance Measures

| | This Report Period | Cumulative Actual Total / Expected |
|-----------------|--------------------|------------------------------------|
| | Total | Total |
| # of Businesses | 0 | 866/547 |

Beneficiaries Performance Measures

No Beneficiaries Performance Measures found.

Activity Locations

No Activity Locations found.

Other Funding Sources Budgeted - Detail

No Other Match Funding Sources Found

Other Funding Sources

No Other Funding Sources Found Total Other Funding Sources





Capacity Grant - LMI (HCAP) Capacity Grant - LMI (HCAP)

| Activitiy Category: | Activity Status: | |
|--|--------------------------------------|--|
| Public services | Under Way | |
| Project Number: | Project Title: | |
| 0009 | Other Housing Activities | |
| Projected Start Date: | Projected End Date: | |
| 12/13/2006 | 05/11/2013 | |
| Benefit Type: Direct (HouseHold) | Completed Activity Actual End Date: | |
| National Objective: | Responsible Organization: | : |
| Low/Mod | ACORN Housing Corp. | |
| Overall | Jul 1 thru Sep 30, 2011 | To Date |
| Total Projected Budget from All Sources | N/A | \$1,552,500.00 |
| Total Budget | \$0.00 | \$1,552,500.00 |
| Total Obligated | \$0.00 | \$1,552,500.00 |
| | | |
| Total Funds Drawdown | \$0.00 | \$1,207,750.17 |
| Total Funds Drawdown Program Funds Drawdown | \$0.00 \$0.00 | \$1,207,750.17 \$1,207,750.17 |
| | • | |
| Program Funds Drawdown | \$0.00 | \$1,207,750.17 |
| Program Funds Drawdown Program Income Drawdown | \$0.00 \$0.00 | \$1,207,750.17 \$0.00 |
| Program Funds Drawdown Program Income Drawdown Program Income Received | \$0.00 \$0.00 \$0.00 | \$1,207,750.17 \$0.00 \$0.00 |
| Program Funds Drawdown Program Income Drawdown Program Income Received Total Funds Expended | \$0.00 \$0.00 \$0.00 \$0.00 | \$1,207,750.17 \$0.00 \$0.00 \$1,381,980.11 |

Match Contributed

Activity Description:

The State developed a program to strengthen community-based nonprofits and/or faith-based institutions already providing housing recovery services through the investment of \$2,070,000 of CDBG funds in their activities. The funds will be used to provide housing counseling and outreach to homeowners accessing assistance under the Road Home homeowner assistance program, as well as those homeowners who have not yet completed a Road Home application. This CDBG funded activity will also be utilized for limited legal services to assist mostly low-income clients seeking assistance from the Road Home homeowner assistance program. Services to be provided shall be on a state-wide as-needed basis. Outreach and Housing Counseling assistance may be provided on a limited basis to displaced homeowners living out &ndashof &ndashstate. A single non-profit organization will be selected through an RFP process to provide coordination and administrative oversight in the delivery of the legal services through that organization as well as through other qualified non-profit organizations. The successful proposer may either subcontract services through other non-profit organizations to be approved by the State or the proposer may be a consortium of non-profits with a single designated principal organization for contracting and management purposes. For the housing counseling services, the mechanism for making these services available will be through the use of a prime contractor that would be responsible for identifying and assembling a geographically diverse group of nonprofit partners who collectively could provide these services. The selected contractor would be required to provide the variety of assistance that is needed for the preparation of a Road Home application. This includes transportation needs for displaced homeowners in the rural area parishes of the state so that homeowners with transportation challenges can attend required entrance and closing interviews at the Homeowner Assistance Center. In addition, support and application assistance to individuals in the form of language translation for individuals that have language barriers as is many times the case with applicants who are native Spanish, Vietnamese and French language users. Literacy support for individuals with low literacy levels that will experience challenges in understanding program requirements and associated paperwork is necessary. Support for persons with physical disabilities that may hinder them from completing the application process must be provided. Lastly, general support and guidance to the elderly in completing their application is essential for them to achieve maximum benefit under the program. The assistance provided under this section may also include helping clients gather all supporting documents required to complete an application from any relevant source agencies. Provision of document fee support is an allowable expense up to a certain

\$0.00

\$0.00



limit. The performance measures on which we would like to report are as follows: # of Households Assisted (Face to Face Counseling) - LMI expected - 1,815 # of Households Assisted (Call Center) - LMI expected - 619

Location Description:

Disaster affected parishes

Activity Progress Narrative:

Closeout and final payment were delayed due to SLLS billing and invoicing issues. A third party forensic account was hired by OCD-DRU to reconcile SLLS invoicing and billing issue. Additionally, the third party was also hired to recommend a final payment amount based on its independent review. Based on the recommendations of the third party review, OCD-DRU issued a final payment request and recommendation letter to SLLS on April 30, 2010. Consequently, SLLS disputed the final payment received by OCD-DRU and issued a public records request to review all communications and records pertaining to the OCD-DRU final payment received from SLLS by the Project Manager since the public records request. To date this activity has not been officially closed out. There are no new updates to report since the May, 2010 public records request. All matters pertaining to the SLLS contract have been turned over to the OCD-DRU Executive Counsel.

Accomplishments Performance Measures

No Accomplishments Performance Measures found.

Beneficiaries Performance Measures

| | This Report Period | | Cumulative Actual Total / Expect | | pected | | |
|-----------------|--------------------|-----|----------------------------------|-----|--------|------------|------|
| | Low | Mod | Total | Low | Mod | Total Low/ | Mod% |
| # of Households | 0 | 0 | 0 | 0/0 | 0/0 | 0/0 | 0 |

Activity Locations

No Activity Locations found.

Other Funding Sources Budgeted - Detail

No Other Match Funding Sources Found

Other Funding Sources

No Other Funding Sources Found Total Other Funding Sources



Capacity Grant - UN (HCAP) Capacity Grant - UN (HCAP)

| A stiniting Osta name | A attack of a track | |
|--|---|--|
| Activitiy Category: | Activity Status: | |
| Public services | Under Way | |
| Project Number: | Project Title: | |
| 0009 | Other Housing Activities | |
| Projected Start Date: | Projected End Date: | |
| 12/13/2006 | 05/11/2013 | |
| Benefit Type: Direct (Person) | Completed Activity Actual | End Date: |
| National Objective: | Responsible Organization: | |
| Urgent Need | ACORN Housing Corp. | |
| | | |
| Overall | Jul 1 thru Sep 30, 2011 | To Date |
| Overall Total Projected Budget from All Sources | Jul 1 thru Sep 30, 2011 N/A | To Date \$517,500.00 |
| | | |
| Total Projected Budget from All Sources | N/A | \$517,500.00 |
| Total Projected Budget from All Sources Total Budget | N/A \$0.00 | \$517,500.00 \$517,500.00 |
| Total Projected Budget from All Sources Total Budget Total Obligated | N/A \$0.00 \$0.00 | \$517,500.00 \$517,500.00 \$517,500.00 |
| Total Projected Budget from All Sources Total Budget Total Obligated Total Funds Drawdown | N/A \$0.00 \$0.00 \$0.00 | \$517,500.00 \$517,500.00 \$517,500.00 \$344,340.03 |
| Total Projected Budget from All Sources Total Budget Total Obligated Total Funds Drawdown Program Funds Drawdown | N/A \$0.00 \$0.00 \$0.00 \$0.00 | \$517,500.00 \$517,500.00 \$517,500.00 \$344,340.03 \$344,340.03 |
| Total Projected Budget from All Sources Total Budget Total Obligated Total Funds Drawdown Program Funds Drawdown Program Income Drawdown | N/A \$0.00 \$0.00 \$0.00 \$0.00 \$0.00 | \$517,500.00 \$517,500.00 \$517,500.00 \$344,340.03 \$344,340.03 \$0.00 |
| Total Projected Budget from All Sources Total Budget Total Obligated Total Funds Drawdown Program Funds Drawdown Program Income Drawdown Program Income Received | N/A \$0.00 \$0.00 \$0.00 \$0.00 \$0.00 \$0.00 | \$517,500.00 \$517,500.00 \$517,500.00 \$344,340.03 \$344,340.03 \$0.00 \$0.00 |

Activity Description:

The State developed a program to strengthen community-based nonprofits and/or faith-based institutions already providing housing recovery services through the investment of \$2,070,000 of CDBG funds in their activities. The funds will be used to provide housing counseling and outreach to homeowners accessing assistance under the Road Home homeowner assistance program, as well as those homeowners who have not yet completed a Road Home application. This CDBG funded activity will also be utilized for limited legal services to assist mostly low-income clients seeking assistance from the Road Home homeowner assistance program. Services to be provided shall be on a state-wide as-needed basis. Outreach and Housing Counseling assistance may be provided on a limited basis to displaced homeowners living out &ndashof &ndashstate. A single non-profit organization will be selected through an RFP process to provide coordination and administrative oversight in the delivery of the legal services through that organization as well as through other gualified non-profit organizations. The successful proposer may either subcontract services through other non-profit organizations to be approved by the State or the proposer may be a consortium of non-profits with a single designated principal organization for contracting and management purposes. For the housing counseling services, the mechanism for making these services available will be through the use of a prime contractor that would be responsible for identifying and assembling a geographically diverse group of nonprofit partners who collectively could provide these services. The selected contractor would be required to provide the variety of assistance that is needed for the preparation of a Road Home application. This includes transportation needs for displaced homeowners in the rural area parishes of the state so that homeowners with transportation challenges can attend required entrance and closing interviews at the Homeowner Assistance Center. In addition, support and application assistance to individuals in the form of language translation for individuals that have language barriers as is many times the case with applicants who are native Spanish, Vietnamese and French language users. Literacy support for individuals with low literacy levels that will experience challenges in understanding program requirements and associated paperwork is necessary. Support for persons with physical disabilities that may hinder them from completing the application process must be provided. Lastly, general support and guidance to the elderly in completing their application is essential for them to achieve maximum benefit under the program. The assistance provided under this section may also include helping clients gather all supporting documents required to complete an application from any relevant source agencies. Provision of document fee support is an allowable expense up to a certain limit. The performance measures on which we would like to report are as follows: # of Households Assisted (Face to Face Counseling) - Urgent Need expected - 605; # of Households Assisted (Call Center) - Urgent Need expected - 206



Location Description:

See Capacity Grant - LMI (HCAP) Location Description.

Activity Progress Narrative:

See Activity Narrative for Capacity Grant - LMI (HCAP).

Accomplishments Performance Measures

No Accomplishments Performance Measures found.

Beneficiaries Performance Measures

No Beneficiaries Performance Measures found.

Activity Locations

No Activity Locations found.

Other Funding Sources Budgeted - Detail

No Other Match Funding Sources Found

Other Funding Sources No Other Funding Sources Found Total Other Funding Sources





Economic Development RLF Economic Development RLF

Activitiy Category:

Econ. development or recovery activity that creates/retains jobs **Project Number:**

0031

Projected Start Date:

01/01/1999

Benefit Type: Area ()

National Objective: Urgent Need

Activity Status: Planned Project Title: Economic Development Revolving Loan Fund Projected End Date: 01/01/1999 Completed Activity Actual End Date:

Responsible Organization:

Office of Community Development (OCD), Disaster

| Overall Total Projected Budget from All Sources | Jul 1 thru Sep 30, 2011 N/A | To Date \$187,959.82 |
|---|--------------------------------|--------------------------------|
| Total Budget | \$0.00 | \$187,959.82 |
| Total Obligated | \$0.00 | \$0.00 |
| Total Funds Drawdown | \$0.00 | \$0.00 |
| Program Funds Drawdown | \$0.00 | \$0.00 |
| Program Income Drawdown | \$0.00 | \$0.00 |
| Program Income Received | \$148,332.77 | \$148,332.77 |
| Total Funds Expended | \$0.00 | \$0.00 |
| Match Contributed | \$0.00 | \$0.00 |

Activity Description:

Location Description:

Activity Progress Narrative:

Accomplishments Performance Measures

No Accomplishments Performance Measures found.

Beneficiaries Performance Measures

No Beneficiaries Performance Measures found.



Other Funding Sources Budgeted - Detail

No Other Match Funding Sources Found

Other Funding Sources

No Other Funding Sources Found Total Other Funding Sources



Enhancement (EDUC) **Enhancement (EDUC)**

Activity Status:

Economic Development

Projected End Date:

Responsible Organization:

Louisiana Board of Regents

Completed Activity Actual End Date:

Under Way **Project Title:**

06/30/2012

Activitiy Category:

Econ. development or recovery activity that creates/retains jobs

Project Number:

0030

Projected Start Date:

01/03/2007

Benefit Type: Area ()

National Objective:

Urgent Need

| Overall |
|---------|
| ••••• |

| Overall | Jul 1 thru Sep 30, 2011 | To Date |
|---|-------------------------|-----------------|
| Total Projected Budget from All Sources | N/A | \$28,500,000.00 |
| Total Budget | \$0.00 | \$28,500,000.00 |
| Total Obligated | \$0.00 | \$28,500,000.00 |
| Total Funds Drawdown | \$1,462,427.89 | \$25,440,182.73 |
| Program Funds Drawdown | \$1,462,427.89 | \$25,440,182.73 |
| Program Income Drawdown | \$0.00 | \$0.00 |
| Program Income Received | \$0.00 | \$0.00 |
| Total Funds Expended | \$1,462,427.89 | \$26,836,722.34 |
| Louisiana Board of Regents | \$1,462,427.89 | \$26,836,722.34 |
| Match Contributed | \$0.00 | \$0.00 |

Activity Description:

HUD approved the release of funds for the Research Commercialization and Educational Enhancement Program; outlined in OCD's Action Plan One, Amendment 5; on January 3, 2007, to provide funding to retain and rebuild the research and educational capacity of the affected areas by developing a strategic plan and a pilot program based on the strategic plan. Eligible applicants would be limited to institutions of higher education in southeastern Louisiana. Action Plan One Amendment 5 declares eligible applicants are limited to institutions of higher education in the southeastern Louisiana: Baptist Theological Seminary, Delgado Community College, Dillard University, LSU Agricultural Center (hurricane-impacted facilities), LSU Health Sciences Center-New Orleans, Louisiana Universities Marine Consortium, Loyola University New Orleans, McNeese State University, Nunez Community College, Our Lady of Holy Cross College, Southern University-New Orleans, Sowela Technical Community College, Tulane Health Sciences Center, Tulane University, University of New Orleans, and Xavier University of Louisiana.

Location Description:

Disaster affected parishes.

Activity Progress Narrative:

The Board of Regents (BoR) IAT Amendment #2 was submitted to OCD/DRU for approval on August 2, 2011. The new agreement reflects an extension through 6/30/2012 with an additional \$144,576 in the administration budget for a total administrative budget of \$894,576 and a total program award of \$28,500,000. It has not been returned to BoR for signature to date. Also during the reporting period there were two subrecipient amendments executed: LSU Agriculture Center&rsquos RC/EEP (01) was given a three month extension and will terminate 10/31/2011. The extension was granted due to the closure of the Coastal Area Research Station in Port Sulphur on June 30, 2011 due to higher education budget cuts which required the project to relocate all research matter and equipment to Baton Rouge to the Burden Research Center on Essen Lane. The second to receive an approved amended agreement was Tulane University&rsquos RC/EEP (04) which subcontracted with



Nunez Community College and Xavier University.

The following RC/EEP project agreements terminated on July 31, 2011:

&bull LSU Health Sciences Center &ndash RC/EEP 02

>&bull McNeese State University &ndash RC/EEP 03

>&bull Tulane Health Sciences Center &ndash RC/EEP 05 >&bull Tulane Health Sciences Center &ndash RC/EEP 06

>&bull Xavier University &ndash RC/EEP 07

>&bull Loyola University &ndash RC/EEP 07

>&bull Loyola University &ndash RC/EEP 10

>&bull Dillard University &ndash RC/EEP 11

>&bull Xavier University &ndash RC/EEP 12

The RC/EEP LOGAN Progress Reports were received by 9/15/2011 and reviewed for the all Board of Regents Subrecipients. A Close-out LOGAN Report is due October 31, 2011 for nine (9) subrecipients in the event adjustments should be made. The Final Invoices were submitted on October 15 with the Close-Out Invoices due 10/31/2011. It is anticipated that the nine projects&rsquo completed Close-out Packets will be in to the Board of Regents by 11/30/2011.

The RC/EEP Manager conducted inventory reviews with the following subcontractors (of the following subrecipients):

>&bull Tulane HSC, New Orleans BioInnovation Center [LSU HSC (02)]

>&bull University of New Orleans, Xavier University [Tulane HSC (05)]

>&bull LSU HSC [Tulane HSC (06)]

>&bull Dillard University, Delgado Community College, University of New Orleans [Loyola (10)]

>&bull Delgado Community College [Dillard University (11) &ndash Inventory review also completed]

>&bull University of New Orleans [Xavier University (12) &ndash Inventory review also completed]

For the third quarter of 2011; 847 articles had been published in or under consideration by peer-reviewed publications; 107145 students recruited or retained in academic positions; 189 faculty recruited or retained in academic/research positions; 2 companies started as a result of activities; and 618 (cumulative) technology transfers, disclosures, patents, licenses were applied for or received.

Tina Powell

>Compliance Specialist

>(225) 219-9600

Accomplishments Performance Measures

| | This Report Period | Cumulative Actual Total / Expected |
|----------------------------------|--------------------|---|
| | Total | Total |
| # of buildings (non-residential) | 0 | 0/0 |
| # of Businesses | 2 | 47/0 |

Beneficiaries Performance Measures

| | This | Report Period | | Cumulative | e Actual Total / I | Expected | |
|------------------------------|------|---------------|-------|------------|--------------------|----------|----------|
| | Low | Mod | Total | Low | Mod | Total | Low/Mod% |
| # of Permanent Jobs Created | 0 | 0 | 186 | 0/0 | 0/0 | 110052/0 | 0.00 |
| # of Permanent Jobs Retained | 0 | 0 | 189 | 0/0 | 0/0 | 2925/0 | 0.00 |

Activity Locations

No Activity Locations found.

Other Funding Sources Budgeted - Detail

No Other Match Funding Sources Found



Other Funding Sources

No Other Funding Sources Found Total Other Funding Sources



EPRO1001 - The Healing Center The Healing Center (EPRO)

Activitiy Category:

Econ. development or recovery activity that creates/retains

Project Number:

0030

Projected Start Date:

05/26/2010

Benefit Type: Area ()

National Objective: Slums and Blight

| | Activity Status: |
|------|-------------------------------------|
| jobs | Under Way |
| | Project Title: |
| | Economic Development |
| | Projected End Date: |
| | 05/01/2018 |
| | Completed Activity Actual End Date: |
| | Responsible Organization: |
| | |

Leverage Lender, LLC

| Overall | Jul 1 thru Sep 30, 2011 | To Date |
|---|-------------------------|----------------|
| Total Projected Budget from All Sources | N/A | \$3,500,000.00 |
| Total Budget | \$0.00 | \$3,500,000.00 |
| Total Obligated | \$0.00 | \$3,500,000.00 |
| Total Funds Drawdown | \$0.00 | \$3,500,000.00 |
| Program Funds Drawdown | \$0.00 | \$689,356.31 |
| Program Income Drawdown | \$0.00 | \$2,810,643.69 |
| Program Income Received | \$0.00 | \$0.00 |
| Total Funds Expended | \$2,830,203.69 | \$3,500,000.00 |
| City of New Orleans - K/R | \$0.00 | \$0.00 |
| Leverage Lender, LLC | \$2,830,203.69 | \$3,500,000.00 |
| Match Contributed | \$0.00 | \$0.00 |

Activity Description:

This project aims to:

1. Kick start the Revitilization of the Rampart/St. Claude Corridor, attracting locals, residents of the region and tourists to the downtown corridor along the Mississippi River - Total 5 year implact \$70mm to \$125mm and expand local tax base by \$61mm to \$110mm - Henry and Associates Feasibility and Economic Analysis. 60 to 1 return on every Federal Dollar invested. 2. Incubating approximately 40 start up businesses, including 20 arts and crafts kiosks, 10 Complimentary and Alternative Healing Offices, Food Corp, Woman's Center, Spiritual Center, Community Theater, Community Assembly Space, Woodshed Music Room, Organic Restaurant, Coffee Bar, Juice Bar, Street University, Yoga Studios, Environmental Office, 5 Retail Stores, Hydroponic Garden, Child Care, Woman's Infants and Children Facility, and Police Substation. Thses uses were responsive to the results from 250 households surveyed in the surrounding neighborhoods and the Center is now preleaseed. 3. Create 200 permanent jobs and 50 construction jobs for the \$10mm facililty.

4. Diversify New Orleans Economy and promote Entrepreneurship by building on one of the fastest growing industries in the world, Complimentary and Alternative Healing Products and Services.

5. Eliminate blight by restoring the largest privately owned historic building along the corridor.

6. The first phase was to rause \$300,000 in donations to renovate the first floor of the former Universal Furniture Building and to relocate thereto the New Orleans Fifth District Police Station from the temporary trailer facilities which they occupied since Katrina. The 2nd phase provided facilities for 56 local artists to exhibit as part of Prospect 1.

Location Description:

Corner of St. Claude and St. Roch in the Upper Ninth Ward of New Orleans, Louisiana.

Activity Progress Narrative:



Funds were expended in previous quarters, but not noted until this quarter. Laurie Brown Data Manager

Accomplishments Performance Measures

| | This Report Period | Cumulative Actual Total / Expected |
|----------------------------------|--------------------|------------------------------------|
| | Total | Total |
| # of buildings (non-residential) | 0 | 2/1 |
| # of Businesses | 0 | 21/1 |

Beneficiaries Performance Measures

No Beneficiaries Performance Measures found.

Activity Locations

No Activity Locations found.

Other Funding Sources Budgeted - Detail

No Other Match Funding Sources Found

Other Funding Sources No Other Funding Sources Found Total Other Funding Sources



Activitiy Category:

Rehabilitation/reconstruction of other non-residential structures

Project Number:

0030

Projected Start Date:

06/30/2010

Benefit Type: Area ()

National Objective: Slums and Blight

Activity Status: Planned Project Title: Economic Development Projected End Date: 06/30/2017

Completed Activity Actual End Date:

Responsible Organization:

St. Thomas Community Health Center, Inc.

| Overall | Jul 1 thru Sep 30, 2011 | To Date |
|--|-------------------------|----------------|
| Total Projected Budget from All Sources | N/A | \$2,000,000.00 |
| Total Budget | \$0.00 | \$2,000,000.00 |
| Total Obligated | \$0.00 | \$2,000,000.00 |
| Total Funds Drawdown | \$1,132,459.00 | \$1,132,459.00 |
| Program Funds Drawdown | \$1,132,459.00 | \$1,132,459.00 |
| Program Income Drawdown | \$0.00 | \$0.00 |
| Program Income Received | \$0.00 | \$0.00 |
| Total Funds Expended | \$1,132,459.00 | \$1,132,459.00 |
| St. Thomas Community Health Center, Inc. | \$1,132,459.00 | \$1,132,459.00 |
| Match Contributed | \$0.00 | \$0.00 |

Activity Description:

St. Thomas Community Health Center ("St. Thomas CHC") is a New Orleans based comprehensive non-profit health care provider, designated as a U.S. Public Health Service ("PHS") section 330-funded Federally Qualified Health Center ("FQHC") with the single mission of serving low-income, uninsured and underinsured target population of Orleans Parish. Approximately 75% of St. Thomas CHC patients are uninsured. St, Thomas CHC currently operated two clincal sites located in the Lower Garden District Neighborhood of New Orleans. All three sites are located in census tract number 22071008200, a highly distressed low-income community census tract as defined by the U.S. Census Bureau. St. Thomas CHC proposes to expand and dramatically improve its vital health care service capacity through a capital building project acquisition, historic restoration and renovation to include 10,212 additional square feet located at 1936-1938 Magazine Street ("Magazine St. Project"). one-half block from its existing clinic location.

Location Description:

2 locations in the Lower Garden District Neighborhood of New Orleans, Louisiana.

Activity Progress Narrative:

Renovations to existing structure at 1936 Magazine St, New Orleans, LA. Project designed to expand capacity of existing Community Health Center, and is committed to hiring low to mid-income employees within the next three years. Construction is 90% complete. Anticipated final construction competed no later than 11/15/2011.

Accomplishments Performance Measures

This Report Period

Total

Cumulative Actual Total / Expected Total



| # of buildings (non-residential) | 1 | 1/1 |
|----------------------------------|---|-----|
| # of Non-business Organizations | 1 | 1/1 |

Beneficiaries Performance Measures No Beneficiaries Performance Measures found.

Activity Locations

No Activity Locations found.

Other Funding Sources Budgeted - Detail No Other Match Funding Sources Found

| Other Funding Sources | Amount |
|-----------------------------------|----------------|
| Community Development Block Grant | \$850,000.00 |
| LIHTC (GO Zone) | \$1,200,000.00 |
| Private Funds | \$2,504,398.00 |
| Total Other Funding Sources | \$0.00 |



| Activitiy Category: | Activity Status: | |
|---|---------------------------------|----------------|
| Homeownership Assistance (with waiver only) | Under Way | |
| Project Number: | Project Title: | |
| 0004 | First Time Homebuyers | |
| Projected Start Date: | Projected End Date: | |
| 12/01/2008 | 03/31/2012 | |
| Benefit Type: Direct(HouseHold) | Completed Activity Actual | End Date: |
| National Objective: | Responsible Organization: | |
| Urgent Need | Finance Authority of New Orlean | าร |
| Overall | Jul 1 thru Sep 30, 2011 | To Date |
| Total Projected Budget from All Sources | N/A | \$2,053,688.63 |
| Total Budget | \$0.00 | \$2,053,688.63 |
| Total Obligated | \$0.00 | \$2,053,688.63 |
| Total Funds Drawdown | \$0.00 | \$251,951.95 |
| Program Funds Drawdown | \$0.00 | \$251,951.95 |
| Program Income Drawdown | \$0.00 | \$0.00 |
| Program Income Received | \$0.00 | \$0.00 |
| Total Funds Expended | \$0.00 | \$251,951.95 |
| | | |
| - | | |

Match Contributed

Activity Description: HUD approved the release of funds for the First Time Homebuyer Pilot Program; outlined in Action Plan One, Amendment 4; on December 12, 2006 to assist low to middle income borrowers in the acquisition of single family, owner occupied property in the 13 Katrina and Rita affected parishes. The FANO (Finance Authority of New Orleans) has been contracted to administer the funds for Orleans Parish. Their program offers up to \$65,000,000 on a soft second mortgage to a low to middle income borrower for the acquisition of a single family, owner occupied property in one of the City's designated disaster zones. The LHFA (Louisiana Housing Finance Agency) is contracted to administer the remaining eleven parishes and their use of the funds

is in an interest rate buy down and is also used in conjunction with Mortgage Revenue Bonds (MRB).

\$0.00

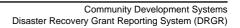
Location Description:

Orleans Parish

Activity Progress Narrative:

Accomplishments Performance Measures

| | This Report Period | Cumulative Actual Total / Expected |
|--------------------|--------------------|------------------------------------|
| | Total | Total |
| # of Housing Units | 0 | 0/0 |



\$0.00



Beneficiaries Performance Measures

| | This Report Period | | Cumulative | Actual Total / Ex | xpected | | |
|-----------------|--------------------|-----|------------|-------------------|---------|-------------|------|
| | Low | Mod | Total | Low | Mod | Total Low/I | Mod% |
| # of Households | 0 | 0 | 0 | 0/0 | 0/0 | 0/0 | 0 |

Activity Locations

No Activity Locations found.

Other Funding Sources Budgeted - Detail

No Other Match Funding Sources Found

Other Funding Sources

No Other Funding Sources Found Total Other Funding Sources



HFHP - FANO - LMI HFHP - FANO - LMI

Activitiy Category:

Homeownership Assistance to low- and moderate-income

Project Number:

0004

Projected Start Date:

03/01/2008

Benefit Type: Direct (HouseHold)

National Objective:

Low/Mod

Activity Status: Under Way Project Title: First Time Homebuyers Projected End Date: 03/31/2012 Completed Activity Actual End Date:

Responsible Organization:

Finance Authority of New Orleans

| Overall | Jul 1 thru Sep 30, 2011 | To Date |
|---|-------------------------|-----------------|
| Total Projected Budget from All Sources | N/A | \$17,217,905.57 |
| Total Budget | \$0.00 | \$17,217,905.57 |
| Total Obligated | \$0.00 | \$17,217,905.57 |
| Total Funds Drawdown | \$0.00 | \$16,202,535.09 |
| Program Funds Drawdown | \$0.00 | \$16,202,535.09 |
| Program Income Drawdown | \$0.00 | \$0.00 |
| Program Income Received | \$0.00 | \$0.00 |
| Total Funds Expended | \$0.00 | \$16,202,535.09 |
| Match Contributed | \$0.00 | \$0.00 |

Activity Description:

HUD approved the release of funds for the First Time Homebuyer Pilot Program; outlined in Action Plan One, Amendment 4; on December 12, 2006 to assist low to middle income borrowers in the acquisition of single family, owner occupied property in the 13 Katrina and Rita affected parishes. The FANO (Finance Authority of New Orleans) has been contracted to administer the funds for both Orleans and St. Bernard Parishes. Their program offers up to \$65,000,000 on a soft second mortgage to a low to middle income borrower for the acquisition of a single family, owner occupied property in one of the City&rsquos designated disaster zones. The LHFA (Louisiana Housing Finance Agency) is contracted to administer the remaining eleven parishes and their use of the funds is in an interest rate buy down and is also used in conjunction with Mortgage Revenue Bonds (MRB).

Location Description:

Orleans Parish

Activity Progress Narrative:

Accomplishments Performance Measures

| | This Report Period | Cumulative Actual Total / Expected |
|-------------------------|--------------------|------------------------------------|
| | Total | Total |
| # of Housing Units | 0 | 236/186 |
| # of Singlefamily Units | 0 | 0/0 |
| | | |



Beneficiaries Performance Measures

| | This Report Period | | Cumula | Cumulative Actual Total / Expected | | | |
|--------------------|--------------------|-----|--------|---|---------|---------|----------|
| | Low | Mod | Total | Low | Mod | Total L | .ow/Mod% |
| # of Households | 0 | 0 | 0 | 0/0 | 236/186 | 236/186 | 100.00 |
| # Owner Households | 0 | 0 | 0 | 0/0 | 236/186 | 236/186 | 100.00 |

Activity Locations

No Activity Locations found.

Other Funding Sources Budgeted - Detail

No Other Match Funding Sources Found

Other Funding Sources

No Other Funding Sources Found Total Other Funding Sources



Grantee Activity Number:

HFHP - Housing Authority of Jefferson Parish -

HFHP - Housing Authority of Jefferson Parish

LMI

Activity Title:

Activitiy Category:

Homeownership Assistance to low- and moderate-income

Project Number:

0004

Projected Start Date:

08/01/2010

Benefit Type: Direct (HouseHold)

National Objective:

Low/Mod

C

| Activ | ity Status: | | |
|---------|--------------|------------|-----------|
| Under | Way | | |
| Proje | ct Title: | | |
| First 7 | ime Homebu | yers | |
| Proje | cted End Da | ate: | |
| 07/30 | /2013 | | |
| Com | oleted Activ | ity Actual | End Date: |
| - | | - | |

Responsible Organization:

Housing Authority of Jefferson Parish

| Overall | Jul 1 thru Sep 30, 2011 | To Date |
|---|-------------------------|----------------|
| Total Projected Budget from All Sources | N/A | \$1,360,000.00 |
| Total Budget | \$0.00 | \$1,360,000.00 |
| Total Obligated | \$0.00 | \$680,000.00 |
| Total Funds Drawdown | \$111,433.31 | \$111,433.31 |
| Program Funds Drawdown | \$111,433.31 | \$111,433.31 |
| Program Income Drawdown | \$0.00 | \$0.00 |
| Program Income Received | \$0.00 | \$0.00 |
| Total Funds Expended | \$111,433.31 | \$111,433.31 |
| Housing Authority of Jefferson Parish | \$111,433.31 | \$111,433.31 |
| Match Contributed | \$0.00 | \$0.00 |

Activity Description:

HUD approved the release of funds for the First Time Homebuyer Pilot Program; outlined in Action Plan One, Amendment 4; on December 12, 2006 to assist low to middle income borrowers in the acquisition of single family, owner occupied property in the 13 Katrina and Rita affected parishes. The FANO (Finance Authority of New Orleans) has been contracted to administer the funds for both Orleans and St. Bernard Parishes. Their program offers up to \$65,000,000 on a soft second mortgage to a low to middle income borrower for the acquisition of a single family, owner occupied property in one of the City&rsquos designated disaster zones. The LHFA (Louisiana Housing Finance Agency) is contracted to administer the remaining eleven parishes and their use of the funds is in an interest rate buy down and is also used in conjunction with Mortgage Revenue Bonds (MRB).

Location Description:

Jefferson Parish

Activity Progress Narrative:

Two closing for the 3rd quarter and both are low AMI. Danny Dragg

Accomplishments Performance Measures

This Report Period Total

Cumulative Actual Total / Expected Total



| # of Housing Units | 2 | 2/25 |
|-------------------------|---|------|
| # of Singlefamily Units | 2 | 2/25 |

Beneficiaries Performance Measures

| | Thi | This Report Period | | Cumulative Actual Total / Expected | | | |
|--------------------|-----|--------------------|-------|------------------------------------|------|-----------|--------|
| | Low | Mod | Total | Low | Mod | Total Lov | w/Mod% |
| # of Households | 2 | 0 | 2 | 2/0 | 0/25 | 2/25 | 100.00 |
| # Owner Households | 2 | 0 | 2 | 2/0 | 0/25 | 2/25 | 100.00 |

Activity Locations

| Address | City | County | State | Zip | Status / Accept |
|-------------------|----------|------------------|-----------|-------|-------------------|
| 317 Councel Drive | Avondale | Jefferson Parish | Louisiana | 70094 | Not Validated / N |
| 184 Rosedale Ave. | Avondale | Jefferson Parish | Louisiana | 70094 | Not Validated / N |

Other Funding Sources Budgeted - Detail

No Other Match Funding Sources Found

Other Funding Sources

No Other Funding Sources Found Total Other Funding Sources



HFHP - LHFA - LMI HFHP - LHFA - LMI

Activitiy Category:

Homeownership Assistance to low- and moderate-income

Project Number:

0004

Projected Start Date: 09/02/2008

Benefit Type: Direct (HouseHold)

National Objective: Low/Mod

Activity Status: Under Way Project Title: First Time Homebuyers Projected End Date: 08/31/2012 Completed Activity Actual End Date:

Responsible Organization:

Louisiana Housing Finance Agency

| Overall | Jul 1 thru Sep 30, 2011 | To Date |
|---|-------------------------|----------------|
| Total Projected Budget from All Sources | N/A | \$5,120,000.00 |
| Total Budget | \$0.00 | \$5,120,000.00 |
| Total Obligated | \$0.00 | \$5,120,000.00 |
| Total Funds Drawdown | \$220,324.80 | \$4,177,270.01 |
| Program Funds Drawdown | \$220,324.80 | \$4,177,270.01 |
| Program Income Drawdown | \$0.00 | \$0.00 |
| Program Income Received | \$0.00 | \$0.00 |
| Total Funds Expended | \$179,710.49 | \$4,172,955.70 |
| Louisiana Housing Finance Agency | \$179,710.49 | \$4,172,955.70 |
| Match Contributed | \$0.00 | \$0.00 |

Activity Description:

Location Description:

Activity Progress Narrative:

Two loans closed this quarter.

Accomplishments Performance Measures

| | This Report Period | Cumulative Actual Total / Expected |
|-------------------------|--------------------|---|
| | Total | Total |
| # of Housing Units | 2 | 35/51 |
| # of Singlefamily Units | 2 | 35/51 |

Beneficiaries Performance Measures

| | This Report Period | | | Cumulative Actua | al Total / Expect | ed |
|-----|--------------------|-----|-------|------------------|-------------------|----------------|
| Low | v | Mod | Total | Low | Mod | Total Low/Mod% |
| | | | | | | |



| # of Households | 1 | 1 | 2 | 2/0 | 35/51 | 37/51 | 100.00 |
|--------------------|---|---|---|-----|-------|-------|--------|
| # Owner Households | 1 | 1 | 2 | 2/0 | 35/51 | 37/51 | 100.00 |

Activity Locations

| Address | City | County | State | Zip | Status / Accept |
|-----------------------|------------|------------------|-----------|-------|-------------------|
| 705 East First Street | New Iberia | Iberia Parish | Louisiana | 70560 | Not Validated / N |
| 3701 Glenoak Drive | Harvey | Jefferson Parish | Louisiana | 70058 | Not Validated / N |

Other Funding Sources Budgeted - Detail

No Other Match Funding Sources Found

Other Funding Sources

No Other Funding Sources Found Total Other Funding Sources



HFHP - LHFA - UN HFHP - LHFA - UN

Activitiy Category:

Homeownership Assistance to low- and moderate-income

Project Number:

0004

Projected Start Date:

09/02/2008

Benefit Type: Direct (HouseHold)

National Objective:

Urgent Need

Activity Status: Under Way Project Title: First Time Homebuyers Projected End Date: 08/31/2012

Completed Activity Actual End Date:

Responsible Organization:

Louisiana Housing Finance Agency

| Overall | Jul 1 thru Sep 30, 2011 | To Date |
|---|-------------------------|----------------|
| Total Projected Budget from All Sources | N/A | \$1,030,978.13 |
| Total Budget | \$0.00 | \$1,030,978.13 |
| Total Obligated | \$0.00 | \$1,030,978.13 |
| Total Funds Drawdown | \$0.00 | \$937,516.11 |
| Program Funds Drawdown | \$0.00 | \$937,516.11 |
| Program Income Drawdown | \$0.00 | \$0.00 |
| Program Income Received | \$0.00 | \$0.00 |
| Total Funds Expended | \$89,769.50 | \$1,027,285.61 |
| Louisiana Housing Finance Agency | \$89,769.50 | \$1,027,285.61 |
| Match Contributed | \$0.00 | \$0.00 |

Activity Description:

HUD approved the release of funds for the First Time Homebuyer Pilot Program; outlined in Action Plan One, Amendment 4; on December 12, 2006 to assist low to middle income borrowers in the acquisition of single family, owner occupied property in the 13 Katrina and Rita affected parishes. The FANO (Finance Authority of New Orleans) has been contracted to administer the funds for both Orleans and St. Bernard Parishes. Their program offers up to \$65,000,000 on a soft second mortgage to a low to middle income borrower for the acquisition of a single family, owner occupied property in one of the City&rsquos designated disaster zones. The LHFA (Louisiana Housing Finance Agency) is contracted to administer the remaining eleven parishes and their use of the funds is in an interest rate buy down and is also used in conjunction with Mortgage Revenue Bonds (MRB).

Location Description:

Multi Parish

Activity Progress Narrative:

One loan closed.

Accomplishments Performance Measures

| | This Report Period | Cumulative Actual Total / Expected |
|-------------------------|--------------------|---|
| | Total | Total |
| # of Housing Units | 1 | 37/49 |
| # of Singlefamily Units | 1 | 37/49 |
| | | |



Beneficiaries Performance Measures

| | This Report Period | | | Cumulative Actual Total / Expected | | | |
|--------------------|--------------------|-----|-------|---|------|----------------|------|
| | Low | Mod | Total | Low | Mod | Total Low/Mod% | |
| # of Households | 0 | 0 | 1 | 0/0 | 0/49 | 38/49 | 0.00 |
| # Owner Households | 0 | 0 | 1 | 0/0 | 0/49 | 38/49 | 0.00 |

Activity Locations

| Address | City | County | State | Zip | Status / Accept |
|--------------------------------|-----------|--------------------|-----------|-------|-------------------|
| 404 Creekside Court | Covington | St. Tammany Parish | Louisiana | 70435 | Not Validated / N |
| | | | | | |
| Other Funding Sources Budgeted | - Detail | | | | |

No Other Match Funding Sources Found

Other Funding Sources

No Other Funding Sources Found Total Other Funding Sources



HMLS - Esplanade HMLS - Esplanade

Activitiy Category:

Affordable Rental Housing (KRW and Ike Grants Only)

Project Number:

0007

Projected Start Date:

01/01/1999

Benefit Type: Direct (HouseHold)

National Objective: Low/Mod

Activity Status: Planned Project Title: Restoration HomelessSupport Projected End Date: 01/01/1999 Completed Activity Actual End Date:

Responsible Organization:

Gulf Coast Housing Partnership - Esplanade, LLC

| Overall | Jul 1 thru Sep 30, 2011 | To Date |
|---|-------------------------|----------------|
| Total Projected Budget from All Sources | N/A | \$1,573,508.64 |
| Total Budget | \$0.00 | \$1,573,508.64 |
| Total Obligated | \$1,573,508.64 | \$1,573,508.64 |
| Total Funds Drawdown | \$0.00 | \$0.00 |
| Program Funds Drawdown | \$0.00 | \$0.00 |
| Program Income Drawdown | \$0.00 | \$0.00 |
| Program Income Received | \$0.00 | \$0.00 |
| Total Funds Expended | \$0.00 | \$0.00 |
| | | |
| Match Contributed | \$0.00 | \$0.00 |

Activity Description:

Location Description:

Activity Progress Narrative:

Accomplishments Performance Measures

No Accomplishments Performance Measures found.

Beneficiaries Performance Measures

No Beneficiaries Performance Measures found.



Other Funding Sources Budgeted - Detail

No Other Match Funding Sources Found

Other Funding Sources

No Other Funding Sources Found Total Other Funding Sources



HMLS - Homelessness - S8HA HMLS - Homelessness - Permanent Supportive Housing

| Activitiy Category: | Activity Status: | | | |
|---|-----------------------------|----------------|--|--|
| Public services | Under Way | | | |
| Project Number: | Project Title: | | | |
| 0007 | Restoration HomelessSupport | | | |
| Projected Start Date: | Projected End Date: | | | |
| 03/01/2011 | 04/30/2012 | | | |
| Benefit Type: Direct (HouseHold) | Completed Activity Actual | End Date: | | |
| National Objective: | Responsible Organization: | | | |
| Low/Mod | Quadel Consulting Corp. | | | |
| Overall | Jul 1 thru Sep 30, 2011 | To Date | | |
| Total Projected Budget from All Sources | N/A | \$1,048,761.24 | | |
| Total Budget | \$0.00 | \$1,048,761.24 | | |
| Total Obligated | \$0.00 | \$1,048,761.24 | | |
| Total Funds Drawdown | \$431,813.69 | \$938,408.61 | | |
| Program Funds Drawdown | \$431,813.69 | \$938,408.61 | | |
| Program Income Drawdown | \$0.00 | \$0.00 | | |
| Program Income Received | \$0.00 | \$0.00 | | |
| Total Funds Expended | \$431,813.69 | \$938,408.61 | | |
| Quadel Consulting Corp. | \$431,813.69 | \$938,408.61 | | |
| Match Contributed | \$0.00 | \$0.00 | | |

Activity Description:

Funding will be used to support the planning and development of permanent supportive housing units for the project based voucher program.

Location Description:

Gulf Opportunity Zone.

Activity Progress Narrative:

3,944 units of service were provided to households at or below 80% AMI with a severe disability of a long term duration that requires supportive housing services in order to maintain living independtly in their community. Of the 3,944, 3,657 units of service were provided to households at or below 30% AMI.

Accomplishments Performance Measures

No Accomplishments Performance Measures found.



Beneficiaries Performance Measures

| | This Report Period | | | Cumulative Actual Total / Expected | | | |
|-----------------|--------------------|-----|-------|---|------|-----------|--------|
| | Low | Mod | Total | Low | Mod | Total Lo | w/Mod% |
| # of Households | 3934 | 10 | 3944 | 3934/2998 | 10/2 | 3944/3000 | 100.00 |

Activity Locations

No Activity Locations found.

Other Funding Sources Budgeted - Detail

No Other Match Funding Sources Found

Other Funding Sources

No Other Funding Sources Found Total Other Funding Sources



HMLS - Homelessness Original Program HMLS - Homelessness Original Program

| Activitiy Category: | Activity Status: | | | | |
|---|---|-----------------|--|--|--|
| Public services | Under Way | | | | |
| Project Number: | Project Title: | | | | |
| 0007 | Restoration HomelessSupport | | | | |
| Projected Start Date: | Projected End Date: | | | | |
| 05/30/2006 | 02/28/2012 | | | | |
| Benefit Type: Direct (HouseHold) | Completed Activity Actual | End Date: | | | |
| National Objective: | Responsible Organization: | | | | |
| Low/Mod | Louisiana Department of Social Services | | | | |
| Overall | Jul 1 thru Sep 30, 2011 | To Date | | | |
| Total Projected Budget from All Sources | N/A | \$12,777,730.12 | | | |
| Total Budget | \$0.00 | \$12,777,730.12 | | | |
| Total Obligated | (\$1,573,508.64) | \$12,777,730.12 | | | |
| Total Funds Drawdown | \$0.00 | \$12,777,730.12 | | | |
| Program Funds Drawdown | \$0.00 | \$12,777,730.12 | | | |
| Program Income Drawdown | \$0.00 | \$0.00 | | | |
| Program Income Received | \$0.00 | \$0.00 | | | |
| Total Funds Expended | \$0.00 | \$12,777,730.12 | | | |
| | | | | | |

Activity Description:

In hurricane-impacted areas, many organizations serving the homeless lost facilities, housing capacity, shelter beds, and staff. Thirty-six shelters sustained considerable damage, and capacity to house up to 1,759 homeless individuals (i.e., 1,759 residential &ldguobeds&rdguo operated by &ldguoContinuum of Care&rdguo organizations serving the homeless) was lost. After the hurricane there were reports that an increased number of persons were living on the streets or in parks, cars, and abandoned or uninhabitable buildings in the impacted areas. Many of these persons were not homeless prior to the storms. The proposed \$25.9 million will support the State&rsquos goal to immediately restore and expand capacity in hurricane impacted areas and provide permanent supportive housing and assistance for persons and families who are homeless and persons atrisk of becoming homeless who are low wage workers, unemployed, victims of domestic violence, low-income seniors, and/or low-income persons with any type of substantial disability (including physical or sensory disability, cognitive disability, chronic health problems, mental illness, or addictive disorders). The proposal allows for funding to be prioritized as follows: The highest priority for the use of these funds will be to repair and restore shelter capacity, transitional housing and permanent supportive housing that existed prior to Hurricanes Katrina and Rita. The cost of restoring this capacity is estimated to be \$3 to \$5 million. Priority for these funds will be given to members of the Continuums of Care. Non-member organizations may apply for funding but should document pre-storm homeless efforts in the community and indicate a commitment to coordinating with the local Continuums of Care upon receipt of these funds. A second priority will be the acquisition and rehabilitation of new permanent supportive housing and services by non-profits in the hurricane-affected areas. This priority also includes the option of funding rental assistance (i.e., &ldquobridge funding&rdquo) linked to permanent supportive housing. The prioritization of non-profits is based on the understanding that some non-profit groups working with homeless and at-risk populations will not have the capacity to apply for tax credits and supportive services funds through the &ldguopiggyback&rdguo program. This program plans to create 550 beds for the low income individuals needing temporary shelter, provide assistance to 2,400 low income households, and assist 2,400 homeless.

Location Description:

Disaster affected parishes.



No Accomplishments Performance Measures found.

Beneficiaries Performance Measures

| | This Report Period | | | Cumulative Actual Total / Expected | | | |
|-----------------|--------------------|-----|-------|---|-----|-----------|----------|
| | Low | Mod | Total | Low | Mod | Total L | _ow/Mod% |
| # of Households | 0 | 0 | 0 | 8267/2000 | 0/0 | 8267/2000 | 100.00 |
| # of Persons | 0 | 0 | 0 | 0/0 | 0/0 | 0/0 | 0 |

Activity Locations

No Activity Locations found.

Other Funding Sources Budgeted - Detail

No Other Match Funding Sources Found

Other Funding Sources

No Other Funding Sources Found Total Other Funding Sources



HMLS - McCaleb HMLS - McCaleb

Activitiy Category:

Affordable Rental Housing (KRW and Ike Grants Only)

Project Number:

0007

Projected Start Date:

06/17/2011

Benefit Type: Direct (HouseHold)

National Objective: Low/Mod

Activity Status: Planned Project Title: Restoration HomelessSupport Projected End Date: 06/17/2046 Completed Activity Actual End Date:

Responsible Organization:

McCaleb Supportive Housing, LLC

| Overall | Jul 1 thru Sep 30, 2011 | To Date |
|---|-------------------------|----------------|
| Total Projected Budget from All Sources | N/A | \$5,300,000.00 |
| Total Budget | \$0.00 | \$5,300,000.00 |
| Total Obligated | \$0.00 | \$5,300,000.00 |
| Total Funds Drawdown | \$417,211.78 | \$417,211.78 |
| Program Funds Drawdown | \$417,211.78 | \$417,211.78 |
| Program Income Drawdown | \$0.00 | \$0.00 |
| Program Income Received | \$0.00 | \$0.00 |
| Total Funds Expended | \$417,211.78 | \$417,211.78 |
| McCaleb Supportive Housing, LLC | \$417,211.78 | \$417,211.78 |
| Match Contributed | \$0.00 | \$0.00 |

Activity Description:

McCaleb Supportive Housing is a 43 unit new construction that will be 100% affordable. It will set-aside 21 units for homeless individuals. Construction began in June, 2011, and the anticipated construction completion date is July, 2012.

Location Description:

1220 South Robertson Street, New Orleans, LA 70113 - Orleans Parish

Activity Progress Narrative:

This project is under construction, and the estimated completion date is July, 2012. Thomas LaTour >Program Manager >(225) 219-9600

Accomplishments Performance Measures

No Accomplishments Performance Measures found.



44



Beneficiaries Performance Measures

No Beneficiaries Performance Measures found.

Activity Locations

No Activity Locations found.

Other Funding Sources Budgeted - Detail

No Other Match Funding Sources Found

Other Funding Sources No Other Funding Sources Found Total Other Funding Sources



```
HMLS - Unity Canal
HMLS - Unity Canal
```

Activitiy Category:

Affordable Rental Housing (KRW and Ike Grants Only)

Project Number:

0007

Projected Start Date:

04/01/2011

Benefit Type: Direct (HouseHold)

National Objective: Low/Mod

Activity Status: Planned Project Title: Restoration HomelessSupport Projected End Date: 04/01/2013 Completed Activity Actual End Date:

Responsible Organization:

Unity of Greater New Orleans

| Overall | Jul 1 thru Sep 30, 2011 | To Date |
|---|-------------------------|----------------|
| Total Projected Budget from All Sources | N/A | \$1,500,000.00 |
| Total Budget | \$0.00 | \$1,500,000.00 |
| Total Obligated | \$0.00 | \$1,500,000.00 |
| Total Funds Drawdown | \$0.00 | \$0.00 |
| Program Funds Drawdown | \$0.00 | \$0.00 |
| Program Income Drawdown | \$0.00 | \$0.00 |
| Program Income Received | \$0.00 | \$0.00 |
| Total Funds Expended | \$0.00 | \$0.00 |
| Match Contributed | \$0.00 | \$0.00 |

Activity Description:

Renovation of two vacant residential buildings in which 100% of the units will serve LMI individuals. The buildings were flooded by Hurricane Katrina and have been vacant ever since. The first floor has been gutted to the studs. The building will also have office space, meeting rooms, and a common multi-purpose room for residents in addition to the 54 residential units.

27 units for households under 30% AMI + 27 units for households under 60% AMI = 54 housing units total.

Location Description:

3222 Canal St., New Orleans, LA. 70119

Activity Progress Narrative:

Accomplishments Performance Measures

No Accomplishments Performance Measures found.



Beneficiaries Performance Measures

No Beneficiaries Performance Measures found.

Activity Locations

No Activity Locations found.

Other Funding Sources Budgeted - Detail

No Other Match Funding Sources Found

Other Funding Sources No Other Funding Sources Found Total Other Funding Sources



Activitiy Category:

Rehabilitation/reconstruction of residential structures

Project Number:

0003

Projected Start Date: 09/01/2009

09/01/2009

Benefit Type: Direct (HouseHold)

National Objective: Low/Mod

Activity Status: Under Way Project Title: Housing for Renters Projected End Date: 05/31/2012 Completed Activity Actual End Date:

Responsible Organization:

Louisiana Housing Finance Agency

| Overall | Jul 1 thru Sep 30, 2011 | To Date |
|---|-------------------------|----------------|
| Total Projected Budget from All Sources | N/A | \$3,221,213.20 |
| Total Budget | \$0.00 | \$3,221,213.20 |
| Total Obligated | \$0.00 | \$3,221,213.20 |
| Total Funds Drawdown | \$585,693.04 | \$1,196,701.39 |
| Program Funds Drawdown | \$585,693.04 | \$1,196,701.39 |
| Program Income Drawdown | \$0.00 | \$0.00 |
| Program Income Received | \$0.00 | \$0.00 |
| Total Funds Expended | \$585,693.04 | \$1,196,701.39 |
| Louisiana Housing Finance Agency | \$585,693.04 | \$1,196,701.39 |
| Match Contributed | \$0.00 | \$0.00 |

Activity Description:

Location Description:

Orleans Parish

Activity Progress Narrative:

Due to a change in the reporting procedures, single family units and housing units are reported this quarter as 9 units were added to account for the closings that have occured in prior quarters. Beforehand, these measures were not reported until construction had completed for these units, whereas the properties, households, and race/ethnicity information was recorded the quarter a loan closed.

All three of our NRPP projects are home rehabilitations.

>-1 homeowner is a single parent of minor children, female head of household.

>-1 of our homeowners is DCMP, male client.

Of the 24 applicants enrolled in the program, we show (4) closings during Q3-2011. Project delivery costs were used for the purposes of payroll and staffing and benefits. Total of (4) properties have been 100% cleared by the inspector. In addition, project delivery costs were used for the purposes of building rental and utilities for those employees working on the grant; in addition to project costs.

Maureen Harrington >Compliance Specialist

>(225) 219-9600



| | This Report Period | Cumulative Actual Total / Expected |
|-------------------------|--------------------|------------------------------------|
| | Total | Total |
| # of Properties | 3 | 22/28 |
| | | |
| | This Report Period | Cumulative Actual Total / Expected |
| | Total | Total |
| # of Housing Units | 12 | 22/28 |
| # of Singlefamily Units | 12 | 22/28 |

Beneficiaries Performance Measures

| | This Report Period | | | Cumulative Actual Total / Expected | | | |
|--------------------|--------------------|-----|-------|------------------------------------|------|----------|--------|
| | Low | Mod | Total | Low | Mod | Total Lo | w/Mod% |
| # of Households | 3 | 0 | 3 | 20/0 | 2/28 | 22/28 | 100.00 |
| # Owner Households | 3 | 0 | 3 | 20/0 | 2/28 | 22/28 | 100.00 |

Activity Locations

| Address | City | County | State | Zip | Status / Accept |
|-----------------------|-------------|----------------|-----------|-------|-------------------|
| 8815 Colapissa Street | New Orleans | Orleans Parish | Louisiana | 70118 | Not Validated / N |
| 3225 Gravier Street | New Orleans | Orleans Parish | Louisiana | 70118 | Not Validated / N |
| 2621 Cherry Street | New Orleans | Orleans Parish | Louisiana | 70118 | Not Validated / N |

Other Funding Sources Budgeted - Detail

No Other Match Funding Sources Found

Other Funding Sources

No Other Funding Sources Found Total Other Funding Sources



Activitiy Category:

Rehabilitation/reconstruction of residential structures

Project Number:

0003

Projected Start Date: 09/01/2009

Benefit Type:

Direct (HouseHold)

National Objective: Low/Mod

Activity Status: Under Way Project Title: Housing for Renters Projected End Date: 08/01/2012

Completed Activity Actual End Date:

Responsible Organization:

Louisiana Housing Finance Agency

| Overall | Jul 1 thru Sep 30, 2011 | To Date |
|---|-------------------------|----------------|
| Total Projected Budget from All Sources | N/A | \$3,058,359.70 |
| Total Budget | \$0.00 | \$3,058,359.70 |
| Total Obligated | \$0.00 | \$3,058,359.70 |
| Total Funds Drawdown | \$395,770.40 | \$758,357.78 |
| Program Funds Drawdown | \$395,770.40 | \$758,357.78 |
| Program Income Drawdown | \$0.00 | \$0.00 |
| Program Income Received | \$0.00 | \$0.00 |
| Total Funds Expended | \$404,613.10 | \$765,195.55 |
| Louisiana Housing Finance Agency | \$404,613.10 | \$765,195.55 |
| Match Contributed | \$0.00 | \$0.00 |

Activity Description:

Location Description:

Orleans Parish

Activity Progress Narrative:

Due to a change in the reporting procedures, single family units and housing units are reported this quarter as 7 units were added to account for the closings that have occured in prior quarters. Beforehand, these measures were not reported until construction had completed for these units, whereas the properties, households, and race/ethnicity information was recorded the quarter a loan closed.

7 units finished construction this quarter, adding to a total of 14 for this quarter (including prior period adjustment).

- 1 Hispanic single woman. The home is a total rehabilitation in the Holy Cross neighborhood located in the lower ninth ward. Waiting on the permit in order to begin construction on the property; meets low income eligibility standard.

Of the 20 applicants enrolled in the program, we show (1) closing during Q3-2011. Project delivery costs were used for the purposes of payroll and staffing and benefits. Total of (7) properties have been 100% cleared by the inspector. In addition, project delivery costs were used for the purposes of building rental and utilities for those employees working on the grant; in addition to project costs.

Maureen Harrington >Compliance Specialist >(225) 219-9600





| | This Report Period | Cumulative Actual Total / Expected |
|-------------------------|--------------------|------------------------------------|
| | Total | Total |
| # of Properties | 1 | 17/16 |
| | | |
| | This Report Period | Cumulative Actual Total / Expected |
| | Total | Total |
| # of Housing Units | 14 | 17/16 |
| # of Singlefamily Units | 14 | 17/16 |

Beneficiaries Performance Measures

| | This | Report Period | | Cumulative | Actual Total / E | xpected | |
|--------------------|------|---------------|-------|------------|------------------|----------|--------|
| | Low | Mod | Total | Low | Mod | Total Lo | w/Mod% |
| # of Households | 1 | 0 | 1 | 11/0 | 6/16 | 17/16 | 100.00 |
| # Owner Households | 1 | 0 | 1 | 11/0 | 6/16 | 17/16 | 100.00 |

Activity Locations

| Address | City | County | State | Zip | Status / Accept |
|-------------------|-------------|----------------|-----------|-------|-------------------|
| 728 Tricou Street | New Orleans | Orleans Parish | Louisiana | 70117 | Not Validated / N |
| | | | | | |

Other Funding Sources Budgeted - Detail

No Other Match Funding Sources Found

Other Funding Sources

No Other Funding Sources Found Total Other Funding Sources





HNRP - 2UWOGNA - SB Non-Profit Rebuild - United Way of New Orleans -S

| Activitiy Category: | Activity Status: | |
|---|----------------------------------|-------------|
| Rehabilitation/reconstruction of residential structures | Under Way | |
| Project Number: | Project Title: | |
| 0003 | - Housing for Renters | |
| Projected Start Date: | Projected End Date: | |
| 09/01/2009 | 08/01/2012 | |
| Benefit Type: Direct (HouseHold) | Completed Activity Actual E | nd Date: |
| | | |
| National Objective: | Responsible Organization: | |
| Slums and Blight | Louisiana Housing Finance Agency | |
| Overall | Jul 1 thru Sep 30, 2011 | To Date |
| Total Projected Budget from All Sources | N/A | \$82,823.32 |
| Total Budget | \$0.00 | \$82,823.32 |
| Total Obligated | \$0.00 | \$82,823.32 |
| Total Funds Drawdown | \$0.00 | \$0.00 |
| Program Funds Drawdown | \$0.00 | \$0.00 |
| Program Income Drawdown | \$0.00 | \$0.00 |
| Program Income Received | \$0.00 | \$0.00 |
| Total Funds Expended | \$0.00 | \$0.00 |
| Louisiana Housing Finance Agency | \$0.00 | \$0.00 |
| Match Contributed | \$0.00 | \$0.00 |

Match Contributed

Activity Description:

Location Description:

Orleans Parish

Activity Progress Narrative:

Due to a change in the reporting procedures, single family units and housing units are reported this quarter as 1 unit was added to account for a closing that has occured in a prior quarter. Beforehand, these measures were not reported until construction had completed for these units, whereas the properties, households, and race/ethnicity information was recorded the quarter a loan closed.

Accomplishments Performance Measures

| | This Report Period | Cumulative Actual Total / Expected |
|-----------------|--------------------|---|
| | Total | Total |
| # of Properties | 0 | 1/1 |



| | This Report Period | Cumulative Actual Total / Expected |
|-------------------------|--------------------|---|
| | Total | Total |
| # of Housing Units | 1 | 1/1 |
| # of Singlefamily Units | 1 | 1/1 |

Beneficiaries Performance Measures

| | | This Report Period | | Cumula | Cumulative Actual Total / Expected | | |
|--------------------|-----|--------------------|-------|--------|------------------------------------|---------|----------|
| | Low | Mod | Total | Low | Mod | Total I | _ow/Mod% |
| # of Households | 0 | 0 | 0 | 0/0 | 0/0 | 1/1 | 0.00 |
| # Owner Households | 0 | 0 | 0 | 0/0 | 0/0 | 1/1 | 0.00 |

Activity Locations

No Activity Locations found.

Other Funding Sources Budgeted - Detail

No Other Match Funding Sources Found

Other Funding Sources

No Other Funding Sources Found Total Other Funding Sources



HNRP - 3BROADMOOR Non-Profit Rebuild - Broadmoor Development Corp.

| Activitiy Category: | Activity Status: | |
|---|----------------------------------|------------------------|
| Rehabilitation/reconstruction of residential structures | Under Way | |
| Project Number: | Project Title: | |
| 0003 | Housing for Renters | |
| Projected Start Date: | Projected End Date: | |
| 09/01/2009 | 05/31/2012 | |
| Benefit Type: Direct(HouseHold) | Completed Activity Actual En | d Date: |
| National Objective: | Responsible Organization: | |
| Low/Mod | Louisiana Housing Finance Agency | |
| Overall | Jul 1 thru Sep 30, 2011 | To Date |
| Total Projected Budget from All Sources | N/A | \$896,630.41 |
| Total Budget | \$0.00 | \$896,630.41 |
| Total Obligated | \$0.00 | \$896,630.41 |
| Total Funds Drawdown | \$46,585.19 | \$113,257.30 |
| Program Funds Drawdown | \$46,585.19 | \$113,257.30 |
| Program Income Drawdown | \$0.00 | \$0.00 |
| Drawney Income Descived | | ¢0.00 |
| Program Income Received | \$0.00 | \$0.00 |
| Total Funds Expended | \$0.00 \$46,585.19 | \$0.00 \$113,257.30 |

Match Contributed

Activity Description:

Location Description:

Orleans Parish

Activity Progress Narrative:

Due to a change in the reporting procedures, single family units and housing units are reported this quarter as 6 units were added to account for the closings that have occured in prior quarters. Beforehand, these measures were not reported until construction had completed for these units, whereas the properties, households, and race/ethnicity information was recorded the quarter a loan closed.

\$0.00

The BDC currently has 6 NRPP projects. Two are at 100% complete and in the process of inspections or releasing liens. Two projects are at 50% or more. Two projects were closed at the end of the quarter. One project is a duplex with 2 female owners, the other project has a single elderly male owner, hence the data for 3 owners. These projects are slated to begin once contractor estimates are confirmed and permits are secured.

Of the 8 applicants enrolled in the program, we show (2) closings during Q3-2011. Project delivery costs were used for the purposes of payroll and staffing and benefits. Total of (0) properties have been 100% cleared by the inspector. In addition, project delivery costs were used for the purposes of building rental and utilities for those employees working on the grant; in addition to project costs.

Maureen Harrington >Compliance Specialist

>(225) 219-9600

54

\$0.00



| | This Report Period | Cumulative Actual Total / Expected |
|-----------------|--------------------|---|
| | Total | Total |
| # of Properties | 2 | 6/7 |
| | | |
| | This Report Period | Cumulative Actual Total / Expected |
| | Total | Total |

| # of Housing Units | 6 | 7/7 |
|-------------------------|---|-----|
| # of Singlefamily Units | 6 | 7/7 |

Beneficiaries Performance Measures

| | т | This Report Period | | Cumulative Actual Total / Expected | | | |
|--------------------|-----|--------------------|-------|---|-----|----------|--------|
| | Low | Mod | Total | Low | Mod | Total Lo | w/Mod% |
| # of Households | 3 | 0 | 3 | 7/0 | 0/7 | 7/7 | 100.00 |
| # Owner Households | 3 | 0 | 3 | 7/0 | 0/7 | 7/7 | 100.00 |

Activity Locations

| Address | City | County | State | Zip | Status / Accept |
|----------------------------|-------------|----------------|-----------|-------|-------------------|
| 1815-1817 S. Gayoso Street | New Orleans | Orleans Parish | Louisiana | 70125 | Not Validated / N |
| 3124 General Taylor Street | New Orleans | Orleans Parish | Louisiana | 70125 | Not Validated / N |

Other Funding Sources Budgeted - Detail

No Other Match Funding Sources Found

Other Funding Sources

No Other Funding Sources Found Total Other Funding Sources



Activitiy Category:

Rehabilitation/reconstruction of residential structures

Project Number:

0003

Projected Start Date: 09/01/2009

Benefit Type: Direct (HouseHold)

National Objective: Low/Mod

Activity Status: Under Way Project Title: Housing for Renters Projected End Date: 05/31/2012

Completed Activity Actual End Date:

Responsible Organization:

Louisiana Housing Finance Agency

| Overall | Jul 1 thru Sep 30, 2011 | To Date |
|---|-------------------------|----------------|
| Total Projected Budget from All Sources | N/A | \$3,021,137.82 |
| Total Budget | \$0.00 | \$3,021,137.82 |
| Total Obligated | \$0.00 | \$3,021,137.82 |
| Total Funds Drawdown | \$26,585.65 | \$196,391.72 |
| Program Funds Drawdown | \$26,585.65 | \$196,391.72 |
| Program Income Drawdown | \$0.00 | \$0.00 |
| Program Income Received | \$0.00 | \$0.00 |
| Total Funds Expended | \$26,585.65 | \$196,391.72 |
| Louisiana Housing Finance Agency | \$26,585.65 | \$196,391.72 |
| Match Contributed | \$0.00 | \$0.00 |

Activity Description:

Location Description:

Orleans and St. Bernard Parishes

Activity Progress Narrative:

Due to a change in the reporting procedures, single family units and housing units are reported this quarter as 5 units were added to account for the closings that have occured in prior quarters. Beforehand, these measures were not reported until construction had completed for these units, whereas the properties, households, and race/ethnicity information was recorded the quarter a loan closed.

St. Bernard Project closed on 3 clients&rsquo properties in Quarter 3 2011.

>1 homeowner is an elderly African American female located in the Broadmoor neighborhood of New Orleans; meets low income eligibility standard. Waiting on permits in order to begin construction on property.

>1 homeowner is an elderly White male located in the Lakeview neighborhood of New Orleans; meets moderate income eligibility standard. Under construction.

>1 homeowner is an African American female with three minor children located in the Broadmoor neighborhood of New Orleans; meets moderate income eligibility standard. Under construction.

Of the 23 applicants enrolled in the program, we show (1) closing during Q3-2011. Project delivery costs were used for the purposes of payroll and staffing and benefits. Total of (2) properties have been 100% cleared by the inspector. In addition, project delivery costs were used for the purposes of building rental and utilities for those employees working on the grant; in addition to project costs.

Maureen Harrington



| | This Report Period | Cumulative Actual Total / Expected |
|-------------------------|--------------------|------------------------------------|
| | Total | Total |
| # of Properties | 3 | 16/22 |
| | | |
| | This Report Period | Cumulative Actual Total / Expected |
| | Total | Total |
| # of Housing Units | 7 | 16/22 |
| # of Singlefamily Units | 7 | 16/22 |

Beneficiaries Performance Measures

| | Thi | s Report Period | | Cumulative | Actual Total / Ex | xpected | |
|--------------------|-----|-----------------|-------|------------|-------------------|----------|--------|
| | Low | Mod | Total | Low | Mod | Total Lo | w/Mod% |
| # of Households | 1 | 2 | 3 | 7/0 | 9/22 | 16/22 | 100.00 |
| # Owner Households | 1 | 2 | 3 | 7/0 | 9/22 | 16/22 | 100.00 |

Activity Locations

| Address | City | County | State | Zip | Status / Accept |
|-------------------------|-------------|----------------|-----------|-------|-------------------|
| 7034 Regent Street | New Orleans | Orleans Parish | Louisiana | 70124 | Not Validated / N |
| 4217-19 S. Tonti Street | New Orleans | Orleans Parish | Louisiana | 70130 | Not Validated / N |
| 3317 Faith Street | New Orleans | Orleans Parish | Louisiana | 70125 | Not Validated / N |

Other Funding Sources Budgeted - Detail

No Other Match Funding Sources Found

Other Funding Sources

No Other Funding Sources Found Total Other Funding Sources



Activitiy Category:

Rehabilitation/reconstruction of residential structures

Project Number:

0003

Projected Start Date:

09/01/2009

Benefit Type: Direct (HouseHold)

National Objective: Low/Mod

Activity Status: Under Way Project Title: Housing for Renters Projected End Date: 05/31/2012 Completed Activity Actual End Date:

Responsible Organization:

Louisiana Housing Finance Agency

| Overall | Jul 1 thru Sep 30, 2011 | To Date |
|---|-------------------------|--------------|
| Total Projected Budget from All Sources | N/A | \$917,680.00 |
| Total Budget | \$0.00 | \$917,680.00 |
| Total Obligated | \$0.00 | \$917,680.00 |
| Total Funds Drawdown | \$157,394.15 | \$340,589.15 |
| Program Funds Drawdown | \$157,394.15 | \$340,589.15 |
| Program Income Drawdown | \$0.00 | \$0.00 |
| Program Income Received | \$0.00 | \$0.00 |
| Total Funds Expended | \$157,394.15 | \$340,589.15 |
| Louisiana Housing Finance Agency | \$157,394.15 | \$340,589.15 |
| Match Contributed | \$0.00 | \$0.00 |

Activity Description:

Location Description:

Orleans Parish

Activity Progress Narrative:

Due to a change in the reporting procedures, single family units and housing units are reported this quarter as 5 units were added to account for the closings that have occured in prior quarters. Beforehand, these measures were not reported until construction had completed for these units, whereas the properties, households, and race/ethnicity information was recorded the quarter a loan closed.

2 units finished construction this quarter.

Of the 9 applicants enrolled in the program, we show (0) closings during Q3-2011. Project delivery costs were used for the purposes of payroll and staffing and benefits. Total of (2) properties have been 100% cleared by the inspector. In addition, project delivery costs were used for the purposes of building rental and utilities for those employees working on the grant; in addition to project costs.

Maureen Harrington >Compliance Specialist > (225) 210 0600

>(225) 219-9600





| | This Report Period | Cumulative Actual Total / Expected |
|-------------------------|--------------------|------------------------------------|
| | Total | Total |
| # of Properties | 0 | 8/10 |
| | | |
| | This Report Period | Cumulative Actual Total / Expected |
| | Total | Total |
| # of Housing Units | 7 | 8/10 |
| # of Singlefamily Units | 7 | 8/10 |

Beneficiaries Performance Measures

| | Th | is Report Period | | Cumulative | Actual Total / E | xpected | |
|--------------------|-----|------------------|-------|------------|------------------|----------|--------|
| | Low | Mod | Total | Low | Mod | Total Lo | w/Mod% |
| # of Households | 0 | 0 | 0 | 7/0 | 1/10 | 8/10 | 100.00 |
| # Owner Households | 0 | 0 | 0 | 7/0 | 1/10 | 8/10 | 100.00 |

Activity Locations

No Activity Locations found.

Other Funding Sources Budgeted - Detail

No Other Match Funding Sources Found

Other Funding Sources

No Other Funding Sources Found Total Other Funding Sources



HNRP - 6CATHOLIC CHARIT Non-Profit Rebuild - Catholic Charities

| Activitiy Category: Rehabilitation/reconstruction of residential structures |
|--|
| Project Number: |
| 0003 |
| Projected Start Date: |
| 09/01/2009 |
| Benefit Type: Direct(HouseHold) |
| National Objective: Low/Mod |

Activity Status: Under Way Project Title: Housing for Renters Projected End Date: 05/31/2012 Completed Activity Actual End Date:

Responsible Organization:

Louisiana Housing Finance Agency

| Overall | Jul 1 thru Sep 30, 2011 | To Date |
|---|-------------------------|----------------|
| Total Projected Budget from All Sources | N/A | \$1,080,000.00 |
| Total Budget | \$0.00 | \$1,080,000.00 |
| Total Obligated | \$0.00 | \$1,080,000.00 |
| Total Funds Drawdown | \$158,619.75 | \$319,040.81 |
| Program Funds Drawdown | \$158,619.75 | \$319,040.81 |
| Program Income Drawdown | \$0.00 | \$0.00 |
| Program Income Received | \$0.00 | \$0.00 |
| Total Funds Expended | \$158,619.75 | \$319,040.81 |
| Louisiana Housing Finance Agency | \$158,619.75 | \$319,040.81 |
| Match Contributed | \$0.00 | \$0.00 |

Activity Description:

Location Description:

Orleans Parish

Activity Progress Narrative:

Due to a change in the reporting procedures, single family units and housing units are reported this quarter as 3 units were added to account for the closings that have occured in prior quarters. Beforehand, these measures were not reported until construction had completed for these units, whereas the properties, households, and race/ethnicity information was recorded the quarter a loan closed.

2 units finished construction this quarter.

Of the 9 applicants enrolled in the program, we show (0) closings during Q3-2011. Project delivery costs were used for the purposes of payroll and staffing and benefits. Total of (2) properties have been 100% cleared by the inspector. In addition, project delivery costs were used for the purposes of building rental and utilities for those employees working on the grant; in addition to project costs.

Maureen Harrington >Compliance Specialist > (225) 210 0600

>(225) 219-9600



| | This Report Period | Cumulative Actual Total / Expected |
|-------------------------|--------------------|------------------------------------|
| | Total | Total |
| # of Properties | 0 | 8/8 |
| | | |
| | This Report Period | Cumulative Actual Total / Expected |
| | Total | Total |
| # of Housing Units | 5 | 8/8 |
| # of Singlefamily Units | 5 | 8/8 |

Beneficiaries Performance Measures

| | This Report Period | | Cumulative Actual Total / Expected | | | | |
|--------------------|--------------------|-----|------------------------------------|-----|-----|----------|--------|
| | Low | Mod | Total | Low | Mod | Total Lo | w/Mod% |
| # of Households | 0 | 0 | 0 | 5/0 | 3/8 | 8/8 | 100.00 |
| # Owner Households | 0 | 0 | 0 | 5/0 | 3/8 | 8/8 | 100.00 |

Activity Locations

No Activity Locations found.

Other Funding Sources Budgeted - Detail

No Other Match Funding Sources Found

Other Funding Sources

No Other Funding Sources Found Total Other Funding Sources



HNRP - 7NENA Non-Profit Rebuild - Neighborhood Empowerment Ntwk

Activitiy Category: Activity Status: Rehabilitation/reconstruction of residential structures Under Way **Project Number: Project Title:** 0003 Housing for Renters **Projected Start Date: Projected End Date:** 09/01/2009 05/31/2012 **Benefit Type: Completed Activity Actual End Date:** Direct (HouseHold) National Objective: **Responsible Organization:** Low/Mod Louisiana Housing Finance Agency **Overall** Jul 1 thru Sep 30, 2011 **To Date Total Projected Budget from All Sources** N/A \$2,614,317.94 **Total Budget** \$0.00 \$2,614,317.94 **Total Obligated** \$0.00 \$2,614,317.94 **Total Funds Drawdown** \$184,099.20 \$189,526.06 **Program Funds Drawdown** \$184,099.20 \$189,526.06 **Program Income Drawdown** \$0.00 \$0.00 **Program Income Received** \$0.00 \$0.00 **Total Funds Expended** \$184,099.20 \$189,526.06 Louisiana Housing Finance Agency \$184,099.20 \$189,526.06

Match Contributed

Activity Description:

Location Description:

Orleans Parish

Activity Progress Narrative:

Due to a change in the reporting procedures, single family units and housing units are reported this quarter as 8 units were added to account for the closings that have occured in prior quarters. Beforehand, these measures were not reported until construction had completed for these units, whereas the properties, households, and race/ethnicity information was recorded the quarter a loan closed.

\$0.00

1 unit finished construction this quarter.

Of the 12 applicants enrolled in the program, we show (0) closings during Q3-2011. Project delivery costs were used for the purposes of payroll and staffing and benefits. Total of (1) property has been 100% cleared by the inspector. In addition, project delivery costs were used for the purposes of building rental and utilities for those employees working on the grant; in addition to project costs.

Maureen Harrington >Compliance Specialist >(225) 219-9600



\$0.00



| | This Report Period | Cumulative Actual Total / Expected |
|-------------------------|--------------------|------------------------------------|
| | Total | Total |
| # of Properties | 0 | 12/13 |
| | | |
| | This Report Period | Cumulative Actual Total / Expected |
| | Total | Total |
| # of Housing Units | 9 | 12/13 |
| # of Singlefamily Units | 9 | 12/13 |

Beneficiaries Performance Measures

| | This Report Period | | Cumulative Actual Total / Expected | | | | |
|--------------------|--------------------|-----|------------------------------------|------|------|----------|--------|
| | Low | Mod | Total | Low | Mod | Total Lo | w/Mod% |
| # of Households | 0 | 0 | 0 | 12/0 | 0/13 | 12/13 | 100.00 |
| # Owner Households | 0 | 0 | 0 | 12/0 | 0/13 | 12/13 | 100.00 |

Activity Locations

No Activity Locations found.

Other Funding Sources Budgeted - Detail

No Other Match Funding Sources Found

Other Funding Sources

No Other Funding Sources Found Total Other Funding Sources





HNRP - 8RAPIDES Non-Profit Rebuild - Rapides Station Community Min

| Activitiy Category: | Activity Status: | |
|---|----------------------------------|----------------|
| Rehabilitation/reconstruction of residential structures | Under Way | |
| Project Number: | Project Title: | |
| 0003 | Housing for Renters | |
| Projected Start Date: | Projected End Date: | |
| 09/01/2009 | 05/31/2012 | |
| Benefit Type: Direct(HouseHold) | Completed Activity Actual En | id Date: |
| National Objective: | Responsible Organization: | |
| Low/Mod | Louisiana Housing Finance Agency | у |
| Overall | Jul 1 thru Sep 30, 2011 | To Date |
| Total Projected Budget from All Sources | N/A | \$1,884,282.00 |
| Total Budget | \$0.00 | \$1,884,282.00 |
| Total Obligated | \$0.00 | \$1,884,282.00 |
| Total Funds Drawdown | \$455,156.25 | \$1,137,168.67 |
| Program Funds Drawdown | \$455,156.25 | \$1,137,168.67 |
| Program Income Drawdown | \$0.00 | \$0.00 |
| Program Income Received | \$0.00 | \$0.00 |
| Total Funds Expended | \$455,156.25 | \$1,137,168.67 |
| Louisiana Housing Finance Agency | \$455,156.25 | \$1,137,168.67 |

Match Contributed

Activity Description:

Location Description:

Calcasieu, Cameron, St. Tammany, and Washington Parishes

Activity Progress Narrative:

Due to a change in the reporting procedures, single family units and housing units are reported this quarter as 6 units were added to account for the closings that have occured in prior quarters. Beforehand, these measures were not reported until construction had completed for these units, whereas the properties, households, and race/ethnicity information was recorded the quarter a loan closed.

\$0.00

-1 homeowner is a white female head of household; meets low income eligibility standard.

>-3 homeowners are African/American, with one being head of household, and the others are married.

>-2 homeowners have minor children.

>-All 4 homeowners meet low income eligibility standard.

3 units completed construction this quarter.

Of the 31 applicants enrolled in the program, we show (4) closings during Q3-2011. Project delivery costs were used for the purposes of payroll and staffing and benefits. Total of (3) properties have been 100% cleared by the inspector. In addition, project delivery costs were used for the purposes of building rental and utilities for those employees working on the grant; in addition to project costs.

Maureen Harrington

>Compliance Specialist

\$0.00



| | This Report Period | Cumulative Actual Total / Expected |
|-------------------------|--------------------|------------------------------------|
| | Total | Total |
| # of Properties | 4 | 16/26 |
| | | |
| | This Report Period | Cumulative Actual Total / Expected |
| | Total | Total |
| # of Housing Units | 9 | 16/26 |
| # of Singlefamily Units | 9 | 16/26 |

Beneficiaries Performance Measures

| | This Report Period | | Cumula | Cumulative Actual Total / Expected | | | |
|--------------------|--------------------|-----|--------|------------------------------------|------|-------|----------|
| | Low | Mod | Total | Low | Mod | Total | Low/Mod% |
| # of Households | 4 | 0 | 4 | 12/0 | 4/26 | 16/26 | 100.00 |
| # Owner Households | 4 | 0 | 4 | 12/0 | 4/26 | 16/26 | 100.00 |

Activity Locations

| Address | City | County | State | Zip | Status / Accept |
|-----------------------------|--------------|-------------------|-----------|-------|-------------------|
| 2226 Elder Street | Lake Charles | Calcasieu Parish | Louisiana | 70601 | Not Validated / N |
| 1103 N. Prater Street | Lake Charles | Calcasieu Parish | Louisiana | 70601 | Not Validated / N |
| 5909 Noble Lane | Lake Charles | Calcasieu Parish | Louisiana | 70605 | Not Validated / N |
| 43745 Columbia Estates Road | Franklinton | Washington Parish | Louisiana | 70438 | Not Validated / N |

65

Other Funding Sources Budgeted - Detail

No Other Match Funding Sources Found

Other Funding Sources

No Other Funding Sources Found Total Other Funding Sources





\$459,024.65

\$0.00

| Activitiy Category: | Activity Status: | | |
|---|--|--|--|
| Administration | Under Way | | |
| Project Number: | Project Title: | | |
| 0003 | Housing for Renters | | |
| Projected Start Date: | Projected End Date: | | |
| 08/11/2009 | 08/11/2012 | | |
| Benefit Type: () | Completed Activity Actual End Date: | | |
| National Objective: | Responsible Organization: | | |
| | | | |
| N/A | Louisiana Housing Finance Age | ncy | |
| N/A Overall | Louisiana Housing Finance Age Jul 1 thru Sep 30, 2011 | ncy To Date | |
| | | | |
| Overall | Jul 1 thru Sep 30, 2011 | To Date | |
| Overall Total Projected Budget from All Sources | Jul 1 thru Sep 30, 2011 N/A | To Date \$2,000,000.00 | |
| Overall Total Projected Budget from All Sources Total Budget | Jul 1 thru Sep 30, 2011 N/A \$0.00 | To Date \$2,000,000.00 \$2,000,000.00 | |
| Overall Total Projected Budget from All Sources Total Budget Total Obligated | Jul 1 thru Sep 30, 2011 N/A \$0.00 \$0.00 | To Date \$2,000,000.00 \$2,000,000.00 \$2,000,000.00 | |
| Overall Total Projected Budget from All Sources Total Budget Total Obligated Total Funds Drawdown | Jul 1 thru Sep 30, 2011 N/A \$0.00 \$0.00 \$459,024.65 | To Date \$2,000,000.00 \$2,000,000.00 \$2,000,000.00 \$1,130,615.03 | |
| Overall Total Projected Budget from All Sources Total Budget Total Obligated Total Funds Drawdown Program Funds Drawdown | Jul 1 thru Sep 30, 2011 N/A \$0.00 \$0.00 \$459,024.65 \$459,024.65 | To Date \$2,000,000.00 \$2,000,000.00 \$2,000,000.00 \$1,130,615.03 \$1,130,615.03 | |

Match Contributed

Activity Description:

Louisiana Housing Finance Agency

Location Description:

Activity Progress Narrative:

Currently there are 132 applicants participating in the program. A combination of project delivery costs along with administrative costs was used for the purposes of title searches, environmental, and abatement. A total of 56 homes have cleared 100% inspection. Maureen Harrington >Compliance Specialist >(225) 219-9600

Accomplishments Performance Measures

No Accomplishments Performance Measures found.

\$1,130,615.03

\$0.00

Beneficiaries Performance Measures

No Beneficiaries Performance Measures found.

Activity Locations

No Activity Locations found.

Other Funding Sources Budgeted - Detail

No Other Match Funding Sources Found

Other Funding Sources No Other Funding Sources Found Total Other Funding Sources



HPSR - 1PEOPLES Plaquemines Rental Housing - Peoples Community Sta

Activitiy Category:

Affordable Rental Housing (KRW and Ike Grants Only)

Project Number:

0003

Projected Start Date: 08/11/2009

Benefit Type: Direct (HouseHold)

National Objective: Low/Mod

Activity Status: Under Way Project Title: Housing for Renters Projected End Date: 08/11/2012 Completed Activity Actual End Date:

Responsible Organization:

Peoples Community Subsidiary, Inc.

| Overall | Jul 1 thru Sep 30, 2011 | To Date |
|---|-------------------------|----------------|
| Total Projected Budget from All Sources | N/A | \$1,000,000.00 |
| Total Budget | \$0.00 | \$1,000,000.00 |
| Total Obligated | \$0.00 | \$1,000,000.00 |
| Total Funds Drawdown | \$150,886.26 | \$309,741.10 |
| Program Funds Drawdown | \$150,886.26 | \$309,741.10 |
| Program Income Drawdown | \$0.00 | \$0.00 |
| Program Income Received | \$0.00 | \$0.00 |
| Total Funds Expended | \$150,886.26 | \$309,741.10 |
| Peoples Community Subsidiary, Inc. | \$150,886.26 | \$309,741.10 |
| Match Contributed | \$0.00 | \$0.00 |

Activity Description:

Location Description:

Plaquemines Parish

Activity Progress Narrative:

Due to a change in the reporting procedures, single family units and housing units are reported this quarter as 6 units were added to account for the closings that have occurred in prior quarters. Beforehand, these measures were not reported until construction had completed for these units, whereas the properties, households, and race/ethnicity information was recorded the quarter a loan closed.

Of the 6 applicants enrolled in the program, we show (0) closings during Q3-2011. Project delivery costs were used for the purposes of payroll and staffing and benefits. Total of (0) properties have been 100% cleared by the inspector. In addition, project delivery costs were used for the purposes of building rental and utilities for those employees working on the grant; in addition to project costs.

Maureen Harrington >Compliance Specialist >(225) 219-9600



| | This Report Period | Cumulative Actual Total / Expected |
|-------------------------|--------------------|------------------------------------|
| | Total | Total |
| # of Properties | 0 | 6/6 |
| | | |
| | This Report Period | Cumulative Actual Total / Expected |
| | Total | Total |
| # of Housing Units | 6 | 6/6 |
| # of Singlefamily Units | 6 | 6/6 |

Beneficiaries Performance Measures

| | This Report Period | | Cumulative Actual Total / Expected | | | | |
|---------------------|--------------------|-----|------------------------------------|-----|-----|-----------|--------|
| | Low | Mod | Total | Low | Mod | Total Lov | w/Mod% |
| # of Households | 0 | 0 | 0 | 3/0 | 2/6 | 6/6 | 83.33 |
| # Renter Households | 0 | 0 | 0 | 3/0 | 2/6 | 6/6 | 83.33 |

Activity Locations

No Activity Locations found.

Other Funding Sources Budgeted - Detail

No Other Match Funding Sources Found

Other Funding Sources

No Other Funding Sources Found Total Other Funding Sources



Activitiy Category:

Affordable Rental Housing (KRW and Ike Grants Only)

Project Number:

0003

Projected Start Date:

08/11/2009

Benefit Type: Direct (HouseHold)

National Objective: Low/Mod

Activity Status: Under Way Project Title: Housing for Renters Projected End Date: 08/11/2012 Completed Activity Actual End Date:

Responsible Organization:

United Way for the Greater New Orleans Area

| Overall | Jul 1 thru Sep 30, 2011 | To Date |
|---|-------------------------|----------------|
| Total Projected Budget from All Sources | N/A | \$1,122,000.00 |
| Total Budget | \$0.00 | \$1,122,000.00 |
| Total Obligated | \$0.00 | \$1,122,000.00 |
| Total Funds Drawdown | \$465,208.62 | \$615,802.08 |
| Program Funds Drawdown | \$465,208.62 | \$615,802.08 |
| Program Income Drawdown | \$0.00 | \$0.00 |
| Program Income Received | \$0.00 | \$0.00 |
| Total Funds Expended | \$465,208.62 | \$615,802.08 |
| United Way for the Greater New Orleans Area | \$465,208.62 | \$615,802.08 |
| Match Contributed | \$0.00 | \$0.00 |

Activity Description:

Location Description:

Plaquemines Parish

Activity Progress Narrative:

Due to a change in the reporting procedures, single family units and housing units are reported this quarter as 8 units were added to account for the closings that have occured in prior quarters. Beforehand, these measures were not reported until construction had completed for these units, whereas the properties, households, and race/ethnicity information was recorded the quarter a loan closed.

Of the 8 applicants enrolled in the program, we show (0) closings during Q3-2011. Project delivery costs were used for the purposes of payroll and staffing and benefits. Total of (0) properties have been 100% cleared by the inspector. In addition, project delivery costs were used for the purposes of building rental and utilities for those employees working on the grant; in addition to project costs.

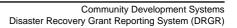
Maureen Harrington >Compliance Specialist >(225) 219-9600

Accomplishments Performance Measures

This Report Period

Total

Cumulative Actual Total / Expected Total





0

| | This Report Period | Cumulative Actual Total / Expected | | |
|-------------------------|--------------------|------------------------------------|--|--|
| | Total | Total | | |
| # of Housing Units | 8 | 8/8 | | |
| # of Singlefamily Units | 8 | 8/8 | | |

Beneficiaries Performance Measures

| | | This Report Per | iod | Cumula | Cumulative Actual Total / Expected | | | |
|---------------------|-----|-----------------|-------|--------|------------------------------------|---------|----------------|--|
| | Low | Mod | Total | Low | Mod | Total L | Total Low/Mod% | |
| # of Households | 0 | 0 | 0 | 8/0 | 0/8 | 8/8 | 100.00 | |
| # Renter Households | 0 | 0 | 0 | 8/0 | 0/8 | 8/8 | 100.00 | |

Activity Locations

No Activity Locations found.

Other Funding Sources Budgeted - Detail

No Other Match Funding Sources Found

Other Funding Sources

No Other Funding Sources Found Total Other Funding Sources





| Activitiy Category: | Activity Status: | | |
|---|-------------------------------------|--------------|--|
| Administration | Under Way | | |
| Project Number: | Project Title: | | |
| 0003 | Housing for Renters | | |
| Projected Start Date: | Projected End Date: | | |
| 08/11/2009 | 08/11/2012 | | |
| Benefit Type: () | Completed Activity Actual End Date: | | |
| National Objective: | Responsible Organization: | | |
| N/A | Louisiana Housing Finance Agenc | у | |
| Overall | Jul 1 thru Sep 30, 2011 | To Date | |
| Total Projected Budget from All Sources | N/A | \$400,000.00 | |
| Total Budget | \$0.00 | \$400,000.00 | |
| Total Obligated | \$0.00 | \$400,000.00 | |
| Total Funds Drawdown | \$78,966.28 | \$113,204.25 | |
| Program Funds Drawdown | \$78,966.28 | \$113,204.25 | |
| Program Income Drawdown | \$0.00 | \$0.00 | |
| Program Income Received | \$0.00 | \$0.00 | |

Match Contributed

Total Funds Expended

Louisiana Housing Finance Agency

Activity Description:

Location Description:

Activity Progress Narrative:

Currently there are 14 applicants participating in the program, a combination of project delivery costs along with administrative costs was used for the purposes of title searches, environmental, and abatement. A total of 3 homes have been cleared over 80% inspection. Maureen Harrington >Compliance Specialist >(225) 219-9600

\$78,966.28

\$78,966.28

\$0.00

Accomplishments Performance Measures

No Accomplishments Performance Measures found.

\$113,204.25

\$113,204.25

\$0.00

No Beneficiaries Performance Measures found.

Activity Locations

No Activity Locations found.

Other Funding Sources Budgeted - Detail

No Other Match Funding Sources Found

Other Funding Sources No Other Funding Sources Found Total Other Funding Sources



HPSR - LFRC Plaquemines Rental Housing (HPSR) - LA Family Reco

| Activitiy Category: Affordable Rental Housing (KRW and Ike Grants Only) Project Number: 0003 | Activity Status: Under Way Project Title: Housing for Renters | |
|---|--|----------------|
| Projected Start Date: 08/11/2009 | Projected End Date: 08/11/2012 | |
| Benefit Type: Direct (HouseHold) | Completed Activity Actual End Date: | |
| National Objective: | Responsible Organization: | |
| Low/Mod | Plaquemines Parish | |
| Overall | Jul 1 thru Sep 30, 2011 | To Date |
| Total Projected Budget from All Sources | N/A | \$1,478,000.00 |
| Total Budget | \$0.00 | \$1,478,000.00 |
| Total Obligated | \$0.00 | \$1,478,000.00 |
| Total Funds Drawdown | \$0.00 | \$10,331.53 |
| Program Funds Drawdown | \$0.00 | \$10,331.53 |
| Program Income Drawdown | \$0.00 | \$0.00 |
| Program Income Received | \$0.00 | \$0.00 |
| Total Funds Expended | \$0.00 | \$10,331.53 |
| Match Contributed | \$0.00 | \$0.00 |

Activity Description:

Location Description:

Activity Progress Narrative:

Accomplishments Performance Measures

No Accomplishments Performance Measures found.

Beneficiaries Performance Measures

No Beneficiaries Performance Measures found.



Other Funding Sources Budgeted - Detail

No Other Match Funding Sources Found

Other Funding Sources

No Other Funding Sources Found Total Other Funding Sources



Activitiy Category:

Homeownership Assistance to low- and moderate-income

Project Number:

0005

Projected Start Date:

01/01/2011

Benefit Type: Direct (HouseHold)

National Objective:

Low/Mod

Activity Status: Under Way Project Title: Soft Seconds Projected End Date: 12/31/2012 Completed Activity Actual End Date:

Responsible Organization:

City of New Orleans - K/R

| Overall | Jul 1 thru Sep 30, 2011 | To Date |
|---|-------------------------|-----------------|
| Total Projected Budget from All Sources | N/A | \$37,500,000.00 |
| Total Budget | \$0.00 | \$37,500,000.00 |
| Total Obligated | \$0.00 | \$26,137,500.00 |
| Total Funds Drawdown | \$0.00 | \$0.00 |
| Program Funds Drawdown | \$0.00 | \$0.00 |
| Program Income Drawdown | \$0.00 | \$0.00 |
| Program Income Received | \$0.00 | \$0.00 |
| Total Funds Expended | \$0.00 | \$0.00 |
| Match Contributed | \$0.00 | \$0.00 |

Activity Description:

This program will be funded with \$75M from unallocated Small Rental Program (SRP) funds for the purpose of promoting homeownership and to expand housing opportunities for existing LMI renter households (those earning less than 80% of the area median income), using the supply of Louisiana Land Trust (LLT) Properties. By targeting financial support to the redevelopment of these properties selected by the local governments, this program will also promote neighborhood revitalization in critical areas throughout the Louisiana Gulf Coast. Funding for this initiative will be subject to the guiding principles of the SRP. Specifically, all funding will be restricted to four unit properties and to restoring property that received severe or major damage through Hurricanes Rita or Katrina in the 13 Parishes suffering the most severe damage to their rental housing stocks. The process is designed to work as follows. Parish government officials will be asked to select a pool of LLT parcels to be targeted for re-development as first time homebuyer properties. These properties will be grouped together in clusters whenever possible in order to take advantage of economies of scale and to ensure that their development will have a significant positive impact on the area. The selected properties and commitments for any necessary CDBG subsidies will be offered through a competitive process to qualified developers, including nonprofit and for-profit organizations, that are able to provide a finished property that meets the Program's quality standards and is affordable to the pool on income eligible buyers. Upon completion, the properties will be sold at a market price set at the full cost of development, but the actual cost to the qualified first time homebuyers will be significantly less. The difference or gap will be provided in the form of a no interest, soft second mortgage to the purchaser. The amount of the soft second loan will be scaled to ensure that the actual cost of purchasing the property is affordable to eligible buyers taking into consideration prevailing interest rates, construction and operating costs, and industry standards for affordability, such as 30% of income for housing costs. Funding for an LLT rental property would range from \$10,000 to \$100,000. This soft second loan will be forgiven over time for the period the purchaser remains in the home. However, the program will be structured to provide recapture of benefits in the event of sale. For instance, if the new homeowner sells the property before their soft second loan is completely forgiven, the outstanding principal or a portion of this principal will be due on sale depending on whether the owner has realized a gain over this initial investment, i.e. his equity and the amount of the first mortgage that he took on in order to purchase the property. Purchasers will be selected based on a lottery system. The Parish government may elect to provide priorities to select groups of eligible purchasers, e.g. uniformed workers. Where appropriate, Parish governments may also elect to select a pool of LLT properties to be developed as affordable rental housing, including rent to own developments. Again, any properties developed through an LLT rental



initiative would also have to meet the basic requirements previously stated.

Location Description:

13 most disaster affected parishes.

Activity Progress Narrative:

Accomplishments Performance Measures

No Accomplishments Performance Measures found.

Beneficiaries Performance Measures

No Beneficiaries Performance Measures found.

Activity Locations

No Activity Locations found.

Other Funding Sources Budgeted - Detail

No Other Match Funding Sources Found

Other Funding Sources No Other Funding Sources Found Total Other Funding Sources



IEDU - 00020

Grantee Activity Number: Activity Title:

Lacoste Field House

| Activitiy Category: | Activity Status: | |
|--|--------------------------------------|---|
| Rehabilitation/reconstruction of public facilities | Under Way | |
| Project Number: | Project Title: | |
| 0024 | Infrastructure - Primary and Seco | ndary Education |
| Projected Start Date: | Projected End Date: | |
| 11/07/2008 | 05/26/2018 | |
| Benefit Type: | Completed Activity Actual E | nd Date: |
| Area () | | |
| National Objective: | Responsible Organization: | |
| Urgent Need | St. Bernard Parish School Board | |
| | | |
| Overall | Jul 1 thru Sep 30, 2011 | To Date |
| Total Projected Budget from All Sources | N/A | \$10,260,096.00 |
| Total Budget | \$0.00 | \$10,260,096.00 |
| Total Obligated | \$0.00 | \$10,260,096.00 |
| | + | $\psi_{10,200,000.00}$ |
| Total Funds Drawdown | \$0.00 | \$10,188,998.16 |
| Total Funds Drawdown Program Funds Drawdown | \$0.00 \$0.00 | |
| | · | \$10,188,998.16 |
| Program Funds Drawdown | \$0.00 | \$10,188,998.16 \$10,188,998.16 |
| Program Funds Drawdown Program Income Drawdown | \$0.00 \$0.00 | \$10,188,998.16 \$10,188,998.16 \$0.00 |
| Program Funds Drawdown Program Income Drawdown Program Income Received | \$0.00 \$0.00 \$0.00 | \$10,188,998.16 \$10,188,998.16 \$0.00 \$0.00 |
| Program Funds Drawdown Program Income Drawdown Program Income Received Total Funds Expended | \$0.00 \$0.00 \$0.00 \$0.00 | \$10,188,998.16 \$10,188,998.16 \$0.00 \$0.00 \$10,188,998.16 |

Activity Description:

This project consolidates the three pre-Katrina public high schools into one school, Chalmette High School. One of the aspects of this project is the building of a field house, which will incorporate an existing pool with expanded gym facilities to accommodate basketball, wrestling, and other sports.

Location Description:

1101 E. Judge Perez Drive, Chalmette, LA 70043

Activity Progress Narrative:

Construction Alberta Pate >Infrastructure Analyst >(225) 219-9600

| | This Report Period | Cumulative Actual Total / Expected |
|------------------------|--------------------|------------------------------------|
| | Total | Total |
| # of Public Facilities | 0 | 0/1 |



No Beneficiaries Performance Measures found.

Activity Locations

No Activity Locations found.

Other Funding Sources Budgeted - Detail

| Other Funding Sources | Amount |
|-----------------------------|----------------|
| FEMA Public Assistance | \$1,894,017.00 |
| Private Funds | \$1,500,000.00 |
| Total Other Funding Sources | \$0.00 |



IEDU - 00022 Ext. Window Repl. at Schreiver & West Park Elemen.

| Activitiy Category: | Activity Status: | |
|--|-------------------------------------|----------------|
| Rehabilitation/reconstruction of public facilities | Under Way | |
| Project Number: | Project Title: | |
| 0024 | Infrastructure - Primary and Secor | dary Education |
| Projected Start Date: | Projected End Date: | |
| 09/28/2009 | 07/04/2014 | |
| Benefit Type: | Completed Activity Actual End Date: | |
| Area() | | |
| National Objective: | Responsible Organization: | |
| Urgent Need | Terrebonne Parish School Board | |
| Overall | Jul 1 thru Sep 30, 2011 | To Date |
| Total Projected Budget from All Sources | N/A | \$916,690.00 |
| Total Budget | \$0.00 | \$916,690.00 |
| Total Obligated | \$0.00 | \$916,690.00 |
| Total Funds Drawdown | \$0.00 | \$916,690.00 |
| Program Funds Drawdown | \$0.00 | \$916,690.00 |
| Program Income Drawdown | \$0.00 | \$0.00 |
| Program Income Received | \$0.00 | \$0.00 |
| Total Funds Expended | \$0.00 | \$916,690.00 |
| Terrebonne Parish School Board | \$0.00 | \$916,690.00 |
| Match Contributed | \$0.00 | \$0.00 |

Activity Description:

This project replaces the windows at West Park and Schreiver Elementary Schools with hurricane-rated windows, as these schools will be used as shelters during a future disaster.

Location Description:

West Park Elementary, 7073 Park Avenue, Houma, LA 70364; Schreiver Elementary School, 2052 West Main Street, Schriever, LA 70395

Activity Progress Narrative:

Construction Alberta Pate >Infrastructure Analyst >(225) 219-9600

| | This Report Period | Cumulative Actual Total / Expected | |
|------------------------|--------------------|------------------------------------|--|
| | Total | Total | |
| # of Public Facilities | 0 | 0/2 | |



No Beneficiaries Performance Measures found.

Activity Locations

No Activity Locations found.

Other Funding Sources Budgeted - Detail

| Other Funding Sources | Amount |
|-----------------------------|--------------|
| Private Funds | \$130,120.00 |
| Total Other Funding Sources | \$0.00 |



IEDU - 00042 South Lafourche High School Panel Facade

| Activitiy Category: | Activity Status: | |
|--|-------------------------------------|----------------|
| Rehabilitation/reconstruction of public facilities | Under Way | |
| Project Number: | Project Title: | |
| 0024 | Infrastructure - Primary and Secon | dary Education |
| Projected Start Date: | Projected End Date: | |
| 11/18/2009 | 05/30/2014 | |
| Benefit Type: | Completed Activity Actual End Date: | |
| Area () | | |
| National Objective: | Responsible Organization: | |
| Urgent Need | Lafourche Parish School Board | |
| | | |
| Overall | Jul 1 thru Sep 30, 2011 | To Date |
| Total Projected Budget from All Sources | N/A | \$89,528.80 |
| Total Budget | \$0.00 | \$89,528.80 |
| Total Obligated | \$0.00 | \$89,528.80 |
| Total Funds Drawdown | \$0.00 | \$89,528.80 |
| Program Funds Drawdown | \$0.00 | \$89,528.80 |
| Program Income Drawdown | \$0.00 | \$0.00 |
| Program Income Received | \$0.00 | \$0.00 |
| Total Funds Expended | \$0.00 | \$89,528.80 |
| Lafourche Parish School Board | \$0.00 | \$89,528.80 |
| Match Contributed | \$0.00 | \$0.00 |

Activity Description:

This project brings back South Lafourche High School to pre-disaster function and capacity. This work involves 2470 Linear Feet of new caulk and backer between panels, providing a weather-tight wall system to ensure protection from the elements.

Location Description:

16911 East Main Street, Galliano, LA 70354

Activity Progress Narrative:

Construction Alberta Pate >Infrastructure Analyst >(225) 219-9600

| | This Report Period | Cumulative Actual Total / Expected |
|------------------------|--------------------|---|
| | Total | Total |
| # of Public Facilities | 0 | 0/1 |



No Beneficiaries Performance Measures found.

Activity Locations

No Activity Locations found.

Other Funding Sources Budgeted - Detail

| Other Funding Sources | Amount |
|-----------------------------|-------------|
| FEMA Public Assistance | \$38,855.91 |
| Total Other Funding Sources | \$0.00 |



IEDU - 00043 Central Office Repair Renovation

| Activitiy Category: | Activity Status: | |
|--|-------------------------------------|----------------------------|
| Rehabilitation/reconstruction of public facilities | Under Way | |
| Project Number: | Project Title: | |
| 0024 | Infrastructure - Primary and Secon | dary Education |
| Projected Start Date: | Projected End Date: | |
| 02/03/2009 | 05/19/2018 | |
| Benefit Type: | Completed Activity Actual End Date: | |
| Area () | | |
| National Objective: | Responsible Organization: | |
| Low/Mod | Bogalusa City School Board | |
| Overall | Jul 1 thru Son 20, 2011 | To Date |
| Total Projected Budget from All Sources | Jul 1 thru Sep 30, 2011 N/A | \$78.273.00 |
| Total Budget | \$0.00 | \$78,273.00 \$78,273.00 |
| Total Obligated | \$0.00 \$0.00 | \$78,273.00 \$78,273.00 |
| Total Funds Drawdown | \$0.00 \$0.00 | \$78,273.00 \$78,273.00 |
| Program Funds Drawdown | \$0.00 | \$78,273.00 |
| Program Income Drawdown | \$0.00 | \$0.00 |
| Program Income Received | \$0.00 | \$0.00 |
| Total Funds Expended | \$0.00 | \$78,273.00 |
| Bogalusa City School Board | \$0.00 | \$78,273.00 |
| Match Contributed | \$0.00 | \$0.00 |

Activity Description:

This project involves reimbursement funding for needed repairs to the interior and exterior of the Bogalusa City School System Central Office. The funding from the CDBG allocation will assist in covering costs of interior and exterior repair of the Central Office, including replacing of the lost roof, flooring, drywall, insulation, ceilings, wooden trim work, doors, bathroom fixtures, siding repair, lighting and electrical wiring, as well as replacement of HVAC ductwork and units.

Location Description:

1705 Sullivan Drive, Bogalusa, LA 70427

Activity Progress Narrative:

Construction Alberta Pate >Infrastructure Analyst >(225) 219-9600

| | This Report Period | Cumulative Actual Total / Expected |
|------------------------|--------------------|---|
| | Total | Total |
| # of Public Facilities | 0 | 0/1 |



No Beneficiaries Performance Measures found.

Activity Locations

No Activity Locations found.

Other Funding Sources Budgeted - Detail

| Other Funding Sources | Amount |
|-----------------------------|--------------|
| Private Funds | \$851,385.00 |
| Total Other Funding Sources | \$0.00 |



IEDU - 00044 Craig Elementary School

| Activitiy Category: | Activity Status: | |
|--|-------------------------------------|-----------------|
| Rehabilitation/reconstruction of public facilities | Under Way | |
| Project Number: | Project Title: | |
| 0024 | Infrastructure - Primary and Second | ndary Education |
| Projected Start Date: | Projected End Date: | |
| 10/24/2008 | 11/01/2011 | |
| Benefit Type: Area() | Completed Activity Actual End Date: | |
| National Objective: | Responsible Organization: | |
| Low/Mod | Louisiana Department of Education | |
| Overall | Jul 1 thru Sep 30, 2011 | To Date |
| Total Projected Budget from All Sources | N/A | \$14,692,683.32 |
| Total Budget | \$0.00 | \$14,692,683.32 |
| Total Obligated | \$0.00 | \$16,895,634.00 |
| Total Funds Drawdown | \$34,903.80 | \$14,688,805.12 |
| Program Funds Drawdown | \$34,903.80 | \$14,688,805.12 |
| Program Income Drawdown | \$0.00 | \$0.00 |
| Program Income Received | \$0.00 | \$0.00 |
| Total Funds Expended | \$34,903.80 | \$14,688,805.12 |
| Louisiana Department of Education | \$34,903.80 | \$14,688,805.12 |
| Match Contributed | \$0.00 | \$0.00 |

Activity Description:

This project seeks to return Craig Elementary to an operational status and help alleviate that burden on other schools in the City of New Orleans. Extensive work will be completed in several phases. The first stage is selective demolition and remediation of compromised areas of the structure. Secondly, renovation will be undertaken for the public facility in such areas as replacement and/or repair of the roof, windows, restrooms, concrete slab, a new kitchen, among other things. Finally, under public services, funding will be provided for a folding performance stage, modern kitchen equipment, and stackable washer/driers.

Location Description:

1423 St. Phillip St., New Orleans, LA 70116

Activity Progress Narrative:

\$34,903.80 was expended the 3rd quarter of 2011 for construction of Craig Elementary School Improvements. Keith Gautreau >Infrastructure Analyst >(225) 219-9600

Accomplishments Performance Measures

No Accomplishments Performance Measures found.



No Beneficiaries Performance Measures found.

Activity Locations

No Activity Locations found.

Other Funding Sources Budgeted - Detail

No Other Match Funding Sources Found

Other Funding Sources No Other Funding Sources Found Total Other Funding Sources



IEDU - 00047 Chalmette High School Elevated Walkway and Clinic

| Activitiy Category: | Activity Status: | |
|--|-------------------------------------|-----------------|
| Rehabilitation/reconstruction of public facilities | Under Way | |
| Project Number: | Project Title: | |
| 0024 | Infrastructure - Primary and Seco | ndary Education |
| Projected Start Date: | Projected End Date: | |
| 01/26/2009 | 09/13/2014 | |
| Benefit Type: Area() | Completed Activity Actual End Date: | |
| National Objective: | Responsible Organization: | |
| Urgent Need | St. Bernard Parish School Board | |
| Overall | Jul 1 thru Sep 30, 2011 | To Date |
| Total Projected Budget from All Sources | N/A | \$5,053,295.00 |
| Total Budget | \$0.00 | \$5,053,295.00 |
| Total Obligated | \$0.00 | \$5,053,295.00 |
| Total Funds Drawdown | \$0.00 | \$4,776,610.00 |
| Program Funds Drawdown | \$0.00 | \$4,776,610.00 |
| Program Income Drawdown | \$0.00 | \$0.00 |
| Program Income Received | \$0.00 | \$0.00 |
| Total Funds Expended | \$0.00 | \$4,776,610.00 |
| St. Bernard Parish School Board | \$0.00 | \$4,776,610.00 |
| Match Contributed | \$0.00 | \$0.00 |

Activity Description:

This project constructs an elevated walkway across E. Judge Perez Drive, a heavily traveled four lane boulevard. The expanded Chalmette high school has facilities on both sides of the highway, and students will need to cross the boulevard several times througout the day for school classes and activities. Additionally, this project funds a clinic to serve the health and medical needs for the expanded school population for the consolidated high school.

Location Description:

1101 E. Judge Perez Drive, Chalmette, LA 70043

Activity Progress Narrative:

Construction Alberta Pate >Infrastructure Analyst >(225) 219-9600

| | This Report Period | Cumulative Actual Total / Expected |
|------------------------|--------------------|------------------------------------|
| | Total | Total |
| # of Public Facilities | 0 | 1/1 |



No Beneficiaries Performance Measures found.

Activity Locations

No Activity Locations found.

Other Funding Sources Budgeted - Detail

No Other Match Funding Sources Found

| Other Funding Sources | |
|-----------------------|--|
| Private Funds | |

Total Other Funding Sources

Amount \$1,000,000.00

\$0.00



IEDU - 00048 Thomas Elementary Classroom Additions

| Activitiy Category: | Activity Status: | |
|--|------------------------------------|----------------|
| Rehabilitation/reconstruction of public facilities | Under Way | |
| Project Number: | Project Title: | |
| 0024 | Infrastructure - Primary and Secon | dary Education |
| Projected Start Date: | Projected End Date: | |
| 03/20/2009 | 07/14/2014 | |
| Benefit Type: Area() | Completed Activity Actual En | d Date: |
| National Objective: | Responsible Organization: | |
| Urgent Need | Washington Parish School System | |
| Overall | Jul 1 thru Sep 30, 2011 | To Date |
| Total Projected Budget from All Sources | N/A | \$126,492.00 |
| Total Budget | \$0.00 | \$126,492.00 |
| Total Obligated | \$0.00 | \$126,492.00 |
| Total Funds Drawdown | \$0.00 | \$126,492.00 |
| Program Funds Drawdown | \$0.00 | \$126,492.00 |
| Program Income Drawdown | \$0.00 | \$0.00 |
| Program Income Received | \$0.00 | \$0.00 |
| Total Funds Expended | \$0.00 | \$126,492.00 |

\$0.00

\$0.00

Location Description:

Washington Parish School System

3034 Hwy. 424, Franklinton, LA 70438

Activity Progress Narrative:

Construction Alberta Pate >Infrastructure Analyst >(225) 219-9600

Match Contributed

Activity Description:

Accomplishments Performance Measures

accommodate the increase in the student population following Hurricane Katrina.

| | This Report Period | Cumulative Actual Total / Expected |
|------------------------|--------------------|------------------------------------|
| | Total | Total |
| # of Public Facilities | 0 | 0/1 |

This project reimburses Washington Parish School Board's Operation and Maintenance Budget for a portion of the costs incurred in the conversion of the Thomas Elementary School Auditorium/Gymnasium into nine (9) additional classrooms to

\$126,492.00

\$0.00



No Beneficiaries Performance Measures found.

Activity Locations

No Activity Locations found.

Other Funding Sources Budgeted - Detail

| Other Funding Sources | Amount |
|-----------------------------|----------------|
| Private Funds | \$4,174,420.31 |
| Total Other Funding Sources | \$0.00 |



IEDU - 00050 LeBlanc Elementary School

| Activitiy Category: | Activity Status: | |
|--|-------------------------------------|-------------------|
| Rehabilitation/reconstruction of public facilities | Under Way | |
| Project Number: | Project Title: | |
| 0024 | Infrastructure - Primary and Sec | condary Education |
| Projected Start Date: | Projected End Date: | |
| 03/12/2009 | 07/24/2018 | |
| Benefit Type: Area () | Completed Activity Actual End Date: | |
| National Objective: | Responsible Organization: | |
| Urgent Need | Vermilion Parish School Board | |
| Overall | Jul 1 thru Sep 30, 2011 | To Date |
| Total Projected Budget from All Sources | N/A | \$2,501,357.59 |
| Total Budget | \$0.00 | \$2,501,357.59 |
| Total Obligated | \$0.00 | \$9,221,458.00 |
| Total Funds Drawdown | \$404,069.69 | \$1,477,578.02 |
| Program Funds Drawdown | \$404,069.69 | \$1,477,578.02 |
| Program Income Drawdown | \$0.00 | \$0.00 |
| Program Income Received | \$0.00 | \$0.00 |
| Total Funds Expended | \$404,069.69 | \$1,477,578.02 |
| Vermilion Parish School Board | \$404,069.69 | \$1,477,578.02 |
| Match Contributed | \$0.00 | \$0.00 |

Activity Description:

This project constructs a new elementary school to serve the needs of the relocated residents of Vermilion Parish, LeBlanc Elementary. This 103,000 sq. ft. facility will include classrooms, administrative offices, a library, a fine arts area, mini-gym with stage, cafeteria, and support spaces.

Location Description:

4511 East Louisiana Highway 338, Abbeville, LA 70510

Activity Progress Narrative:

\$404,069.69 was expended the 3rd quarter of 2011 for construction of the LeBlanc Elementary School. Keith Gautreau >Infrastructure Analyst >(225) 219-9600

Accomplishments Performance Measures

No Accomplishments Performance Measures found.



No Beneficiaries Performance Measures found.

Activity Locations

No Activity Locations found.

Other Funding Sources Budgeted - Detail

| Other Funding Sources | Amount |
|-----------------------------|----------------|
| FEMA Public Assistance | \$6,203,608.39 |
| Private Funds | \$2,823,372.61 |
| Total Other Funding Sources | \$0.00 |



| Activitiy Category: | Activity Status: | |
|--|-------------------------------------|--------------------------------|
| Rehabilitation/reconstruction of public facilities | Under Way | |
| Project Number: | Project Title: | |
| 0024 | Infrastructure - Primary and Seco | ndary Education |
| Projected Start Date: | Projected End Date: | |
| 10/12/2009 | 07/14/2014 | |
| Benefit Type: Area() | Completed Activity Actual End Date: | |
| National Objective: | Responsible Organization: | |
| Urgent Need | Tangipahoa Parish School System | |
| Overall Total Projected Budget from All Sources | Jul 1 thru Sep 30, 2011 N/A | To Date \$124,810.00 |
| Total Budget | \$0.00 | \$124,810.00 |
| Total Obligated | \$0.00 | \$124,810.00 |
| Total Funds Drawdown | \$0.00 | \$124,810.00 |
| Program Funds Drawdown | \$0.00 | \$124,810.00 |
| Program Income Drawdown | \$0.00 | \$0.00 |
| Program Income Received | \$0.00 | \$0.00 |
| Total Funds Expended | \$0.00 | \$124,810.00 |
| Tangipahoa Parish School System | \$0.00 | \$124,810.00 |
| Match Contributed | \$0.00 | \$0.00 |

Activity Description:

This project reimburses the cost of purchasing thirteen (13) modular classroom units from FEMA, from whom Tangipahoa Parish School System was leasing the modulars for (4) four years. These modular units are located at 12 schools around Tangipahoa Parish.

Location Description:

Amite Elementary, 301 Vernon Avenue, Amite, LA 70422; Champ Cooper Elementary, 42530 Highway 445, Ponchatoula, LA 70454; D. C. Reeves Elementary, 18026 Sisters Road, Ponchatoula, LA 70454; Hammond High School, 45168 River Road, Hammond, LA 70401; Loranger Elementary, 54101 Martin St., Loranger, LA 70446; Loranger High School, 19404 Hiatt Street, Loranger, LA 70446; Loranger Middle School, 54123 Allman Street, Loranger, LA 70446; Midway Elementary, 48405 Hwy. 51 N, Natalbany, LA 70451; Natalbany Elementary, 47370 Morrison Blvd., Natalbany, LA 70451; O. W. Dillon Elementary, 1541 C. B. Temple Road, Kentwood, LA 70444; Tucker Elementary, 310 S. 3rd St., Ponchatoula, LA 70454; Woodland Park Elementary, 1000 Range Road, Hammond, LA 70403

Activity Progress Narrative:

Construction Alberta Pate >Infrastructure Analyst >(225) 219-9600

Accomplishments Performance Measures



Total

Cumulative Actual Total / Expected Total



No Beneficiaries Performance Measures found.

Activity Locations

No Activity Locations found.

Other Funding Sources Budgeted - Detail

| Other Funding Sources | Amount |
|-----------------------------|--------------|
| FEMA Public Assistance | \$582,235.00 |
| Total Other Funding Sources | \$0.00 |





IEDU - 00052 Generator Reimbursement

| Activitiy Category: | Activity Status: | |
|--|-------------------------------------|-------------------|
| Rehabilitation/reconstruction of public facilities | Under Way | |
| Project Number: | Project Title: | |
| 0024 | Infrastructure - Primary and Sec | condary Education |
| Projected Start Date: | Projected End Date: | |
| 10/02/2009 | 07/14/2014 | |
| Benefit Type: Area () | Completed Activity Actual End Date: | |
| National Objective: | Responsible Organization: | |
| Urgent Need | Tangipahoa Parish School System | |
| Overall | Jul 1 thru Sep 30, 2011 | To Date |
| Total Projected Budget from All Sources | N/A | \$176,176.80 |
| Total Budget | \$0.00 | \$176,176.80 |
| Total Obligated | \$0.00 | \$176,176.80 |
| Total Funds Drawdown | \$0.00 | \$176,176.80 |
| Program Funds Drawdown | \$0.00 | \$176,176.80 |
| Program Income Drawdown | \$0.00 | \$0.00 |
| Program Income Received | \$0.00 | \$0.00 |

Match Contributed

Total Funds Expended

Tangipahoa Parish School System

Activity Description:

This project reimburses the cost to the Tangipahoa Parish School Board of purchasing and installation of three generators for three school facilities.

\$0.00

\$0.00

\$0.00

Location Description:

Tangipahoa Parish Schools Central Office Facility and Maintenance Facility, 59656 Puleston Road, Amite, LA 70422, and Hammond Westside Primary School, 2500 Westpark Avenue, Hammond, LA 70403

Activity Progress Narrative:

Construction Alberta Pate >Infrastructure Analyst >(225) 219-9600

Accomplishments Performance Measures

| | This Report Period | Cumulative Actual Total / Expected |
|------------------------|--------------------|------------------------------------|
| | Total | Total |
| # of Public Facilities | 0 | 0/1 |

\$176,176.80

\$176,176.80

\$0.00



No Beneficiaries Performance Measures found.

Activity Locations

No Activity Locations found.

Other Funding Sources Budgeted - Detail

No Other Match Funding Sources Found

Other Funding Sources No Other Funding Sources Found Total Other Funding Sources



IEDU - 00053 Belle Chasse Primary Parking Lot

| Activitiy Category: | Activity Status: | |
|--|--|-------------|
| Rehabilitation/reconstruction of public facilities | Under Way | |
| Project Number: | Project Title: | |
| 0024 | Infrastructure - Primary and Secondary Education | |
| Projected Start Date: | Projected End Date: | |
| 09/01/2009 | 07/14/2014 | |
| Benefit Type: Area() | Completed Activity Actual End Date: | |
| National Objective: | Responsible Organization: | |
| Urgent Need | Plaquemines Parish School Board | |
| Overall | Jul 1 thru Sep 30, 2011 | To Date |
| Total Projected Budget from All Sources | N/A | \$94,278.00 |
| Total Budget | \$0.00 | \$94,278.00 |
| Total Obligated | \$0.00 | \$94,278,00 |

| Overall | Jul 1 thru Sep 30, 2011 | To Date |
|---|-------------------------|-------------|
| Total Projected Budget from All Sources | N/A | \$94,278.00 |
| Total Budget | \$0.00 | \$94,278.00 |
| Total Obligated | \$0.00 | \$94,278.00 |
| Total Funds Drawdown | \$0.00 | \$94,278.00 |
| Program Funds Drawdown | \$0.00 | \$94,278.00 |
| Program Income Drawdown | \$0.00 | \$0.00 |
| Program Income Received | \$0.00 | \$0.00 |
| Total Funds Expended | \$0.00 | \$94,278.00 |
| Plaquemines Parish School Board | \$0.00 | \$94,278.00 |
| Match Contributed | \$0.00 | \$0.00 |
| | | |

Activity Description:

This project is a reimbursement of expenses incurred in the construction of a new parking lot at the Belle Chasse Primary School.

Location Description:

539 F. Edward Hebert Boulevard, Belle Chasse, LA 70037

Activity Progress Narrative:

Construction Alberta Pate >Infrastructure Analyst >(225) 219-9600

| | This Report Period | Cumulative Actual Total / Expected |
|------------------------|--------------------|------------------------------------|
| | Total | Total |
| # of Public Facilities | 0 | 0/1 |



No Beneficiaries Performance Measures found.

Activity Locations

No Activity Locations found.

Other Funding Sources Budgeted - Detail

No Other Match Funding Sources Found

Other Funding Sources No Other Funding Sources Found Total Other Funding Sources





| Activitiy Category: | Activity Status: | |
|--|-------------------------------------|-------------------|
| Rehabilitation/reconstruction of public facilities | Under Way | |
| Project Number: | Project Title: | |
| 0024 | Infrastructure - Primary and Sec | condary Education |
| Projected Start Date: | Projected End Date: | |
| 08/14/2009 | 09/06/2012 | |
| Benefit Type: Area() | Completed Activity Actual End Date: | |
| National Objective: | Responsible Organization: | |
| Urgent Need | Calcasieu Parish School Board | |
| Overall | Jul 1 thru Sep 30, 2011 | To Date |
| Total Projected Budget from All Sources | N/A | \$1,175,527.00 |
| Total Budget | \$0.00 | \$1,175,527.00 |
| Total Obligated | \$0.00 | \$1,175,527.00 |
| Total Funds Drawdown | \$0.00 | \$1,175,527.00 |
| Program Funds Drawdown | \$0.00 | \$1,175,527.00 |
| Program Income Drawdown | \$0.00 | \$0.00 |
| Program Income Received | \$0.00 | \$0.00 |
| Total Funds Expended | \$0.00 | \$1,175,527.00 |
| Calcasieu Parish School Board | \$0.00 | \$1,175,527.00 |
| Match Contributed | \$0.00 | \$0.00 |

Activity Description:

This project relocates the school lunch administration offices of the Calcasieu Parish School Board, and is a continuation of the consolidation of numerous support departments of the School Board as a result of Hurricane Rita. The goal of the project is to consolidate and centralize all school system offices to increase the ability to manage and control operations more effectively and efficiently.

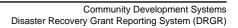
Location Description:

3310 Broad Street, Lake Charles, LA 70601

Activity Progress Narrative:

Construction Alberta Pate >Infrastructure Analyst >(225) 219-9600

| | This Report Period | Cumulative Actual Total / Expected |
|------------------------|--------------------|------------------------------------|
| | Total | Total |
| # of Public Facilities | 0 | 0/1 |





No Beneficiaries Performance Measures found.

Activity Locations

No Activity Locations found.

Other Funding Sources Budgeted - Detail

No Other Match Funding Sources Found

| Other Funding Sources | | |
|-----------------------|--|--|
| Private Funds | | |

Total Other Funding Sources

Amount \$1,000,000.00

\$0.00



| Activitiy Category: | Activity Status: | |
|--|-------------------------------------|-----------------|
| Rehabilitation/reconstruction of public facilities | Under Way | |
| Project Number: | Project Title: | |
| 0024 | Infrastructure - Primary and Secor | ndary Education |
| Projected Start Date: | Projected End Date: | |
| 02/04/2009 | 01/30/2012 | |
| Benefit Type: Area() | Completed Activity Actual End Date: | |
| National Objective: | Responsible Organization: | |
| Urgent Need | St. Bernard Parish School Board | |
| Overall | Jul 1 thru Sep 30, 2011 | To Date |
| Total Projected Budget from All Sources | N/A | \$17,631,275.77 |
| Total Budget | \$0.00 | \$17,631,275.77 |
| Total Obligated | \$0.00 | \$17,631,275.77 |
| Total Funds Drawdown | \$0.00 | \$17,009,824.66 |
| Program Funds Drawdown | \$0.00 | \$17,009,824.66 |
| Program Income Drawdown | \$0.00 | \$0.00 |
| Program Income Received | \$0.00 | \$0.00 |
| Total Funds Expended | \$0.00 | \$17,009,824.66 |
| St. Bernard Parish School Board | \$0.00 | \$17,009,824.66 |
| Match Contributed | \$0.00 | \$0.00 |

Activity Description:

This project will include a parking area addition, street access and a 88,390 sq. ft. structure, along with many of the supporting frameworks, such as mechanical, electrical, and plumbing systems. This cultural arts center will provide a library, theater, lecture hall, dance, music and other cultural arts activities for the two campuses of Chalmette High School and create additional cultural arts educational opportunities for students and faculty. Additionally, this project provides library services for the St. Bernard Parish community.

Location Description:

1101 E. Judge Perez Drive, Chalmette, LA 70043

Activity Progress Narrative:

Construction Alberta Pate >Infrastructure Analyst >(225) 219-9600

| | This Report Period | Cumulative Actual Total / Expected |
|------------------------|--------------------|------------------------------------|
| | Total | Total |
| # of Public Facilities | 0 | 0/1 |



No Beneficiaries Performance Measures found.

Activity Locations

No Activity Locations found.

Other Funding Sources Budgeted - Detail

| Other Funding Sources | Amount |
|-----------------------------|----------------|
| FEMA Public Assistance | \$9,000,000.00 |
| Private Funds | \$4,800,000.00 |
| Total Other Funding Sources | \$0.00 |



IEDU - 00057 Head Start Facility Improvements

| Activitiy Category: | Activity Status: | |
|--|--|--------------|
| Rehabilitation/reconstruction of public facilities | Under Way | |
| Project Number: | Project Title: | |
| 0024 | Infrastructure - Primary and Secondary Education | |
| Projected Start Date: | Projected End Date: | |
| 09/15/2010 | 11/14/2013 | |
| Benefit Type: Area() | Completed Activity Actual End Date: | |
| National Objective: | Responsible Organization: | |
| Low/Mod | Plaquemines Parish School Board | |
| Overall | Jul 1 thru Sep 30, 2011 | To Date |
| Total Projected Budget from All Sources | N/A | \$607,039.03 |
| Total Budget | \$0.00 | \$607,039.03 |
| Total Obligated | \$0.00 | \$611,231.00 |
| Total Funds Drawdown | \$31,542.00 | \$31,542.00 |
| Program Funds Drawdown | \$31,542.00 | \$31,542.00 |
| Program Income Drawdown | \$0.00 | \$0.00 |
| Program Income Received | \$0.00 | \$0.00 |
| Total Funds Expended | \$31,542.00 | \$31,542.00 |
| Plaquemines Parish School Board | \$31,542.00 | \$31,542.00 |
| Match Contributed | \$0.00 | \$0.00 |

Activity Description:

This project provides the Head Start Facility in Belle Chasse with an improved, medium duty driveway, sidewalks and drainage features as needed for student and staff access. The funding from this grant will complement and complete the work on the Head Start Facility in Belle Chasse. This is a LMI-Limited Clientele project, as the students served will be low to moderate income.

Location Description:

539 F. Edward Hebert Boulevard, Belle Chasse, LA 70039

Activity Progress Narrative:

\$31,542.00 was expended the 3rd quarter of 2011 for design of the Head Start Facility Improvements. Alberta Pate >Infrastructure Analyst >(225) 219-9600

Accomplishments Performance Measures

No Accomplishments Performance Measures found.

No Beneficiaries Performance Measures found.

Activity Locations

No Activity Locations found.

Other Funding Sources Budgeted - Detail

No Other Match Funding Sources Found

Other Funding Sources No Other Funding Sources Found Total Other Funding Sources



IEDU - 00058 Woodland Office Building Elevator

| Activitiy Category: | Activity Status: | |
|--|--|--------------|
| Rehabilitation/reconstruction of public facilities | Planned | |
| Project Number: | Project Title: | |
| 0024 | Infrastructure - Primary and Secondary Education | |
| Projected Start Date: | Projected End Date: | |
| 07/12/2010 | 02/20/2013 | |
| Benefit Type: Area () | Completed Activity Actual End Date: | |
| National Objective: | Responsible Organization: | |
| Low/Mod | Plaquemines Parish School Board | |
| Overall | Jul 1 thru Sep 30, 2011 | To Date |
| Total Projected Budget from All Sources | N/A | \$491,482.00 |
| Total Budget | \$0.00 | \$491,482.00 |
| Total Obligated | \$0.00 | \$491,482.00 |
| Total Funds Drawdown | \$78,033.45 | \$113,498.45 |
| Program Funds Drawdown | \$78,033.45 | \$113,498.45 |
| Program Income Drawdown | \$0.00 | \$0.00 |
| Program Income Received | \$0.00 | \$0.00 |
| Total Funds Expended | \$78,033.45 | \$113,498.45 |
| Plaquemines Parish School Board | \$78,033.45 | \$113,498.45 |
| Match Contributed | \$0.00 | \$0.00 |

Activity Description:

The purpose of this project is to provide the Plaquemines Parish School Board Woodland Office Building with a turnkey ADA compliant vertical transportation system that is necessary to link office areas and facilities on the upper level with those located on the first floor of the building. Additionally, this project is required to attain the necessary code compliance for the intended use of the replacement facility.

Location Description:

1484 Woodland Highway, Belle Chasse, LA 70039

Activity Progress Narrative:

\$78,033.45 was expended the 3rd quarter of 2011 for design and construction of the Woodland Office Elevator Installation Park Elementary. Alberta Pate >Infrastructure Analyst >(225) 219-9600

Accomplishments Performance Measures

No Accomplishments Performance Measures found.

No Beneficiaries Performance Measures found.

Activity Locations

No Activity Locations found.

Other Funding Sources Budgeted - Detail

No Other Match Funding Sources Found

Other Funding Sources No Other Funding Sources Found Total Other Funding Sources



IEDU - 00059 Luling Elementary School Land Lab

| Activitiy Category: | Activity Status: | |
|--|--|--------------|
| Rehabilitation/reconstruction of public facilities | Under Way | |
| Project Number: | Project Title: | |
| 0024 | Infrastructure - Primary and Secondary Education | |
| Projected Start Date: | Projected End Date: | |
| 09/03/2010 | 09/03/2013 | |
| Benefit Type: Area() | Completed Activity Actual End Date: | |
| National Objective: | Responsible Organization: | |
| Slums and Blight | St. Charles Parish School Board | |
| Overall | Jul 1 thru Sep 30, 2011 | To Date |
| Total Projected Budget from All Sources | N/A | \$934,827.00 |
| Total Budget | \$0.00 | \$934,827.00 |
| Total Obligated | \$0.00 | \$934,827.00 |
| Total Funds Drawdown | \$5,519.27 | \$23,667.42 |
| Program Funds Drawdown | \$5,519.27 | \$23,667.42 |
| Program Income Drawdown | \$0.00 | \$0.00 |
| Program Income Received | \$0.00 | \$0.00 |
| Total Funds Expended | \$5,519.27 | \$23,667.42 |
| St. Charles Parish School Board | \$5,519.27 | \$23,667.42 |
| Match Contributed | \$0.00 | \$0.00 |

Activity Description:

This project will fund the design and construction of a new permanent building [approximately thirty-five hundred (3500) square feet] to house the St. Charles Luling Elementary School Land Lab and replace the portable structure that was severely damaged by Hurricane Katrina.

Location Description:

904 Sugarhouse Road, Luling, LA 70070

Activity Progress Narrative:

\$5,519.27 was expended the 3rd quarter of 2011 for design of the Luling Elementary School Land Lab. Alberta Pate >Infrastructure Analyst >(225) 219-9600

Accomplishments Performance Measures

No Accomplishments Performance Measures found.



No Beneficiaries Performance Measures found.

Activity Locations

No Activity Locations found.

Other Funding Sources Budgeted - Detail

No Other Match Funding Sources Found

| Other Funding Sources | Amount |
|-----------------------------|-------------|
| FEMA Public Assistance | \$19,528.00 |
| Total Other Funding Sources | \$0.00 |



IEDU - 00060 South Cameron High School Vo-Tech Building

| Activitiy Category: | Activity Status: | |
|--|-------------------------------------|----------------|
| Rehabilitation/reconstruction of public facilities | Under Way | |
| Project Number: | Project Title: | |
| 0024 | Infrastructure - Primary and Secon | dary Education |
| Projected Start Date: | Projected End Date: | |
| 10/23/2009 | 05/16/2014 | |
| Benefit Type: Area() | Completed Activity Actual End Date: | |
| | | |
| National Objective: | Responsible Organization: | |
| Urgent Need | Cameron Parish School Board | |
| Overall | Jul 1 thru Sep 30, 2011 | To Date |
| Total Projected Budget from All Sources | N/A | \$1,445,499.68 |
| Total Budget | \$0.00 | \$1,445,499.68 |
| Total Obligated | \$0.00 | \$1,500,943.00 |
| Total Funds Drawdown | \$0.00 | \$1,445,499.68 |
| Program Funds Drawdown | \$0.00 | \$1,445,499.68 |
| Program Income Drawdown | \$0.00 | \$0.00 |
| Program Income Received | \$0.00 | \$0.00 |
| Total Funds Expended | \$0.00 | \$1,445,499.68 |
| Cameron Parish School Board | \$0.00 | \$1,445,499.68 |
| Match Contributed | \$0.00 | \$0.00 |

Activity Description:

This project consists of the construction of the new South Cameron High School Vocational Educational Technical Building in Grand Chenier, Louisiana. The 110' x 58' pre-engineered metal building is approximately 5,105 sq. ft. (gross), and will include a classroom, office, restrooms, vestibule, book room and lab. Additionally, this facility will be ADA accessible.

Location Description:

753 Oak Grove Parkway, Grand Chenier, LA 70643

Activity Progress Narrative:

Construction Alberta Pate >Infrastructure Analyst >(225) 219-9600

Accomplishments Performance Measures

| | This Report Period | Cumulative Actual Total / Expected |
|------------------------|--------------------|------------------------------------|
| | Total | Total |
| # of Public Facilities | 0 | 0/1 |



No Beneficiaries Performance Measures found.

Activity Locations

No Activity Locations found.

Other Funding Sources Budgeted - Detail

No Other Match Funding Sources Found

Other Funding Sources No Other Funding Sources Found Total Other Funding Sources



IEDU - 00062 South Plaquemines High School Access Bridge

Activitiy Category:

Rehabilitation/reconstruction of a public improvement

Project Number:

0024

Projected Start Date:

07/06/2010

Benefit Type: Area ()

National Objective: Urgent Need

Activity Status: Under Way Project Title: Infrastructure - Primary and Secondary Education Projected End Date: 11/13/2013 Completed Activity Actual End Date:

Responsible Organization:

Plaquemines Parish School Board

| Overall Total Projected Budget from All Sources | Jul 1 thru Sep 30, 2011 N/A | To Date \$1,081,158.00 |
|---|--------------------------------|----------------------------------|
| Total Budget | \$0.00 | \$1,081,158.00 |
| Total Obligated Total Funds Drawdown | \$0.00 \$8,692.00 | \$849,700.20 \$39,442.00 |
| Program Funds Drawdown | \$8,692.00 | \$39,442.00 |
| Program Income Drawdown Program Income Received | \$0.00 \$0.00 | \$0.00 \$0.00 |
| Total Funds Expended | \$8,692.00 | \$39,442.00 |
| Plaquemines Parish School Board | \$8,692.00 | \$39,442.00 |
| Match Contributed | \$0.00 | \$0.00 |

Activity Description:

This project will enable construction of an access bridge from Highway 23 over a drainage canal to the new South Plaquemines High School campus. The construction of this access bridge to the campus will accommodate the increased number of students and teachers as well as provide additional access for emergency vehicles to the campus.

Location Description:

34158 Highway 11, Buras, LA 70041

Activity Progress Narrative:

\$8,692.00 was expended the 3rd quarter of 2011 for design of the South Plaquemines High School Access Bridge. Alberta Pate >Infrastructure Analyst >(225) 219-9600

Accomplishments Performance Measures



No Beneficiaries Performance Measures found.

Activity Locations

No Activity Locations found.

Other Funding Sources Budgeted - Detail

No Other Match Funding Sources Found

Other Funding Sources No Other Funding Sources Found Total Other Funding Sources



IEDU - 00064 Phoenix High School Access Bridge

Activitiy Category:

Rehabilitation/reconstruction of a public improvement

Project Number:

0024

Projected Start Date:

07/06/2010

Benefit Type: Area ()

National Objective: Low/Mod

Activity Status: Under Way Project Title: Infrastructure - Primary and Secondary Education Projected End Date: 11/14/2013 Completed Activity Actual End Date:

Responsible Organization:

Plaquemines Parish School Board

| Overall Total Projected Budget from All Sources | Jul 1 thru Sep 30, 2011 N/A | To Date \$734,233.59 |
|---|---------------------------------------|--------------------------------|
| Total Budget | \$0.00 | \$734,233.59 \$734,233.59 |
| Total Obligated Total Funds Drawdown | \$0.00 \$16.752.00 | \$734,233.59 \$35,098.48 |
| Program Funds Drawdown | \$16,752.00 | \$35,098.48 |
| Program Income Drawdown Program Income Received | \$0.00 \$0.00 | \$0.00 \$0.00 |
| Total Funds Expended | \$16,752.00 | \$35,098.48 |
| Plaquemines Parish School Board | \$16,752.00 | \$35,098.48 |
| Match Contributed | \$0.00 | \$0.00 |

Activity Description:

This project enables the construction of an access bridge from Highway 39 over a drainage canal to the new Phoenix High School campus. The construction of the access bridge to the campus will accommodate the increased number of students and teachers as well as provide additional access for emergency vehicles to the campus.

Location Description:

13073 Highway 15, Braithwaite, LA 70040

Activity Progress Narrative:

\$16,752.00 was expended the 3rd quarter of 2011 for design of the Phoenix High School Access Bridge. Alberta Pate >Infrastructure Analyst >(225) 219-9600

Accomplishments Performance Measures



No Beneficiaries Performance Measures found.

Activity Locations

No Activity Locations found.

Other Funding Sources Budgeted - Detail

No Other Match Funding Sources Found

Other Funding Sources No Other Funding Sources Found Total Other Funding Sources



IEDU - 00065 Live Oak Elementary (2)

| Activitiy Category: | Activity Status: | |
|--|-------------------------------------|-----------------|
| Rehabilitation/reconstruction of public facilities | Under Way | |
| Project Number: | Project Title: | |
| 0024 | Infrastructure - Primary and Seco | ndary Education |
| Projected Start Date: | Projected End Date: | |
| 09/29/2009 | 09/29/2012 | |
| Benefit Type: Area () | Completed Activity Actual End Date: | |
| National Objective: | Responsible Organization: | |
| Low/Mod | Louisiana Department of Education | |
| Overall | Jul 1 thru Sep 30, 2011 | To Date |
| Total Projected Budget from All Sources | N/A | \$1,084,783.00 |
| Total Budget | \$0.00 | \$1,084,783.00 |
| Total Obligated | \$0.00 | \$1,084,783.00 |
| Total Funds Drawdown | \$64,371.95 | \$741,135.36 |
| Program Funds Drawdown | \$64,371.95 | \$741,135.36 |
| Program Income Drawdown | \$0.00 | \$0.00 |
| Program Income Received | \$0.00 | \$0.00 |
| Total Funds Expended | \$64,371.95 | \$741,135.36 |
| Louisiana Department of Education | \$64,371.95 | \$741,135.36 |
| Match Contributed | \$0.00 | \$0.00 |

Activity Description:

This project continues the repairs and restoration of Live Oak Elementary and brings it back to its pre-Katrina condition.

Location Description:

3128 Constance Street, New Orleans, LA 70115

Activity Progress Narrative:

\$64,371.95 was expended the 3rd quarter of 2011 for construction of Live Oak Elementary School. Keith Gautreau >Infrastructure Analyst >(225) 219-9600

Accomplishments Performance Measures





No Beneficiaries Performance Measures found.

Activity Locations

No Activity Locations found.

Other Funding Sources Budgeted - Detail

No Other Match Funding Sources Found

| Other Funding Sources | Amount |
|-----------------------------|-------------|
| Private Funds | \$76,154.00 |
| Total Other Funding Sources | \$0.00 |



IEDU - 00067 Salmen High School

| Activitiy | Category: |
|-----------|-----------|
|-----------|-----------|

Rehabilitation/reconstruction of public facilities

Project Number:

0024

Projected Start Date:

07/06/2010

Benefit Type: Area ()

National Objective: Slums and Blight Activity Status: Planned Project Title: Infrastructure - Primary and Secondary Education Projected End Date: 07/13/2014 Completed Activity Actual End Date:

Responsible Organization:

St. Tammany Parish School Board

| Overall | Jul 1 thru Sep 30, 2011 | To Date |
|---|-------------------------|----------------|
| Total Projected Budget from All Sources | N/A | \$8,637,981.00 |
| Total Budget | \$0.00 | \$8,637,981.00 |
| Total Obligated | (\$577,235.00) | \$8,620,808.00 |
| Total Funds Drawdown | \$0.00 | \$0.00 |
| Program Funds Drawdown | \$0.00 | \$0.00 |
| Program Income Drawdown | \$0.00 | \$0.00 |
| Program Income Received | \$0.00 | \$0.00 |
| Total Funds Expended | \$0.00 | \$0.00 |
| St. Tammany Parish School Board | \$0.00 | \$0.00 |
| Match Contributed | \$0.00 | \$0.00 |

Activity Description:

This project funds FEMA ineligble costs in connection with reconstruction of Salmen High School and Field House/Weight Room in Slidell, Louisiana.

Location Description:

300 Spartan Drive, Slidell, LA 70458

Activity Progress Narrative:

Funds de-obligated due to a budget amendment.

Accomplishments Performance Measures

No Accomplishments Performance Measures found.

Beneficiaries Performance Measures

No Beneficiaries Performance Measures found.



No Activity Locations found.

Other Funding Sources Budgeted - Detail

No Other Match Funding Sources Found

| Other Funding Sources | Amount |
|-----------------------------|-----------------|
| FEMA Public Assistance | \$46,744,700.00 |
| Private Funds | \$2,485,742.00 |
| Total Other Funding Sources | \$0.00 |





IEDU - 00068 Madisonville Elementary Portable Classrooms

| Activitiy Category: | Activity Status: |
|--|--|
| Rehabilitation/reconstruction of public facilities | Under Way |
| Project Number: | Project Title: |
| 0024 | Infrastructure - Primary and Secondary Education |
| Projected Start Date: | Projected End Date: |
| 03/25/2010 | 06/14/2014 |
| Benefit Type: Area () | Completed Activity Actual End Date: |
| National Objective: | Responsible Organization: |
| Urgent Need | St. Tammany Parish School Board |

| Overall | Jul 1 thru Sep 30, 2011 | To Date |
|---|-------------------------|----------------|
| Total Projected Budget from All Sources | N/A | \$1,592,223.00 |
| Total Budget | \$0.00 | \$1,592,223.00 |
| Total Obligated | \$0.00 | \$1,592,223.00 |
| Total Funds Drawdown | \$0.00 | \$1,592,223.00 |
| Program Funds Drawdown | \$0.00 | \$1,592,223.00 |
| Program Income Drawdown | \$0.00 | \$0.00 |
| Program Income Received | \$0.00 | \$0.00 |
| Total Funds Expended | \$0.00 | \$1,592,223.00 |
| St. Tammany Parish School Board | \$0.00 | \$1,592,223.00 |
| Match Contributed | \$0.00 | \$0.00 |

Activity Description:

This project reimburses for seven dual portable buildings, a restroom and administrative portable buildings on land for placement in Madisonville, Louisiana. This project funds FEMA-ineligible costs.

Location Description:

C. S. Owens Road, Madisonville, LA

Activity Progress Narrative:

Construction Alberta Pate >Infrastructure Analyst >(225) 219-9600

Accomplishments Performance Measures

| | This Report Period | Cumulative Actual Total / Expected |
|------------------------|--------------------|---|
| | Total | Total |
| # of Public Facilities | 0 | 0/1 |



No Beneficiaries Performance Measures found.

Activity Locations

No Activity Locations found.

Other Funding Sources Budgeted - Detail

No Other Match Funding Sources Found

Other Funding Sources No Other Funding Sources Found Total Other Funding Sources



IEDU - 00070 Belle Chasse Primary School Renovations

| Activitiy Category: | Activity Status: | |
|--|-------------------------------------|----------------|
| Rehabilitation/reconstruction of public facilities | Under Way | |
| Project Number: | Project Title: | |
| 0024 | Infrastructure - Primary and Secor | dary Education |
| Projected Start Date: | Projected End Date: | |
| 10/12/2010 | 11/24/2013 | |
| Benefit Type: Area() | Completed Activity Actual End Date: | |
| National Objective: | Responsible Organization: | |
| Urgent Need | Plaquemines Parish School Board | |
| Overall | Jul 1 thru Sep 30, 2011 | To Date |
| Total Projected Budget from All Sources | N/A | \$383,937.00 |
| Total Budget | \$0.00 | \$383,937.00 |
| Total Obligated | \$0.00 | \$383,937.00 |
| Total Funds Drawdown | \$42,999.68 | \$58,037.18 |
| Program Funds Drawdown | \$42,999.68 | \$58,037.18 |
| Program Income Drawdown | \$0.00 | \$0.00 |
| Program Income Received | \$0.00 | \$0.00 |
| Total Funds Expended | \$42,999.68 | \$58,037.18 |
| Plaquemines Parish School Board | \$42,999.68 | \$58,037.18 |
| Match Contributed | \$0.00 | \$0.00 |

Activity Description:

This project provides the Belle Chasse Primary School essential repairs needed to maintain educational and public health standards by utilizing CDBG funding for FEMA-ineligible structure improvements. The funding will help in attaining compliance with physical accessibility, state and local building codes, public health codes, and fire prevention codes.

Location Description:

539 F. Edward Hebert Boulevard, Belle Chasse, LA 70037

Activity Progress Narrative:

\$42,999.68 was expended the 3rd quarter of 2011 for design and construction of the Belle Chasse Primary School Renovations project. Alberta Pate >Infrastructure Analyst >(225) 219-9600

Accomplishments Performance Measures

No Beneficiaries Performance Measures found.

Activity Locations

No Activity Locations found.

Other Funding Sources Budgeted - Detail

No Other Match Funding Sources Found

Other Funding Sources No Other Funding Sources Found Total Other Funding Sources



IEDU - 00071 Belle Chase High School Renovations

| Activitiy Category: | Activity Status: | |
|--|-------------------------------------|-----------------|
| Rehabilitation/reconstruction of public facilities | Under Way | |
| Project Number: | Project Title: | |
| 0024 | Infrastructure - Primary and Secor | ndary Education |
| Projected Start Date: | Projected End Date: | |
| 10/21/2010 | 12/23/2013 | |
| Benefit Type: Area() | Completed Activity Actual End Date: | |
| National Objective: | Responsible Organization: | |
| Urgent Need | Plaquemines Parish School Board | |
| Overall | Jul 1 thru Sep 30, 2011 | To Date |
| Total Projected Budget from All Sources | N/A | \$3,834,521.99 |
| Total Budget | \$0.00 | \$3,834,521.99 |
| Total Obligated | \$0.00 | \$2,363,434.00 |
| Total Funds Drawdown | \$223,168.75 | \$223,168.75 |
| Program Funds Drawdown | \$223,168.75 | \$223,168.75 |
| Program Income Drawdown | \$0.00 | \$0.00 |
| Program Income Received | \$0.00 | \$0.00 |
| Total Funds Expended | \$223,168.75 | \$223,168.75 |
| Plaquemines Parish School Board | \$223,168.75 | \$223,168.75 |
| Match Contributed | \$0.00 | \$0.00 |
| | | |

Activity Description:

This project provides the Belle Chasse High School essential repairs needed to maintain educational and public health standards by utilizing CDBG funding for FEMA-ineligible structure improvements. The funding will help in attaining compliance with physical accessibility and the Americans with Disability Act (ADA).

Location Description:

539 F. Edward Hebert Boulevard, Belle Chasse, LA 70037

Activity Progress Narrative:

\$223,168.75 was expended the 3rd quarter of 2011 for design of the Belle Chasse High School Renovations project. Alberta Pate >Infrastructure Analyst >(225) 219-9600

Accomplishments Performance Measures



No Beneficiaries Performance Measures found.

Activity Locations

No Activity Locations found.

Other Funding Sources Budgeted - Detail

No Other Match Funding Sources Found

Other Funding Sources No Other Funding Sources Found Total Other Funding Sources



IEDU - 00073 Belle Chasse Middle School

| Activitiy Category: | Activity Status: | |
|--|----------------------------------|------------------|
| Rehabilitation/reconstruction of public facilities | Under Way | |
| Project Number: | Project Title: | |
| 0024 | Infrastructure - Primary and Sec | ondary Education |
| Projected Start Date: | Projected End Date: | |
| 09/02/2010 | 01/14/2014 | |
| Benefit Type: Area () | Completed Activity Actual I | End Date: |
| National Objective: | Responsible Organization: | |
| Urgent Need | Plaquemines Parish School Boa | rd |
| Overall | Jul 1 thru Sep 30, 2011 | To Date |
| Total Projected Budget from All Sources | N/A | \$202,066.00 |
| Total Budget | \$0.00 | \$202,066.00 |
| Total Obligated | \$0.00 | \$202,066.00 |
| Total Funds Drawdown | \$7,864.00 | \$20,049.00 |
| Program Funds Drawdown | \$7,864.00 | \$20,049.00 |
| Program Income Drawdown | \$0.00 | \$0.00 |
| Program Income Received | \$0.00 | \$0.00 |
| Total Funds Expended | \$7,864.00 | \$20,049.00 |
| Plaquemines Parish School Board | \$7,864.00 | \$20,049.00 |
| Match Contributed | \$0.00 | \$0.00 |

Activity Description:

This CDBG project completes FEMA-ineligible renovations at the Belle Chasse Middle School. The purpose of this project is to provide this school essential repairs needed to maintain educational and health standards.

Location Description:

13476 Highway 23, Belle Chasse, LA 70037

Activity Progress Narrative:

\$7,864.00 was expended the 3rd quarter of 2011 for design of the Belle Chasse Middle School. Alberta Pate >Infrastructure Analyst >(225) 219-9600

Accomplishments Performance Measures



No Beneficiaries Performance Measures found.

Activity Locations

No Activity Locations found.

Other Funding Sources Budgeted - Detail

No Other Match Funding Sources Found

Other Funding Sources No Other Funding Sources Found Total Other Funding Sources



IEDU - 00077 New Administration Building

| Activitiy Category: | Activity Status: | |
|--|-----------------------------------|------------------|
| Rehabilitation/reconstruction of public facilities | Under Way | |
| Project Number: | Project Title: | |
| 0024 | Infrastructure - Primary and Seco | ondary Education |
| Projected Start Date: | Projected End Date: | |
| 05/24/2010 | 05/24/2013 | |
| Benefit Type: Area () | Completed Activity Actual E | Ind Date: |
| National Objective: | Responsible Organization: | |
| Slums and Blight | Jefferson Parish School Board | |
| Overall | Jul 1 thru Sep 30, 2011 | To Date |
| Total Projected Budget from All Sources | N/A | \$4,813,724.00 |
| Total Budget | \$0.00 | \$4,813,724.00 |
| Total Obligated | \$0.00 | \$4,813,724.00 |
| Total Funds Drawdown | \$517,527.35 | \$832,134.98 |
| Program Funds Drawdown | \$517,527.35 | \$832,134.98 |
| Program Income Drawdown | \$0.00 | \$0.00 |
| Program Income Received | \$0.00 | \$0.00 |
| Total Funds Expended | \$517,527.35 | \$832,134.98 |
| Jefferson Parish School Board | \$517,527.35 | \$832,134.98 |
| Match Contributed | \$0.00 | \$0.00 |

Activity Description:

This project replaces the structure that was severely damaged by Hurricane Katrina. The new administration building will be a single building (approx. 77,000 sq. ft.) with a low rise multistory office wing and a board room which will also contain the professional development center and the television studio.

Location Description:

501 Manhatten Blvd., Harvey, LA 70058

Activity Progress Narrative:

\$517,527.35 was expended the 3rd quarter of 2011 for construction of a new administration building. Alberta Pate >Infrastructure Analyst >(225) 219-9600

Accomplishments Performance Measures



No Beneficiaries Performance Measures found.

Activity Locations

No Activity Locations found.

Other Funding Sources Budgeted - Detail

No Other Match Funding Sources Found

| Other Funding Sources | Amount |
|-----------------------------|-----------------|
| FEMA Public Assistance | \$18,614,927.00 |
| Private Funds | \$3,109,780.00 |
| Total Other Funding Sources | \$0.00 |

Community Development Systems Disaster Recovery Grant Reporting System (DRGR)



IEDU - 00078 Brock Elementary School Repair

| Activitiy Category: | Activity Status: | |
|--|--|-------------|
| Rehabilitation/reconstruction of public facilities | Under Way | |
| Project Number: | Project Title: | |
| 0024 | Infrastructure - Primary and Secondary Education | |
| Projected Start Date: | Projected End Date: | |
| 09/15/2010 | 06/14/2014 | |
| Benefit Type: Area() | Completed Activity Actual End Date: | |
| National Objective: | Responsible Organization: | |
| Urgent Need | St. Tammany Parish School Board | |
| Overall | Jul 1 thru Sep 30, 2011 | To Date |
| Total Projected Budget from All Sources | N/A | \$36,700.00 |
| Total Budget | \$0.00 | \$36,700.00 |
| Total Obligated | \$0.00 | \$36,700.00 |

| ψ0.00 | \$30,700.00 |
|--------|--|
| \$0.00 | \$36,700.00 |
| \$0.00 | \$36,700.00 |
| \$0.00 | \$36,700.00 |
| \$0.00 | \$0.00 |
| \$0.00 | \$0.00 |
| \$0.00 | \$36,700.00 |
| \$0.00 | \$36,700.00 |
| \$0.00 | \$0.00 |
| | \$0.00 \$0.00 \$0.00 \$0.00 \$0.00 \$0.00 \$0.00 |

Activity Description:

This project is a reimbursement for primary and secondary education funds for the purpose of paying FEMA ineligible costs in connection with renovation of Brock Elementary School in Slidell, Louisiana.

Location Description:

259 Brakefield Street, Slidell, LA 70458

Activity Progress Narrative:

Construction Alberta Pate >Infrastructure Analyst >(225) 219-9600

Accomplishments Performance Measures

| | This Report Period | Cumulative Actual Total / Expected |
|------------------------|--------------------|------------------------------------|
| | Total | Total |
| # of Public Facilities | 0 | 0/1 |



No Beneficiaries Performance Measures found.

Activity Locations

No Activity Locations found.

Other Funding Sources Budgeted - Detail

No Other Match Funding Sources Found

Other Funding Sources FEMA Public Assistance Total Other Funding Sources

Amount \$9,068,817.00 \$0.00





IEDU - 00079 Brooks Curriculum Center

| Activitiy Category: | Activity Status: | |
|--|---|--|
| Rehabilitation/reconstruction of public facilities | Under Way | |
| Project Number: | Project Title: | |
| 0024 | Infrastructure - Primary and Secor | dary Education |
| Projected Start Date: | Projected End Date: | |
| 05/25/2010 | 06/14/2014 | |
| Benefit Type: Area () | Completed Activity Actual Er | nd Date: |
| National Objective: | Responsible Organization: | |
| Slums and Blight | St. Tammany Parish School Board | |
| Overall Total Projected Budget from All Sources Total Budget | Jul 1 thru Sep 30, 2011 N/A \$0.00 | To Date \$197,040.00 \$197,040.00 |

| Total Buuyet | 40.00 | \$197,040.00 |
|---------------------------------|--------------|--------------|
| Total Obligated | \$0.00 | \$197,040.00 |
| Total Funds Drawdown | \$0.00 | \$197,040.00 |
| Program Funds Drawdown | \$0.00 | \$197,040.00 |
| Program Income Drawdown | \$0.00 | \$0.00 |
| Program Income Received | \$0.00 | \$0.00 |
| Total Funds Expended | \$0.00 | \$197,040.00 |
| St. Tammany Parish School Board | \$0.00 | \$197,040.00 |
| Match Contributed | \$0.00 | \$0.00 |
| | | |

Activity Description:

This project is a reimbursement for primary and secondary education funds for the purpose of paying FEMA ineligible costs in connection with renovation of Brooks Curriculum Center in Slidell, Louisiana.

Location Description:

2544 Sgt. Alfred Drive, Slidell, LA 70458

Activity Progress Narrative:

Construction Alberta Pate >Infrastructure Analyst >(225) 219-9600

Accomplishments Performance Measures

| | This Report Period | Cumulative Actual Total / Expected |
|------------------------|--------------------|------------------------------------|
| | Total | Total |
| # of Public Facilities | 0 | 0/1 |



No Beneficiaries Performance Measures found.

Activity Locations

No Activity Locations found.

Other Funding Sources Budgeted - Detail

No Other Match Funding Sources Found

Other Funding Sources FEMA Public Assistance Total Other Funding Sources Amount \$10,725,000.00

\$0.00

Community Development Systems Disaster Recovery Grant Reporting System (DRGR)



Grantee Activity Number: IEDU - 00081

Activity Title:

| Activitiy Category: | Activity Status: | |
|--|--|--------------|
| Rehabilitation/reconstruction of public facilities | Under Way | |
| Project Number: | Project Title: | |
| 0024 | Infrastructure - Primary and Secondary Education | |
| Projected Start Date: | Projected End Date: | |
| 09/15/2010 | 12/29/2013 | |
| Benefit Type: Area() | Completed Activity Actual End Date: | |
| National Objective: | Responsible Organization: | |
| Urgent Need | Plaquemines Parish School Board | |
| Overall | Jul 1 thru Sep 30, 2011 | To Date |
| Total Projected Budget from All Sources | N/A | \$186,460.00 |
| Total Budget | \$0.00 | \$186,460.00 |
| Total Obligated | \$0.00 | \$308,934.00 |
| Total Funds Drawdown | \$3,420.00 | \$3,420.00 |
| Program Funds Drawdown | \$3,420.00 | \$3,420.00 |
| Program Income Drawdown | \$0.00 | \$0.00 |
| Program Income Received | \$0.00 | \$0.00 |
| Total Funds Expended | \$3,420.00 | \$3,420.00 |
| Plaquemines Parish School Board | \$3,420.00 | \$3,420.00 |
| Match Contributed | \$0.00 | \$0.00 |

Activity Description:

The purpose of this proejct is to provide the site amenities that are necessary to provide a fully functional educational facility. The enhancements/improvements include installation of security fencing, lighted sign with reader board, basketball goals, basic landscaping, and seeding of lawn areas as needed.

Location Description:

26880 Highway 23, Port Sulphur, LA 70083

Activity Progress Narrative:

\$3,420.00 was expended the 3rd quarter of 2011 for design of the Learning Center/Alternative School. Alberta Pate >Infrastructure Analyst >(225) 219-9600

Accomplishments Performance Measures



No Beneficiaries Performance Measures found.

Activity Locations

No Activity Locations found.

Other Funding Sources Budgeted - Detail

No Other Match Funding Sources Found

Other Funding Sources No Other Funding Sources Found Total Other Funding Sources



IEDU - 00083 Grand Lake High School Career & Technology Center

| Activitiy Category: | Activity Status: | |
|--|--|----------------|
| Rehabilitation/reconstruction of public facilities | Under Way | |
| Project Number: | Project Title: | |
| 0024 | Infrastructure - Primary and Secondary Education | |
| Projected Start Date: | Projected End Date: | |
| 10/01/2010 | 10/08/2013 | |
| Benefit Type: Area() | Completed Activity Actual End Date: | |
| National Objective: | Responsible Organization: | |
| Urgent Need | Cameron Parish School Board | |
| Overall | Jul 1 thru Sep 30, 2011 | To Date |
| Total Projected Budget from All Sources | N/A | \$1,748,600.00 |
| Total Budget | \$0.00 | \$1,748,600.00 |
| Total Obligated | \$0.00 | \$1,748,600.00 |
| Total Funds Drawdown | \$120,567.05 | \$238,578.05 |
| Program Funds Drawdown | \$120,567.05 | \$238,578.05 |
| Program Income Drawdown | \$0.00 | \$0.00 |
| Program Income Received | \$0.00 | \$0.00 |
| Total Funds Expended | \$120,567.05 | \$238,578.05 |
| Cameron Parish School Board | \$120,567.05 | \$238,578.05 |
| Match Contributed | \$0.00 | \$0.00 |

Activity Description:

This project consists of construction of a new addition to the Career and Technology Center at Grand Lake High School to include an Agriscience Shop and Classroom, a Family and Consumer Science Lab, a Business lab, and boys' and girls' restrooms. Construction of the new Grand Lake High School Career and Technology Center Addition is vital to the restoration of critical educational facilities and opportunities for the students in the service delivery area of this facility.

Location Description:

1039 Highway 384, Cameron, LA 70631

Activity Progress Narrative:

\$120,567.05 was expended the 3rd quarter of 2011 for construction of the Grand Lake High School Career & Technology Center. Alberta Pate >Infrastructure Analyst >(225) 219-9600

Accomplishments Performance Measures



No Beneficiaries Performance Measures found.

Activity Locations

No Activity Locations found.

Other Funding Sources Budgeted - Detail

No Other Match Funding Sources Found

Other Funding Sources No Other Funding Sources Found Total Other Funding Sources



IEDU - 00084 N. Transportation Facility Demolition and Reconst.

| Activitiy Category: | Activity Status: | | |
|--|----------------------------------|--|--|
| Rehabilitation/reconstruction of public facilities | Under Way | Under Way | |
| Project Number: | Project Title: | Project Title: | |
| 0024 | Infrastructure - Primary and Sec | Infrastructure - Primary and Secondary Education | |
| Projected Start Date: | Projected End Date: | Projected End Date: | |
| 09/02/2010 | 01/02/2014 | 01/02/2014 | |
| Benefit Type: Area() | Completed Activity Actual | Completed Activity Actual End Date: | |
| National Objective: | Responsible Organization: | Responsible Organization: | |
| Urgent Need | Plaquemines Parish School Boa | Plaquemines Parish School Board | |
| Overall | Jul 1 thru Sep 30, 2011 | To Date | |
| Total Projected Budget from All Sources | N/A | \$1,849,862.00 | |
| Total Budget | \$0.00 | \$1,849,862.00 | |
| Total Obligated | \$0.00 | \$1,849,862.00 | |
| Total Funds Drawdown | \$37,747.50 | \$69,832.50 | |
| Program Funds Drawdown | \$37,747.50 | \$69,832.50 | |
| Program Income Drawdown | \$0.00 | \$0.00 | |
| Program Income Received | \$0.00 | \$0.00 | |
| Total Funds Expended | \$37,747.50 | \$69,832.50 | |
| Plaquemines Parish School Board | \$37,747.50 | \$69,832.50 | |
| Match Contributed | \$0.00 | \$0.00 | |
| | | | |

Activity Description:

This project will accomplish the demolition and construction of the North Transportation Facility in Belle Chasse, LA to meet the demands of the northern part of Plaquemines Parish and planned decrease in the size of the school facilities in the southern part of the parish. The North Transportation Facility is of such structural integrity that the ability to maintain operational efficiency requires the School Board to demolish the existing facility and reconstruct a larger, modernized structure on the site.

Location Description:

506 F. Edward Hebert Boulevard, Belle Chasse, LA 70037

Activity Progress Narrative:

\$37,747.50 was expended the 3rd quarter of 2011 for design of the North Transportation Facility Demolition and Reconstruction project. Alberta Pate >Infrastructure Analyst >(225) 219-9600

Accomplishments Performance Measures

No Beneficiaries Performance Measures found.

Activity Locations

No Activity Locations found.

Other Funding Sources Budgeted - Detail

No Other Match Funding Sources Found

Other Funding Sources No Other Funding Sources Found Total Other Funding Sources



| Activitiy Category: | Activity Status: | |
|--|--|----------------|
| Rehabilitation/reconstruction of public facilities | Under Way | |
| Project Number: | Project Title: | |
| 0024 | Infrastructure - Primary and Secondary Education | |
| Projected Start Date: | Projected End Date: | |
| 10/01/2010 | 09/09/2012 | |
| Benefit Type: Area () | Completed Activity Actual End Date: | |
| National Objective: | Responsible Organization: | |
| Urgent Need | Cameron Parish School Board | |
| Overall | Jul 1 thru Sep 30, 2011 | To Date |
| Total Projected Budget from All Sources | N/A | \$3,188,451.00 |
| Total Budget | \$0.00 | \$3,188,451.00 |
| Total Obligated | \$0.00 | \$3,188,451.00 |
| Total Funds Drawdown | \$32,448.35 | \$112,493.35 |
| Program Funds Drawdown | \$32,448.35 | \$112,493.35 |
| Program Income Drawdown | \$0.00 | \$0.00 |
| Program Income Received | \$0.00 | \$0.00 |
| Total Funds Expended | \$32,448.35 | \$112,493.35 |
| Cameron Parish School Board | \$32,448.35 | \$112,493.35 |
| Match Contributed | \$0.00 | \$0.00 |

Activity Description:

This track facility and softball field enhancements project is vital to the community because of the existing overcrowded condition, and excessive wear and tear of the facility poses a serious and immediate threat to the health and welfare of the students attending the school. Construction of the new track facility and softball field enhancements is vital to the restoration of critical educational facilities and opportunities for the students in the service delivery area of this facility.

Location Description:

1039 Highway 384, Grand Lake, LA 70631

Activity Progress Narrative:

\$32,448.35 was expended the 3rd quarter of 2011 for design and construction of the Grand Lake High School New Track & Softball Field Enhancements. Alberta Pate >Infrastructure Analyst >(225) 219-9600

Accomplishments Performance Measures

No Beneficiaries Performance Measures found.

Activity Locations

No Activity Locations found.

Other Funding Sources Budgeted - Detail

No Other Match Funding Sources Found

Other Funding Sources No Other Funding Sources Found Total Other Funding Sources



IEDU - 00091 Renovation of Existing Bldg. for Wkfc. Development

| Activitiy Category: | Activity Status: | |
|--|--|----------------|
| Rehabilitation/reconstruction of public facilities | Under Way | |
| Project Number: | Project Title: | |
| 0024 | Infrastructure - Primary and Secondary Education | |
| Projected Start Date: | Projected End Date: | |
| 05/28/2010 | 01/26/2013 | |
| Benefit Type: Area () | Completed Activity Actual End Date: | |
| National Objective: | Responsible Organization: | |
| Urgent Need | Calcasieu Parish School Board | |
| Overall | Jul 1 thru Sep 30, 2011 | To Date |
| Total Projected Budget from All Sources | N/A | \$1,893,327.00 |
| Total Budget | \$0.00 | \$1,893,327.00 |
| Total Obligated | \$0.00 | \$1,893,327.00 |
| Total Funds Drawdown | \$0.00 | \$55,770.00 |
| Program Funds Drawdown | \$0.00 | \$55,770.00 |
| Program Income Drawdown | \$0.00 | \$0.00 |
| Program Income Received | \$0.00 | \$0.00 |
| Total Funds Expended | \$0.00 | \$55,770.00 |
| Calcasieu Parish School Board | \$0.00 | \$55,770.00 |
| Match Contributed | \$0.00 | \$0.00 |

Activity Description:

The goal of this project is to provide additional space for the expansion of the workforce development training program offered by the Calcasieu Parish School Board. This will be accomplished by renovating the vacated school lunch administration offices for use for an automotive maintenance program, automotive body shop program and the outdoor equipment repair program.

Location Description:

726 East College Street, Lake Charles, LA 70607

Activity Progress Narrative:

Design Alberta Pate >Infrastructure Analyst >(225) 219-9600

Accomplishments Performance Measures

| | This Report Period | Cumulative Actual Total / Expected | |
|------------------------|--------------------|------------------------------------|--|
| | Total | Total | |
| # of Public Facilities | 0 | 0/1 | |



No Beneficiaries Performance Measures found.

Activity Locations

No Activity Locations found.

Other Funding Sources Budgeted - Detail

No Other Match Funding Sources Found

| Other Funding Sources | Amount |
|-----------------------------------|--------------|
| Community Development Block Grant | \$409,105.00 |
| Total Other Funding Sources | \$0.00 |



IEDU - 00092 Grand Lake H.S. Renov., Generators & Landscaping

| Activitiy Category: | Activity Status: | |
|--|--|----------------|
| Rehabilitation/reconstruction of public facilities | Under Way | |
| Project Number: | Project Title: | |
| 0024 | Infrastructure - Primary and Secondary Education | |
| Projected Start Date: | Projected End Date: | |
| 09/22/2010 | 09/22/2013 | |
| Benefit Type: Area() | Completed Activity Actual End Date: | |
| National Objective: | Responsible Organization: | |
| Urgent Need | Cameron Parish School Board | |
| Overall | Jul 1 thru Sep 30, 2011 | To Date |
| Total Projected Budget from All Sources | N/A | \$4,117,293.00 |
| Total Budget | \$0.00 | \$4,117,293.00 |
| Total Obligated | \$0.00 | \$4,117,293.00 |
| Total Funds Drawdown | \$54,898.60 | \$303,038.60 |
| Program Funds Drawdown | \$54,898.60 | \$303,038.60 |
| Program Income Drawdown | \$0.00 | \$0.00 |
| Program Income Received | \$0.00 | \$0.00 |
| Total Funds Expended | \$54,898.60 | \$303,038.60 |
| Cameron Parish School Board | \$54,898.60 | \$303,038.60 |
| Match Contributed | \$0.00 | \$0.00 |

Activity Description:

The Grand Lake High School project will consist of renovations of the Old Gym, Old Cafeteria, Older Wing, installation of two new emergency generators and platform, campus landscaping and a playground. This project is vital to the community because providing a safe and secure educational facility will benefit the health and welfare of the students attending the school. This project is also part of a larger project located at Grand Lake High School.

Location Description:

1039 Highway 384, Grand Lake, LA 70631

Activity Progress Narrative:

\$54,898.60 was expended the 3rd quarter of 2011 for construction of the Grand Lake HS Renovation, Generators, Landscaping, and Playground. Alberta Pate >Infrastructure Analyst >(225) 219-9600

Accomplishments Performance Measures



No Beneficiaries Performance Measures found.

Activity Locations

No Activity Locations found.

Other Funding Sources Budgeted - Detail

No Other Match Funding Sources Found

| Other Funding Sources | Amount |
|-----------------------------|--------------|
| FEMA Public Assistance | \$135,815.40 |
| Total Other Funding Sources | \$0.00 |



IEDU - 00094 Madisonville Jr. High School Addition

| Activitiy Category: | Activity Status: | |
|--|------------------------------------|-----------------|
| Rehabilitation/reconstruction of public facilities | Under Way | |
| Project Number: | Project Title: | |
| 0024 | Infrastructure - Primary and Secor | ndary Education |
| Projected Start Date: | Projected End Date: | |
| 10/21/2010 | 11/24/2012 | |
| Benefit Type: Area () | Completed Activity Actual Er | nd Date: |
| National Objective: | Responsible Organization: | |
| Urgent Need | St. Tammany Parish School Board | 1 |
| Overall | Jul 1 thru Sep 30, 2011 | To Date |
| Total Projected Budget from All Sources | N/A | \$4,120,460.00 |
| Total Budget | \$0.00 | \$4,120,460.00 |
| Total Obligated | \$0.00 | \$4,120,460.00 |
| Total Funds Drawdown | \$3,900.00 | \$87,059.38 |
| Program Funds Drawdown | \$3,900.00 | \$87,059.38 |
| Program Income Drawdown | \$0.00 | \$0.00 |
| Program Income Received | \$0.00 | \$0.00 |

Match Contributed

Total Funds Expended

Activity Description:

This project uses CDBG funds to construct classroom additions to Madisonville Junior High School, accommodating the projected needs for space at the school.

\$3,900.00

\$3,900.00

\$0.00

Location Description:

106 Cedar Street, Madisonville, LA 70447

St. Tammany Parish School Board

Activity Progress Narrative:

\$3,900.00 was expended the 3rd quarter of 2011 for design of the Madisonville Jr. High School Addition. Alberta Pate >Infrastructure Analyst >(225) 219-9600

Accomplishments Performance Measures

No Accomplishments Performance Measures found.

\$87,059.38

\$87,059.38

\$0.00



No Beneficiaries Performance Measures found.

Activity Locations

No Activity Locations found.

Other Funding Sources Budgeted - Detail

No Other Match Funding Sources Found

Other Funding Sources No Other Funding Sources Found Total Other Funding Sources



IEDU - 00100 Belle Chasse Primary School Enhancements

| Activitiy Category: | Activity Status: | |
|--|-------------------------------------|----------------|
| Rehabilitation/reconstruction of public facilities | Under Way | |
| Project Number: | Project Title: | |
| 0024 | Infrastructure - Primary and Secor | dary Education |
| Projected Start Date: | Projected End Date: | |
| 10/12/2010 | 01/17/2013 | |
| Benefit Type: Area () | Completed Activity Actual End Date: | |
| National Objective: | Responsible Organization: | |
| Urgent Need | Plaquemines Parish School Board | |
| Overall | Jul 1 thru Sep 30, 2011 | To Date |
| Total Projected Budget from All Sources | N/A | \$4,158,140.00 |
| Total Budget | \$0.00 | \$4,158,140.00 |
| Total Obligated | \$0.00 | \$4,389,839.00 |
| Total Funds Drawdown | \$67,720.00 | \$213,675.00 |
| Program Funds Drawdown | \$67,720.00 | \$213,675.00 |
| Program Income Drawdown | \$0.00 | \$0.00 |
| Program Income Received | \$0.00 | \$0.00 |
| Total Funds Expended | \$67,720.00 | \$213,675.00 |
| Plaquemines Parish School Board | \$67,720.00 | \$213,675.00 |
| Match Contributed | \$0.00 | \$0.00 |

Activity Description:

The purpose of this project is to provide the Belle Chasse Primary School with essential infrastructure and site preparation needed to facilitate the new Pre-K through Grade 1 facility and maintain educational and health standards at the existing primary school. This project would include site preparation to include clearing and grading, elevation and drainage, and construction of a sewer treatment plant, extension of utilities to the facility, driveway, parking, sidewalks, site lighting, covered areas, playground equipment, and landscaping.

Location Description:

539 F. Edward Hebert Boulevard, Belle Chasse, LA 70037

Activity Progress Narrative:

\$67,720.00 was expended the 3rd quarter of 2011 for design of the Belle Chasse Primary School Enhancements. Alberta Pate >Infrastructure Analyst >(225) 219-9600

Accomplishments Performance Measures

No Beneficiaries Performance Measures found.

Activity Locations

No Activity Locations found.

Other Funding Sources Budgeted - Detail

No Other Match Funding Sources Found

Other Funding Sources No Other Funding Sources Found Total Other Funding Sources



IEDU - 00103 Pupil Appraisal Center

| Activitiy Category: | Activity Status: | |
|--|-------------------------------------|-------------------|
| Rehabilitation/reconstruction of public facilities | Under Way | |
| Project Number: | Project Title: | |
| 0024 | Infrastructure - Primary and Sec | condary Education |
| Projected Start Date: | Projected End Date: | |
| 11/08/2010 | 07/16/2013 | |
| Benefit Type: Area () | Completed Activity Actual End Date: | |
| National Objective: | Responsible Organization: | |
| Urgent Need | St. Tammany Parish School Board | |
| Overall | Jul 1 thru Sep 30, 2011 | To Date |
| Total Projected Budget from All Sources | N/A | \$3,297,500.00 |
| Total Budget | \$0.00 | \$3,297,500.00 |
| Total Obligated | \$0.00 | \$3,297,500.00 |
| Total Funds Drawdown | \$24,654.09 | \$36,464.88 |
| Program Funds Drawdown | \$24,654.09 | \$36,464.88 |
| Program Income Drawdown | \$0.00 | \$0.00 |
| Program Income Received | \$0.00 | \$0.00 |
| Total Funds Expended | \$24,654.09 | \$36,464.88 |
| St. Tammany Parish School Board | \$24,654.09 | \$36,464.88 |
| Match Contributed | \$0.00 | \$0.00 |

Activity Description:

This project proposes to reconsolidate the programs provided by the St. Tammany Parish School Board in one new facility located on School Board property adjacent to Mayfield Elementary School on U.S. Hwy. 190 west of Slidell, Louisiana. The facilities are planned to duplicate the prior space used for this service but adds code upgrades for corridors, hallways, restroom facilities and parking. These programs of pupil appraisal include special education, homebound teachers, visual impairment, assistive technology, occupational therapy, and hearing impairment programs.

Location Description:

318 Highway 190 West, Slidell, LA 70458

Activity Progress Narrative:

\$24,654.09 was expended the 3rd quarter of 2011 for design of the Pupil Appraisal Center. Alberta Pate >Infrastructure Analyst >(225) 219-9600

Accomplishments Performance Measures

No Beneficiaries Performance Measures found.

Activity Locations

No Activity Locations found.

Other Funding Sources Budgeted - Detail

No Other Match Funding Sources Found

Other Funding Sources No Other Funding Sources Found Total Other Funding Sources



IEDU - 00104 Brock Elementary School Classroom Addition

| Activitiy Category: | Activity Status: |
|--|--|
| Rehabilitation/reconstruction of public facilities | Under Way |
| Project Number: | Project Title: |
| 0024 | Infrastructure - Primary and Secondary Education |
| Projected Start Date: | Projected End Date: |
| 11/08/2010 | 07/14/2013 |
| Benefit Type: Area() | Completed Activity Actual End Date: |
| National Objective: | Responsible Organization: |
| Urgent Need | St. Tammany Parish School Board |
| Overall | lul 1 thru Son 30, 2011 To Data |

| Overall | Jul 1 thru Sep 30, 2011 | To Date |
|---|-------------------------|----------------|
| Total Projected Budget from All Sources | N/A | \$1,719,381.00 |
| Total Budget | \$0.00 | \$1,719,381.00 |
| Total Obligated | \$624,948.00 | \$1,719,381.00 |
| Total Funds Drawdown | \$0.00 | \$0.00 |
| Program Funds Drawdown | \$0.00 | \$0.00 |
| Program Income Drawdown | \$0.00 | \$0.00 |
| Program Income Received | \$0.00 | \$0.00 |
| Total Funds Expended | \$0.00 | \$0.00 |
| St. Tammany Parish School Board | \$0.00 | \$0.00 |
| Match Contributed | \$0.00 | \$0.00 |

Activity Description:

This project constructs an addition to Brock Elementary School in Slidell, Louisiana at an elevation above the Advisory Base Flood Elevation for this area. It will be constructed to Historical Structure Standards, the Louisiana Building Code, Life Safety Standards and designed for long term low maintenance.

Location Description:

259 Brakefield Street, Slidell, LA 70458

Activity Progress Narrative:

Funds obligated this quarter due to a budget amendment.

Accomplishments Performance Measures

No Accomplishments Performance Measures found.

Beneficiaries Performance Measures

No Beneficiaries Performance Measures found.



No Activity Locations found.

Other Funding Sources Budgeted - Detail

No Other Match Funding Sources Found

| Other Funding Sources | Amount |
|-----------------------------|--------------|
| Private Funds | \$107,064.00 |
| Total Other Funding Sources | \$0.00 |



IEDU - 00106 Renewal of "Sprung Buildings" Lease

| Activitiy Category: | Activity Status: | |
|---|------------------------------------|-----------------|
| Public services | Under Way | |
| Project Number: | Project Title: | |
| 0024 | Infrastructure - Primary and Secon | ndary Education |
| Projected Start Date: | Projected End Date: | |
| - | - | |
| 03/23/2011 | 07/14/2018 | |
| Benefit Type: | Completed Activity Actual E | nd Date: |
| Area() | | |
| National Objective: | Responsible Organization: | |
| Urgent Need | Plaquemines Parish School Board | |
| Overall | Jul 1 thru Sep 30, 2011 | To Date |
| Total Projected Budget from All Sources | N/A | \$1,080,000.00 |
| Total Budget | \$0.00 | \$1,080,000.00 |
| Total Obligated | \$0.00 | \$1,080,000.00 |
| Total Funds Drawdown | \$45,000.00 | \$45,000.00 |
| Program Funds Drawdown | \$45,000.00 | \$45,000.00 |
| Program Income Drawdown | \$0.00 | \$0.00 |
| Program Income Received | \$0.00 | \$0.00 |
| Total Funds Expended | \$45,000.00 | \$45,000.00 |
| Plaquemines Parish School Board | \$45,000.00 | \$45,000.00 |
| Match Contributed | \$0.00 | \$0.00 |

Activity Description:

This project provides funding for the two (2) year lease renewal of two (2) "sprung buildings" at the site of the temporary South Plaquemines High School and Phoenix High School. These buildings were erected at the site of the temporary schools, serving a multi-purpose function by providing a large, enclosed gathering space with air conditioned environment for use by Plaquemines Parish School Board, its students, staff and the residents of the communities. The purpose of this project is to provide necessary public services to the affected areas by providing an enclosed gathering space for a variety of community and educational needs.

Location Description:

South Plaquemines High School (Temp. Location) 309 Civic Drive, Port Sulphur, LA 70083 and Phoenix High School 13073 Highway 15, Braithwaite, LA 70040

Activity Progress Narrative:

\$45,000.00 was expended the 3rd quarter of 2011 for public service for the Sprung Building Lease. Alberta Pate >Infrastructure Analyst >(225) 219-9600

Accomplishments Performance Measures

| | This Report Period | Cumulative Actual Total / Expected |
|------------------------|--------------------|---|
| | Total | Total |
| # of Public Facilities | 0 | 0/2 |



No Beneficiaries Performance Measures found.

Activity Locations

No Activity Locations found.

Other Funding Sources Budgeted - Detail

No Other Match Funding Sources Found

Other Funding Sources No Other Funding Sources Found Total Other Funding Sources



IEDU - 00108 Sherwood Forest Elementary School

| Activitiy Category: | Activity Status: | |
|--|---|--|
| Rehabilitation/reconstruction of public facilities | Under Way | |
| Project Number: | Project Title: | |
| 0024 | Infrastructure - Primary and Secon | dary Education |
| Projected Start Date: | Projected End Date: | |
| 07/21/2011 | 07/21/2014 | |
| Benefit Type: Area() | Completed Activity Actual End Date: | |
| National Objective: | Responsible Organization: | |
| Low/Mod | Louisiana Department of Education | |
| Overall Total Projected Budget from All Sources Total Budget | Jul 1 thru Sep 30, 2011 N/A \$0.00 | To Date \$25,189,051.00 \$25,189,051.00 |
| Total Obligated | \$24,189,051.00 | \$25,189,051.00 |
| Total Funds Drawdown | \$0.00 | \$0.00 |
| Program Funds Drawdown | \$0.00 | \$0.00 |
| Program Income Drawdown | \$0.00 | \$0.00 |
| Program Income Received | \$0.00 | \$0.00 |
| Total Funds Expended | \$0.00 | \$0.00 |
| Louisiana Department of Education | \$0.00 | \$0.00 |
| Match Contributed | \$0.00 | \$0.00 |

Activity Description:

This project constructs the Sherwood Forest Elementary School in New Orleans East. This facility will be apporoximately 110,000 sq. ft, located on 3.5 to 4.5 acres of land owned by the Recovery School District. The building standards will be based on the adopted School Facilities Master Plan for New Orleans Parish, and will minimize damages caused by future storms and flooding.

Location Description:

4801 Maid Marion Drive New Orleans, LA 70128

Activity Progress Narrative:

Funds obligated this quarter. This activity is recycled from a cancelled activity from a previous quarter.

Accomplishments Performance Measures



No Beneficiaries Performance Measures found.

Activity Locations

No Activity Locations found.

Other Funding Sources Budgeted - Detail

No Other Match Funding Sources Found

| Other Funding Sources | Amount |
|-----------------------------|----------------|
| FEMA Public Assistance | \$2,677,850.00 |
| Total Other Funding Sources | \$0.00 |



IEDU - Budget for Orleans Parish Projects in Rev. IEDU - Budget for Orleans Parish Projects in Rev.

| Activitiy Category: | Activity Status: | |
|--|-------------------------------------|----------------|
| Rehabilitation/reconstruction of public facilities | Planned | |
| Project Number: | Project Title: | |
| 0024 | Infrastructure - Primary and Secon | darv Education |
| Projected Start Date: | Projected End Date: | , |
| 09/22/2008 | 09/21/2018 | |
| Benefit Type: | Completed Activity Actual End Date: | |
| Area () | | |
| National Objective: | Responsible Organization: | |
| Low/Mod | Orleans Parish | |
| | | |
| Overall | Jul 1 thru Sep 30, 2011 | To Date |
| Total Projected Budget from All Sources | N/A | \$69,991.50 |
| Total Budget | \$0.00 | \$69,991.50 |
| Total Obligated | (\$25,189,051.00) | \$69,991.50 |
| Total Funds Drawdown | \$0.00 | \$0.00 |
| Program Funds Drawdown | \$0.00 | \$0.00 |
| Program Income Drawdown | \$0.00 | \$0.00 |
| Program Income Received | \$0.00 | \$0.00 |
| Total Funds Expended | \$0.00 | \$0.00 |
| Orleans Parish | \$0.00 | \$0.00 |
| Match Contributed | \$0.00 | \$0.00 |
| | | |

Activity Description:

This activity holds funds for Education projects not yet approved.

Location Description:

Orleans Parish

Activity Progress Narrative:

Funds de-obligated as projects are approved for Education Projects for Orleans Parish. Funds will eventually be broken out into individual activities as they are approved.

Accomplishments Performance Measures

No Accomplishments Performance Measures found.

Beneficiaries Performance Measures

No Beneficiaries Performance Measures found.



Other Funding Sources Budgeted - Detail

No Other Match Funding Sources Found

Other Funding Sources

No Other Funding Sources Found Total Other Funding Sources



IEDU - Budget for St. Tammany Parish Proj. in Rev. IEDU - Budget for St. Tammany Parish Proj. in Rev.

| Activitiy Category: | Activity Status: | |
|--|--|-------------|
| Rehabilitation/reconstruction of public facilities | Planned | |
| Project Number: | Project Title: | |
| 0024 | Infrastructure - Primary and Secondary Education | |
| Projected Start Date: | Projected End Date: | |
| 09/18/2008 | 09/17/2018 | |
| Benefit Type: Area() | Completed Activity Actual End Date: | |
| National Objective: | Responsible Organization: | |
| Low/Mod | St. Tammany Parish | |
| Overall | Jul 1 thru Sep 30, 2011 | To Date |
| Total Projected Budget from All Sources | N/A | \$46,021.00 |
| Total Budget | \$0.00 | \$46,021.00 |
| Total Obligated | (\$47,713.00) | \$63,194.00 |
| Total Funds Drawdown | \$0.00 | \$0.00 |
| Program Funds Drawdown | \$0.00 | \$0.00 |
| Program Income Drawdown | \$0.00 | \$0.00 |
| Program Income Received | \$0.00 | \$0.00 |
| Total Funds Expended | \$0.00 | \$0.00 |
| St. Tammany Parish | \$0.00 | \$0.00 |
| Match Contributed | \$0.00 | \$0.00 |

Activity Description:

This activity holds funds for St. Tammany Parish Education projects not yet approved.

Location Description:

St. Tammany Parish

Activity Progress Narrative:

Funds de-obligated as projects are approved for Education Projects for St. Tammany Parish. Funds will eventually be broken out into individual activities as they are approved.

Accomplishments Performance Measures

No Accomplishments Performance Measures found.

Beneficiaries Performance Measures

No Beneficiaries Performance Measures found.



Other Funding Sources Budgeted - Detail

No Other Match Funding Sources Found

Other Funding Sources

No Other Funding Sources Found Total Other Funding Sources



IFIS - 00002

Delcambre Fisheries

| Activity Status: | |
|-------------------------------------|---|
| Under Way | |
| Project Title: | |
| Infrastructure - Fisheries Assistan | се |
| Projected End Date: | |
| 07/18/2012 | |
| Completed Activity Actual End Date: | |
| Responsible Organization: | |
| Twin Parish Port Commission | |
| Jul 1 thru Sep 30, 2011 | To Date |
| N/A | \$2,200,000.00 |
| \$0.00 | \$2,200,000.00 |
| \$0.00 | \$2,200,000.00 |
| \$25,770.00 | \$177,770.00 |
| \$25,770.00 | \$177,770.00 |
| \$0.00 | \$0.00 |
| \$0.00 | \$0.00 |
| \$25,770.00 | \$177,770.00 |
| \$25,770.00 | \$177,770.00 |
| \$0.00 | \$0.00 |
| | Under Way Project Title: Infrastructure - Fisheries Assistan Projected End Date: 07/18/2012 Completed Activity Actual End Responsible Organization: Twin Parish Port Commission Jul 1 thru Sep 30, 2011 N/A \$0.00 \$0.00 \$25,770.00 \$25,770.00 \$0.00 \$0.00 \$25,770.00 \$25,770.00 \$25,770.00 |

Activity Description:

This fisheries project develops a staging area for commercial dockside sales and constructs a new boat launch and fishing/observation pier.

Location Description:

Railroad Street, Delcambre, LA

Activity Progress Narrative:

\$25,770.00 was expended the 3rd quarter of 2011 for design of the Delcambre Redevelopment Project. Keith Gautreau >Infrastructure Analyst >(225) 219-9600

Accomplishments Performance Measures



No Beneficiaries Performance Measures found.

Activity Locations

No Activity Locations found.

Other Funding Sources Budgeted - Detail

No Other Match Funding Sources Found

| Other Funding Sources | Amount |
|-----------------------------|--------------|
| Private Funds | \$615,677.00 |
| Total Other Funding Sources | \$0.00 |

Community Development Systems Disaster Recovery Grant Reporting System (DRGR)



IFIS - 00003 Bucktown Harbor

| Activitiy Category: | Activity Status: | |
|--|---------------------------------------|----------------|
| Rehabilitation/reconstruction of public facilities | Under Way | |
| Project Number: | Project Title: | |
| 0025 | Infrastructure - Fisheries Assistance | |
| Projected Start Date: | Projected End Date: | |
| 05/18/2010 | 05/24/2012 | |
| Benefit Type: | Completed Activity Actual End Date: | |
| Area () | | |
| National Objective: | Responsible Organization: | |
| Slums and Blight | Jefferson Parish | |
| Overall | Jul 1 thru Sep 30, 2011 | To Date |
| Total Projected Budget from All Sources | N/A | \$2,100,000.00 |
| Total Budget | \$0.00 | \$2,100,000.00 |
| Total Obligated | \$0.00 | \$2,100,000.00 |
| Total Funds Drawdown | \$2,100,000.00 | \$2,100,000.00 |
| Program Funds Drawdown | \$2,100,000.00 | \$2,100,000.00 |
| Program Income Drawdown | \$0.00 | \$0.00 |
| Program Income Received | \$0.00 | \$0.00 |
| Total Funds Expended | \$2,100,000.00 | \$2,100,000.00 |
| Jefferson Parish | \$2,100,000.00 | \$2,100,000.00 |
| Match Contributed | \$0.00 | \$0.00 |

Activity Description:

This project constructs marina piers for commercial fishing, public boating, recreation and fishing, as well as a lakeshore recreation area with shelters, restrooms, and parking. This project improves 2 parking lots, 3 buildings, and 66 boat slips, so 71 public facilities are reported as proposed accomplishments.

Location Description:

Bucktown Harbor Marina, 200 Hammond, Metairie, LA 70005

Activity Progress Narrative:

\$2,100,000.00 was expended the 3rd quarter of 2011 for construction of Bucktown Harbor. Keith Gautreau >Infrastructure Analyst >(225) 219-9600

Accomplishments Performance Measures

No Beneficiaries Performance Measures found.

Activity Locations

No Activity Locations found.

Other Funding Sources Budgeted - Detail

No Other Match Funding Sources Found

| Other Funding Sources | Amount |
|-----------------------------|----------------|
| Private Funds | \$1,500,000.00 |
| Total Other Funding Sources | \$0.00 |





IFIS - 00020 Yscloskey Ice House

\$0.00

\$0.00

\$282,500.00

\$282,500.00

| Activitiy Category: | Activity Status: | |
|--|---------------------------------------|-----------|
| Rehabilitation/reconstruction of public facilities | Under Way | |
| Project Number: | Project Title: | |
| 0025 | Infrastructure - Fisheries Assistance | |
| Projected Start Date: | Projected End Date: | |
| 06/15/2010 | 04/09/2013 | |
| Benefit Type: Area() | Completed Activity Actual End Date: | |
| National Objective: | Responsible Organization | |
| Urgent Need | St. Bernard Parish | |
| Overall | Jul 1 thru Sep 30, 2011 | To Date |
| Total Projected Budget from All Sources | N/A | \$1,100,0 |
| Total Budget | \$0.00 | \$1,100,0 |
| Total Obligated | \$0.00 | \$1,100,0 |
| Total Funds Drawdown | \$282,500.00 | \$353,03 |
| Program Funds Drawdown | \$282,500.00 | \$353,03 |
| Program Income Drawdown | \$0.00 | \$0.00 |
| | | |

Activity Description:

Program Income Received

St. Bernard Parish

Total Funds Expended

Match Contributed

This fisheries project acquires and renovates an ice house and installs new equipment.

Location Description:

2523 Hopedale Hwy, Yscloskey, LA 70085

Activity Progress Narrative:

\$282,500.00 was expended the 3rd quarter of 2011 for acquisition for the Yscloskey Ice House. Keith Gautreau >Infrastructure Analyst >(225) 219-9600

Accomplishments Performance Measures

| | This Report Period | Cumulative Actual Total / Expected |
|------------------------|--------------------|------------------------------------|
| | Total | Total |
| # of Public Facilities | 0 | 0/1 |

To Date \$1,100,000.00 \$1,100,000.00 \$1,100,000.00 \$353,037.50 \$353,037.50 \$0.00

\$0.00

\$0.00

\$353,037.50

\$353,037.50



No Beneficiaries Performance Measures found.

Activity Locations

No Activity Locations found.

Other Funding Sources Budgeted - Detail

No Other Match Funding Sources Found

Other Funding Sources No Other Funding Sources Found Total Other Funding Sources





IFIS - Admin Fisheries Startup & Consulting Fees

| Activitiy Category: | Activity Status: | |
|--|---------------------------------------|-----------------------|
| Planning | Under Way | |
| Project Number: | Project Title: | |
| 0025 | Infrastructure - Fisheries Assistance | |
| Projected Start Date: | Projected End Date: | |
| 05/06/2008 | 05/08/2013 | |
| Benefit Type: | Completed Activity Actual Er | d Date: |
| Area () | | |
| National Objective: | Responsible Organization: | |
| N/A | Charles Pistis | |
| Overall | Jul 1 thru Sep 30, 2011 | To Date |
| Total Projected Budget from All Sources | N/A | \$30,296.19 |
| Total Budget | \$0.00 | \$30,296.19 |
| Total Obligated | \$1,000,000.00 | \$1,030,296.19 |
| Total Funds Drawdown | \$0.00 \$0.00 | \$30,296.19 |
| Program Funds Drawdown Program Income Drawdown | \$0.00 \$0.00 | \$30,296.19 \$0.00 |
| Program Income Received | \$0.00 | \$0.00 |
| Total Funds Expended | \$0.00 | \$30,296.19 |
| Charles Marcus Adams | \$0.00 | \$2,678.34 |
| Charles Pistis | \$0.00 | \$3,037.99 |
| Flaxen D. L. Conway | \$0.00 | \$2,744.16 |
| Glenn Haight | \$0.00 | \$3,350.61 |
| Hugh S Cowperthwaite | \$0.00 | \$1,840.74 |
| Jennifer Litteral | \$0.00 | \$3,439.81 |
| Kenneth J. Roberts | \$0.00 | \$1,500.00 |
| Lisa C. Schiavineto | \$0.00 | \$2,347.49 |
| Office of Community Development (OCD), Disaster Recove | ry\$0.00 | \$0.00 |
| Paula J. Cullenberg | \$0.00 | \$2,776.17 |
| Raymond J. Rhodes | \$0.00 | \$2,376.64 |
| Richard K. Wallace | \$0.00 | \$1,877.74 |
| Thomas J. Murray | \$0.00 | \$2,326.50 |
| Match Contributed | \$0.00 | \$0.00 |

Activity Description:

Consultation fees paid to nation-wide fisheries experts brought to Louisiana to evaluate program proposals. Additionally, \$ 1 million of this activity covers environmental costs.

Location Description:

Planning for all state-wide Fisheries projects, generally for coastal parishes.



Activity Progress Narrative:

Additional funds obligated this quarter due to a budget amendment.

Accomplishments Performance Measures

No Accomplishments Performance Measures found.

Beneficiaries Performance Measures

No Beneficiaries Performance Measures found.

Activity Locations

No Activity Locations found.

Other Funding Sources Budgeted - Detail

No Other Match Funding Sources Found

Other Funding Sources

No Other Funding Sources Found Total Other Funding Sources



IFIS - Budget of Projects Not Yet Approved IFIS - Budget of Projects Not Yet Approved

| Activitiy Category: | Activity Status: | |
|---|---|--|
| Planning | Under Way | |
| Project Number: | Project Title: | |
| 0025 | Infrastructure - Fisheries Assista | ance |
| Projected Start Date: | Projected End Date: | |
| 06/30/2008 | 06/30/2013 | |
| Benefit Type: Area() | Completed Activity Actual | End Date: |
| National Objective: | Responsible Organization: | |
| Low/Mod | | |
| | Office of Community Developme | ent (OCD), Disaster |
| Overall | Office of Community Developme | ent (OCD), Disaster To Date |
| | | |
| Overall | Jul 1 thru Sep 30, 2011 | To Date |
| Overall Total Projected Budget from All Sources | Jul 1 thru Sep 30, 2011 N/A | To Date \$2,234,392.81 |
| Overall Total Projected Budget from All Sources Total Budget | Jul 1 thru Sep 30, 2011 N/A \$0.00 | To Date \$2,234,392.81 \$2,234,392.81 |
| Overall Total Projected Budget from All Sources Total Budget Total Obligated | Jul 1 thru Sep 30, 2011 N/A \$0.00 (\$2,284,392.81) | To Date \$2,234,392.81 \$2,234,392.81 \$0.00 |

| Overall | Jul 1 thru Sep 30, 2011 | To Date |
|---|-------------------------|----------------|
| Total Projected Budget from All Sources | N/A | \$2,234,392.81 |
| Total Budget | \$0.00 | \$2,234,392.81 |
| Total Obligated | (\$2,284,392.81) | \$0.00 |
| Total Funds Drawdown | \$0.00 | \$0.00 |
| Program Funds Drawdown | \$0.00 | \$0.00 |
| Program Income Drawdown | \$0.00 | \$0.00 |
| Program Income Received | \$0.00 | \$0.00 |
| Total Funds Expended | \$0.00 | \$0.00 |
| Office of Community Development (OCD), Disast | er Recovery\$0.00 | \$0.00 |
| Match Contributed | \$0.00 | \$0.00 |

Activity Description:

This activity holds funds for Fisheries Projects not yet approved.

Location Description:

Louisiana Coastal Fisheries

Activity Progress Narrative:

Funds were prematurely obligated prior to being contracted through a cooperative endeavor agreement (CEA) with a grantee.

Accomplishments Performance Measures

No Accomplishments Performance Measures found.

Beneficiaries Performance Measures

No Beneficiaries Performance Measures found.



Other Funding Sources Budgeted - Detail

No Other Match Funding Sources Found

Other Funding Sources

No Other Funding Sources Found Total Other Funding Sources



ILOC - 00004 Sewerage & Water Board Utilities Improvement

Activitiy Category:

Construction/reconstruction of water/sewer lines or systems

Project Number:

0022

Projected Start Date:

02/09/2010

Benefit Type: Area ()

National Objective: Urgent Need

Activity Status: Under Way Project Title: Infrastructure - Local Government Projected End Date: 02/09/2013 Completed Activity Actual End Date:

Responsible Organization:

Sewerage and Water Board of New Orleans

| Overall | Jul 1 thru Sep 30, 2011 | To Date |
|---|-------------------------|-----------------|
| Total Projected Budget from All Sources | N/A | \$15,000,000.00 |
| Total Budget | \$0.00 | \$15,000,000.00 |
| Total Obligated | \$0.00 | \$15,000,000.00 |
| Total Funds Drawdown | \$32,185.05 | \$14,412,824.08 |
| Program Funds Drawdown | \$32,185.05 | \$14,412,824.08 |
| Program Income Drawdown | \$0.00 | \$0.00 |
| Program Income Received | \$0.00 | \$0.00 |
| Total Funds Expended | \$32,185.05 | \$14,412,824.08 |
| Sewerage and Water Board of New Orleans | \$32,185.05 | \$14,412,824.08 |
| Match Contributed | \$0.00 | \$0.00 |

Activity Description:

This project will involve the assessment and repair and/or replacement of sanitary sewer piping and manholes, water mains, and major storm drainage piping and other related items owned and operated by the Sewerage and Water Board as needed in the public right of way at various locations within the project limits of the South Louisiana Submerged Roads Program.

Location Description:

East Bank of New Orleans, 70112

Activity Progress Narrative:

\$32,185.05 was expended the 3rd quarter of 2011 for construction of Submergered Roads Utilities Improvement Project(s). Desirae Williams >Infrastructure Analyst >(225) 219-9600

Accomplishments Performance Measures





No Beneficiaries Performance Measures found.

Activity Locations

No Activity Locations found.

Other Funding Sources Budgeted - Detail

No Other Match Funding Sources Found

Other Funding Sources No Other Funding Sources Found Total Other Funding Sources



ILOC - 00005 The Cove

| Activitiy Category: | Activity Status: | |
|--|-------------------------------------|-------------------|
| Rehabilitation/reconstruction of public facilities | Under Way | |
| Project Number: | Project Title: | |
| 0022 | Infrastructure - Local Government | |
| Projected Start Date: | Projected End Date: | |
| 07/13/2009 | 05/29/2012 | |
| Benefit Type: Area() | Completed Activity Actual End Date: | |
| National Objective: | Responsible Organization | : |
| Slums and Blight | Louisiana Office of Facility Plan | ining and Control |
| Overall | Jul 1 thru Sep 30, 2011 | To Date |
| Total Projected Budget from All Sources | N/A | \$3 124 718 0 |

| Overall | Jui i unu Sep 30, 2011 | TO Date |
|---|------------------------|----------------|
| Total Projected Budget from All Sources | N/A | \$3,124,718.00 |
| Total Budget | \$0.00 | \$3,124,718.00 |
| Total Obligated | \$0.00 | \$3,124,718.00 |
| Total Funds Drawdown | \$766,421.96 | \$2,297,438.71 |
| Program Funds Drawdown | \$766,421.96 | \$2,297,438.71 |
| Program Income Drawdown | \$0.00 | \$0.00 |
| Program Income Received | \$0.00 | \$0.00 |
| Total Funds Expended | \$766,421.96 | \$2,297,438.71 |
| Louisiana Office of Facility Planning and Control | \$766,421.96 | \$2,297,438.71 |
| Match Contributed | \$0.00 | \$0.00 |

Activity Description:

This project will renovate the north and south wings of the University of New Orleans dining facility (known as The Cove), and demolish and reconstruct the central section. The renovated building will be fully restored as well.

Location Description:

2000 Lakeshore Drive, New Orleans, LA 70148

Activity Progress Narrative:

\$766,421.96 was expended the 3rd quarter of 2011 for construction of The Cove. Alberta Pate >Infrastructure Analyst >(225) 219-9600

Accomplishments Performance Measures



No Beneficiaries Performance Measures found.

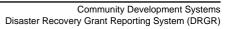
Activity Locations

No Activity Locations found.

Other Funding Sources Budgeted - Detail

No Other Match Funding Sources Found

| Other Funding Sources | Amount |
|-----------------------------|--------------|
| FEMA Public Assistance | \$391,350.24 |
| Private Funds | \$558,449.76 |
| Total Other Funding Sources | \$0.00 |





ILOC - 00008 Woldenberg Riverfront Park - Wharves Repair

Activitiy Category:

Rehabilitation/reconstruction of a public improvement

Project Number:

0022

Projected Start Date:

10/21/2010

Benefit Type: Area ()

National Objective: Low/Mod

Activity Status: Under Way Project Title: Infrastructure - Local Government Projected End Date: 02/09/2012 Completed Activity Actual End Date:

Responsible Organization:

Audubon Nature Institute

| Overall Total Projected Budget from All Sources | Jul 1 thru Sep 30, 2011 N/A | To Date \$2,250,000.00 |
|---|--------------------------------|----------------------------------|
| Total Budget | \$0.00 | \$2,250,000.00 |
| Total Obligated | \$0.00 | \$2,250,000.00 |
| Total Funds Drawdown | \$628,226.49 | \$628,226.49 |
| Program Funds Drawdown | \$628,226.49 | \$628,226.49 |
| Program Income Drawdown | \$0.00 | \$0.00 |
| Program Income Received | \$0.00 | \$0.00 |
| Total Funds Expended | \$628,226.49 | \$628,226.49 |
| Audubon Nature Institute | \$628,226.49 | \$808,877.19 |
| Match Contributed | \$0.00 | \$0.00 |

Activity Description:

This project repairs the damages suffered to the upper and lower Bienville Street Wharves, in Woldenberg Riverfront Park as a result of damages resulting from Hurricane Katrina.

Location Description:

#1 Canal Street, New Orleans, LA 70130

Activity Progress Narrative:

\$628,226.49 was expended the 3rd quarter of 2011 for construction of the "Preserving Woldenberg Riverfront Park" project. Alberta Pate >Infrastructure Analyst >(225) 219-9600

Accomplishments Performance Measures



No Beneficiaries Performance Measures found.

Activity Locations

No Activity Locations found.

Other Funding Sources Budgeted - Detail

No Other Match Funding Sources Found

Other Funding Sources No Other Funding Sources Found Total Other Funding Sources



ILOC - 00013 University of New Orleans - University Center

| Activitiy Category: | Activity Status: |
|--|---|
| Rehabilitation/reconstruction of public facilities | Under Way |
| Project Number: | Project Title: |
| 0022 | Infrastructure - Local Government |
| Projected Start Date: | Projected End Date: |
| 07/13/2009 | 06/30/2014 |
| Benefit Type: Area() | Completed Activity Actual End Date: |
| National Objective: | Responsible Organization: |
| Urgent Need | Louisiana Office of Facility Planning and Control |
| | |

| Overall | Jul 1 thru Sep 30, 2011 | To Date |
|---|-------------------------|----------------|
| Total Projected Budget from All Sources | N/A | \$2,404,027.00 |
| Total Budget | \$0.00 | \$2,404,027.00 |
| Total Obligated | \$0.00 | \$2,404,027.00 |
| Total Funds Drawdown | \$26,209.41 | \$166,259.85 |
| Program Funds Drawdown | \$26,209.41 | \$166,259.85 |
| Program Income Drawdown | \$0.00 | \$0.00 |
| Program Income Received | \$0.00 | \$0.00 |
| Total Funds Expended | \$26,209.41 | \$166,259.85 |
| Louisiana Office of Facility Planning and Control | \$26,209.41 | \$166,259.85 |
| Match Contributed | \$0.00 | \$0.00 |

Activity Description:

This project renovates administrative office and meeting spaces.

Location Description:

2000 Lakeshore Dr., New Orleans, LA 70148

Activity Progress Narrative:

\$26,209.41 was expended the 3rd quarter of 2011 for construction of the University of New Orleans - University Center. Desirae Williams >Infrastructure Analyst >(225) 219-9600

Accomplishments Performance Measures



No Beneficiaries Performance Measures found.

Activity Locations

No Activity Locations found.

Other Funding Sources Budgeted - Detail

No Other Match Funding Sources Found

Other Funding Sources No Other Funding Sources Found Total Other Funding Sources



ILOC - 00014A Pres. Resource Cntr. - Operation Comeback -Rehab.

| Activitiy Category: | Activity Status: | |
|---|-------------------------------------|----------------|
| Rehabilitation/reconstruction of residential structures | Under Way | |
| Project Number: | Project Title: | |
| 0022 | Infrastructure - Local Government | |
| Projected Start Date: | Projected End Date: | |
| 03/08/2010 | 03/08/2013 | |
| Benefit Type: Direct(HouseHold) | Completed Activity Actual End Date: | |
| National Objective: | Responsible Organization: | |
| Slums and Blight | New Orleans Redevelopment Authority | |
| Overall | Jul 1 thru Sep 30, 2011 | To Date |
| Total Projected Budget from All Sources | N/A | \$1,039,736.70 |
| Total Budget | \$0.00 | \$1,039,736.70 |
| Total Obligated | \$94,500.00 | \$1,039,736.70 |
| Total Funds Drawdown | \$0.00 | \$661,047.04 |
| Program Funds Drawdown | \$0.00 | \$661,047.04 |
| Program Income Drawdown | \$0.00 | \$0.00 |
| Program Income Received | \$0.00 | \$0.00 |
| Total Funds Expended | \$0.00 | \$661,047.04 |
| New Orleans Redevelopment Authority | \$0.00 | \$661,047.04 |
| | | |

Match Contributed

Activity Description:

This project centers on the historic preservation of 5 residential locations. These locations were chosen with an eye toward revitalizing the residential areas and rebuilding the neighborhood community. Typical purchasers of the residential properties under this program are low-moderate income and new to homeownership, and providing these populations with reasonable housing is a good way to begin increasing occupancy in an area where only about 50% of the residents have returned.

\$0.00

Location Description:

603 Forstall St., 5450-52 Dauphine St., 1423 N. Claiborne Ave., 2200-02 St. Philip St., 2404-06 St. Ann St.

Activity Progress Narrative:

Funds obligated due to a budget amendment.

No expenditures have been reported nor requests for reimbursement been submitted on this portion of the project. Last conversation was that Preservation Resource Center (PRC) staff were in the process of compiling invoices and preparing draw requests after making certain that labor compliance issues were addressed. Still in review. R.M. Jackson

>Compliance Analyst >(225) 219-9600 \$0.00



Accomplishments Performance Measures

| | This Report Period | Cumulative Actual Total / Expected |
|--------------------|--------------------|---|
| | Total | Total |
| # of Housing Units | 0 | 0/5 |

Beneficiaries Performance Measures

No Beneficiaries Performance Measures found.

Activity Locations

No Activity Locations found.

Other Funding Sources Budgeted - Detail

No Other Match Funding Sources Found

Other Funding Sources

No Other Funding Sources Found Total Other Funding Sources



ILOC - 00014B Pres. Resource Cntr. - Oper. Comeback - Pub. Fac.

| Activitiy Category: | Activity Status: | |
|--|-------------------------------------|--------------|
| Rehabilitation/reconstruction of public facilities | Under Way | |
| Project Number: | Project Title: | |
| 0022 | Infrastructure - Local Government | |
| Projected Start Date: | Projected End Date: | |
| 03/08/2010 | 03/08/2013 | |
| Benefit Type: Area() | Completed Activity Actual End Date: | |
| National Objective: | Responsible Organization: | |
| Slums and Blight | New Orleans Redevelopment Authority | |
| Overall | Jul 1 thru Sep 30, 2011 | To Date |
| Total Projected Budget from All Sources | N/A | \$610,263.30 |
| Total Budget | \$0.00 | \$610,263.30 |
| Total Obligated | \$55,500.00 | \$610,263.30 |
| Total Funds Drawdown | \$199,561.33 | \$420,367.35 |
| Program Funds Drawdown | \$199,561.33 | \$420,367.35 |
| Program Income Drawdown | \$0.00 | \$0.00 |
| Program Income Received | \$0.00 | \$0.00 |
| Total Funds Expended | \$199,561.33 | \$420,367.35 |
| New Orleans Redevelopment Authority | \$199,561.33 | \$420,367.35 |
| Match Contributed | \$0.00 | \$0.00 |

Activity Description:

This project centers on the historic preservation of 1 public facility to be used by a neighborhood community center. This project was chosen with an eye toward revitalizing the residential areas and rebuilding the neighborhood community. The community center will be utilized by the neighborhood and provide education on sustainable housing methods/practices as well as hosting other activities.

Location Description:

5200 Dauphine St., New Orleans, LA 70117

Activity Progress Narrative:

Funds obligated due to a budget amendment.

\$199,561.33 was expended the 3rd quarter of 2011 for construction for the Operation Comeback-Public Facility. New Orleans Redevelopment Authority (NORA) and Preservation Resource Center (PRC) through the efforts of Hunt, Gillot and Associates (HGA) have prepared and submitted the invoices from prior work product performed for reimbursement. Upon receipt by HGA and Reveiw by OCD, NORA and PRC were asked to submit responses on items needed clarification and additional supporting documentation. After receipt, review and auditing the draw requests were paid. The Public Facility project is 55% complete.

R.M. Jackson >Compliance Analyst >(225) 219-9600



Accomplishments Performance Measures

| | This Report Period | Cumulative Actual Total / Expected |
|------------------------|--------------------|------------------------------------|
| | Total | Total |
| # of Public Facilities | 0 | 0/1 |

Beneficiaries Performance Measures

No Beneficiaries Performance Measures found.

Activity Locations

No Activity Locations found.

Other Funding Sources Budgeted - Detail

No Other Match Funding Sources Found

| Other Funding Sources | Amount |
|-----------------------------|--------------|
| Private Funds | \$214,634.74 |
| Total Other Funding Sources | \$0.00 |



| Activitiy Category: | Activity Status: | |
|---|---|--------------|
| Planning | Under Way | |
| Project Number: | Project Title: | |
| 0022 | Infrastructure - Local Government | |
| Projected Start Date: | Projected End Date: | |
| 10/06/2010 | 11/15/2012 | |
| Benefit Type: Area() | Completed Activity Actual End Date: | |
| National Objective: | Responsible Organization: | |
| N/A | Southeast Louisiana Flood Protection Authority East | |
| Overall | Jul 1 thru Sep 30, 2011 | To Date |
| Total Projected Budget from All Sources | N/A | \$900,000.00 |
| Total Budget | \$0.00 | \$900,000.00 |
| Total Obligated | \$0.00 | \$900,000.00 |
| Total Funds Drawdown | \$54,426.42 | \$119,333.55 |
| Program Funds Drawdown | \$54,426.42 | \$119,333.55 |
| Program Income Drawdown | \$0.00 | \$0.00 |
| Program Income Received | \$0.00 | \$0.00 |
| Total Funds Expended | \$54,426.42 | \$119,333.55 |

Match Contributed

Activity Description:

This activity conducts planning and study activities related to flood protection for several risk-prone areas in St. Charles, Jefferson, and Orleans Parishes.

\$54,426.42

\$0.00

Location Description:

This area covers several areas in St. Charles, Jefferson, and Orleans Parishes.

Southeast Louisiana Flood Protection Authority East

Activity Progress Narrative:

\$54,426.42 was expended the 3rd quarter of 2011 for planning of the Southeast Louisiana Flood Protection Authority - East project. Alberta Pate >Infrastructure Analyst >(225) 219-9600

Accomplishments Performance Measures

No Accomplishments Performance Measures found.

\$119,333.55

\$0.00



No Beneficiaries Performance Measures found.

Activity Locations

No Activity Locations found.

Other Funding Sources Budgeted - Detail

No Other Match Funding Sources Found

Other Funding Sources No Other Funding Sources Found Total Other Funding Sources



ILOC - 00017 Abandoned Water Wells

| Activitiy Category: | Activity Status: | |
|---|---|--------------|
| Clearance and Demolition | Under Way | |
| Project Number: | Project Title: | |
| 0022 | Infrastructure - Local Governme | nt |
| Projected Start Date: | Projected End Date: | |
| 10/12/2010 | 11/11/2012 | |
| Benefit Type: Area () | Completed Activity Actual End Date: | |
| National Objective: | Responsible Organization: | |
| Urgent Need | Louisiana Department of Natural Resources | |
| Overall | Jul 1 thru Sep 30, 2011 | To Date |
| Total Projected Budget from All Sources | N/A | \$360,000.00 |
| Total Budget | \$0.00 | \$360,000.00 |
| Total Obligated | \$0.00 | \$360,000.00 |
| Total Funds Drawdown | \$18,802.50 | \$18,802.50 |
| Program Funds Drawdown | \$18,802.50 | \$18,802.50 |
| Program Income Drawdown | \$0.00 | \$0.00 |
| Program Income Received | \$0.00 | \$0.00 |
| Total Funds Expended | \$18,802.50 | \$18,802.50 |
| Louisiana Department of Natural Resources | \$18,802.50 | \$18,802.50 |

Match Contributed

Activity Description:

This project caps water wells damaged by Katrina and Rita which pose an environmental threat of contamination of the state's aquifers.

\$0.00

Location Description:

Multi-parish: Calcasieu, Cameron, Iberia, Orleans, St. Mary, St. Tammany, and Vermilion

Activity Progress Narrative:

\$18,802.50 was expended the 3rd quarter of 2011 for design of the Capping Water Wells project. Alberta Pate >Infrastructure Analyst >(225) 219-9600

Accomplishments Performance Measures

No Accomplishments Performance Measures found.

\$0.00



No Beneficiaries Performance Measures found.

Activity Locations

No Activity Locations found.

Other Funding Sources Budgeted - Detail

No Other Match Funding Sources Found

Other Funding Sources No Other Funding Sources Found Total Other Funding Sources



| Activitiy Category: | Activity Status: | |
|--|---|---|
| Rehabilitation/reconstruction of public facilities | Under Way | |
| Project Number: | Project Title: | |
| 0022 | Infrastructure - Local Government | |
| Projected Start Date: | Projected End Date: | |
| 01/01/2010 | 01/01/2013 | |
| Benefit Type: | Completed Activity Actual End Date: | |
| Area () | | |
| National Objective: | Responsible Organization: | |
| Slums and Blight | Louisiana Stadium & Exposition District | |
| | | |
| Overall | Jul 1 thru Sep 30, 2011 | To Date |
| Overall Total Projected Budget from All Sources | Jul 1 thru Sep 30, 2011 N/A | To Date \$40,000,000.00 |
| | · · · · · · · · · · · · · · · · · · · | |
| Total Projected Budget from All Sources | N/A | \$40,000,000.00 \$40,000,000.00 \$40,000,000.00 |
| Total Projected Budget from All Sources Total Budget | N/A \$0.00 | \$40,000,000.00 \$40,000,000.00 |
| Total Projected Budget from All Sources Total Budget Total Obligated | N/A \$0.00 \$0.00 | \$40,000,000.00 \$40,000,000.00 \$40,000,000.00 |
| Total Projected Budget from All Sources Total Budget Total Obligated Total Funds Drawdown | N/A \$0.00 \$0.00 \$11,974,692.00 | \$40,000,000.00 \$40,000,000.00 \$40,000,000.00 \$40,000,000.00 |
| Total Projected Budget from All Sources Total Budget Total Obligated Total Funds Drawdown Program Funds Drawdown | N/A \$0.00 \$0.00 \$11,974,692.00 \$11,974,692.00 | \$40,000,000.00 \$40,000,000.00 \$40,000,000.00 \$40,000,000.00 \$40,000,000.00 |
| Total Projected Budget from All Sources Total Budget Total Obligated Total Funds Drawdown Program Funds Drawdown Program Income Drawdown | N/A \$0.00 \$11,974,692.00 \$11,974,692.00 \$0.00 | \$40,000,000.00 \$40,000,000.00 \$40,000,000.00 \$40,000,000.00 \$40,000,000.00 \$0.00 |
| Total Projected Budget from All Sources Total Budget Total Obligated Total Funds Drawdown Program Funds Drawdown Program Income Drawdown Program Income Received | N/A \$0.00 \$0.00 \$11,974,692.00 \$11,974,692.00 \$0.00 \$0.00 | \$40,000,000.00 \$40,000,000.00 \$40,000,000.00 \$40,000,000.00 \$40,000,000.00 \$0.00 \$0.00 |

Activity Description:

Complete renovation and selected upgrades to the LA Superdome.

Location Description:

Sugar Bowl Drive New Orleans, LA 70112

Activity Progress Narrative:

\$11,974,692.00 was expended the 3rd quarter of 2011 for construction and was a reimbursement for work on the Superdome completed several years prior. Keith Gautreau >Infrastructure Analyst >(225) 219-9600

Accomplishments Performance Measures



No Beneficiaries Performance Measures found.

Activity Locations

No Activity Locations found.

Other Funding Sources Budgeted - Detail

No Other Match Funding Sources Found

| Other Funding Sources | Amount |
|-----------------------------|-----------------|
| FEMA Public Assistance | \$87,716,034.14 |
| Private Funds | \$15,519,510.10 |
| Total Other Funding Sources | \$0.00 |



ILOC - 00019 NORA Blight Removal Program

Activitiy Category:

Econ. development or recovery activity that creates/retains jobs

Project Number:

0022

Projected Start Date:

08/13/2010

Benefit Type: Area ()

National Objective: Slums and Blight

Activity Status:

Under Way **Project Title:** Infrastructure - Local Government **Projected End Date:**

08/13/2013

Completed Activity Actual End Date:

Responsible Organization:

New Orleans Redevelopment Authority

| Overall | Jul 1 thru Sep 30, 2011 | To Date |
|---|-------------------------|----------------|
| Total Projected Budget from All Sources | N/A | \$2,120,000.00 |
| Total Budget | \$0.00 | \$2,120,000.00 |
| Total Obligated | \$120,000.00 | \$2,120,000.00 |
| Total Funds Drawdown | \$182,362.50 | \$295,850.70 |
| Program Funds Drawdown | \$182,362.50 | \$295,850.70 |
| Program Income Drawdown | \$0.00 | \$0.00 |
| Program Income Received | \$0.00 | \$0.00 |
| Total Funds Expended | \$182,362.50 | \$295,850.70 |
| New Orleans Redevelopment Authority | \$182,362.50 | \$295,850.70 |
| Match Contributed | \$0.00 | \$0.00 |

Activity Description:

The disaster recovery CDBG funds will be used by the New Orleans Redevelopment Authority (NORA) as gap financing for the construction of a new mixed-use building at 1409 Oretha Castle Haley Boulevard. This project, in partnership with the non-profit developer Gulf Coast Housing Partnership, will construct an 83,000 square foot building, including 20,000 square feet of commercial space for NORA offices and three retailers and 63,000 square for a 70 unit multi-family housing development for low-moderate income seniors age 55 and over.

Location Description:

1409 Oretha Castle Haley Blvd., New Orleans, LA 70113

Activity Progress Narrative:

Additional funds obligated due to a budget amendment. \$182,362.50 was expended the 3rd quarter of 2011 for construction as part of the NORA Blight Removal Program. Desirae Williams >Infrastructure Analyst >(225) 219-9600

Accomplishments Performance Measures



No Beneficiaries Performance Measures found.

Activity Locations

No Activity Locations found.

Other Funding Sources Budgeted - Detail

No Other Match Funding Sources Found

| Other Funding Sources | Amount |
|-----------------------------------|----------------|
| Community Development Block Grant | \$8,181,036.00 |
| Private Funds | \$8,468,595.00 |
| Total Other Funding Sources | \$0.00 |





ILOC - 00029 Woldenberg Riverfront Park - Sculpture Restoration

Activitiy Category: Activity Status: Rehabilitation/reconstruction of a public improvement Planned **Project Number: Project Title:** 0022 Infrastructure - Local Government **Projected Start Date: Projected End Date:** 10/06/2010 04/22/2012 **Benefit Type: Completed Activity Actual End Date:** Area () National Objective: **Responsible Organization:** Low/Mod Audubon Nature Institute **Overall** Jul 1 thru Sep 30, 2011 **To Date Total Projected Budget from All Sources** N/A \$265,000.00 **Total Budget** \$0.00 \$265,000.00 **Total Obligated** \$0.00 \$265,000.00 **Total Funds Drawdown** \$155,968.10 \$155,968.10 **Program Funds Drawdown** \$155,968.10 \$155,968.10 Program Income Drawdown \$0.00 \$0.00 **Program Income Received** \$0.00 \$0.00 **Total Funds Expended** \$155,968.10 \$155,968.10 Audubon Nature Institute \$155,968.10 \$155,968.10 **Match Contributed** \$0.00 \$0.00

Activity Description:

This project completes repairs and reconditions of sculptures and monuments located in Woldenberg Riverfront Park.

Location Description:

#1 Canal Street, New Orleans, LA 70130

Activity Progress Narrative:

\$155,968.10 was expended the 3rd quarter of 2011 for construction of the "Preserving Woldenberg Riverfront Park - Sculpture Restoration" project. Alberta Pate >Infrastructure Analyst >(225) 219-9600

Accomplishments Performance Measures



No Beneficiaries Performance Measures found.

Activity Locations

No Activity Locations found.

Other Funding Sources Budgeted - Detail

No Other Match Funding Sources Found

Other Funding Sources No Other Funding Sources Found Total Other Funding Sources



ILOC - 00034 Westbank Major Crime Task Force

| Activitiy Category: | Activity Status: | |
|---|-------------------------------------|--------------|
| Public services | Under Way | |
| Project Number: | Project Title: | |
| 0022 | Infrastructure - Local Government | |
| Projected Start Date: | Projected End Date: | |
| 01/13/2011 | 09/06/2013 | |
| Benefit Type: | Completed Activity Actual End Date: | |
| Area() | | |
| National Objective: | Responsible Organization: | |
| Urgent Need | City of Gretna Police Department | |
| Overall | Jul 1 thru Sep 30, 2011 | To Date |
| Total Projected Budget from All Sources | N/A | \$150,000.00 |
| Total Budget | \$0.00 | \$150,000.00 |
| Total Obligated | \$0.00 | \$150,000.00 |
| Total Funds Drawdown | \$74,716.05 | \$74,716.05 |
| Program Funds Drawdown | \$74,716.05 | \$74,716.05 |
| Program Income Drawdown | \$0.00 | \$0.00 |
| Program Income Received | \$0.00 | \$0.00 |
| Total Funds Expended | \$74,716.05 | \$74,716.05 |
| City of Gretna Police Department | \$74,716.05 | \$74,716.05 |
| Match Contributed | \$0.00 | \$0.00 |

Activity Description:

The proposed project will implement an expansion of the program from a pilot program to an actual permanent program. Funding will be utilized to pay for salaries and benefits for three officers assigned to the Westbank Major Crime Task Force for one year. The rate for each officer will be \$40,000.00 + \$10,000.00 in benefits, for a total of \$50,000.00.

Location Description:

Gretna, Jefferson Parish

Activity Progress Narrative:

\$74,716.05 was expended the 3rd quarter of 2011 for public service in the Westbank Major Crime Task Force project. Alberta Pate >Infrastructure Analyst >(225) 219-9600

Accomplishments Performance Measures



No Beneficiaries Performance Measures found.

Activity Locations

No Activity Locations found.

Other Funding Sources Budgeted - Detail

No Other Match Funding Sources Found

Other Funding Sources No Other Funding Sources Found Total Other Funding Sources



| Activitiy Category: | Activity Status: | |
|---|-------------------------------------|----------------|
| Public services | Under Way | |
| Project Number: | Project Title: | |
| 0022 | Infrastructure - Local Government | |
| Projected Start Date: | Projected End Date: | |
| 05/12/2011 | 05/12/2014 | |
| Benefit Type: | Completed Activity Actual End Date: | |
| Area () | | |
| National Objective: | Responsible Organization: | |
| Urgent Need | Capital Area Transit System | |
| Overall | Jul 1 thru Sep 30, 2011 | To Date |
| Total Projected Budget from All Sources | N/A | \$500,000.00 |
| Total Budget | \$0.00 | \$500,000.00 |
| Total Obligated | \$2,000,000.00 | \$2,000,000.00 |
| Total Funds Drawdown | \$0.00 | \$0.00 |
| Program Funds Drawdown | \$0.00 | \$0.00 |
| Program Income Drawdown | \$0.00 | \$0.00 |
| Program Income Received | \$0.00 | \$0.00 |
| Total Funds Expended | \$0.00 | \$0.00 |
| Capital Area Transit System | \$0.00 | \$0.00 |
| Match Contributed | \$0.00 | \$0.00 |

Activity Description:

This project provides subsidy funds in the amount of \$500,000 to address the urgent need created by the relocation of thousands of low-income persons to Baton Rouge thereby creating severe stress on the transit system budget.

Location Description:

City of Baton Rouge

Activity Progress Narrative:

Funds obligated this quarter.

Accomplishments Performance Measures

| | This Report Period | Cumulative Actual Total / Expected |
|--------------------|--------------------|------------------------------------|
| | Total | Total |
| # of Housing Units | 0 | 0/0 |

Beneficiaries Performance Measures

No Beneficiaries Performance Measures found.



Other Funding Sources Budgeted - Detail

No Other Match Funding Sources Found

Other Funding Sources

No Other Funding Sources Found Total Other Funding Sources



ILTR - 00003

Lafitte Greenway

Activity Status:

Under Way

06/02/2014

Project Title:

Projected End Date:

Responsible Organization:

City of New Orleans - K/R

Infrastructure - Long Term Community Recovery

Completed Activity Actual End Date:

Activitiy Category:

Rehabilitation/reconstruction of a public improvement

Project Number:

0021

Projected Start Date:

03/25/2009

Benefit Type: Area ()

National Objective: Low/Mod

| Overall | Jul 1 thru Sep 30, 2011 | To Date |
|---|-------------------------|----------------|
| Total Projected Budget from All Sources | N/A | \$7,600,000.00 |
| Total Budget | \$0.00 | \$7,600,000.00 |
| Total Obligated | \$0.00 | \$7,600,000.00 |
| Total Funds Drawdown | \$361,456.99 | \$361,456.99 |
| Program Funds Drawdown | \$361,456.99 | \$361,456.99 |
| Program Income Drawdown | \$0.00 | \$0.00 |
| Program Income Received | \$0.00 | \$0.00 |
| Total Funds Expended | \$361,456.99 | \$361,456.99 |
| City of New Orleans - K/R | \$361,456.99 | \$361,456.99 |
| Match Contributed | \$0.00 | \$0.00 |

Activity Description:

Bike/pedestrian trail and greenway/cultural corridor

Location Description:

Lafitte Greenway, New Orleans, LA 70112

Activity Progress Narrative:

Admin, Planning, and Design.

The project will repurpose an abandoned former rail line right of way (ROW) as a linear park. The Lafitte Greenway, as envisioned by planners and residents will provide a variety of uses (pedestrian, passive, sports, recreational, etc.) Final Design incorporates suggested and approved ideas gleaned from charrettes held. Some preliminary construction work has been started/done. R.M. Jackson >Compliance Analyst >(225) 219-9600

>

Accomplishments Performance Measures



No Beneficiaries Performance Measures found.

Activity Locations

No Activity Locations found.

Other Funding Sources Budgeted - Detail

No Other Match Funding Sources Found

| Other Funding Sources | Amount |
|-----------------------------|--------------|
| Private Funds | \$485,000.00 |
| Total Other Funding Sources | \$0.00 |





ILTR - 00005 Cameron Square West Annex Building/Police Jury Adm

| Activitiy Category: Construction of buildings for the general conduct of government Project Number: 0021 Projected Start Date: 11/10/2008 Benefit Type: Area () | Activity Status: Under Way Project Title: Infrastructure - Long Term Community Recovery Projected End Date: 06/03/2018 Completed Activity Actual End Date: | |
|--|--|--|
| National Objective: Urgent Need | Responsible Organization: Cameron Parish Police Jury | |
| Overall Total Projected Budget from All Sources Total Budget Total Obligated Total Funds Drawdown Program Funds Drawdown Program Income Drawdown Program Income Received Total Funds Expended Louisiana Office of Facility Planning and Control | Jul 1 thru Sep 30, 2011 N/A \$0.00 (\$181,036.00) \$655,276.89 \$0.00 \$0.00 \$0.00 \$655,276.89 \$655,276.89 \$655,276.89 | To Date \$6,464,964.00 \$6,464,964.00 \$3,740,720.26 \$3,740,720.26 \$0.00 \$0.00 \$3,740,720.26 \$3,740,720.26 |
| Match Contributed | \$0.00 | \$0.00 |

Activity Description:

The project funded the design and construction of a new office building for Cameron Parish Police Jury officials.

Location Description:

Smith Circle, Cameron, LA 70631

Activity Progress Narrative:

Funds de-obligated due to a budget amendment. Construction. Keith Gautreau >Infrastructure Analyst >(225) 219-9600

Accomplishments Performance Measures

No Beneficiaries Performance Measures found.

Activity Locations

No Activity Locations found.

Other Funding Sources Budgeted - Detail

No Other Match Funding Sources Found

Other Funding Sources No Other Funding Sources Found Total Other Funding Sources



ILTR - 00018 Broadmoor Streetscape Project NO1023

Projected End Date:

Responsible Organization:

City of New Orleans - K/R

Infrastructure - Long Term Community Recovery

Completed Activity Actual End Date:

Activity Status:

Under Way

05/03/2014

Project Title:

Activitiy Category:

Rehabilitation/reconstruction of a public improvement

Project Number:

0021

Projected Start Date: 06/03/2008

Benefit Type: Area ()

National Objective: Low/Mod

| Overall | Jul 1 thru Sep 30, 2011 | To Date |
|---|-------------------------|--------------|
| Total Projected Budget from All Sources | N/A | \$381,439.00 |
| Total Budget | \$0.00 | \$381,439.00 |
| Total Obligated | \$131,439.00 | \$381,439.00 |
| Total Funds Drawdown | \$0.00 | \$21,985.00 |
| Program Funds Drawdown | \$0.00 | \$21,985.00 |
| Program Income Drawdown | \$0.00 | \$0.00 |
| Program Income Received | \$0.00 | \$0.00 |
| Total Funds Expended | \$0.00 | \$21,985.00 |
| City of New Orleans - K/R | \$0.00 | \$21,985.00 |
| Match Contributed | \$0.00 | \$0.00 |

Activity Description:

The funding will help in the design of improved sidewalks, driveways, signage and landscaping.

Location Description:

General Pershing Street from Broad to S. Miro Street, New Orleans, LA 70125

Activity Progress Narrative:

Additional funds obligated due to a budget amendment.

Accomplishments Performance Measures

| - | This Report Period | Cumulative Actual Total / Expected |
|--|--------------------|------------------------------------|
| | Total | Total |
| # of Linear feet of Public Improvement | 0 | 0/0 |



No Beneficiaries Performance Measures found.

Activity Locations

No Activity Locations found.

Other Funding Sources Budgeted - Detail

No Other Match Funding Sources Found

Other Funding Sources No Other Funding Sources Found Total Other Funding Sources



ILTR - 00021 Oretha Castle Haley Streetscaping Project-NewOrlea

Activitiy Category: Activity Status: Rehabilitation/reconstruction of a public improvement Under Way **Project Number: Project Title:** 0021 Infrastructure - Long Term Community Recovery **Projected End Date: Projected Start Date:** 06/03/2008 06/03/2014 **Benefit Type: Completed Activity Actual End Date:** Area () National Objective: **Responsible Organization:** Low/Mod City of New Orleans - K/R **Overall** Jul 1 thru Sep 30, 2011 **To Date Total Projected Budget from All Sources** N/A \$965,000.00 **Total Budget** \$0.00 \$965,000.00 **Total Obligated** \$665,000.00 \$965,000.00 **Total Funds Drawdown** \$0.00 \$31,159.00 **Program Funds Drawdown** \$0.00 \$31,159.00 \$0.00 \$0.00 **Program Income Drawdown Program Income Received** \$0.00 \$0.00 **Total Funds Expended** \$0.00 \$31,159.00 City of New Orleans - K/R \$0.00 \$31,159.00 **Match Contributed** \$0.00 \$0.00

Activity Description:

The funding will help in the design of improved sidewalks, driveways, signage and landscaping.

Location Description:

Oretha Castle Haley Blvd. from Calliope Street to Martin Luther King Blvd., New Orleans, LA 70113

Activity Progress Narrative:

Additional funds obligated due to a budget amendment.

Accomplishments Performance Measures

| | This Report Period | Cumulative Actual Total / Expected |
|--|--------------------|---|
| | Total | Total |
| # of Linear feet of Public Improvement | 0 | 0/0 |



No Beneficiaries Performance Measures found.

Activity Locations

No Activity Locations found.

Other Funding Sources Budgeted - Detail

No Other Match Funding Sources Found

Other Funding Sources No Other Funding Sources Found Total Other Funding Sources



ILTR - 00024 South Claiborne Streetscape Project - New Orleans

| Activitiy Category: | Activity Status: | |
|---|-------------------------------------|-----------------|
| Rehabilitation/reconstruction of a public improvement | Under Way | |
| Project Number: | Project Title: | |
| 0021 | Infrastructure - Long Term Com | munity Recovery |
| Projected Start Date: | Projected End Date: | |
| 06/03/2008 | 09/16/2017 | |
| Benefit Type: | Completed Activity Actual End Date: | |
| Area () | | |
| National Objective: | Responsible Organization: | |
| Low/Mod | City of New Orleans - K/R | |
| Overall | Jul 1 thru Sep 30, 2011 | To Date |
| Total Projected Budget from All Sources | N/A | \$2,174,840.31 |
| Total Budget | \$0.00 | \$2,174,840.31 |
| Total Obligated | \$174,840.31 | \$2,174,840.31 |
| Total Funds Drawdown | \$0.00 | \$183,859.00 |
| Program Funds Drawdown | \$0.00 | \$183,859.00 |
| Program Income Drawdown | \$0.00 | \$0.00 |
| Program Income Received | \$0.00 | \$0.00 |
| Total Funds Expended | \$0.00 | \$183,859.00 |
| City of New Orleans - K/R | \$0.00 | \$183,859.00 |
| Match Contributed | \$0.00 | \$0.00 |

Activity Description:

The funding will help in the design of improved sidewalks, driveways, signage and landscaping.

Location Description:

S. Claiborne Avenue from Napolean to MLK Blvd, New Orleans, LA 70125

Activity Progress Narrative:

Additional funds obligated due to a budget amendment.

Accomplishments Performance Measures

| | This Report Period | Cumulative Actual Total / Expected |
|--|--------------------|---|
| | Total | Total |
| # of Linear feet of Public Improvement | 0 | 0/0 |



No Beneficiaries Performance Measures found.

Activity Locations

No Activity Locations found.

Other Funding Sources Budgeted - Detail

No Other Match Funding Sources Found

Other Funding Sources No Other Funding Sources Found Total Other Funding Sources



ILTR - 00029 Behrman Park Facility Improvements Project-NewOrle

| Activitiy Category: | Activity Status: | |
|---|-------------------------------------|-----------------|
| Rehabilitation/reconstruction of a public improvement | Under Way | |
| Project Number: | Project Title: | |
| 0021 | Infrastructure - Long Term Comm | nunity Recovery |
| Projected Start Date: | Projected End Date: | |
| 06/03/2008 | 06/02/2014 | |
| Benefit Type: Area() | Completed Activity Actual End Date: | |
| National Objective: | Responsible Organization: | |
| Low/Mod | City of New Orleans - K/R | |
| Overall | Jul 1 thru Sep 30, 2011 | To Date |
| Total Projected Budget from All Sources | N/A | \$1,296,432.00 |
| Total Budget | \$0.00 | \$1,296,432.00 |
| Total Obligated | \$0.00 | \$1,496,432.00 |
| Total Funds Drawdown | \$377,879.12 | \$468,957.22 |
| Program Funds Drawdown | \$377,879.12 | \$468,957.22 |
| Program Income Drawdown | \$0.00 | \$0.00 |
| Program Income Received | \$0.00 | \$0.00 |
| Total Funds Expended | \$377,879.12 | \$468,957.22 |
| City of New Orleans - K/R | \$377,879.12 | \$468,957.22 |
| Match Contributed | \$0.00 | \$0.00 |

Activity Description:

The project funded improvements to Behrman Park in New Orleans.

Location Description:

Behrman Park, New Orleans, LA 70114

Activity Progress Narrative:

Not Complete (waiting on Subs. completion). Construction Bethany Fields >Compliance Specialist >(225) 219-9600

Accomplishments Performance Measures





No Beneficiaries Performance Measures found.

Activity Locations

No Activity Locations found.

Other Funding Sources Budgeted - Detail

No Other Match Funding Sources Found

| Other Funding Sources | Amount |
|-----------------------------|----------------|
| Private Funds | \$1,081,787.00 |
| Total Other Funding Sources | \$0.00 |





ILTR - 00030 St. Anthony Pathway Project NO1037

Activitiy Category:

Rehabilitation/reconstruction of a public improvement

Project Number:

0021

Projected Start Date:

06/03/2008

Benefit Type: Area ()

National Objective: Slums and Blight

Activity Status: Under Way

Project Title:

Infrastructure - Long Term Community Recovery **Projected End Date:** 05/30/2014

Completed Activity Actual End Date:

Responsible Organization:

City of New Orleans - K/R

| Overall | Jul 4 thru Son 20, 2014 | To Date |
|---|-------------------------|--------------|
| Overall | Jul 1 thru Sep 30, 2011 | To Date |
| Total Projected Budget from All Sources | N/A | \$609,660.25 |
| Total Budget | \$0.00 | \$609,660.25 |
| Total Obligated | \$209,660.25 | \$609,660.25 |
| Total Funds Drawdown | \$0.00 | \$37,190.00 |
| Program Funds Drawdown | \$0.00 | \$37,190.00 |
| Program Income Drawdown | \$0.00 | \$0.00 |
| Program Income Received | \$0.00 | \$0.00 |
| Total Funds Expended | \$0.00 | \$37,190.00 |
| City of New Orleans - K/R | \$0.00 | \$37,190.00 |
| Match Contributed | \$0.00 | \$0.00 |

Activity Description:

The project will provide a continuous walking path between the University of New Orleans and I-610, which will allow for pedestrian travel through the Gentilly neighborhood.

Location Description:

Gentilly, New Orleans, LA 70112

Activity Progress Narrative:

Additional funds obligated due to a budget amendment.

Accomplishments Performance Measures

| | This Report Period | Cumulative Actual Total / Expected |
|--|--------------------|------------------------------------|
| | Total | Total |
| # of Linear feet of Public Improvement | 0 | 8/8 |



No Beneficiaries Performance Measures found.

Activity Locations

No Activity Locations found.

Other Funding Sources Budgeted - Detail

No Other Match Funding Sources Found

Other Funding Sources No Other Funding Sources Found Total Other Funding Sources



ILTR - 00034 Town of Delcambre Street Improvements

| Activitiy Category: | Activity Status: | |
|---|---|--------------|
| Construction/reconstruction of streets | Under Way | |
| Project Number: | Project Title: | |
| 0021 | Infrastructure - Long Term Community Recovery | |
| Projected Start Date: | Projected End Date: | |
| 04/14/2009 | 05/19/2012 | |
| Benefit Type: | Completed Activity Actual End Date: | |
| Area () | | |
| National Objective: | Responsible Organization: | |
| Urgent Need | Vermilion Parish Police Jury | |
| Overall | hul 4 three Core 20, 2044 | To Data |
| Overall | Jul 1 thru Sep 30, 2011 | To Date |
| Total Projected Budget from All Sources | N/A | \$219,222.00 |
| Total Budget | \$0.00 | \$219,222.00 |
| Total Obligated | \$0.00 | \$219,222.00 |
| Total Funds Drawdown | \$425.00 | \$216,817.90 |
| Program Funds Drawdown | \$425.00 | \$216,817.90 |
| Program Income Drawdown | \$0.00 | \$0.00 |
| Program Income Received | \$0.00 | \$0.00 |
| Total Funds Expended | \$425.00 | \$216,817.90 |
| Vermilion Parish Police Jury | \$425.00 | \$216,817.90 |
| Match Contributed | \$0.00 | \$0.00 |

Activity Description:

The project funded street improvements in the Town of Delcambre in Vermilion Parish.

Location Description:

Town of Delcambre: W. Church Street (N. Pelloat Street to N. Railroad Street); MLK Jr. Drive (Dead End to N. Landry Street); Shoulders along W. Church and N. Railroad Streets; parking area for Town Hall; N. Central Street (W. Main Street to MLK Jr. Drive); N. Saint Peter Street (W. Main Street to Dead End); Marguerite Street (Hwy 14 to W. LeBlanc Street); Lynn Street (Neil Street to 258' East of Neil, N. Marie Street to N. Aucoin Street, 258' East of Neil to N. Marie Street); W. LeBlanc Street (Coteau Road to Laodis Street)

Activity Progress Narrative:

Design. Keith Gautreau >Infrastructure Analyst >(225) 219-9600

Accomplishments Performance Measures

No Beneficiaries Performance Measures found.

Activity Locations

No Activity Locations found.

Other Funding Sources Budgeted - Detail

No Other Match Funding Sources Found

Other Funding Sources No Other Funding Sources Found Total Other Funding Sources



ILTR - 00039 Reinventing the Crescent-Downriver Park

| Activitiy Category: | Activity Status: | |
|--|---|-----------------|
| Rehabilitation/reconstruction of public facilities | Under Way | |
| Project Number: | Project Title: | |
| 0021 | Infrastructure - Long Term Community Recovery | |
| Projected Start Date: | Projected End Date: | |
| 09/25/2008 | 09/16/2017 | |
| Benefit Type: Area() | Completed Activity Actual End Date: | |
| National Objective: | Responsible Organization: | |
| Low/Mod | City of New Orleans - K/R | |
| Overall | Jul 1 thru Sep 30, 2011 | To Date |
| Total Projected Budget from All Sources | N/A | \$30,000,000.00 |
| Total Budget | \$0.00 | \$30,000,000.00 |
| Total Obligated | \$0.00 | \$30,000,000.00 |
| Total Funds Drawdown | \$2,008,747.64 | \$11,163,125.46 |
| Program Funds Drawdown | \$2,008,747.64 | \$11,163,125.46 |
| Program Income Drawdown | \$0.00 | \$0.00 |
| Program Income Received | \$0.00 | \$0.00 |
| Total Funds Expended | \$2,008,747.64 | \$11,163,125.46 |
| City of New Orleans - K/R | \$2,008,747.64 | \$11,163,125.46 |
| Match Contributed | \$0.00 | \$0.00 |

Activity Description:

The funding is part of the Downriver Park renovation project, which will provide places for recreation, civic gathering, cultural amenities and natural habitat.

Location Description:

Moonwalk in the French Quarter to Mazant St., New Orleans, LA 70117

Activity Progress Narrative:

Construction.

This quarter there was a discussion held among the parties involved regarding the change required due to cost prohibitions. A design change was made for the Mandeville crossing which is one of the entrances to the Park. After discussion the plans were changed to use the lesser cost prohibitive alternative in proceeding with the project. Draw Request #36 was received and processed September 26th, 2011.

R.M. Jackson >Compliance Analyst >(225) 219-9600

Accomplishments Performance Measures



No Beneficiaries Performance Measures found.

Activity Locations

No Activity Locations found.

Other Funding Sources Budgeted - Detail

No Other Match Funding Sources Found

Other Funding Sources No Other Funding Sources Found Total Other Funding Sources



ILTR - 00040 Code Enforcement Positions Project

| Activitiy Category: | Activity Status: | |
|---|---|----------------|
| Planning | Under Way | |
| Project Number: | Project Title: | |
| 0021 | Infrastructure - Long Term Community Recovery | |
| Projected Start Date: | Projected End Date: | |
| 09/25/2008 | 06/13/2014 | |
| Benefit Type: Area() | Completed Activity Actual End Date: | |
| National Objective: | Responsible Organization: | |
| N/A | City of New Orleans - K/R | |
| Overall | Jul 1 thru Sep 30, 2011 | To Date |
| Total Projected Budget from All Sources | N/A | \$1,643,926.00 |
| Total Budget | \$0.00 | \$1,643,926.00 |
| Total Obligated | \$782,252.00 | \$1,643,926.00 |
| Total Funds Drawdown | \$93,428.26 | \$352,277.39 |
| Program Funds Drawdown | \$93,428.26 | \$352,277.39 |
| Program Income Drawdown | \$0.00 | \$0.00 |
| Program Income Received | \$0.00 | \$0.00 |
| Total Funds Expended | \$93,428.26 | \$352,277.39 |
| City of New Orleans - K/R | \$93,428.26 | \$352,277.39 |
| Match Contributed | \$0.00 | \$0.00 |

Activity Description:

The funding will allow the hire of employees needed to implement recovery efforts.

Location Description:

1300 Perdido Street, New Orleans, LA 70112

Activity Progress Narrative:

Additional funds obligated due to a budget amendment. Admin and Code Enforcement. Amendment #2 submitted and approved for 5 permanent positions (Attorney II, Senior Attorney, Code Enforcement Technology Specialist, Code Enforcement Program Developer, and Program Specialist). R.M. Jackson >Compliance Analyst >(225) 219-9600

Accomplishments Performance Measures

No Beneficiaries Performance Measures found.

Activity Locations

No Activity Locations found.

Other Funding Sources Budgeted - Detail

No Other Match Funding Sources Found

Other Funding Sources No Other Funding Sources Found Total Other Funding Sources



| Activitiy Category: | Activity Status: | |
|---|-------------------------------------|----------------|
| Construction/reconstruction of streets | Under Way | |
| Project Number: | Project Title: | |
| 0021 | Infrastructure - Long Term Comm | unity Recovery |
| Projected Start Date: | Projected End Date: | |
| 10/06/2008 | 10/05/2014 | |
| Benefit Type: Area() | Completed Activity Actual End Date: | |
| National Objective: | Responsible Organization: | |
| Low/Mod | City of New Orleans - K/R | |
| Overall | Jul 1 thru Sep 30, 2011 | To Date |
| Total Projected Budget from All Sources | N/A | \$954,755.81 |
| Total Budget | \$0.00 | \$954,755.81 |
| Total Obligated | (\$394,477.19) | \$954,755.81 |
| Total Funds Drawdown | \$0.00 | \$652,105.37 |
| Program Funds Drawdown | \$0.00 | \$652,105.37 |
| Program Income Drawdown | \$0.00 | \$0.00 |
| Program Income Received | \$0.00 | \$0.00 |
| Total Funds Expended | \$0.00 | \$652,105.37 |
| City of New Orleans - K/R | \$0.00 | \$652,105.37 |
| Match Contributed | \$0.00 | \$0.00 |

Activity Description:

The project funded the design and construction of roadway improvements.

Location Description:

St. Roch Avenue, New Orleans, LA 70117

Activity Progress Narrative:

Funds de-obligated due to a budget amendment.

Accomplishments Performance Measures

No Accomplishments Performance Measures found.

Beneficiaries Performance Measures

No Beneficiaries Performance Measures found.



Other Funding Sources Budgeted - Detail

No Other Match Funding Sources Found

Other Funding Sources

No Other Funding Sources Found Total Other Funding Sources



Infrastructure - Long Term Community Recovery

Completed Activity Actual End Date:

Activity Status:

Project Title:

09/16/2017

Projected End Date:

Responsible Organization:

City of New Orleans - K/R

Planned

Activitiy Category:

Homeownership Assistance to low- and moderate-income

Project Number:

0021

Projected Start Date:

09/25/2008

Benefit Type: Direct (HouseHold)

National Objective:

Low/Mod

| Overall | Jul 1 thru Sep 30, 2011 | To Date |
|---|-------------------------|----------------|
| Total Projected Budget from All Sources | N/A | \$8,000,000.00 |
| Total Budget | \$0.00 | \$8,000,000.00 |
| Total Obligated | \$4,000,000.00 | \$8,000,000.00 |
| Total Funds Drawdown | \$0.00 | \$0.00 |
| Program Funds Drawdown | \$0.00 | \$0.00 |
| Program Income Drawdown | \$0.00 | \$0.00 |
| Program Income Received | \$0.00 | \$0.00 |
| Total Funds Expended | \$0.00 | \$0.00 |
| City of New Orleans - K/R | \$0.00 | \$0.00 |
| Match Contributed | \$0.00 | \$0.00 |

Activity Description:

Offers eligible borrowers a second mortgage loan, at concessionary interest rates and terms, to purchase, rehabilitate, or purchase and rehabilitate single family, 1-2 unit properties.

Location Description:

Orleans Parish

Activity Progress Narrative:

Remainder of funds obligated this quarter.

Accomplishments Performance Measures

No Accomplishments Performance Measures found.

Beneficiaries Performance Measures

No Beneficiaries Performance Measures found.



Other Funding Sources Budgeted - Detail

No Other Match Funding Sources Found

Other Funding Sources

No Other Funding Sources Found Total Other Funding Sources



ILTR - 00044RB - P Rehab./Recon. Residential Structures-Orleans-PD

| Activitiy Category: | Activity Status: | |
|---|----------------------------------|----------------|
| Administration | Planned | |
| Project Number: | Project Title: | |
| 0021 | Infrastructure - Long Term Commu | inity Recovery |
| Projected Start Date: | Projected End Date: | |
| 09/25/2008 | 09/16/2017 | |
| Benefit Type: | Completed Activity Actual Er | d Date: |
| () | | |
| National Objective: | Responsible Organization: | |
| N/A | City of New Orleans - K/R | |
| | | |
| Overall | Jul 1 thru Sep 30, 2011 | To Date |
| Total Projected Budget from All Sources | N/A | \$1,000,000.00 |
| Total Budget | \$0.00 | \$1,000,000.00 |
| Total Obligated | \$500,000.00 | \$1,000,000.00 |
| Total Funds Drawdown | \$0.00 | \$0.00 |
| Program Funds Drawdown | \$0.00 | \$0.00 |
| Program Income Drawdown | \$0.00 | \$0.00 |
| Program Income Received | \$0.00 | \$0.00 |
| Total Funds Expended | \$0.00 | \$0.00 |
| City of New Orleans - K/R | \$0.00 | \$0.00 |
| Match Contributed | \$0.00 | \$0.00 |

Activity Description:

This activity provides administrative funding for costs associated with managing the purchased rehabilitation/rebuild project.

Location Description:

Orleans Parish

Activity Progress Narrative:

Remainder of funds obligated this quarter.

Accomplishments Performance Measures

No Accomplishments Performance Measures found.

Beneficiaries Performance Measures

No Beneficiaries Performance Measures found.



Other Funding Sources Budgeted - Detail

No Other Match Funding Sources Found

Other Funding Sources

No Other Funding Sources Found Total Other Funding Sources



| Activitiy Category: | Activity Status: | |
|---|----------------------------------|----------------|
| Homeownership Assistance (with waiver only) | Planned | |
| Project Number: | Project Title: | |
| 0021 | Infrastructure - Long Term Commu | inity Recovery |
| Projected Start Date: | Projected End Date: | |
| 09/25/2008 | 09/16/2017 | |
| Benefit Type: Direct(HouseHold) | Completed Activity Actual En | d Date: |
| National Objective: | Responsible Organization: | |
| Slums and Blight | City of New Orleans - K/R | |
| Overall | Jul 1 thru Sep 30, 2011 | To Date |
| Total Projected Budget from All Sources | N/A | \$1,000,000.00 |
| Total Budget | \$0.00 | \$1,000,000.00 |
| Total Obligated | \$500,000.00 | \$1,000,000.00 |
| Total Funds Drawdown | \$0.00 | \$0.00 |
| Program Funds Drawdown | \$0.00 | \$0.00 |
| Program Income Drawdown | \$0.00 | \$0.00 |
| Program Income Received | \$0.00 | \$0.00 |
| Total Funds Expended | \$0.00 | \$0.00 |
| City of New Orleans - K/R | \$0.00 | \$0.00 |
| Match Contributed | \$0.00 | \$0.00 |

Activity Description:

Offers eligible borrowers a second mortgage loan, at concessionary interest rates and terms, to purchase, rehabilitate, or purchase and rehabilitate single family, 1-2 unit properties

Location Description:

Orleans Parish

Activity Progress Narrative:

Remainder of funds obligated this quarter.

Accomplishments Performance Measures

No Accomplishments Performance Measures found.

Beneficiaries Performance Measures

No Beneficiaries Performance Measures found.



Other Funding Sources Budgeted - Detail

No Other Match Funding Sources Found

Other Funding Sources

No Other Funding Sources Found Total Other Funding Sources



ILTR - 00044RB - UN ILTR - 00044RB - UN

Activity Status:

Project Title:

09/16/2017

Projected End Date:

Responsible Organization:

Infrastructure - Long Term Community Recovery

Completed Activity Actual End Date:

Planned

Activitiy Category:

Homeownership Assistance (with waiver only)

Project Number:

0021

Projected Start Date:

09/25/2008

Benefit Type: Direct (HouseHold)

National Objective: Liraent Need

| Urgent Need | City of New Orleans - K/R | |
|---|---------------------------|----------------|
| Overall | Jul 1 thru Sep 30, 2011 | To Date |
| Total Projected Budget from All Sources | N/A | \$7,000,000.00 |
| Total Budget | \$0.00 | \$7,000,000.00 |
| Total Obligated | \$3,500,000.00 | \$7,000,000.00 |
| Total Funds Drawdown | \$0.00 | \$0.00 |
| Program Funds Drawdown | \$0.00 | \$0.00 |
| Program Income Drawdown | \$0.00 | \$0.00 |
| Program Income Received | \$0.00 | \$0.00 |
| Total Funds Expended | \$0.00 | \$0.00 |
| City of New Orleans - K/R | \$0.00 | \$0.00 |
| Match Contributed | \$0.00 | \$0.00 |

Activity Description:

Offers eligible borrowers a second mortgage loan, at concessionary interest rates and terms, to purchase, rehabilitate, or purchase and rehabilitate single family, 1-2 unit properties

Location Description:

Orleans Parish

Activity Progress Narrative:

Remainder of funds obligated this quarter.

Accomplishments Performance Measures

No Accomplishments Performance Measures found.

Beneficiaries Performance Measures

No Beneficiaries Performance Measures found.



Other Funding Sources Budgeted - Detail

No Other Match Funding Sources Found

Other Funding Sources

No Other Funding Sources Found Total Other Funding Sources



| Activitiy Category: | Activity Status: | |
|--|-----------------------------------|----------------|
| Homeownership Assistance to low- and moderate-income | Under Way | |
| Project Number: | Project Title: | |
| 0021 | Infrastructure - Long Term Commun | nity Recovery |
| Projected Start Date: | Projected End Date: | |
| 09/25/2008 | 09/16/2017 | |
| Benefit Type: Direct(HouseHold) | Completed Activity Actual End | d Date: |
| National Objective: | Responsible Organization: | |
| Low/Mod | City of New Orleans - K/R | |
| Overall | Jul 1 thru Sep 30, 2011 | To Date |
| Total Projected Budget from All Sources | N/A | \$5,000,000.00 |
| Total Budget | \$0.00 | \$5,000,000.00 |
| Total Obligated | \$0.00 | \$5,000,000.00 |
| Total Funds Drawdown | \$375,819.00 | \$1,660,147.00 |
| Program Funds Drawdown | \$375,819.00 | \$1,660,147.00 |
| Program Income Drawdown | \$0.00 | \$0.00 |
| Program Income Received | \$0.00 | \$0.00 |

| Total Obligated Total Funds Drawdown | \$0.00 \$375,819.00 | \$5,000,000.00 \$1,660,147.00 |
|---|------------------------|----------------------------------|
| Program Funds Drawdown | \$375,819.00 | \$1,660,147.00 |
| Program Income Drawdown | \$0.00 | \$0.00 |
| Program Income Received | \$0.00 | \$0.00 |
| Total Funds Expended | \$375,819.00 | \$1,660,147.00 |
| City of New Orleans - K/R | \$375,819.00 | \$1,660,147.00 |
| Match Contributed | \$0.00 | \$0.00 |

Activity Description:

Offers eligible borrowers a second mortgage loan, at concessionary interest rates and terms, to purchase, rehabilitate, or purchase and rehabilitate single family, 1-2 unit properties.

Location Description:

Orleans Parish

Activity Progress Narrative:

Due to changes adding single family units and owners as performance measures in the Action Plan, 20 single-family units and owner households had to be added to make all the numbers equal going forward. Expenditures have been reduced down to the disbursed amount in the DRGR because of grant funds that have been returned to HUD. Homebuyer Assistance. Danny Dragg

>Housing Specialist >(225) 219-9600

Accomplishments Performance Measures

| | This Report Period | Cumulative Actual Total / Expected |
|--------------------|--------------------|---|
| | Total | Total |
| # of Housing Units | 5 | 25/86 |
| | | |
| | 228 | |

To Date \$5,000,000.00 \$5,000,000.00



25

25/86

Beneficiaries Performance Measures

| | - | This Report Pe | riod | Cumula | tive Actual Tota | I / Expected | |
|--------------------|-----|----------------|-------|--------|------------------|--------------|----------|
| | Low | Mod | Total | Low | Mod | Total I | _ow/Mod% |
| # of Households | 0 | 5 | 5 | 4/0 | 21/86 | 25/86 | 100.00 |
| # Owner Households | 4 | 21 | 25 | 4/0 | 21/86 | 25/86 | 100.00 |

Activity Locations

| Address | City | County | State | Zip | Status / Accept |
|-------------------------|-------------|----------------|-----------|-------|-------------------|
| 4885 Sierra Madre Drive | New Orleans | Orleans Parish | Louisiana | 70127 | Not Validated / N |
| 7339 Woodbine Drive | New Orleans | Orleans Parish | Louisiana | 70126 | Not Validated / N |
| 701-03 Whitney Avenue | New Orleans | Orleans Parish | Louisiana | 70114 | Not Validated / N |
| 10114 Hillwood Street | New Orleans | Orleans Parish | Louisiana | 70127 | Not Validated / N |
| 5728 Franklin Avenue | New Orleans | Orleans Parish | Louisiana | 70122 | Not Validated / N |

Other Funding Sources Budgeted - Detail

No Other Match Funding Sources Found

Other Funding Sources

No Other Funding Sources Found Total Other Funding Sources



| Activitiy Category: | Activity Status: | |
|---|----------------------------------|----------------|
| Homeownership Assistance (with waiver only) | Under Way | |
| Project Number: | Project Title: | |
| 0021 | Infrastructure - Long Term Commu | inity Recovery |
| Projected Start Date: | Projected End Date: | |
| 09/25/2008 | 09/16/2017 | |
| Benefit Type: Direct(HouseHold) | Completed Activity Actual En | id Date: |
| National Objective: | Responsible Organization: | |
| Urgent Need | City of New Orleans - K/R | |
| Overall | Jul 1 thru Sep 30, 2011 | To Date |
| Total Projected Budget from All Sources | N/A | \$4,500,000.00 |
| Total Budget | \$0.00 | \$4,500,000.00 |
| Total Obligated | \$0.00 | \$4,500,000.00 |
| Total Funds Drawdown | \$84,097.00 | \$771,247.79 |
| Program Funds Drawdown | \$84,097.00 | \$771,247.79 |
| Program Income Drawdown | \$0.00 | \$0.00 |
| Program Income Received | \$0.00 | \$0.00 |
| Total Funds Expended | \$84,097.00 | \$771,247.79 |
| City of New Orleans - K/R | \$84,097.00 | \$771,247.79 |
| Match Contributed | \$0.00 | \$0.00 |

Activity Description:

Offers eligible borrowers a second mortgage loan, at concessionary interest rates and terms, to purchase, rehabilitate, or purchase and rehabilitate single family, 1-2 unit properties.

Location Description:

Orleans Parish

Activity Progress Narrative:

Due to changes adding single family units and owners as performance measures in the Action Plan, 10 single-family units and owner households had to be added to make all the numbers equal going forward.

A grant given last quarter was returned this quarter, and so one single family/household unit, homeowner/household unit, and individual had to be pulled out this quarter. However, the household address was unable to be taken out (4827 Papania Dr.). Expenditures have been reduced down to the disbursed amount in the DRGR because of grant funds that have been returned to HUD.

Homebuyer Assistance. Danny Dragg >Housing Specialist >(225) 219-9600



Accomplishments Performance Measures

| | This Report Period | Cumulative Actual Total / Expected |
|-------------------------|--------------------|------------------------------------|
| | Total | Total |
| # of Housing Units | 1 | 11/78 |
| # of Singlefamily Units | 11 | 11/78 |

Beneficiaries Performance Measures

| | This Report Period | | Cumula | Cumulative Actual Total / Expected | | | |
|--------------------|--------------------|-----|--------|------------------------------------|-----|---------|---------|
| | Low | Mod | Total | Low | Mod | Total L | ow/Mod% |
| # of Households | 0 | 0 | 1 | 0/0 | 0/0 | 11/78 | 0.00 |
| # Owner Households | 0 | 0 | 11 | 0/0 | 0/0 | 11/78 | 0.00 |

Activity Locations

| Address | City | County | State | Zip | Status / Accept |
|--------------------|-------------|----------------|-----------|-------|-------------------|
| 11001 Yardley Road | New Orleans | Orleans Parish | Louisiana | 70127 | Not Validated / N |
| 4664 Spain Street | New Orleans | Orleans Parish | Louisiana | 70122 | Not Validated / N |

Other Funding Sources Budgeted - Detail

No Other Match Funding Sources Found

Other Funding Sources

No Other Funding Sources Found Total Other Funding Sources



ILTR - 00046 Program Administration Costs

| Activitiy Category: | Activity Status: | | |
|---|---|----------------|--|
| Planning | Under Way | | |
| Project Number: | Project Title: | | |
| - | • | | |
| 0021 | Infrastructure - Long Term Community Recovery | | |
| Projected Start Date: | Projected End Date: | | |
| 10/01/2008 | 06/30/2014 | | |
| Benefit Type: | Completed Activity Actual Er | nd Date: | |
| Area () | | | |
| National Objective: | Responsible Organization: | | |
| N/A | City of New Orleans - K/R | | |
| Overall | Jul 1 thru Sep 30, 2011 | To Date | |
| Total Projected Budget from All Sources | N/A | \$9,852,440.00 | |
| Total Budget | \$0.00 | \$9,852,440.00 | |
| Total Obligated | \$0.00 | \$9,852,440.00 | |
| Total Funds Drawdown | \$792,790.16 | \$3,769,357.95 | |
| Program Funds Drawdown | \$792,790.16 | \$3,769,357.95 | |
| Program Income Drawdown | \$0.00 | \$0.00 | |
| Program Income Received | \$0.00 | \$0.00 | |
| Total Funds Expended | \$792,790.16 | \$3,769,357.95 | |
| City of New Orleans - K/R | \$792,790.16 | \$3,769,357.95 | |
| Match Contributed | \$0.00 | \$0.00 | |

Activity Description:

The funding will allow the hire of employees needed to implement recovery efforts. This project funds 11 full time positions in the areas of policy and legal analysis, purchasing, and program administration to work 100 percent on CDBG activities.

Location Description:

1300 Perdido Street, New Orleans, LA 70112

Activity Progress Narrative:

Admin. Program Budget increase and 3 additional staff (Attorney III) positions with funds for drug screening, equipment, etc. R.M. Jackson >Compliance Analyst >(225) 219-9600

Accomplishments Performance Measures



No Beneficiaries Performance Measures found.

Activity Locations

No Activity Locations found.

Other Funding Sources Budgeted - Detail

No Other Match Funding Sources Found

Other Funding Sources No Other Funding Sources Found Total Other Funding Sources



ILTR - 00048 City Planning Commission Positions Project

| Activitiy Category: | Activity Status: | | |
|--|---|--|--|
| Planning | Under Way | | |
| Project Number: | Project Title: | | |
| 0021 | Infrastructure - Long Term Community Recovery | | |
| Projected Start Date: | Projected End Date: | | |
| 12/02/2008 | - 12/05/2018 | | |
| Benefit Type: Area() | Completed Activity Actual | End Date: | |
| National Objective: | Responsible Organization: | | |
| N/A | City of New Orleans - K/R | | |
| | | | |
| Overall | Jul 1 thru Sep 30, 2011 | To Date | |
| Overall Total Projected Budget from All Sources | Jul 1 thru Sep 30, 2011 N/A | To Date \$915,807.00 | |
| | | | |
| Total Projected Budget from All Sources | N/A | \$915,807.00 | |
| Total Projected Budget from All Sources Total Budget | N/A \$0.00 | \$915,807.00 \$915,807.00 | |
| Total Projected Budget from All Sources Total Budget Total Obligated | N/A \$0.00 \$0.00 | \$915,807.00 \$915,807.00 \$915,807.00 | |
| Total Projected Budget from All Sources Total Budget Total Obligated Total Funds Drawdown | N/A \$0.00 \$33,653.64 | \$915,807.00 \$915,807.00 \$915,807.00 \$307,954.57 | |
| Total Projected Budget from All Sources Total Budget Total Obligated Total Funds Drawdown Program Funds Drawdown | N/A \$0.00 \$33,653.64 \$33,653.64 | \$915,807.00 \$915,807.00 \$915,807.00 \$307,954.57 \$307,954.57 | |
| Total Projected Budget from All Sources Total Budget Total Obligated Total Funds Drawdown Program Funds Drawdown Program Income Drawdown | N/A \$0.00 \$33,653.64 \$33,653.64 \$0.00 | \$915,807.00 \$915,807.00 \$915,807.00 \$307,954.57 \$307,954.57 \$0.00 | |
| Total Projected Budget from All Sources Total Budget Total Obligated Total Funds Drawdown Program Funds Drawdown Program Income Drawdown Program Income Received | N/A \$0.00 \$33,653.64 \$33,653.64 \$0.00 \$0.00 | \$915,807.00 \$915,807.00 \$915,807.00 \$307,954.57 \$307,954.57 \$0.00 \$0.00 | |

Activity Description:

The funding will allow the hire of additional Staff for City Planning Commission.

Location Description:

1300 Perdido Street, New Orleans, LA 70112

Activity Progress Narrative:

Planning. Five Development Specialists for planning activities (Master Plan = 2, Capital Projects = 1, Target Area Review = 1, and Subdivision = 1) R.M. Jackson >Compliance Analyst >(225) 219-9600

Accomplishments Performance Measures



No Beneficiaries Performance Measures found.

Activity Locations

No Activity Locations found.

Other Funding Sources Budgeted - Detail

No Other Match Funding Sources Found

Other Funding Sources No Other Funding Sources Found Total Other Funding Sources



ILTR - 00051 City Park Festival and Restoration Complex NO1078

| Activitiy Category: | Activity Status: | |
|---|---------------------------------|----------------|
| Rehabilitation/reconstruction of a public improvement | Under Way | |
| Project Number: | Project Title: | |
| 0021 | Infrastructure - Long Term Comm | unity Recovery |
| Projected Start Date: | Projected End Date: | |
| 12/18/2008 | 05/31/2012 | |
| Benefit Type: Area () | Completed Activity Actual E | nd Date: |
| National Objective: | Responsible Organization: | |
| Low/Mod | City of New Orleans - K/R | |
| Overall | Jul 1 thru Sep 30, 2011 | To Date |
| Total Projected Budget from All Sources | N/A | \$4,000,000.00 |
| Total Budget | \$0.00 | \$4,000,000.00 |
| Total Obligated | \$0.00 | \$4,000,000.00 |
| Total Funds Drawdown | \$106,038.25 | \$258,099.75 |
| Program Funds Drawdown | \$106,038.25 | \$258,099.75 |
| Program Income Drawdown | \$0.00 | \$0.00 |
| Program Income Received | \$0.00 | \$0.00 |
| Total Funds Expended | \$106,038.25 | \$258,099.75 |
| City of New Orleans - K/R | \$106,038.25 | \$258,099.75 |
| Match Contributed | \$0.00 | \$0.00 |

Activity Description:

Demolition/construction of 4 soccer fields, construct multi-purpose path, install electrical distribution system, construct parking lot, picnic shelter and restroom.

Location Description:

1 Palm Drive, New Orleans, LA 70124

Activity Progress Narrative:

Not Complete (90%, Reimb., & Topo) Construction Bethany Fields >Compliance Specialist >(225) 219-9600

Accomplishments Performance Measures



No Beneficiaries Performance Measures found.

Activity Locations

No Activity Locations found.

Other Funding Sources Budgeted - Detail

No Other Match Funding Sources Found

Other Funding Sources No Other Funding Sources Found Total Other Funding Sources



ILTR - 00052 Holy Cross Street Improvements Project-NewOrleans

| Activitiy Category: | Activity Status: | | |
|---|---|----------------|--|
| Construction/reconstruction of streets | Under Way | | |
| Project Number: | Project Title: | | |
| 0021 | Infrastructure - Long Term Community Recovery | | |
| Projected Start Date: | Projected End Date: | | |
| 02/26/2009 | 02/26/2012 | | |
| Benefit Type: Area () | Completed Activity Actual I | End Date: | |
| National Objective: | Responsible Organization: | | |
| Low/Mod | City of New Orleans - K/R | | |
| Overall | Jul 1 thru Sep 30, 2011 | To Date | |
| Total Projected Budget from All Sources | N/A | \$2,147,754.59 | |
| Total Budget | \$0.00 | \$2,147,754.59 | |
| Total Obligated | (\$352,245.41) | \$2,147,754.59 | |
| Total Funds Drawdown | \$0.00 | \$582,363.21 | |
| Program Funds Drawdown | \$0.00 | \$582,363.21 | |
| Program Income Drawdown | \$0.00 | \$0.00 | |
| Program Income Received | \$0.00 | \$0.00 | |
| Total Funds Expended | \$0.00 | \$582,363.21 | |
| City of New Orleans - K/R | \$0.00 | \$582,363.21 | |
| Match Contributed | \$0.00 | \$0.00 | |

Activity Description:

design and construction of roadway enhancements that may include: sidewalks, driveways, lighting all necessary modifications/improvements to sewer, water and drainage; minor curb, gutter, sidewalk, street surface, and other improvements where rehabilitation and/or transition to adjacent improvements are necessary

Location Description:

Holy Cross, New Orleans, LA 70117

Activity Progress Narrative:

Funds de-obligated due to a budget amendment.

Accomplishments Performance Measures



No Beneficiaries Performance Measures found.

Activity Locations

No Activity Locations found.

Other Funding Sources Budgeted - Detail

No Other Match Funding Sources Found

Other Funding Sources No Other Funding Sources Found Total Other Funding Sources



| Activitiy Category: | Activity Status: | |
|---|-------------------------------------|----------------|
| Public services | Under Way | |
| Project Number: | Project Title: | |
| 0021 | Infrastructure - Long Term Comm | unity Recovery |
| Projected Start Date: | Projected End Date: | |
| 02/26/2009 | 02/26/2012 | |
| Benefit Type: | Completed Activity Actual End Date: | |
| Area () | | |
| National Objective: | Responsible Organization: | |
| Slums and Blight | City of New Orleans - K/R | |
| Overall | Jul 1 thru Sep 30, 2011 | To Date |
| Total Projected Budget from All Sources | N/A | \$395,000.00 |
| Total Budget | \$0.00 | \$395,000.00 |
| Total Obligated | \$0.00 | \$395,000.00 |
| Total Funds Drawdown | \$21,285.00 | \$191,565.00 |
| Program Funds Drawdown | \$21,285.00 | \$191,565.00 |
| Program Income Drawdown | \$0.00 | \$0.00 |
| Program Income Received | \$0.00 | \$0.00 |
| Total Funds Expended | \$21,285.00 | \$191,565.00 |
| City of New Orleans - K/R | \$21,285.00 | \$191,565.00 |
| Match Contributed | \$0.00 | \$0.00 |

Activity Description:

The funding will be used to lease commercial space that will provide a temporary library in the Gentilly neighborhood of New Orleans, within walking distance of the damaged Norman Mayer Library.

Location Description:

2077 Canton Street, New Orleans, LA 70126

Activity Progress Narrative:

Public Service. Desirae Williams >Infrastructure Analyst >(225) 219-9600

Accomplishments Performance Measures



No Beneficiaries Performance Measures found.

Activity Locations

No Activity Locations found.

Other Funding Sources Budgeted - Detail

No Other Match Funding Sources Found

Other Funding Sources No Other Funding Sources Found Total Other Funding Sources



ILTR - 00054 Interim Nuisance Abatement Program

| Activitiy Category: | Activity Status: | |
|---|---------------------------------|----------------|
| Administration | Under Way | |
| Project Number: | Project Title: | |
| 0021 | Infrastructure - Long Term Comm | unity Recovery |
| Projected Start Date: | Projected End Date: | |
| 04/22/2009 | 04/21/2012 | |
| Benefit Type: | Completed Activity Actual Er | nd Date: |
| Area () | | |
| National Objective: | Responsible Organization: | |
| Low/Mod | City of New Orleans - K/R | |
| Overall | Jul 1 thru Sep 30, 2011 | To Date |
| Total Projected Budget from All Sources | N/A | \$3,000,000.00 |
| Total Budget | \$0.00 | \$3,000,000.00 |
| Total Obligated | \$0.00 | \$3,000,000.00 |
| Total Funds Drawdown | \$202,579.80 | \$1,223,278.21 |
| Program Funds Drawdown | \$202,579.80 | \$1,223,278.21 |
| Program Income Drawdown | \$0.00 | \$0.00 |
| Program Income Received | \$0.00 | \$0.00 |
| Total Funds Expended | \$202,579.80 | \$1,223,278.21 |
| City of New Orleans - K/R | \$202,579.80 | \$1,223,278.21 |
| Match Contributed | \$0.00 | \$0.00 |

Activity Description:

Interim assistance activity intended to alleviate an emergency condition of slum and blight on vacant lots within the City of New Orleans that threatens the public health and safety in post-Katrina New Orleans. This activity also funds four positions to coordinate and monitor this activity for the city.

Location Description:

1300 Perdido Street, New Orleans, LA 70112

Activity Progress Narrative:

Construction and Admin. Desirae Williams >Infrastructure Analyst >(225) 219-9600

Accomplishments Performance Measures



No Beneficiaries Performance Measures found.

Activity Locations

No Activity Locations found.

Other Funding Sources Budgeted - Detail

No Other Match Funding Sources Found

Other Funding Sources No Other Funding Sources Found Total Other Funding Sources



ILTR - 00057 City of Harahan Wastewater Treatmeant Facility Imp

| Activitiy Category: | Activity Status: | |
|---|----------------------------------|----------------|
| Construction/reconstruction of water/sewer lines or systems | Under Way | |
| Project Number: | Project Title: | |
| 0021 | Infrastructure - Long Term Commu | unity Recovery |
| Projected Start Date: | Projected End Date: | |
| 11/13/2008 | 02/19/2018 | |
| Benefit Type: | Completed Activity Actual Er | nd Date: |
| Area () | | |
| National Objective: | Responsible Organization: | |
| Slums and Blight | Jefferson Parish | |
| Overall | Jul 1 thru Sep 30, 2011 | To Date |
| Total Projected Budget from All Sources | N/A | \$298,050.00 |
| Total Budget | \$0.00 | \$298,050.00 |
| Total Obligated | \$48,050.00 | \$298,050.00 |
| Total Funds Drawdown | \$1,568.90 | \$16,230.00 |
| Program Funds Drawdown | \$1,568.90 | \$16,230.00 |
| Program Income Drawdown | \$0.00 | \$0.00 |
| Program Income Received | \$0.00 | \$0.00 |
| Total Funds Expended | \$1,568.90 | \$16,230.00 |
| Jefferson Parish | \$1,568.90 | \$16,230.00 |
| Match Contributed | \$0.00 | \$0.00 |

Activity Description:

New pump, generators & associated equipment needed to switch power sources from eletrical to generators.

Location Description:

1000 Dickory Avenue, Harahan, LA 70123

Activity Progress Narrative:

Additional funds obligated due to a budget amendment. Design. Alberta Pate >Infrastructure Analyst >(225) 219-9600

Accomplishments Performance Measures

No Beneficiaries Performance Measures found.

Activity Locations

No Activity Locations found.

Other Funding Sources Budgeted - Detail

No Other Match Funding Sources Found

Other Funding Sources No Other Funding Sources Found Total Other Funding Sources



| Activitiy Category: | Activity Status: | |
|---|---------------------------------|-----------------|
| Rehabilitation/reconstruction of a public improvement | Under Way | |
| Project Number: | Project Title: | |
| 0021 | Infrastructure - Long Term Comm | unity Recovery |
| Projected Start Date: | Projected End Date: | |
| 12/15/2008 | 06/02/2012 | |
| Benefit Type: Area() | Completed Activity Actual Er | nd Date: |
| National Objective: | Responsible Organization: | |
| Slums and Blight | St. Bernard Parish | |
| Overall | Jul 1 thru Sep 30, 2011 | To Date |
| Total Projected Budget from All Sources | N/A | \$11,000,000.00 |
| Total Budget | \$0.00 | \$11,000,000.00 |
| Total Obligated | \$0.00 | \$11,000,000.00 |
| Total Funds Drawdown | \$1,641,419.30 | \$5,888,266.66 |
| Program Funds Drawdown | \$1,641,419.30 | \$5,888,266.66 |
| Program Income Drawdown | \$0.00 | \$0.00 |
| Program Income Received | \$0.00 | \$0.00 |
| Total Funds Expended | \$1,641,419.30 | \$5,888,266.66 |
| St. Bernard Parish | \$1,641,419.30 | \$5,888,266.66 |
| Match Contributed | \$0.00 | \$0.00 |

Activity Description:

Reconstruct and expand Val Reiss Park consisting of roads, utilities, parking, sports fields, concessions, restrooms, playgrounds, trails, and multi-purpose building to be more in line with the new pattern of land use expected of St. Bernard due to population shifts after the storm.

Location Description:

1101 Magistrate St., Chalmette, LA 70043

Activity Progress Narrative:

Construction. Construction began July 1, 2010 and is in 15th month of project construction timeframe. R.M. Jackson >Compliance Analyst >(225) 219-9600

Accomplishments Performance Measures

No Beneficiaries Performance Measures found.

Activity Locations

No Activity Locations found.

Other Funding Sources Budgeted - Detail

No Other Match Funding Sources Found

Other Funding Sources No Other Funding Sources Found Total Other Funding Sources



ILTR - 00060 Lower Ninth Ward Land Acquisition Project NO1041

| Activitiy Category: | Activity Status: | | |
|---|---|--------------|--|
| Acquisition - general | Under Way | | |
| Project Number: | Project Title: | | |
| 0021 | Infrastructure - Long Term Community Recovery | | |
| Projected Start Date: | Projected End Date: | | |
| 12/15/2008 | 09/16/2017 | | |
| Benefit Type: Area () | Completed Activity Actual Er | nd Date: | |
| National Objective: | Responsible Organization: | | |
| Slums and Blight | City of New Orleans - K/R | | |
| Overall | Jul 1 thru Sep 30, 2011 | To Date | |
| Total Projected Budget from All Sources | N/A | \$600,000.00 | |
| Total Budget | \$0.00 | \$600,000.00 | |
| Total Obligated | \$0.00 | \$600,000.00 | |
| Total Funds Drawdown | \$2,900.00 | \$8,437.00 | |
| Program Funds Drawdown | \$2,900.00 | \$8,437.00 | |
| Program Income Drawdown | \$0.00 | \$0.00 | |
| Program Income Received | \$0.00 | \$0.00 | |
| Total Funds Expended | \$2,900.00 | \$8,437.00 | |
| City of New Orleans - K/R | \$2,900.00 | \$8,437.00 | |
| Match Contributed | \$0.00 | \$0.00 | |

Activity Description:

Land Acquistion to make way for a fire station and community services center.

Location Description:

Block between Derbigny, Flood, N. Roman, and Caffin Streets, Lower Ninth Ward, New Orleans, LA 70117

Activity Progress Narrative:

Public Service. Desirae Williams >Infrastructure Analyst >(225) 219-9600

Accomplishments Performance Measures

No Beneficiaries Performance Measures found.

Activity Locations

No Activity Locations found.

Other Funding Sources Budgeted - Detail

No Other Match Funding Sources Found

Other Funding Sources No Other Funding Sources Found Total Other Funding Sources



ILTR - 00065 Eastbank Water Treatment Plant

Activitiy Category:

Construction/reconstruction of water/sewer lines or systems

Project Number:

0021

Projected Start Date:

04/21/2009

Benefit Type: Area ()

National Objective: Urgent Need

Under Way

Project Title: Infrastructure - Long Term Community Recovery Projected End Date:

04/20/2012

Completed Activity Actual End Date:

Responsible Organization:

St. Charles Parish

| Overall | Jul 1 thru Sep 30, 2011 | To Date |
|---|-------------------------|----------------|
| Total Projected Budget from All Sources | N/A | \$1,052,948.00 |
| Total Budget | \$0.00 | \$1,052,948.00 |
| Total Obligated | \$0.00 | \$1,052,948.00 |
| Total Funds Drawdown | \$0.00 | \$1,052,948.00 |
| Program Funds Drawdown | \$0.00 | \$1,052,948.00 |
| Program Income Drawdown | \$0.00 | \$0.00 |
| Program Income Received | \$0.00 | \$0.00 |
| Total Funds Expended | \$0.00 | \$1,052,948.00 |
| St. Charles Parish | \$0.00 | \$1,052,948.00 |
| Match Contributed | \$0.00 | \$0.00 |

Activity Description:

The project funded the services of an engineering firm during the design and construction of a water treatment plant on the East Bank of St. Charles Parish.

Location Description:

14924 River Road, New Sarpy, LA 70078

Activity Progress Narrative:

Construction. Desirae Williams >Infrastructure Analyst >(225) 219-9600

Accomplishments Performance Measures



No Beneficiaries Performance Measures found.

Activity Locations

No Activity Locations found.

Other Funding Sources Budgeted - Detail

No Other Match Funding Sources Found

Other Funding Sources No Other Funding Sources Found Total Other Funding Sources



ILTR - 00068 City of Gretna Emergency Sewer Generator Lift Stat

| Activitiy Category: Construction/reconstruction of water/sewer lines or systems Project Number: 0021 Projected Start Date: | Activity Status: Under Way Project Title: Infrastructure - Long Term Community Recovery Projected End Date: | |
|---|--|--|
| 10/06/2008 Benefit Type: Area () | 02/19/2018 Completed Activity Actual End Date: | |
| National Objective: Low/Mod | Responsible Organization: Jefferson Parish | |
| Overall Total Projected Budget from All Sources Total Budget Total Obligated Total Funds Drawdown Program Funds Drawdown Program Income Drawdown Program Income Received Total Funds Expended Jefferson Parish | Jul 1 thru Sep 30, 2011 N/A \$0.00 \$0.00 \$438,520.00 \$438,520.00 \$0.00 \$0.00 \$438,520.00 \$438,520.00 \$438,520.00 | To Date \$532,000.00 \$532,000.00 \$438,520.00 \$438,520.00 \$0.00 \$0.00 \$438,520.00 \$438,520.00 |
| Match Contributed | \$0.00 | \$0.00 |

Activity Description:

The project funded the purchase and installation of a new 500kW generator, automatic switchgear, and 480 volt generator connection plug.

Location Description:

Chilo and Hancock Streets, Gretna, LA 70053

Activity Progress Narrative:

Construction. Alberta Pate >Infrastructure Analyst >(225) 219-9600

Accomplishments Performance Measures

No Beneficiaries Performance Measures found.

Activity Locations

No Activity Locations found.

Other Funding Sources Budgeted - Detail

No Other Match Funding Sources Found

Other Funding Sources No Other Funding Sources Found Total Other Funding Sources



ILTR - 00076 Wall Boulevard (Willowbrook Dr.) Drainage Improvem

| Activitiy Category: Rehabilitation/reconstruction of public facilities Project Number: 0021 Projected Start Date: 06/04/2010 Benefit Type: Area () | Activity Status: Under Way Project Title: Infrastructure - Long Term Com Projected End Date: 06/04/2013 Completed Activity Actual | |
|---|---|--|
| National Objective: Slums and Blight | Responsible Organization: Jefferson Parish | |
| Overall Total Projected Budget from All Sources Total Budget Total Obligated Total Funds Drawdown Program Funds Drawdown Program Income Drawdown Program Income Received Total Funds Expended Jefferson Parish | Jul 1 thru Sep 30, 2011 N/A \$0.00 (\$775,838.00) \$0.00 \$0.00 \$0.00 \$0.00 \$0.00 \$0.00 \$0.00 | To Date \$508,412.00 \$508,412.00 \$0.00 \$0.00 \$0.00 \$0.00 \$0.00 \$0.00 \$0.00 |
| Match Contributed | \$0.00 | \$0.00 |

Activity Description:

Drainage Improvements; construction of subsurface drainages, pipes, street cuts, driveway replacements, utility adjustments, street restoration.

Location Description:

Wall Boulevard (Willowbrook Dr.), Jefferson Parish

Activity Progress Narrative:

Funds de-obligated due to a budget amendment.

Accomplishments Performance Measures

No Accomplishments Performance Measures found.

Beneficiaries Performance Measures

No Beneficiaries Performance Measures found.



Activity Locations

No Activity Locations found.

Other Funding Sources Budgeted - Detail

No Other Match Funding Sources Found

| Other Funding Sources | Amount |
|-----------------------------------|----------------|
| Community Development Block Grant | \$775,838.00 |
| Private Funds | \$1,200,000.00 |
| Total Other Funding Sources | \$0.00 |



ILTR - 00078 Town of Grand Isle- Road and Drainage Improvements

| Activitiy Category: | Activity Status: | |
|--|---|--|
| Construction/reconstruction of streets | Under Way | |
| Project Number: | Project Title: | |
| 0021 | Infrastructure - Long Term Community Recovery | |
| Projected Start Date: | Projected End Date: | |
| 07/01/2009 | 06/30/2012 | |
| Benefit Type: Area() | Completed Activity Actual E | nd Date: |
| National Objective: | Responsible Organization: | |
| Slums and Blight | Jefferson Parish | |
| | | |
| Overall | Jul 1 thru Sep 30, 2011 | To Date |
| Overall Total Projected Budget from All Sources | Jul 1 thru Sep 30, 2011 N/A | To Date \$2,445,335.00 |
| - · · · · · · | • • • | |
| Total Projected Budget from All Sources Total Budget Total Obligated | N/A | \$2,445,335.00 \$2,445,335.00 \$2,445,335.00 |
| Total Projected Budget from All Sources Total Budget | N/A \$0.00 | \$2,445,335.00 \$2,445,335.00 |
| Total Projected Budget from All Sources Total Budget Total Obligated | N/A \$0.00 \$0.00 | \$2,445,335.00 \$2,445,335.00 \$2,445,335.00 |
| Total Projected Budget from All Sources Total Budget Total Obligated Total Funds Drawdown | N/A \$0.00 \$0.00 \$110,674.10 | \$2,445,335.00 \$2,445,335.00 \$2,445,335.00 \$2,294,196.43 |
| Total Projected Budget from All Sources Total Budget Total Obligated Total Funds Drawdown Program Funds Drawdown | N/A \$0.00 \$110,674.10 \$110,674.10 | \$2,445,335.00 \$2,445,335.00 \$2,445,335.00 \$2,294,196.43 \$2,294,196.43 |
| Total Projected Budget from All Sources Total Budget Total Obligated Total Funds Drawdown Program Funds Drawdown Program Income Drawdown | N/A \$0.00 \$110,674.10 \$110,674.10 \$0.00 | \$2,445,335.00 \$2,445,335.00 \$2,445,335.00 \$2,294,196.43 \$2,294,196.43 \$0.00 |
| Total Projected Budget from All Sources Total Budget Total Obligated Total Funds Drawdown Program Funds Drawdown Program Income Drawdown Program Income Received | N/A \$0.00 \$0.00 \$110,674.10 \$110,674.10 \$0.00 \$0.00 | \$2,445,335.00 \$2,445,335.00 \$2,445,335.00 \$2,294,196.43 \$2,294,196.43 \$0.00 \$0.00 |

Activity Description:

Remove existing asphalt from 2 roads & add proper sand & limestone base to elevate 12-18" to prevent flooding; resurface

Location Description:

Grand Isle, LA, 70358

Activity Progress Narrative:

Construction. Alberta Pate >Infrastructure Analyst >(225) 219-9600

Accomplishments Performance Measures



No Beneficiaries Performance Measures found.

Activity Locations

No Activity Locations found.

Other Funding Sources Budgeted - Detail

No Other Match Funding Sources Found

Other Funding Sources No Other Funding Sources Found Total Other Funding Sources



ILTR - 00084 **City of Gretna Wastewater Treatment Plant New** Gene

| Activitiy Category: | Activity Status: | |
|---|---|--------------|
| Construction/reconstruction of water/sewer lines or systems | Under Way | |
| Project Number: | Project Title: | |
| 0021 | Infrastructure - Long Term Community Recovery | |
| Projected Start Date: | Projected End Date: | |
| 04/21/2009 | 04/20/2012 | |
| Benefit Type: | Completed Activity Actual E | nd Date: |
| Area () | | |
| National Objective: | Responsible Organization: | |
| Low/Mod | Jefferson Parish | |
| Overall | Jul 1 thru Sep 30, 2011 | To Date |
| Total Projected Budget from All Sources | N/A | \$527,000.00 |
| Total Budget | \$0.00 | \$527,000.00 |
| Total Obligated | \$0.00 | \$527,000.00 |
| Total Funds Drawdown | \$251,750.00 | \$294,500.00 |
| Program Funds Drawdown | \$251,750.00 | \$294,500.00 |
| Program Income Drawdown | \$0.00 | \$0.00 |
| Program Income Received | \$0.00 | \$0.00 |
| Total Funds Expended | \$251,750.00 | \$294,500.00 |
| Jefferson Parish | \$251,750.00 | \$294,500.00 |
| Match Contributed | \$0.00 | \$0.00 |

Match Contributed

Activity Description:

1000 KW generator, double wall fuel tank, and concrete slab for the tank.

Location Description:

1101 Burmaster St., Gretna, LA 70053

Activity Progress Narrative:

Construction. Alberta Pate >Infrastructure Analyst >(225) 219-9600

Accomplishments Performance Measures

| | This Report Period | Cumulative Actual Total / Expected |
|----------------------------------|--------------------|------------------------------------|
| | Total | Total |
| # of buildings (non-residential) | 0 | 0/0 |
| # of Businesses | 0 | 0/0 |
| # of Non-business Organizations | 0 | 0/0 |



No Beneficiaries Performance Measures found.

Activity Locations

No Activity Locations found.

Other Funding Sources Budgeted - Detail

No Other Match Funding Sources Found

Other Funding Sources No Other Funding Sources Found Total Other Funding Sources





ILTR - 00085 Public Greenspace Tree Replacement and Restoration

Activitiy Category:

Rehabilitation/reconstruction of a public improvement

Project Number:

0021

Projected Start Date: 02/26/2009

Benefit Type: Area ()

National Objective: Slums and Blight

Overall

Total Projected Budget from All Sources Total Budget Total Obligated Total Funds Drawdown Program Funds Drawdown Program Income Drawdown Program Income Received Total Funds Expended City of New Orleans - K/R

Match Contributed

Activity Description:

Plant trees and grass

Location Description:

Streets throughout Orleans Parish

Activity Progress Narrative:

Not Complete (99% w/retainage) Construction. Bethany Fields >Compliance Specialist >(225) 219-9600

Accomplishments Performance Measures

No Accomplishments Performance Measures found.

Activity Status: Under Way Project Title: Infrastructure - Long Term Community Recovery Projected End Date: 02/26/2012 Completed Activity Actual End Date:

Responsible Organization:

City of New Orleans - K/R

| Jul 1 thru Sep 30, 2011 | To Date |
|-------------------------|--------------|
| N/A | \$750,000.00 |
| \$0.00 | \$750,000.00 |
| \$0.00 | \$750,000.00 |
| \$33,306.00 | \$715,617.51 |
| \$33,306.00 | \$715,617.51 |
| \$0.00 | \$0.00 |
| \$0.00 | \$0.00 |
| \$33,306.00 | \$715,617.51 |
| \$33,306.00 | \$715,617.51 |
| \$0.00 | \$0.00 |
| | |



No Beneficiaries Performance Measures found.

Activity Locations

No Activity Locations found.

Other Funding Sources Budgeted - Detail

No Other Match Funding Sources Found

Other Funding Sources No Other Funding Sources Found Total Other Funding Sources



ILTR - 00098 Emergency Sewer Generators & Improvements-Lift Sta

| Activitiy Category: | Activity Status: | |
|---|---|--------------|
| Construction/reconstruction of water/sewer lines or systems | Under Way | |
| Project Number: | Project Title: | |
| 0021 | Infrastructure - Long Term Community Recovery | |
| Projected Start Date: | Projected End Date: | |
| 06/26/2009 | 02/19/2018 | |
| Benefit Type: | Completed Activity Actual End Date: | |
| Area() | | |
| National Objective: | Responsible Organization: | |
| Slums and Blight | Jefferson Parish | |
| Overall | Jul 1 thru Sep 30, 2011 | To Date |
| Total Projected Budget from All Sources | N/A | \$505,640.00 |
| Total Budget | \$0.00 | \$505,640.00 |
| Total Obligated | (\$48,050.00) | \$505,640.00 |
| Total Funds Drawdown | \$4,280.40 | \$45,480.00 |
| Program Funds Drawdown | \$4,280.40 | \$45,480.00 |
| Program Income Drawdown | \$0.00 | \$0.00 |
| Program Income Received | \$0.00 | \$0.00 |
| Total Funds Expended | \$4,280.40 | \$45,480.00 |
| Jefferson Parish | \$4,280.40 | \$45,480.00 |
| Match Contributed | \$0.00 | \$0.00 |

Activity Description:

The project funded the acquisition of emergency sewer generators and improvements to prevent raw sewage backup into homes during a natural disaster. 5 portable generators on trailers, connection plugs and manual switch gear were funded as well as the installation of concrete pads at all 14 lift stations.

Location Description:

Harahan, LA 70123

Activity Progress Narrative:

Funds de-obligated due to a budget amendment. Design. Alberta Pate >Infrastructure Analyst >(225) 219-9600

Accomplishments Performance Measures



No Beneficiaries Performance Measures found.

Activity Locations

No Activity Locations found.

Other Funding Sources Budgeted - Detail

No Other Match Funding Sources Found

Other Funding Sources No Other Funding Sources Found Total Other Funding Sources



ILTR - 00099 Water Treatment Plant Improvements

Activity Status:

Under Way

08/12/2013

St. Bernard Parish

Project Title:

Projected End Date:

Responsible Organization:

Infrastructure - Long Term Community Recovery

To Date \$30,000,000.00 \$30,885,319.00 \$3,343,892.99 \$3,343,892.99

\$0.00 \$0.00

\$0.00

\$3,343,892.99 \$3,343,892.99

Completed Activity Actual End Date:

Activitiy Category:

Construction/reconstruction of water/sewer lines or systems

Project Number:

0021

Projected Start Date: 11/10/2009

Benefit Type:

Area ()

National Objective: Urgent Need

| Overall | Jul 1 thru Sep 30, 2011 |
|---|-------------------------|
| Total Projected Budget from All Sources | N/A |
| Total Budget | \$0.00 |
| Total Obligated | \$0.00 |
| Total Funds Drawdown | \$899,848.23 |
| Program Funds Drawdown | \$899,848.23 |
| Program Income Drawdown | \$0.00 |
| Program Income Received | \$0.00 |
| Total Funds Expended | \$899,848.23 |
| St. Bernard Parish | \$899,848.23 |
| Match Contributed | \$0.00 |

Activity Description:

Water Treatment Plant and pump station

Location Description:

725 Howard Avenue, New Orleans, LA 70112

Activity Progress Narrative:

Construction. Construction has been underway for the past 9 months. Bidding for Water Treatment Plant construction set for August 30, 2011. R.M. Jackson >Compliance Analyst >(225) 219-9600

Accomplishments Performance Measures

No Beneficiaries Performance Measures found.

Activity Locations

No Activity Locations found.

Other Funding Sources Budgeted - Detail

No Other Match Funding Sources Found

Other Funding Sources No Other Funding Sources Found Total Other Funding Sources



ILTR - 00102 **Press Drive Landscape Project New Orleans**

Infrastructure - Long Term Community Recovery

Activity Status:

Project Title:

11/06/2018

\$0.00

\$0.00

Projected End Date:

Planned

Activitiy Category:

Rehabilitation/reconstruction of a public improvement

Project Number:

0021

Projected Start Date: 11/06/2008

National (Low/Mod

Overall

| Benefit Type: Area() | Completed Activity Actual End Date: | |
|---|-------------------------------------|--------------|
| National Objective: | Responsible Organization: | |
| Low/Mod | City of New Orleans - K/R | |
| Overall | Jul 1 thru Sep 30, 2011 | To Date |
| Total Projected Budget from All Sources | N/A | \$245,996.10 |
| Total Budget | \$0.00 | \$245,996.10 |
| Total Obligated | \$45,996.10 | \$245,996.10 |
| Total Funds Drawdown | \$0.00 | \$0.00 |
| Program Funds Drawdown | \$0.00 | \$0.00 |
| Program Income Drawdown | \$0.00 | \$0.00 |
| Program Income Received | \$0.00 | \$0.00 |
| Total Funds Expended | \$0.00 | \$0.00 |
| | | |

Match Contributed

Activity Description:

Replanting in Pontchartrain Park and Gentilly Woods

Location Description:

Press Drive, New Orleans, LA 70126

City of New Orleans - K/R

Activity Progress Narrative:

Additional funds obligated due to a budget amendment.

Accomplishments Performance Measures

No Accomplishments Performance Measures found.

Beneficiaries Performance Measures

No Beneficiaries Performance Measures found.

\$0.00

\$0.00



Other Funding Sources Budgeted - Detail

No Other Match Funding Sources Found

Other Funding Sources

No Other Funding Sources Found Total Other Funding Sources



ILTR - 00113 Jefferson ED Commission (JEDCO) Technology Incubat

| Activitiy Category: | Activity Status: | |
|--|---|----------------|
| Rehabilitation/reconstruction of public facilities | Under Way | |
| Project Number: | Project Title: | |
| 0021 | Infrastructure - Long Term Community Recovery | |
| Projected Start Date: | Projected End Date: | |
| 06/04/2009 | 06/03/2012 | |
| Benefit Type: Area() | Completed Activity Actual Er | nd Date: |
| National Objective: | Responsible Organization: | |
| Urgent Need | Jefferson Parish | |
| Overall | Jul 1 thru Sep 30, 2011 | To Date |
| Total Projected Budget from All Sources | N/A | \$2,000,000.00 |
| Total Budget | \$0.00 | \$2,000,000.00 |
| Total Obligated | \$0.00 | \$2,000,000.00 |
| Total Funds Drawdown | \$72,760.16 | \$1,691,217.30 |
| Program Funds Drawdown | \$72,760.16 | \$1,691,217.30 |
| Program Income Drawdown | \$0.00 | \$0.00 |
| Program Income Received | \$0.00 | \$0.00 |
| Total Funds Expended | \$72,760.16 | \$1,691,217.30 |
| Jefferson Parish | \$72,760.16 | \$1,691,217.30 |
| Match Contributed | \$0.00 | \$0.00 |

Activity Description:

The project funded the construction of a new economic incubation facility to encourage growth of new businesses & high wage jobs - technology in areas of maritime design, bio-tech, digital media & film industries.

Location Description:

Churchhill Parkway & Nicole Drive, Avondale, LA 70094

Activity Progress Narrative:

Construction. Alberta Pate >Infrastructure Analyst >(225) 219-9600

Accomplishments Performance Measures

No Beneficiaries Performance Measures found.

Activity Locations

No Activity Locations found.

Other Funding Sources Budgeted - Detail

No Other Match Funding Sources Found

Other Funding Sources No Other Funding Sources Found Total Other Funding Sources





ILTR - 00115 St. Bernard Parish Hospital Service District

| Activitiy Category: | Activity Status: | |
|--|---|-----------------|
| Rehabilitation/reconstruction of public facilities | Under Way | |
| Project Number: | Project Title: | |
| 0021 | Infrastructure - Long Term Community Recovery | |
| Projected Start Date: | Projected End Date: | |
| 02/27/2009 | 02/27/2012 | |
| Benefit Type: Area() | Completed Activity Actual End Date: | |
| National Objective: | Responsible Organization: | |
| Urgent Need | St. Bernard Parish | |
| Overall | Jul 1 thru Sep 30, 2011 | To Date |
| Total Projected Budget from All Sources | N/A | \$41,000,000.00 |
| Total Budget | \$0.00 | \$41,000,000.00 |
| Total Obligated | \$0.00 | \$41,000,000.00 |
| Total Funds Drawdown | \$32,468,925.65 | \$41,000,000.00 |
| Program Funds Drawdown | \$32,468,925.65 | \$41,000,000.00 |
| Program Income Drawdown | \$0.00 | \$0.00 |
| Program Income Received | \$0.00 | \$0.00 |
| Total Funds Expended | \$32,468,925.65 | \$41,000,000.00 |
| St. Bernard Parish | \$32,468,925.65 | \$41,000,000.00 |
| Match Contributed | \$0.00 | \$0.00 |

Activity Description:

The project involved design and construction of a 40-bed acute care hospital and medical office building to serve St. Bernard Parish, since the only hospital in the area was closed after storm damage.

Location Description:

8201 West Judge Perez Drive Chalmette, LA 70043

Activity Progress Narrative:

Construction.

Special arrangements among the parties: St. Bernard Parish Government, St. Bernard Hospital Service District, OCD-DRU and the use of a disbursement agent for the initial drawdown of \$32 million. Invoices previously received will be checked, reviewed for accuracy/correctness, then signed and approved at minimum 4 levels [district, consultant, analyst, OCD-DRU supervisor, OCD Finance (internal 3 checks)] before payment disbursed. R.M. Jackson

>Compliance Analyst >(225) 219-9600

Accomplishments Performance Measures

| | This Report Period | Cumulative Actual Total / Expected |
|------------------------|--------------------|---|
| | Total | Total |
| # of Public Facilities | 0 | 0/1 |
| | | |



No Beneficiaries Performance Measures found.

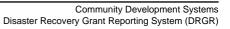
Activity Locations

No Activity Locations found.

Other Funding Sources Budgeted - Detail

No Other Match Funding Sources Found

| Other Funding Sources | Amount |
|-----------------------------------|-----------------|
| Community Development Block Grant | \$5,000,000.00 |
| Private Funds | \$40,437,240.00 |
| Total Other Funding Sources | \$0.00 |





ILTR - 00118 Cameron Road Improvements

| Activitiv Catagory: | Activity Status: | |
|---|--------------------------------|-----------------|
| Activitiy Category: | | |
| Construction/reconstruction of streets | Under Way | |
| Project Number: | Project Title: | |
| 0021 | Infrastructure - Long Term Com | munity Recovery |
| Projected Start Date: | Projected End Date: | |
| 05/13/2009 | 06/03/2018 | |
| Benefit Type: Area () | Completed Activity Actual | End Date: |
| National Objective: | Responsible Organization: | |
| Urgent Need | Cameron Parish Police Jury | |
| Overall | Jul 1 thru Sep 30, 2011 | To Date |
| Total Projected Budget from All Sources | N/A | \$3,426,882.20 |
| Total Budget | \$0.00 | \$3,426,882.20 |
| Total Obligated | (\$373,117.80) | \$3,426,882.20 |
| Total Funds Drawdown | \$0.00 | \$3,424,657.20 |
| Program Funds Drawdown | \$0.00 | \$3,424,657.20 |
| Program Income Drawdown | \$0.00 | \$0.00 |
| Program Income Received | \$0.00 | \$0.00 |
| Total Funds Expended | \$0.00 | \$3,424,657.20 |
| Cameron Parish Police Jury | \$0.00 | \$3,424,657.20 |
| Match Contributed | \$0.00 | \$0.00 |

Activity Description:

The project funded improvements to roads in Cameron Parish.

Location Description:

Hillings Ditch & Dart St., Destin & Jefferson Hwy, River Ridge, LA 70123

Activity Progress Narrative:

Funds de-obligated due to a budget amendment.

Accomplishments Performance Measures

No Accomplishments Performance Measures found.

Beneficiaries Performance Measures

No Beneficiaries Performance Measures found.



Other Funding Sources Budgeted - Detail

No Other Match Funding Sources Found

Other Funding Sources

No Other Funding Sources Found Total Other Funding Sources



ILTR - 00119 Restoration of Old Post Office- Beauregard Parish

Activitiy Category:

Construction of buildings for the general conduct of government

Project Number:

0021

Projected Start Date: 09/25/2009

Benefit Type: Area ()

National Objective: Urgent Need

| Activity | Status: |
|----------|---------|
|----------|---------|

Under Way

Project Title: Infrastructure - Long Term Community Recovery Projected End Date: 06/12/2012

Completed Activity Actual End Date:

Responsible Organization:

Beauregard Parish Police Jury

| Overall | Jul 1 thru Sep 30, 2011 | To Date |
|---|-------------------------|--------------|
| Total Projected Budget from All Sources | N/A | \$631,769.00 |
| Total Budget | \$0.00 | \$631,769.00 |
| Total Obligated | \$0.00 | \$631,769.00 |
| Total Funds Drawdown | \$58,112.52 | \$219,042.82 |
| Program Funds Drawdown | \$58,112.52 | \$219,042.82 |
| Program Income Drawdown | \$0.00 | \$0.00 |
| Program Income Received | \$0.00 | \$0.00 |
| Total Funds Expended | \$58,112.52 | \$219,042.82 |
| Beauregard Parish Police Jury | \$58,112.52 | \$219,042.82 |
| Match Contributed | \$0.00 | \$0.00 |

Activity Description:

Renovation of old post office for government use

Location Description:

West First Street, Hwy. 171, DeRidder, LA

Activity Progress Narrative:

Design and Construction. Keith Gautreau >Infrastructure Analyst >(225) 219-9600

Accomplishments Performance Measures



No Beneficiaries Performance Measures found.

Activity Locations

No Activity Locations found.

Other Funding Sources Budgeted - Detail

No Other Match Funding Sources Found

Other Funding Sources No Other Funding Sources Found Total Other Funding Sources



ILTR - 00120 Maplewood Subsurface Drainage Improvements

| Activitiy Category: | Activity Status: | |
|---|----------------------------------|----------------|
| Rehabilitation/reconstruction of a public improvement | Under Way | |
| Project Number: | Project Title: | |
| 0021 | Infrastructure - Long Term Commu | unity Recovery |
| Projected Start Date: | Projected End Date: | |
| 08/12/2009 | 08/11/2012 | |
| Benefit Type: | Completed Activity Actual Er | nd Date: |
| Area () | | |
| National Objective: | Responsible Organization: | |
| Low/Mod | Jefferson Parish | |
| Overall | Jul 1 thru Sep 30, 2011 | To Date |
| Total Projected Budget from All Sources | N/A | \$3,006,815.00 |
| Total Budget | \$0.00 | \$3,006,815.00 |
| Total Obligated | \$0.00 | \$3,006,815.00 |
| Total Funds Drawdown | \$162,515.02 | \$338,932.02 |
| Program Funds Drawdown | \$162,515.02 | \$338,932.02 |
| Program Income Drawdown | \$0.00 | \$0.00 |
| Program Income Received | \$0.00 | \$0.00 |
| Total Funds Expended | \$0.00 | \$176,417.00 |
| | | |
| Match Contributed | \$0.00 | \$0.00 |

Activity Description:

Install subsurface drainage lines to keep drainage system for 14 streets functional during heavy rains & storms by increasing capacity.

Location Description:

Maplewood Drive, Harvey, LA 70058

Activity Progress Narrative:

Accomplishments Performance Measures

No Accomplishments Performance Measures found.

Beneficiaries Performance Measures

| | This | s Report Period | | Cumulative | Actual Total / E | xpected | |
|-----------------|------|-----------------|-------|------------|------------------|-------------|------|
| | Low | Mod | Total | Low | Mod | Total Low/I | Mod% |
| # of Households | 0 | 0 | 0 | 0/0 | 0/0 | 0/0 | 0 |



Other Funding Sources Budgeted - Detail

No Other Match Funding Sources Found

Other Funding Sources

No Other Funding Sources Found Total Other Funding Sources



ILTR - 00122 Veteran's Administration Medical Center Land Acqui

| Activitiy Category: | Activity Status: | |
|---|----------------------------------|-----------------|
| Acquisition - general | Under Way | |
| Project Number: | Project Title: | |
| 0021 | Infrastructure - Long Term Commu | unity Recovery |
| Projected Start Date: | Projected End Date: | |
| 03/11/2009 | 03/11/2012 | |
| Benefit Type: Area () | Completed Activity Actual Er | nd Date: |
| National Objective: | Responsible Organization: | |
| Urgent Need | City of New Orleans - K/R | |
| Overall | Jul 1 thru Sep 30, 2011 | To Date |
| Total Projected Budget from All Sources | N/A | \$72,500,000.00 |
| Total Budget | \$0.00 | \$72,500,000.00 |
| Total Obligated | (\$3,500,000.00) | \$72,500,000.00 |
| Total Funds Drawdown | \$2,137,474.60 | \$48,899,934.27 |
| Program Funds Drawdown | \$2,137,474.60 | \$48,899,934.27 |
| Program Income Drawdown | \$0.00 | \$0.00 |
| Program Income Received | \$0.00 | \$0.00 |
| Total Funds Expended | \$2,137,474.60 | \$48,899,934.27 |
| City of New Orleans - K/R | \$2,137,474.60 | \$48,899,934.27 |
| Match Contributed | \$0.00 | \$0.00 |

Activity Description:

This project provides for the funding for the acquisition of land and relocation of property on the site of the new VA hospital in New Orleans.

Location Description:

Block bounded by Tulane Avenue, Galvez Street and S. Rocheblave Street, New Orleans, LA 70119

Activity Progress Narrative:

Funds de-obligated due to a budget amendment. Acquisition, Relocation, and Demolition. Desirae Williams >Infrastructure Analyst >(225) 219-9600

Accomplishments Performance Measures

No Beneficiaries Performance Measures found.

Activity Locations

No Activity Locations found.

Other Funding Sources Budgeted - Detail

No Other Match Funding Sources Found

Other Funding Sources No Other Funding Sources Found Total Other Funding Sources



ILTR - 00130 Town of Delcambre Elevating Municipal Offices

Activitiy Category:

Construction of buildings for the general conduct of government

Project Number:

0021

Projected Start Date: 05/04/2009

Benefit Type: Area ()

National Objective: Urgent Need ernment Under Way Project Title: Infrastructure - Long Term Community Recovery Projected End Date: 10/11/2012

Activity Status:

Completed Activity Actual End Date:

Responsible Organization:

Vermilion Parish Police Jury

| Overall | Jul 1 thru Sep 30, 2011 | To Date |
|---|-------------------------|--------------|
| Total Projected Budget from All Sources | N/A | \$454,934.00 |
| Total Budget | \$0.00 | \$454,934.00 |
| Total Obligated | \$0.00 | \$454,934.00 |
| Total Funds Drawdown | \$9,167.50 | \$37,367.50 |
| Program Funds Drawdown | \$9,167.50 | \$37,367.50 |
| Program Income Drawdown | \$0.00 | \$0.00 |
| Program Income Received | \$0.00 | \$0.00 |
| Total Funds Expended | \$9,167.50 | \$37,367.50 |
| Vermilion Parish Police Jury | \$9,167.50 | \$37,367.50 |
| Match Contributed | \$0.00 | \$0.00 |

Activity Description:

Plan improvements to Municipal government offices.

Location Description:

107 North Railroad Street, Delcambre, LA 70528

Activity Progress Narrative:

Design. Keith Gautreau >Infrastructure Analyst >(225) 219-9600

Accomplishments Performance Measures



No Beneficiaries Performance Measures found.

Activity Locations

No Activity Locations found.

Other Funding Sources Budgeted - Detail

No Other Match Funding Sources Found

Other Funding Sources No Other Funding Sources Found Total Other Funding Sources



ILTR - 00132 Norman Mayer Library Project

\$782,403.44

\$782,403.44

\$0.00

Activitiy Category: Activity Status: Rehabilitation/reconstruction of public facilities Under Way **Project Number: Project Title:** 0021 Infrastructure - Long Term Community Recovery **Projected End Date: Projected Start Date:** 08/14/2009 08/13/2012 **Completed Activity Actual End Date: Benefit Type:** Area () National Objective: **Responsible Organization:** Low/Mod City of New Orleans - K/R **Overall** Jul 1 thru Sep 30, 2011 **To Date Total Projected Budget from All Sources** \$3,707,114.00 N/A **Total Budget** \$0.00 \$3,707,114.00 **Total Obligated** (\$0.86) \$3,707,113.14 **Total Funds Drawdown** \$782,403.44 \$2,531,001.88 **Program Funds Drawdown** \$782,403.44 \$2,531,001.88 **Program Income Drawdown** \$0.00 \$0.00 **Program Income Received** \$0.00 \$0.00

Activity Description:

Total Funds Expended

Match Contributed

City of New Orleans - K/R

The project funded construction of a new library in place of the damaged one.

Location Description:

2098 Foy Street, (Gentilly) New Orleans, La. 70122

Activity Progress Narrative:

Funds de-obligated to more accurately portray budget. Construction and Admin. Bethany Fields >Compliance Specialist >(225) 219-9600

Accomplishments Performance Measures

No Accomplishments Performance Measures found.

\$2,531,001.88

\$2,531,001.88

\$0.00



No Beneficiaries Performance Measures found.

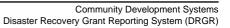
Activity Locations

No Activity Locations found.

Other Funding Sources Budgeted - Detail

No Other Match Funding Sources Found

| Other Funding Sources | Amount |
|-----------------------------|----------------|
| FEMA Public Assistance | \$1,879,704.00 |
| Private Funds | \$644,550.00 |
| Total Other Funding Sources | \$0.00 |





ILTR - 00133 New Orleans East Regional Library Project

| Activitiy Category: | Activity Status: | |
|--|---------------------------------------|----------------------------------|
| Rehabilitation/reconstruction of public facilities | Under Way | |
| Project Number: | Project Title: | |
| 0021 | Infrastructure - Long Term Comm | unity Recovery |
| Projected Start Date: | Projected End Date: | |
| 07/13/2009 | 07/12/2012 | |
| Benefit Type: Area() | Completed Activity Actual Er | nd Date: |
| National Objective: | Responsible Organization: | |
| Slums and Blight | City of New Orleans - K/R | |
| Overall Total Projected Budget from All Sources | Jul 1 thru Sep 30, 2011 N/A | To Date \$5,237,377.00 |
| Total Budget | \$0.00 | \$5,237,377.00 |
| Total Obligated | (\$0.20) | \$5,237,376.80 |
| Total Funds Drawdown | \$947,436.04 | \$2,288,343.76 |
| Program Funds Drawdown | \$947,436.04 | \$2,288,343.76 |
| Program Income Drawdown | \$0.00 | \$0.00 |
| Program Income Received | \$0.00 | \$0.00 |
| Total Funds Expended | \$947,436.04 | \$2,288,343.76 |
| City of New Orleans - K/R | \$947,436.04 | \$2,288,343.76 |
| Match Contributed | \$0.00 | \$0.00 |

Activity Description:

The project funded construction of a new library in place of the damaged one.

Location Description:

5641 Read Blvd. New Orleans, LA 70127

Activity Progress Narrative:

Funds de-obligated to more accurately portray budget. Construction and Admin. Bethany Fields >Compliance Specialist >(225) 219-9600

Accomplishments Performance Measures



No Beneficiaries Performance Measures found.


Activity Locations

No Activity Locations found.

Other Funding Sources Budgeted - Detail

No Other Match Funding Sources Found

| Other Funding Sources | Amount |
|-----------------------------|----------------|
| FEMA Public Assistance | \$2,876,400.00 |
| Private Funds | \$299,610.00 |
| Total Other Funding Sources | \$0.00 |





ILTR - 00136 Hillings Ditch/Sauve road Drainage

| Activitiy Category: |
|---|
| Rehabilitation/reconstruction of a public improvement |
| Project Number: |
| 0021 |
| Projected Start Date: |
| 07/17/2009 |
| Benefit Type: Area() |
| National Objective: |
| Slums and Blight |

Activity Status: Under Way

Project Title: Infrastructure - Long Term Community Recovery Projected End Date: 07/16/2012 Completed Activity Actual End Date:

Responsible Organization:

Jefferson Parish

| Overall | Jul 1 thru Sep 30, 2011 | To Date |
|---|-------------------------|----------------|
| Total Projected Budget from All Sources | N/A | \$3,095,846.00 |
| Total Budget | \$0.00 | \$3,095,846.00 |
| Total Obligated | \$0.00 | \$3,095,846.00 |
| Total Funds Drawdown | \$56,235.70 | \$111,862.00 |
| Program Funds Drawdown | \$56,235.70 | \$111,862.00 |
| Program Income Drawdown | \$0.00 | \$0.00 |
| Program Income Received | \$0.00 | \$0.00 |
| Total Funds Expended | \$56,235.70 | \$111,862.00 |
| Jefferson Parish | \$56,235.70 | \$111,862.00 |
| Match Contributed | \$0.00 | \$0.00 |

Activity Description:

Construct new pumping station & install backup generator to mitigate flooding during storms.

Location Description:

Hillings Ditch & Dart St., Destin & Jefferson Hwy, River Ridge, LA 70123

Activity Progress Narrative:

Design. Alberta Pate >Infrastructure Analyst >(225) 219-9600

Accomplishments Performance Measures



No Beneficiaries Performance Measures found.

Activity Locations

No Activity Locations found.

Other Funding Sources Budgeted - Detail

No Other Match Funding Sources Found

| Other Funding Sources | Amount |
|-----------------------------|----------------|
| Private Funds | \$4,901,959.00 |
| Total Other Funding Sources | \$0.00 |





ILTR - 00137 Bunche Village Neighborhood Drainage Improvements

| Activitiy Category: | Activity Status: | |
|---|---|----------------|
| Rehabilitation/reconstruction of a public improvement | Under Way | |
| Project Number: | Project Title: | |
| 0021 | Infrastructure - Long Term Community Recovery | |
| Projected Start Date: | Projected End Date: | |
| 07/28/2009 | 07/27/2012 | |
| Benefit Type: Area () | Completed Activity Actual End Date: | |
| National Objective: | Responsible Organization: | |
| Low/Mod | Jefferson Parish | |
| Overall | Jul 1 thru Sep 30, 2011 | To Date |
| Total Projected Budget from All Sources | N/A | \$2,000,000.00 |
| Total Budget | \$0.00 | \$2,000,000.00 |
| Total Obligated | \$0.00 | \$2,000,000.00 |
| Total Funds Drawdown | \$1,391.18 | \$136,668.20 |
| Program Funds Drawdown | \$1,391.18 | \$136,668.20 |
| Program Income Drawdown | \$0.00 | \$0.00 |
| Program Income Received | \$0.00 | \$0.00 |
| Total Funds Expended | \$1,391.18 | \$136,668.20 |
| Jefferson Parish | \$1,391.18 | \$136,668.20 |
| Match Contributed | \$0.00 | \$0.00 |

Activity Description:

Design & install subsurface drainage system to replace substandard system & increase drainage capacity to mitigate flooding during storms.

Location Description:

Mistletoe St., Ivy St., S. Lester Ave., Little Farms Rd., Metairie, LA 70003

Activity Progress Narrative:

Design. Alberta Pate >Infrastructure Analyst >(225) 219-9600

Accomplishments Performance Measures

| | Th | is Report Period | | Cumulative | e Actual Total / E | Expected | |
|-----------------------------|-----|------------------|-------|------------|--------------------|----------|----------|
| | Low | Mod | Total | Low | Mod | Total | Low/Mod% |
| # of Permanent Jobs Created | 0 | 0 | 0 | 0/0 | 0/0 | 0/0 | 0 |

Activity Locations

No Activity Locations found.

Other Funding Sources Budgeted - Detail

No Other Match Funding Sources Found

Other Funding Sources

No Other Funding Sources Found Total Other Funding Sources



ILTR - 00138 St. Roch Market New Orleans

| Activitiy Category: | Activity Status: | |
|--|---|----------------|
| Rehabilitation/reconstruction of public facilities | Planned | |
| Project Number: | Project Title: | |
| 0021 | Infrastructure - Long Term Community Recovery | |
| Projected Start Date: | Projected End Date: | |
| 04/01/2009 | 03/31/2012 | |
| Benefit Type: Area() | Completed Activity Actual End Date: | |
| National Objective: | Responsible Organization: | |
| Low/Mod | City of New Orleans - K/R | |
| Overall | Jul 1 thru Sep 30, 2011 | To Date |
| Total Projected Budget from All Sources | N/A | \$2,219,740.00 |
| Total Budget | \$0.00 | \$2,219,740.00 |
| Total Obligated | \$1,219,740.00 | \$2,219,740.00 |
| Total Funds Drawdown | \$0.00 | \$0.00 |
| Program Funds Drawdown | \$0.00 | \$0.00 |
| Program Income Drawdown | \$0.00 | \$0.00 |
| Program Income Received | \$0.00 | \$0.00 |
| Total Funds Expended | \$0.00 | \$0.00 |

Activity Description:

Match Contributed

Improvements to market, will provide access to and economic benefit from food to the neighborhood; supplements and enhances FEMA repairs.

\$0.00

\$0.00

Location Description:

2381 St. Claude Avenue, NO, LA 70117

City of New Orleans - K/R

Activity Progress Narrative:

Additional funds obligated due to a budget amendment.

Accomplishments Performance Measures

No Accomplishments Performance Measures found.

Beneficiaries Performance Measures

No Beneficiaries Performance Measures found.

\$0.00

\$0.00



No Activity Locations found.

Other Funding Sources Budgeted - Detail

No Other Match Funding Sources Found

| Other Funding Sources | Amount |
|-----------------------------|--------------|
| FEMA Public Assistance | \$930,223.00 |
| Total Other Funding Sources | \$0.00 |



ILTR - 00139 Napoleon, Broad&Fountainbleau Intersection Design

| Activitive Cotogory | Activity Statuce | | |
|--|---|--|--|
| Activitiy Category: | Activity Status: | | |
| Construction/reconstruction of streets | Under Way | | |
| Project Number: | Project Title: | | |
| 0021 | Infrastructure - Long Term Community Recovery | | |
| Projected Start Date: | Projected End Date: | | |
| 06/02/2009 | 06/01/2012 | | |
| Benefit Type: Area() | Completed Activity Actual End Date: | | |
| National Objective: | Responsible Organization: | | |
| Low/Mod | City of New Orleans - K/R | | |
| | | | |
| Overall | Jul 1 thru Sep 30, 2011 | To Date | |
| Overall Total Projected Budget from All Sources | Jul 1 thru Sep 30, 2011 N/A | To Date \$250,000.00 | |
| | • • • | | |
| Total Projected Budget from All Sources | N/A | \$250,000.00 | |
| Total Projected Budget from All Sources Total Budget | N/A \$0.00 | \$250,000.00 \$250,000.00 | |
| Total Projected Budget from All Sources Total Budget Total Obligated | N/A \$0.00 \$0.00 | \$250,000.00 \$250,000.00 \$250,000.00 | |
| Total Projected Budget from All Sources Total Budget Total Obligated Total Funds Drawdown | N/A \$0.00 \$0.00 \$0.00 | \$250,000.00 \$250,000.00 \$250,000.00 \$7,600.00 | |
| Total Projected Budget from All Sources Total Budget Total Obligated Total Funds Drawdown Program Funds Drawdown | N/A \$0.00 \$0.00 \$0.00 \$0.00 | \$250,000.00 \$250,000.00 \$250,000.00 \$7,600.00 \$7,600.00 | |
| Total Projected Budget from All Sources Total Budget Total Obligated Total Funds Drawdown Program Funds Drawdown Program Income Drawdown | N/A \$0.00 \$0.00 \$0.00 \$0.00 \$0.00 | \$250,000.00 \$250,000.00 \$250,000.00 \$7,600.00 \$7,600.00 \$0.00 | |
| Total Projected Budget from All Sources Total Budget Total Obligated Total Funds Drawdown Program Funds Drawdown Program Income Drawdown Program Income Received | N/A \$0.00 \$0.00 \$0.00 \$0.00 \$0.00 \$0.00 | \$250,000.00 \$250,000.00 \$250,000.00 \$7,600.00 \$7,600.00 \$0.00 \$0.00 | |

Activity Description:

Drainage and streetscape plan to benefit Broadmoor.

Location Description:

Corner of Napoleon Ave, Broad St. & Fountainbleu Dr., New Orleans, LA 70125

Activity Progress Narrative:

Design. In process. R.M. Jackson >Compliance Analyst >(225) 219-9600

Accomplishments Performance Measures



No Beneficiaries Performance Measures found.

Activity Locations

No Activity Locations found.

Other Funding Sources Budgeted - Detail

No Other Match Funding Sources Found

Other Funding Sources No Other Funding Sources Found Total Other Funding Sources



ILTR - 00140 Tulane University Community Health Center

| Activitiy Category: | Activity Status: | |
|--|---|----------------|
| Rehabilitation/reconstruction of public facilities | Under Way | |
| Project Number: | Project Title: | |
| 0021 | Infrastructure - Long Term Community Recovery | |
| Projected Start Date: | Projected End Date: | |
| 03/30/2009 | 03/29/2012 | |
| Benefit Type: | Completed Activity Actual End Date: | |
| Area () | | |
| National Objective: | Responsible Organization: | |
| Low/Mod | City of New Orleans - K/R | |
| Overall | Jul 1 thru Sep 30, 2011 | To Date |
| Total Projected Budget from All Sources | N/A | \$2,000,000.00 |
| Total Budget | \$0.00 | \$2,000,000.00 |
| Total Obligated | \$0.00 | \$2,000,000.00 |
| Total Funds Drawdown | \$391,311.60 | \$391,311.60 |
| Program Funds Drawdown | \$391,311.60 | \$391,311.60 |
| Program Income Drawdown | \$0.00 | \$0.00 |
| Program Income Received | \$0.00 | \$0.00 |
| Total Funds Expended | \$391,311.60 | \$391,311.60 |
| City of New Orleans - K/R | \$391,311.60 | \$391,311.60 |
| Match Contributed | \$0.00 | \$0.00 |

Activity Description:

Construct health care facility to benefit Treme neighborhood.

Location Description:

711 North Broad Street, New Orleans, LA 70119

Activity Progress Narrative:

Construction. Bethany Fields >Compliance Specialist >(225) 219-9600

Accomplishments Performance Measures



No Beneficiaries Performance Measures found.

Activity Locations

No Activity Locations found.

Other Funding Sources Budgeted - Detail

No Other Match Funding Sources Found

| Other Funding Sources | Amount |
|-----------------------------|----------------|
| Private Funds | \$2,193,400.00 |
| Total Other Funding Sources | \$0.00 |



| Activitiy Category: | Activity Status: | |
|---|---|--------------|
| Planning | Under Way | |
| Project Number: | Project Title: | |
| 0021 | Infrastructure - Long Term Community Recovery | |
| Projected Start Date: | Projected End Date: | |
| 04/28/2009 | 05/18/2018 | |
| Benefit Type: Area() | Completed Activity Actual End Date: | |
| National Objective: | Responsible Organization: | : |
| N/A | Lafourche Parish | |
| Overall | Jul 1 thru Sep 30, 2011 | To Date |
| Total Projected Budget from All Sources | N/A | \$750,000.00 |
| Total Budget | \$0.00 | \$750,000.00 |
| Total Obligated | \$0.00 | \$750,000.00 |
| Total Funds Drawdown | \$328,710.41 | \$600,767.14 |
| Program Funds Drawdown | \$328,710.41 | \$600,767.14 |
| Program Income Drawdown | \$0.00 | \$0.00 |
| Program Income Received | \$0.00 | \$0.00 |
| Total Funds Expended | \$328,710.41 | \$600,767.14 |
| Lafourche Parish | \$328,710.41 | \$600,767.14 |
| Match Contributed | \$0.00 | \$0.00 |

Activity Description:

Develop master plan to provide logical, long-term plan to identify & prioritize needs for drainage, flood & storm water control for the area.

Location Description:

P.O. Drawer 5548 Thibodaux, LA 70302

Activity Progress Narrative:

Planning. Alberta Pate >Infrastructure Analyst >(225) 219-9600

Accomplishments Performance Measures



No Beneficiaries Performance Measures found.

Activity Locations

No Activity Locations found.

Other Funding Sources Budgeted - Detail

No Other Match Funding Sources Found

Other Funding Sources No Other Funding Sources Found Total Other Funding Sources



ILTR - 00143 Tidewater Drainage Infrastructure (Tidewater Road)

| Activitiy Category: | Activity Status: | |
|--|---|---|
| Construction/reconstruction of streets | Under Way | |
| Project Number: | Project Title: | |
| 0021 | Infrastructure - Long Term Community Recovery | |
| Projected Start Date: | Projected End Date: | |
| 12/28/2009 | 07/17/2018 | |
| Benefit Type: Area() | Completed Activity Actual End Date: | |
| National Objective: | Responsible Organization: | |
| Urgent Need | Plaquemines Parish | |
| | | |
| Overall | Jul 1 thru Sep 30, 2011 | To Date |
| Overall Total Projected Budget from All Sources | Jul 1 thru Sep 30, 2011 N/A | To Date \$17,739,220.00 |
| - · · · · · | | |
| Total Projected Budget from All Sources | N/A | \$17,739,220.00 |
| Total Projected Budget from All Sources Total Budget | N/A \$0.00 | \$17,739,220.00 \$17,739,220.00 |
| Total Projected Budget from All Sources Total Budget Total Obligated | N/A \$0.00 \$0.00 | \$17,739,220.00 \$17,739,220.00 \$17,739,220.00 |
| Total Projected Budget from All Sources Total Budget Total Obligated Total Funds Drawdown | N/A \$0.00 \$0.00 \$0.00 | \$17,739,220.00 \$17,739,220.00 \$17,739,220.00 \$804,892.00 |
| Total Projected Budget from All Sources Total Budget Total Obligated Total Funds Drawdown Program Funds Drawdown | N/A \$0.00 \$0.00 \$0.00 \$0.00 | \$17,739,220.00 \$17,739,220.00 \$17,739,220.00 \$804,892.00 \$804,892.00 |
| Total Projected Budget from All Sources Total Budget Total Obligated Total Funds Drawdown Program Funds Drawdown Program Income Drawdown | N/A \$0.00 \$0.00 \$0.00 \$0.00 \$0.00 | \$17,739,220.00 \$17,739,220.00 \$17,739,220.00 \$804,892.00 \$804,892.00 \$804,892.00 |
| Total Projected Budget from All Sources Total Budget Total Obligated Total Funds Drawdown Program Funds Drawdown Program Income Drawdown Program Income Received | N/A \$0.00 \$0.00 \$0.00 \$0.00 \$0.00 \$0.00 | \$17,739,220.00 \$17,739,220.00 \$17,739,220.00 \$804,892.00 \$804,892.00 \$0.00 \$0.00 |

Activity Description:

The project funded the evaluation of and improvements to Tidewater Road, a major traffic artery for fishermen in Plaquemines Parish.

Location Description:

Tidewater Road, Venice, LA 70091

Activity Progress Narrative:

Design.

Design was completed and submitted to Plaquemines Parish. Joint Permit Application has been prepared and submitted to Louisiana Department of Natural Resources for a Coastal Use Permit. Additional Revisions have been made pursuant to review comments from USACE. Final specifications and plans are near complete pending final commments from USACE for permits. Advertsing for bids August 2011; and bids received and contract awarded September 2011 pending USACE approval. R.M. Jackson >Compliance Analyst

>(225) 219-9600



Accomplishments Performance Measures

No Accomplishments Performance Measures found.

Beneficiaries Performance Measures

No Beneficiaries Performance Measures found.

Activity Locations

No Activity Locations found.

Other Funding Sources Budgeted - Detail

No Other Match Funding Sources Found

Other Funding Sources No Other Funding Sources Found Total Other Funding Sources



ILTR - 00144 Rebuilding a Network Community Centers-Constructio

| Activitiy Category: | Activity Status: | | |
|--|---|----------------|--|
| Rehabilitation/reconstruction of public facilities | Under Way | | |
| Project Number: | Project Title: | | |
| 0021 | Infrastructure - Long Term Community Recovery | | |
| Projected Start Date: | Projected End Date: | | |
| 07/17/2009 | 07/16/2012 | | |
| Benefit Type: Area() | Completed Activity Actual End Date: | | |
| National Objective: | Responsible Organization: | | |
| Urgent Need | Plaquemines Parish | | |
| Overall | Jul 1 thru Sep 30, 2011 | To Date | |
| Total Projected Budget from All Sources | N/A | \$2,500,000.00 | |
| Total Budget | \$0.00 | \$2,500,000.00 | |
| Total Obligated | \$0.00 | \$2,500,000.00 | |
| Total Funds Drawdown | \$30,314.63 | \$2,397,776.82 | |
| Program Funds Drawdown | \$30,314.63 | \$2,397,776.82 | |
| Program Income Drawdown | \$0.00 | \$0.00 | |
| Program Income Received | \$0.00 | \$0.00 | |
| Total Funds Expended | \$30,314.63 | \$2,397,776.82 | |
| Plaquemines Parish | \$30,314.63 | \$2,397,776.82 | |
| Match Contributed | \$0.00 | \$0.00 | |

Activity Description:

The project funded the construction of four parking lots for four community centers in Plaquemines Parish.

Location Description:

15535 Highway 39, Davant, LA 70040; 36342 Highway 11, Buras, LA 70041 ; 278 Circle Drive, Port Sulphur, LA 70083 ; Highway 23 & Powell Lane, Boothville, LA 70041

Activity Progress Narrative:

Construction. The purpose of this project was to rebuild/repair and/or construct additional parking spaces for the community centers in the parish to accommodate the population changes after Katrina. R.M. Jackson >Compliance Analyst >(225) 219-9600

Accomplishments Performance Measures

No Beneficiaries Performance Measures found.

Activity Locations

No Activity Locations found.

Other Funding Sources Budgeted - Detail

No Other Match Funding Sources Found

Other Funding Sources No Other Funding Sources Found Total Other Funding Sources



ILTR - 00145 Rehab FBO Apron at Harry P. Williams Memorial Airp

| Activitiy Category: | Activity Status: | | |
|--|---|------------------------------|--|
| Rehabilitation/reconstruction of public facilities | Under Way | | |
| Project Number: | Project Title: | | |
| - | - | | |
| 0021 | Infrastructure - Long Term Community Recovery | | |
| Projected Start Date: | Projected End Date: | | |
| 08/25/2009 | 02/29/2012 | | |
| Benefit Type: | Completed Activity Actual E | nd Date: | |
| Area() | | | |
| National Objective: | Responsible Organization: | | |
| Urgent Need | St. Mary Parish | | |
| Overall | Jul 1 thru Sep 30, 2011 | To Date | |
| Total Projected Budget from All Sources | N/A | \$701,966.00 | |
| Total Budget | \$0.00 | \$701,966.00 | |
| Total Obligated | \$0.00 | \$701,966.00 | |
| Total Funds Drawdown | \$69,110.10 | \$606,073.30 | |
| Program Funds Drawdown | \$69,110.10 | \$606,073.30 | |
| Program Income Drawdown | \$0.00 | \$0.00 | |
| Program Income Received | \$0.00 | \$0.00 | |
| | | | |
| Total Funds Expended | \$69,110.10 | \$606,073.30 | |
| Total Funds Expended St. Mary Parish | \$69,110.10 \$69,110.10 | \$606,073.30 \$606,073.30 | |

Activity Description:

Rehabilitate deteriorated portions of airport slab

Location Description:

Harry P. Williams Memorial Airport, Patterson, LA 70358

Activity Progress Narrative:

Construction. Alberta Pate >Infrastructure Analyst >(225) 219-9600

Accomplishments Performance Measures





No Beneficiaries Performance Measures found.

Activity Locations

No Activity Locations found.

Other Funding Sources Budgeted - Detail

No Other Match Funding Sources Found

Other Funding Sources No Other Funding Sources Found Total Other Funding Sources





ILTR - 00147 Napoleon Freret Roadway Improvements Clara/Jena St

| Activitiy Category: | Activity Status: | | |
|---|---|--------------|--|
| Construction/reconstruction of streets | Planned | | |
| Project Number: | Project Title: | | |
| 0021 | Infrastructure - Long Term Community Recovery | | |
| Projected Start Date: | Projected End Date: | | |
| 05/01/2009 | 04/30/2012 | | |
| Benefit Type: Area () | Completed Activity Actual End Date: | | |
| National Objective: | Responsible Organization: | | |
| Low/Mod | City of New Orleans - K/R | | |
| Overall | Jul 1 thru Sep 30, 2011 | To Date | |
| Total Projected Budget from All Sources | N/A | \$855,300.00 | |
| Total Budget | \$0.00 | \$855,300.00 | |
| Total Obligated | \$0.00 | \$855,300.00 | |
| Total Funds Drawdown | \$221,722.90 | \$221,722.90 | |
| Program Funds Drawdown | \$221,722.90 | \$221,722.90 | |
| Program Income Drawdown | \$0.00 | \$0.00 | |
| Program Income Received | \$0.00 | \$0.00 | |
| Total Funds Expended | \$221,722.90 | \$221,722.90 | |
| City of New Orleans - K/R | \$221,722.90 | \$221,722.90 | |
| Match Contributed | \$0.00 | \$0.00 | |

Activity Description:

Improvements to road to benefit area around Oschner-Baptist Hospital

Location Description:

Clara St., from Napolean Ave. to Cadiz Street, and Jena St. from South Claiborne Ave. to Clara St, New Orleans, LA 70115

Activity Progress Narrative:

Construction. Approved amendment previous quarter resulted in no change in budget but more specific details regarding project [no change in project footprint or general scope of work]. Paymentt of Draw Request submitted for Construction work performed. R.M. Jackson >Compliance Analyst >(225) 219-9600

Accomplishments Performance Measures

No Beneficiaries Performance Measures found.

Activity Locations

No Activity Locations found.

Other Funding Sources Budgeted - Detail

No Other Match Funding Sources Found

Other Funding Sources No Other Funding Sources Found Total Other Funding Sources





ILTR - 00149 Gentilly Roadway Improvement Project NO1033v2

| Activitiy Category: | Activity Status: | |
|---|---|--------------|
| Construction/reconstruction of streets | Planned | |
| Project Number: | Project Title: | |
| 0021 | Infrastructure - Long Term Community Recovery | |
| Projected Start Date: | Projected End Date: | |
| 07/01/2009 | 06/30/2012 | |
| Benefit Type: | Completed Activity Actual End Date: | |
| Area () | | |
| National Objective: | Responsible Organization: | |
| Slums and Blight | City of New Orleans - K/R | |
| Overall | Jul 1 thru Sep 30, 2011 | To Date |
| Total Projected Budget from All Sources | N/A | \$552,030.57 |
| Total Budget | \$0.00 | \$552,030.57 |
| Total Obligated | \$99,910.57 | \$552,030.57 |
| Total Funds Drawdown | \$0.00 | \$0.00 |
| Program Funds Drawdown | \$0.00 | \$0.00 |
| Program Income Drawdown | \$0.00 | \$0.00 |
| Program Income Received | \$0.00 | \$0.00 |
| Total Funds Expended | \$0.00 | \$0.00 |
| City of New Orleans - K/R | \$0.00 | \$0.00 |
| Match Contributed | \$0.00 | \$0.00 |

Activity Description:

Streetscape to benefit neighborhood and increase economic revival

Location Description:

Gentilly between Caton and Sere Streets, New Orleans, LA 70122

Activity Progress Narrative:

Additional funds obligated due to a budget amendment.

Accomplishments Performance Measures

No Accomplishments Performance Measures found.

Beneficiaries Performance Measures

No Beneficiaries Performance Measures found.



Other Funding Sources Budgeted - Detail

No Other Match Funding Sources Found

Other Funding Sources

No Other Funding Sources Found Total Other Funding Sources



ILTR - 00152 **Oretha C. Haley Commercial Corridor Revitalization**

Activitiy Category:

Rehabilitation/reconstruction of a public improvement

Project Number:

0021

Projected Start Date: 10/05/2009

Benefit Type: Area ()

National Objective: Low/Mod

Activity Status: Under Way **Project Title:** Infrastructure - Long Term Community Recovery **Projected End Date:** 10/04/2012 **Completed Activity Actual End Date:**

Responsible Organization:

City of New Orleans - K/R

| Overall | Jul 1 thru Sep 30, 2011 | To Date |
|---|-------------------------|----------------|
| Total Projected Budget from All Sources | N/A | \$2,600,000.00 |
| Total Budget | \$0.00 | \$2,600,000.00 |
| Total Obligated | \$0.00 | \$2,000,000.00 |
| Total Funds Drawdown | \$217,762.96 | \$217,762.96 |
| Program Funds Drawdown | \$217,762.96 | \$217,762.96 |
| Program Income Drawdown | \$0.00 | \$0.00 |
| Program Income Received | \$0.00 | \$0.00 |
| Total Funds Expended | \$217,762.96 | \$217,762.96 |
| City of New Orleans - K/R | \$217,762.96 | \$217,762.96 |
| Match Contributed | \$0.00 | \$0.00 |

Activity Description:

Streetscape to benefit OCHaley area

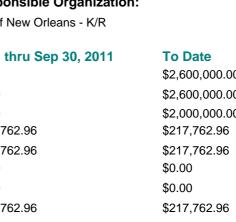
Location Description:

1349 Poydras Street New Orleans, LA 70112

Activity Progress Narrative:

Construction. Lauren Tichenor >Economic Development Analyst >(225) 219-9600

Accomplishments Performance Measures





No Beneficiaries Performance Measures found.

Activity Locations

No Activity Locations found.

Other Funding Sources Budgeted - Detail

No Other Match Funding Sources Found

Other Funding Sources No Other Funding Sources Found Total Other Funding Sources



ILTR - 00153 Town of Erath New Fire Station

| Activitiy Category: | Activity Status: | |
|--|---|--------------------------------|
| Rehabilitation/reconstruction of public facilities | Under Way | |
| Project Number: | Project Title: | |
| 0021 | Infrastructure - Long Term Community Recovery | |
| Projected Start Date: | Projected End Date: | |
| 05/04/2009 | 10/11/2012 | |
| Benefit Type: Area() | Completed Activity Actual End Date: | |
| National Objective: | Responsible Organization: | |
| Urgent Need | Vermilion Parish Police Jury | |
| Overall Total Projected Budget from All Sources | Jul 1 thru Sep 30, 2011 N/A | To Date \$909,868.00 |
| Total Budget | \$0.00 | \$909,868.00 |
| Total Obligated | \$0.00 | \$909,868.00 |
| Total Funds Drawdown | \$121,324.14 | \$670,592.34 |
| Program Funds Drawdown | \$121,324.14 | \$670,592.34 |
| Program Income Drawdown | \$0.00 | \$0.00 |
| Program Income Received | \$0.00 | \$0.00 |
| Total Funds Expended | \$121,324.14 | \$670,592.34 |
| Vermilion Parish Police Jury | \$121,324.14 | \$670,592.34 |
| Match Contributed | \$0.00 | \$0.00 |

Activity Description:

The project funded the construction of a new, elevated fire station in Erath in Vermilion Parish.

Location Description:

501 Veteran's Memorial Drive, Erath, LA

Activity Progress Narrative:

Admin, Design, and Construction. Keith Gautreau >Infrastructure Analyst >(225) 219-9600

Accomplishments Performance Measures



No Beneficiaries Performance Measures found.

Activity Locations

No Activity Locations found.

Other Funding Sources Budgeted - Detail

No Other Match Funding Sources Found

Other Funding Sources No Other Funding Sources Found Total Other Funding Sources



ILTR - 00158 Bridge Replacement Project

Activitiy Category:

Rehabilitation/reconstruction of a public improvement

Project Number:

0021

Projected Start Date: 08/20/2009

Benefit Type: Area ()

National Objective: Urgent Need

С

| ment | Under Way |
|------|---|
| | Project Title: |
| | Infrastructure - Long Term Community Recovery |
| | Projected End Date: |
| | 09/06/2013 |
| | Completed Activity Actual End Date: |
| | |

Activity Status:

Responsible Organization:

Iberia Parish

| Overall | Jul 1 thru Sep 30, 2011 | To Date |
|---|-------------------------|----------------|
| Total Projected Budget from All Sources | N/A | \$1,560,416.00 |
| Total Budget | \$0.00 | \$1,560,416.00 |
| Total Obligated | \$0.00 | \$1,560,416.00 |
| Total Funds Drawdown | \$181,015.25 | \$304,455.25 |
| Program Funds Drawdown | \$181,015.25 | \$304,455.25 |
| Program Income Drawdown | \$0.00 | \$0.00 |
| Program Income Received | \$0.00 | \$0.00 |
| Total Funds Expended | \$181,015.25 | \$304,455.25 |
| Iberia Parish | \$181,015.25 | \$304,455.25 |
| Match Contributed | \$0.00 | \$0.00 |

Activity Description:

The project funded the replacement of Hazard Road Bridge and Port Road Bridge in Iberia Parish.

Location Description:

300 Iberia St., Suite 400, Iberia, LA 70560

Activity Progress Narrative:

Design and Construction. Keith Gautreau >Infrastructure Analyst >(225) 219-9600

Accomplishments Performance Measures



No Beneficiaries Performance Measures found.

Activity Locations

No Activity Locations found.

Other Funding Sources Budgeted - Detail

No Other Match Funding Sources Found

Other Funding Sources No Other Funding Sources Found Total Other Funding Sources



ILTR - 00159 **Cameron Sheriff's Office & New Correctional Facili**

Infrastructure - Long Term Community Recovery

Completed Activity Actual End Date:

Activity Status:

Under Way

06/03/2018

Project Title:

Projected End Date:

Responsible Organization:

Cameron Parish Police Jury

Activitiy Category:

Construction of buildings for the general conduct of government

Project Number:

0021

Projected Start Date:

08/07/2009

Benefit Type: Area ()

National Objective: **Urgent Need**

| Overall | |
|----------------|-------------|
| Total Projecte | d Rudget fr |

| Overall | Jul 1 thru Sep 30, 2011 | To Date |
|---|-------------------------|-----------------|
| Total Projected Budget from All Sources | N/A | \$10,197,425.00 |
| Total Budget | \$0.00 | \$10,197,425.00 |
| Total Obligated | (\$846,575.00) | \$10,197,425.00 |
| Total Funds Drawdown | \$0.00 | \$452,058.03 |
| Program Funds Drawdown | \$0.00 | \$452,058.03 |
| Program Income Drawdown | \$0.00 | \$0.00 |
| Program Income Received | \$0.00 | \$0.00 |
| Total Funds Expended | \$0.00 | \$452,058.03 |
| Cameron Parish Police Jury | \$0.00 | \$452,058.03 |
| Match Contributed | \$0.00 | \$0.00 |

Activity Description:

The project funded the design and construction of a new office for the sheriff and a new correctional facility in Cameron Parish.

Location Description:

122A Recreation Lane, Cameron, LA 70631

Activity Progress Narrative:

Funds de-obligated due to a budget amendment.

Accomplishments Performance Measures

No Accomplishments Performance Measures found.

Beneficiaries Performance Measures

No Beneficiaries Performance Measures found.



Other Funding Sources Budgeted - Detail

No Other Match Funding Sources Found

Other Funding Sources

Private Funds

Total Other Funding Sources

Amount

\$3,556,000.00

\$0.00





ILTR - 00163 Algiers Regional Library Project

Activitiy Category: Rehabilitation/reconstruction of public facilities Project Number: 0021

Projected Start Date: 07/16/2009

Benefit Type: Area ()

National Objective: Slums and Blight

Overall

| Total Projected Budget from All Sources |
|---|
| Total Budget |
| Total Obligated |
| Total Funds Drawdown |
| Program Funds Drawdown |
| Program Income Drawdown |
| Program Income Received |
| Total Funds Expended |
| City of New Orleans - K/R |
| Match Contributed |

Activity Status:

Under Way Project Title: Infrastructure - Long Term Community Recovery Projected End Date: 07/15/2012 Completed Activity Actual End Date:

Responsible Organization:

City of New Orleans - K/R

| Jul 1 thru Sep 30, 2011 | To Date |
|-------------------------|----------------|
| N/A | \$4,704,740.00 |
| \$0.00 | \$4,704,740.00 |
| (\$814,519.86) | \$4,704,740.14 |
| \$211,950.93 | \$749,102.09 |
| \$211,950.93 | \$749,102.09 |
| \$0.00 | \$0.00 |
| \$0.00 | \$0.00 |
| \$211,950.93 | \$749,102.09 |
| \$211,950.93 | \$749,102.09 |
| \$0.00 | \$0.00 |
| | |

Activity Description:

Construction of a new library to benefit Algiers

Location Description:

3014 Holiday Drive, New Orleans, LA 70131

Activity Progress Narrative:

Funds de-obligated due to a budget amendment. Construction and Admin. Bethany Fields >Compliance Specialist >(225) 219-9600

Accomplishments Performance Measures



No Beneficiaries Performance Measures found.

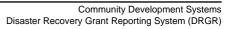
Activity Locations

No Activity Locations found.

Other Funding Sources Budgeted - Detail

No Other Match Funding Sources Found

| Other Funding Sources | Amount |
|-----------------------------|----------------|
| FEMA Public Assistance | \$985,376.00 |
| Private Funds | \$3,149,726.00 |
| Total Other Funding Sources | \$0.00 |





ILTR - 00164 Robert E. Smith Library Project

| Activitiy Category: | Activity Status: | |
|--|---|----------------|
| Rehabilitation/reconstruction of public facilities | Under Way | |
| Project Number: | Project Title: | |
| 0021 | Infrastructure - Long Term Community Recovery | |
| Projected Start Date: | Projected End Date: | |
| 07/16/2009 | 07/15/2012 | |
| Benefit Type: Area() | Completed Activity Actual End Date: | |
| National Objective: | Responsible Organization: | |
| Slums and Blight | City of New Orleans - K/R | |
| Overall | Jul 1 thru Sep 30, 2011 | To Date |
| Total Projected Budget from All Sources | N/A | \$2,213,850.00 |
| Total Budget | \$0.00 | \$2,213,850.00 |
| Total Obligated | \$670,553.49 | \$2,213,850.49 |
| Total Funds Drawdown | \$588,417.65 | \$1,042,292.98 |
| Program Funds Drawdown | \$588,417.65 | \$1,042,292.98 |
| Program Income Drawdown | \$0.00 | \$0.00 |
| Program Income Received | \$0.00 | \$0.00 |
| Total Funds Expended | \$588,417.65 | \$1,042,292.98 |
| City of New Orleans - K/R | \$588,417.65 | \$1,042,292.98 |
| Match Contributed | \$0.00 | \$0.00 |

Activity Description:

Construction of a new library to benefit Lakeview neighborhood

Location Description:

6301 Canal Blvd. New Orleans, LA 70124

Activity Progress Narrative:

Additional funds obligated due to a budget amendment. Construction and Admin. Bethany Fields >Compliance Specialist >(225) 219-9600

Accomplishments Performance Measures





No Beneficiaries Performance Measures found.

Activity Locations

No Activity Locations found.

Other Funding Sources Budgeted - Detail

No Other Match Funding Sources Found

| Other Funding Sources | Amount |
|-----------------------------|----------------|
| FEMA Public Assistance | \$1,824,409.00 |
| Private Funds | \$714,217.00 |
| Total Other Funding Sources | \$0.00 |



| Activitiy Category: | Activity Status: | |
|---|---|-----------------|
| Planning | Under Way | |
| Project Number: | Project Title: | |
| 0021 | Infrastructure - Long Term Community Recovery | |
| Projected Start Date: | Projected End Date: | |
| 05/15/2009 | 12/31/2016 | |
| Benefit Type: | Completed Activity Actual End Date: | |
| Area () | | |
| National Objective: | Responsible Organization: | |
| Urgent Need | City of New Orleans - K/R | |
| Overall | Jul 1 thru Sep 30, 2011 | To Date |
| Total Projected Budget from All Sources | N/A | \$30,467,012.85 |
| Total Budget | \$0.00 | \$30,467,012.85 |
| Total Obligated | (\$270,000.00) | \$445,596.50 |
| Total Funds Drawdown | \$0.00 | \$0.00 |
| Program Funds Drawdown | \$0.00 | \$0.00 |
| Program Income Drawdown | \$0.00 | \$0.00 |
| Program Income Received | \$0.00 | \$0.00 |
| Total Funds Expended | \$0.00 | \$0.00 |
| City of New Orleans - K/R | \$0.00 | \$0.00 |
| Match Contributed | \$0.00 | \$0.00 |

Activity Description:

This activity is Phase II (Methodist Hospital Campus Master Planning and Programming, Feasibility Assessment, Staffing, and Professional Services) and Phase IV (Design and construction of a Primary Care and Inpatient Facility on the Methodist Hospital Campus) of the Methodist Hospital project.

Location Description:

5620 Read Boulevard New Orleans, La.

Activity Progress Narrative:

Funds de-obligated as additional budget amendments are approved for Orleans Parish's Local Government projects.

Accomplishments Performance Measures

No Accomplishments Performance Measures found.

Beneficiaries Performance Measures

No Beneficiaries Performance Measures found.



No Activity Locations found.

Other Funding Sources Budgeted - Detail

No Other Match Funding Sources Found

| Other Funding Sources | Amount |
|-----------------------------|-------------|
| Private Funds | \$50,000.00 |
| Total Other Funding Sources | \$0.00 |



ILTR - 00174 Strategic Demolition for Economic Recovery

| Activitiy Category: | Activity Status: | |
|---|---|----------------|
| Clearance and Demolition | Under Way | |
| Project Number: | Project Title: | |
| 0021 | Infrastructure - Long Term Community Recovery | |
| Projected Start Date: | Projected End Date: | |
| 08/24/2009 | 08/23/2012 | |
| Benefit Type: Area () | Completed Activity Actual End Date: | |
| National Objective: | Responsible Organization: | |
| Low/Mod | City of New Orleans - K/R | |
| Overall | Jul 1 thru Sep 30, 2011 | To Date |
| Total Projected Budget from All Sources | N/A | \$9,125,000.00 |
| Total Budget | \$0.00 | \$9,125,000.00 |
| Total Obligated | \$0.00 | \$9,125,000.00 |
| Total Funds Drawdown | \$62,756.30 | \$1,143,017.31 |
| Program Funds Drawdown | \$62,756.30 | \$1,143,017.31 |
| Program Income Drawdown | \$0.00 | \$0.00 |
| Program Income Received | \$0.00 | \$0.00 |
| Total Funds Expended | \$62,756.30 | \$1,143,017.31 |
| City of New Orleans - K/R | \$62,756.30 | \$1,143,017.31 |
| Match Contributed | \$0.00 | \$0.00 |

Activity Description:

Demolish vacant commercial property for blight removal.

Location Description:

1300 Perdido Street New Orleans, LA 70112

Activity Progress Narrative:

Admin. Desirae Williams >Infrastructure Analyst >(225) 219-9600

Accomplishments Performance Measures





No Beneficiaries Performance Measures found.

Activity Locations

No Activity Locations found.

Other Funding Sources Budgeted - Detail

No Other Match Funding Sources Found

Other Funding Sources No Other Funding Sources Found Total Other Funding Sources





ILTR - 00175 Planning - Livingston Parish

| Activitiy Category: | Activity Status | |
|---|---|--------------|
| | Activity Status: | |
| Planning | Planned | |
| Project Number: | Project Title: | |
| 0021 | Infrastructure - Long Term Community Recovery | |
| Projected Start Date: | Projected End Date: | |
| 10/23/2009 | 04/12/2012 | |
| Benefit Type: Area () | Completed Activity Actual End Date: | |
| National Objective: | Responsible Organization: | |
| N/A | Livingston Parish | |
| Overall | Jul 1 thru Sep 30, 2011 | To Date |
| Total Projected Budget from All Sources | N/A | \$491,376.00 |
| Total Budget | \$0.00 | \$491,376.00 |
| Total Obligated | \$0.00 | \$491,376.00 |
| Total Funds Drawdown | \$5,425.00 | \$5,425.00 |
| Program Funds Drawdown | \$5,425.00 | \$5,425.00 |
| Program Income Drawdown | \$0.00 | \$0.00 |
| Program Income Received | \$0.00 | \$0.00 |
| Total Funds Expended | \$5,425.00 | \$5,425.00 |
| Livingston Parish | \$5,425.00 | \$5,425.00 |
| Match Contributed | \$0.00 | \$0.00 |

Activity Description:

Planning

Location Description:

P.O. Box 427 Livingston, LA 70754

Activity Progress Narrative:

Planning. Alberta Pate >Infrastructure Analyst >(225) 219-9600

Accomplishments Performance Measures



No Beneficiaries Performance Measures found.

Activity Locations

No Activity Locations found.

Other Funding Sources Budgeted - Detail

No Other Match Funding Sources Found

Other Funding Sources No Other Funding Sources Found Total Other Funding Sources





ILTR - 00178 East Houma Surge Protection Levee & Hurricane Evac

| Activitiy Category: | Activity Status: | |
|---|---|----------------|
| Dike/dam/stream-river bank repairs | Under Way | |
| Project Number: | - | |
| - | Project Title: | |
| 0021 | Infrastructure - Long Term Community Recovery | |
| Projected Start Date: | Projected End Date: | |
| 04/30/2010 | 10/15/2012 | |
| Benefit Type: Area() | Completed Activity Actual End Date: | |
| National Objective: | Responsible Organization: | |
| Low/Mod | Terrebonne Parish | |
| Overall | Jul 1 thru Sep 30, 2011 | To Date |
| Total Projected Budget from All Sources | N/A | \$3,580,024.00 |
| Total Budget | \$0.00 | \$3,580,024.00 |
| Total Obligated | \$0.00 | \$3,580,024.00 |
| Total Funds Drawdown | \$460,497.74 | \$460,497.74 |
| Program Funds Drawdown | \$460,497.74 | \$460,497.74 |
| Program Income Drawdown | \$0.00 | \$0.00 |
| Program Income Received | \$0.00 | \$0.00 |
| Total Funds Expended | \$460,497.74 | \$460,497.74 |
| Terrebonne Parish | \$460,497.74 | \$460,497.74 |
| Match Contributed | \$0.00 | \$0.00 |

Activity Description:

Construct surge levee to create elevated embankment to provide surge protection upstream & improve drainage.

Location Description:

Government Tower Building Houma, LA 70361

Activity Progress Narrative:

Construction. Alberta Pate >Infrastructure Analyst >(225) 219-9600

Accomplishments Performance Measures



No Beneficiaries Performance Measures found.

Activity Locations

No Activity Locations found.

Other Funding Sources Budgeted - Detail

No Other Match Funding Sources Found

| Other Funding Sources | Amount |
|-----------------------------|----------------|
| Private Funds | \$1,573,502.00 |
| Total Other Funding Sources | \$0.00 |



ILTR - 00179 **Drainage Rehabilitation - Channel Restoration**

Infrastructure - Long Term Community Recovery

Completed Activity Actual End Date:

Responsible Organization:

Activity Status:

Project Title:

10/06/2012

Projected End Date:

Allen Parish Police Jury

Planned

Activitiy Category:

Rehabilitation/reconstruction of a public improvement

Project Number:

0021

Projected Start Date: 04/06/2010

Benefit Type:

Area ()

National Objective: **Urgent Need**

....

| Overall | Jul 1 thru Sep 30, 2011 | To Date |
|---|-------------------------|--------------|
| Total Projected Budget from All Sources | N/A | \$421,179.00 |
| Total Budget | \$0.00 | \$421,179.00 |
| Total Obligated | \$0.00 | \$421,179.00 |
| Total Funds Drawdown | \$30,566.40 | \$30,566.40 |
| Program Funds Drawdown | \$30,566.40 | \$30,566.40 |
| Program Income Drawdown | \$0.00 | \$0.00 |
| Program Income Received | \$0.00 | \$0.00 |
| Total Funds Expended | \$0.00 | \$0.00 |
| Match Contributed | \$0.00 | \$0.00 |

Activity Description:

Restore 15 - 20 miles of drainage channels to allow agricultural land to be used for intended purpose

Location Description:

Allen Parish

Activity Progress Narrative:

Accomplishments Performance Measures

No Accomplishments Performance Measures found.

Beneficiaries Performance Measures

No Beneficiaries Performance Measures found.



Other Funding Sources Budgeted - Detail

No Other Match Funding Sources Found

Other Funding Sources

No Other Funding Sources Found Total Other Funding Sources



ILTR - 00188 Pontchartrain Park Recreation Improvements

| Activitiy Category: | Activity Status: | |
|--|---|--------------|
| Rehabilitation/reconstruction of public facilities | Under Way | |
| Project Number: | Project Title: | |
| 0021 | Infrastructure - Long Term Community Recovery | |
| Projected Start Date: | Projected End Date: | |
| 07/13/2009 | 07/12/2012 | |
| Benefit Type: Area() | Completed Activity Actual End Date: | |
| National Objective: | Responsible Organization: | |
| Low/Mod | City of New Orleans - K/R | |
| Overall | Jul 1 thru Sep 30, 2011 | To Date |
| Total Projected Budget from All Sources | N/A | \$500,000.00 |
| Total Budget | \$0.00 | \$500,000.00 |
| Total Obligated | \$0.00 | \$500,000.00 |
| Total Funds Drawdown | \$6,337.48 | \$12,674.96 |
| Program Funds Drawdown | \$6,337.48 | \$12,674.96 |
| Program Income Drawdown | \$0.00 | \$0.00 |
| Program Income Received | \$0.00 | \$0.00 |
| Total Funds Expended | \$6,337.48 | \$12,674.96 |
| City of New Orleans - K/R | \$6,337.48 | \$12,674.96 |
| Match Contributed | \$0.00 | \$0.00 |

Activity Description:

Park improvements including walkways to benefit neighborhood

Location Description:

6520 Congress Drive New Orleans, La.70126

Activity Progress Narrative:

Not complete (Prelim. Design work). Bethany Fields >Compliance Specialist >(225) 219-9600

Accomplishments Performance Measures





No Beneficiaries Performance Measures found.

Activity Locations

No Activity Locations found.

Other Funding Sources Budgeted - Detail

No Other Match Funding Sources Found

Other Funding Sources No Other Funding Sources Found Total Other Funding Sources



ILTR - 00190 DBE Support Services Project

| Activitiv Catagory: | Activity Status | |
|---|---|--------------|
| Activitiy Category: | Activity Status: | |
| Public services | Under Way | |
| Project Number: | Project Title: | |
| 0021 | Infrastructure - Long Term Community Recovery | |
| Projected Start Date: | Projected End Date: | |
| 07/30/2009 | 07/29/2012 | |
| Benefit Type: Area() | Completed Activity Actual End Date: | |
| National Objective: | Responsible Organization: | |
| Slums and Blight | City of New Orleans - K/R | |
| Overall | Jul 1 thru Sep 30, 2011 | To Date |
| Total Projected Budget from All Sources | N/A | \$104,000.00 |
| Total Budget | \$0.00 | \$104,000.00 |
| Total Obligated | (\$896,000.00) | \$104,000.00 |
| Total Funds Drawdown | \$0.00 | \$24,907.55 |
| Program Funds Drawdown | \$0.00 | \$24,907.55 |
| Program Income Drawdown | \$0.00 | \$0.00 |
| Program Income Received | \$0.00 | \$0.00 |
| Total Funds Expended | \$0.00 | \$24,907.55 |
| City of New Orleans - K/R | \$0.00 | \$24,907.55 |
| Match Contributed | \$0.00 | \$0.00 |

Activity Description:

Assistance to small businesses by funding the Program Assistant/Staff Augmentation services currently under contract.

Location Description:

1300 Perdido Street New Orleans, LA 70112

Activity Progress Narrative:

Funds de-obligated due to a budget amendment.

Accomplishments Performance Measures

No Accomplishments Performance Measures found.

Beneficiaries Performance Measures

No Beneficiaries Performance Measures found.



Other Funding Sources Budgeted - Detail

No Other Match Funding Sources Found

Other Funding Sources

No Other Funding Sources Found Total Other Funding Sources



| Activitiy Category: | Activity Status: | |
|--|---|--|
| Acquisition - general | Under Way | |
| Project Number: | Project Title: | |
| 0021 | Infrastructure - Long Term Community Recovery | |
| Projected Start Date: | Projected End Date: | |
| 08/04/2009 | 08/03/2012 | |
| Benefit Type: | Completed Activity Actual End Date: | |
| Area () | | |
| National Objective: | Responsible Organization: | |
| Low/Mod | City of New Orleans - K/R | |
| | | |
| Overall | Jul 1 thru Sep 30, 2011 | To Date |
| Overall Total Projected Budget from All Sources | Jul 1 thru Sep 30, 2011 N/A | To Date \$4,000,000.00 |
| | · · · · · · · · · · · · · · · · · · · | |
| Total Projected Budget from All Sources | N/A | \$4,000,000.00 |
| Total Projected Budget from All Sources Total Budget | N/A \$0.00 | \$4,000,000.00 \$4,000,000.00 |
| Total Projected Budget from All Sources Total Budget Total Obligated | N/A \$0.00 \$0.00 | \$4,000,000.00 \$4,000,000.00 \$4,000,000.00 |
| Total Projected Budget from All Sources Total Budget Total Obligated Total Funds Drawdown | N/A \$0.00 \$0.00 \$27,720.00 | \$4,000,000.00 \$4,000,000.00 \$4,000,000.00 \$3,889,368.32 |
| Total Projected Budget from All Sources Total Budget Total Obligated Total Funds Drawdown Program Funds Drawdown | N/A \$0.00 \$0.00 \$27,720.00 \$27,720.00 | \$4,000,000.00 \$4,000,000.00 \$4,000,000.00 \$3,889,368.32 \$3,889,368.32 |
| Total Projected Budget from All Sources Total Budget Total Obligated Total Funds Drawdown Program Funds Drawdown Program Income Drawdown | N/A \$0.00 \$27,720.00 \$27,720.00 \$0.00 | \$4,000,000.00 \$4,000,000.00 \$3,889,368.32 \$3,889,368.32 \$0.00 |
| Total Projected Budget from All Sources Total Budget Total Obligated Total Funds Drawdown Program Funds Drawdown Program Income Drawdown Program Income Received | N/A \$0.00 \$0.00 \$27,720.00 \$27,720.00 \$0.00 \$0.00 | \$4,000,000.00 \$4,000,000.00 \$4,000,000.00 \$3,889,368.32 \$3,889,368.32 \$0.00 \$0.00 |

Activity Description:

The project acquires 16.5 acres of land that was previously sold by the City and the Alabama Great Southern Railroad Company. This land will enhance the function of the Lafitte Greenway project, a propopsed 3.1 mile bicycle/pedestrian trail and greenway/cultural corridor that connects Armstrong Park with City Park via Bayou St. John and the Marconi Boulevard bike route. Preexisting utilities will be removed and site clearance will be performed.

Location Description:

bounded by St. Louis, N. Dorgenois, Lafitte Street, N. Galvez and N. Claiborne Avenue, New Orleans, LA 70119

Activity Progress Narrative:

Acquisition. Desirae Williams >Infrastructure Analyst >(225) 219-9600

Accomplishments Performance Measures

No Beneficiaries Performance Measures found.

Activity Locations

No Activity Locations found.

Other Funding Sources Budgeted - Detail

No Other Match Funding Sources Found

Other Funding Sources No Other Funding Sources Found Total Other Funding Sources





ILTR - 00211 **Cameron Loop Dredging Project**

Activity Status:

Activitiy Category:

Rehabilitation/reconstruction of a publ

Project Number:

0021

Projected Start Date: 12/16/2009

Benefit Type: Area ()

National Objective: **Urgent Need**

| lic improvement | Under Way |
|-----------------|---|
| | Project Title: |
| | Infrastructure - Long Term Community Recovery |
| | Projected End Date: |
| | 06/03/2018 |
| | Completed Activity Actual End Date: |

Responsible Organization:

Cameron Parish Police Jury

| Overall | Jul 1 thru Sep 30, 2011 | To Date |
|---|-------------------------|----------------|
| Total Projected Budget from All Sources | N/A | \$9,533,672.80 |
| Total Budget | \$0.00 | \$9,533,672.80 |
| Total Obligated | \$1,400,728.80 | \$9,533,672.80 |
| Total Funds Drawdown | \$1,894,069.28 | \$8,019,741.30 |
| Program Funds Drawdown | \$1,894,069.28 | \$8,019,741.30 |
| Program Income Drawdown | \$0.00 | \$0.00 |
| Program Income Received | \$0.00 | \$0.00 |
| Total Funds Expended | \$1,894,069.28 | \$8,019,741.30 |
| Cameron Parish Police Jury | \$1,894,069.28 | \$8,019,741.30 |
| Match Contributed | \$0.00 | \$0.00 |

Activity Description:

Clear sediment from commercial waterways

Location Description:

Monkey Island Loop (south of Hwy. 82 in Cameron, LA adjacent to the Calcasieu Ship Channel) 70631

Activity Progress Narrative:

Funds obligated due to a budget amendment. Admin, Design, and Construction. Keith Gautreau >Infrastructure Analyst >(225) 219-9600

Accomplishments Performance Measures



No Beneficiaries Performance Measures found.

Activity Locations

No Activity Locations found.

Other Funding Sources Budgeted - Detail

No Other Match Funding Sources Found

| Other Funding Sources | Amount |
|-----------------------------|----------------|
| Private Funds | \$9,356,026.00 |
| Total Other Funding Sources | \$0.00 |



ILTR - 00212 Abita River Sub Basin Detention Pond

| Activitiy Category: | Activity Status: | |
|---|---|----------------|
| Rehabilitation/reconstruction of a public improvement | Planned | |
| Project Number: | Project Title: | |
| 0021 | Infrastructure - Long Term Community Recovery | |
| Projected Start Date: | Projected End Date: | |
| 12/22/2009 | 09/01/2012 | |
| Benefit Type: Area () | Completed Activity Actual End Date: | |
| National Objective: | Responsible Organization: | |
| Slums and Blight | St. Tammany Parish | |
| Overall | Jul 1 thru Sep 30, 2011 | To Date |
| Total Projected Budget from All Sources | N/A | \$1,615,217.00 |
| Total Budget | \$0.00 | \$1,615,217.00 |
| Total Obligated | \$0.00 | \$1,615,217.00 |
| Total Funds Drawdown | \$529,682.10 | \$529,682.10 |
| Program Funds Drawdown | \$529,682.10 | \$529,682.10 |
| Program Income Drawdown | \$0.00 | \$0.00 |
| Program Income Received | \$0.00 | \$0.00 |
| Total Funds Expended | \$529,682.10 | \$529,682.10 |
| St. Tammany Parish | \$529,682.10 | \$529,682.10 |

Match Contributed

Activity Description:

Construction of detention pond to reduce flooding potential and protect up to 300 homes from the current computer models of a 100-year flood event.

\$0.00

Location Description:

Harrison Avenue/Singing River Subdivision (Marigold Street) Abita Springs, LA 70420

Activity Progress Narrative:

Acquisition. Previous guarter budget was revised with an increase. This guarter three parcels were acquired for drainage project. Funds requested for Bordes, Douglas/Joffrion and Guerra ownership groups. R.M. Jackson >Compliance Analyst >(225) 219-9600

Accomplishments Performance Measures

No Accomplishments Performance Measures found.

To Date \$1,615,217.00 \$1,615,217.00 \$1,615,217.00

\$0.00



No Beneficiaries Performance Measures found.

Activity Locations

No Activity Locations found.

Other Funding Sources Budgeted - Detail

No Other Match Funding Sources Found

| Other Funding Sources | Amount |
|-----------------------------|--------------|
| Private Funds | \$703,000.00 |
| Total Other Funding Sources | \$0.00 |

Community Development Systems Disaster Recovery Grant Reporting System (DRGR)



ILTR - 00213 Bayou Chinchuba Detention Pond

| Activitiy Category: | Activity Status: | |
|---|---|----------------|
| Rehabilitation/reconstruction of a public improvement | Under Way | |
| Project Number: | Project Title: | |
| 0021 | Infrastructure - Long Term Community Recovery | |
| Projected Start Date: | Projected End Date: | |
| 12/22/2009 | 02/03/2013 | |
| Benefit Type: Area() | Completed Activity Actual End Date: | |
| National Objective: | Responsible Organization: | |
| Slums and Blight | St. Tammany Parish | |
| Overall | Jul 1 thru Sep 30, 2011 | To Date |
| Total Projected Budget from All Sources | N/A | \$3,903,893.00 |
| Total Budget | \$0.00 | \$3,903,893.00 |
| Total Obligated | \$1.00 | \$3,903,893.00 |
| Total Funds Drawdown | \$39,564.00 | \$1,044,034.20 |
| Program Funds Drawdown | \$39,564.00 | \$1,044,034.20 |
| Program Income Drawdown | \$0.00 | \$0.00 |
| Program Income Received | \$0.00 | \$0.00 |
| Total Funds Expended | \$39,564.00 | \$1,044,034.20 |
| St. Tammany Parish | \$39,564.00 | \$1,044,034.20 |
| Match Contributed | \$0.00 | \$0.00 |
| | | |

Activity Description:

Construction of detention pond to delay/detain storm flow, usually in headwaters, to be most effective and allow downstream flows to decrease (run off) to lower levels, and thus decrease the potential of flooding.

Location Description:

land east of Hwy 59 where it crosses Bayou Chinchuba, Mandeville, LA 70471/70448

Activity Progress Narrative:

Funds obligated to more accurately portray budget. Acquisition. During this quarter 3 properties were purchased for the project. Funds requested for Dourant, mossy Hill, and Zuppardo. Documents submitted were on CD for OCD. R.M. Jackson >Compliance Analyst >(225) 219-9600

Accomplishments Performance Measures

No Beneficiaries Performance Measures found.

Activity Locations

No Activity Locations found.

Other Funding Sources Budgeted - Detail

No Other Match Funding Sources Found

| Other Funding Sources | Amount |
|-----------------------------|--------------|
| Private Funds | \$402,644.00 |
| Total Other Funding Sources | \$0.00 |



ILTR - 00214 Cypress Bayou Intermediate Detention Pond

Activitiy Category:

Rehabilitation/reconstruction of a public improvement

Project Number:

0021

Projected Start Date:

12/22/2009

Benefit Type: Area ()

National Objective: Slums and Blight

| Activity Status: | | |
|---|--|--|
| Planned | | |
| Project Title: | | |
| Infrastructure - Long Term Community Recovery | | |
| Projected End Date: | | |
| 03/30/2014 | | |
| Completed Activity Actual End Date: | | |
| | | |

Responsible Organization:

St. Tammany Parish

| Overall | Jul 1 thru Sep 30, 2011 | To Date |
|---|-------------------------|----------------|
| Total Projected Budget from All Sources | N/A | \$6,540,797.00 |
| Total Budget | \$0.00 | \$6,540,797.00 |
| Total Obligated | (\$1,983,531.00) | \$6,540,797.00 |
| Total Funds Drawdown | \$2,242,700.20 | \$2,242,700.20 |
| Program Funds Drawdown | \$2,242,700.20 | \$2,242,700.20 |
| Program Income Drawdown | \$0.00 | \$0.00 |
| Program Income Received | \$0.00 | \$0.00 |
| Total Funds Expended | \$2,242,700.20 | \$2,242,700.20 |
| St. Tammany Parish | \$2,242,700.20 | \$2,242,700.20 |
| Match Contributed | \$0.00 | \$0.00 |

Activity Description:

Construction of detention pond to delay/detain storm flow, usually in headwaters, to be most effective and allow downstream flows to decrease (run off) to lower levels, and thus decrease the potential of flooding.

Location Description:

Cypress Bayou near I-12 and Brittney Drive, Lacombe, LA 70445

Activity Progress Narrative:

Funds de-obligated due to a budget amendment. Acquisition. Purchased 2 properties for drainage projects. Funds requested for 3-D Contractors and Talisheek. Required documetns submitted on CD to OCD. Due to economy the actual costs were lower tham estimated costs resulting in a decrease of \$1,912,477 in Disaster-CDBG funds. R.M. Jackson >Compliance Analyst >(225) 219-9600

Accomplishments Performance Measures

No Beneficiaries Performance Measures found.

Activity Locations

No Activity Locations found.

Other Funding Sources Budgeted - Detail

No Other Match Funding Sources Found

| Other Funding Sources | Amount |
|-----------------------------|--------------|
| Private Funds | \$649,767.00 |
| Total Other Funding Sources | \$0.00 |

Community Development Systems Disaster Recovery Grant Reporting System (DRGR)



ILTR - 00215 French Branch Channel Improvements

Activity Status:

Planned

Activitiy Category:

Rehabilitation/reconstruction of a public improvement

Project Number:

0021

Projected Start Date:

12/22/2009

Benefit Type: Area ()

National Objective: Slums and Blight

| Pro | oject Title: |
|------|---|
| Infr | astructure - Long Term Community Recovery |
| Pro | pjected End Date: |
| 06/ | 11/2018 |
| Co | mpleted Activity Actual End Date: |
| Re | sponsible Organization: |

St. Tammany Parish

| Overall | Jul 1 thru Sep 30, 2011 | To Date |
|---|-------------------------|--------------|
| Total Projected Budget from All Sources | N/A | \$893,085.00 |
| Total Budget | \$0.00 | \$893,085.00 |
| Total Obligated | (\$291,351.00) | \$893,085.00 |
| Total Funds Drawdown | \$0.00 | \$0.00 |
| Program Funds Drawdown | \$0.00 | \$0.00 |
| Program Income Drawdown | \$0.00 | \$0.00 |
| Program Income Received | \$0.00 | \$0.00 |
| Total Funds Expended | \$0.00 | \$0.00 |
| St. Tammany Parish | \$0.00 | \$0.00 |
| Match Contributed | \$0.00 | \$0.00 |

Activity Description:

Expansion of detention pond

Location Description:

near Rosemeadow Drive in Meadowlake Subdivision, Slidell, LA 70460

Activity Progress Narrative:

Funds de-obligated due to a budget amendment.

Accomplishments Performance Measures

No Accomplishments Performance Measures found.

Beneficiaries Performance Measures

No Beneficiaries Performance Measures found.



Other Funding Sources Budgeted - Detail

No Other Match Funding Sources Found

| Other Funding Sources | Amount |
|-----------------------------|----------------|
| Private Funds | \$1,160,164.00 |
| Total Other Funding Sources | \$0.00 |



ILTR - 00217 LaBarre Street Detention Pond and Drainage Improve

| Activitiy Category: | Activity Status: | |
|---|-------------------------------------|----------------|
| Rehabilitation/reconstruction of a public improvement | Under Way | |
| Project Number: | Project Title: | |
| 0021 | Infrastructure - Long Term Comm | unity Recovery |
| Projected Start Date: | Projected End Date: | |
| 12/22/2009 | 06/11/2018 | |
| Benefit Type: | Completed Activity Actual End Date: | |
| Area () | | |
| National Objective: | Responsible Organization: | |
| Slums and Blight | St. Tammany Parish | |
| Overall | Jul 1 thru Sep 30, 2011 | To Date |
| Total Projected Budget from All Sources | N/A | \$6,074,160.00 |
| Total Budget | \$0.00 | \$6,074,160.00 |
| Total Obligated | \$2,176,693.00 | \$6,074,160.00 |
| Total Funds Drawdown | \$291,400.20 | \$588,042.17 |
| Program Funds Drawdown | \$291,400.20 | \$588,042.17 |
| Program Income Drawdown | \$0.00 | \$0.00 |
| Program Income Received | \$0.00 | \$0.00 |
| Total Funds Expended | \$291,400.20 | \$588,042.17 |
| St. Tammany Parish | \$291,400.20 | \$588,042.17 |
| Match Contributed | \$0.00 | \$0.00 |

Activity Description:

Drainage pond construction.

Location Description:

This project covers the area along LaBarre Street and the adjoining streets comprising the drainage area in the unincorporated area just north of the city limits of Mandeville, LA

Activity Progress Narrative:

Additional funds obligated due to a budget amendment.

Acquisition. Purchased another piece of property for drainage project. Submitted required documents on CD to OCD. Because St. Tammany had another project on-going in the area, a Memorandum of Agrement/Understanding was negotiated for the two engineering firms and signed stating how coordination would occur. Same trench would remain open to allow placement of equipment for drainage project. Action resulted in increase of D-CDBG funds being transferred and used from other parish drainage projects.

R.M. Jackson >Compliance Analyst >(225) 219-9600



Accomplishments Performance Measures

No Accomplishments Performance Measures found.

Beneficiaries Performance Measures

No Beneficiaries Performance Measures found.

Activity Locations

No Activity Locations found.

Other Funding Sources Budgeted - Detail

No Other Match Funding Sources Found

| Other Funding Sources | Amount |
|-----------------------------|--------------|
| Private Funds | \$657,103.00 |
| Total Other Funding Sources | \$0.00 |



ILTR - 00220 Michoud Front Door Drainage Improvements Project N

Activitiy Category: Activity Status: Econ. development or recovery activity that creates/retains jobs Planned **Project Number: Project Title:** 0021 Infrastructure - Long Term Community Recovery **Projected Start Date: Projected End Date:** 01/12/2011 01/12/2014 **Benefit Type: Completed Activity Actual End Date:** Area () National Objective: **Responsible Organization:** Urgent Need City of New Orleans - K/R Jul 1 thru Sep 30, 2011 **Overall Total Projected Budget from All Sources** N/A **Total Budget** \$0.00 **Total Obligated** \$500.00 **Total Funds Drawdown** \$0.00 **Program Funds Drawdown** \$0.00 \$0.00 **Program Income Drawdown Program Income Received** \$0.00

Total Funds Expended \$0.00 City of New Orleans - K/R \$0.00 **Match Contributed** \$0.00

Activity Description:

Infrastructure Improvements to NASA-Michoud Assembly Facility

Location Description:

13801 Old Gentilly Road, New Orleans, LA 70127

Activity Progress Narrative:

Additional funds obligated due to a budget amendment.

Accomplishments Performance Measures

No Accomplishments Performance Measures found.

Beneficiaries Performance Measures

No Beneficiaries Performance Measures found.

To Date

\$353,763.00

\$353,763.00

\$353,763.00 \$0.00

\$0.00

\$0.00

\$0.00

\$0.00

\$0.00

\$0.00



No Activity Locations found.

Other Funding Sources Budgeted - Detail

No Other Match Funding Sources Found

| Other Funding Sources | Amount |
|-----------------------------------|--------------|
| Community Development Block Grant | \$752,506.00 |
| Total Other Funding Sources | \$0.00 |



ILTR - 00223 Consolidated Parish Government Complex

Infrastructure - Long Term Community Recovery

Completed Activity Actual End Date:

Activity Status:

Under Way

01/27/2012

Project Title:

Projected End Date:

Plaquemines Parish

Responsible Organization:

Activitiy Category:

Construction of buildings for the general conduct of government

Project Number:

0021

Projected Start Date: 07/27/2010

Benefit Type: Area ()

National Objective: Urgent Need

| Overall Total Projected Budget from All Sources | Jul 1 thru Sep 30, 2011 N/A | To Date \$4,500,000.00 |
|---|---------------------------------------|----------------------------------|
| Total Budget | \$0.00 | \$4,500,000.00 |
| Total Obligated | \$500,000.00 | \$4,500,000.00 |
| Total Funds Drawdown | \$0.00 | \$15,000.00 |
| Program Funds Drawdown | \$0.00 | \$15,000.00 |
| Program Income Drawdown | \$0.00 | \$0.00 |
| Program Income Received | \$0.00 | \$0.00 |
| Total Funds Expended | \$0.00 | \$15,000.00 |
| Plaquemines Parish | \$0.00 | \$15,000.00 |
| Match Contributed | \$0.00 | \$0.00 |

Activity Description:

Construction of an administrative office to house Plaquemines Parish Government operations.

Location Description:

479 F. Edward Hebert Blvd., Belle Chasse, LA 70037

Activity Progress Narrative:

Additional funds obligated due to a budget amendment.

Accomplishments Performance Measures

No Accomplishments Performance Measures found.

Beneficiaries Performance Measures

No Beneficiaries Performance Measures found.



Other Funding Sources Budgeted - Detail

No Other Match Funding Sources Found

Other Funding Sources

No Other Funding Sources Found Total Other Funding Sources



Activity Status:

Activitiy Category:

Construction of buildings for the general conduct of government

Project Number:

0021

Projected Start Date: 11/19/2009

Benefit Type:

Area ()

National Objective: Urgent Need

Planned **Project Title:** Infrastructure - Long Term Community Recovery **Projected End Date:** 11/14/2012 **Completed Activity Actual End Date:**

Responsible Organization:

Acadia Parish Police Jury

| Overall | Jul 1 thru Sep 30, 2011 | To Date |
|---|-------------------------|--------------|
| Total Projected Budget from All Sources | N/A | \$631,769.00 |
| Total Budget | \$0.00 | \$631,769.00 |
| Total Obligated | \$0.00 | \$631,769.00 |
| Total Funds Drawdown | \$37,800.00 | \$88,490.70 |
| Program Funds Drawdown | \$37,800.00 | \$88,490.70 |
| Program Income Drawdown | \$0.00 | \$0.00 |
| Program Income Received | \$0.00 | \$0.00 |
| Total Funds Expended | \$37,800.00 | \$88,490.70 |
| Acadia Parish Police Jury | \$37,800.00 | \$88,490.70 |
| Match Contributed | \$0.00 | \$0.00 |

Activity Description:

Construction of building for government use

Location Description:

Crowley, LA

Activity Progress Narrative:

Construction. Alberta Pate >Infrastructure Analyst >(225) 219-9600

Accomplishments Performance Measures



No Beneficiaries Performance Measures found.

Activity Locations

No Activity Locations found.

Other Funding Sources Budgeted - Detail

No Other Match Funding Sources Found

Other Funding Sources No Other Funding Sources Found Total Other Funding Sources



ILTR - 00233 Add'I Gas&Water Systms Cut Off Valves Installation

Projected End Date:

Town of Abita Springs

Responsible Organization:

Infrastructure - Long Term Community Recovery

Completed Activity Actual End Date:

Activity Status:

Under Way

08/19/2012

Project Title:

Activitiy Category:

Construction/reconstruction of water/sewer lines or systems

Project Number:

0021

Projected Start Date:

01/13/2010

Benefit Type: Area ()

National Objective: Urgent Need

Overall

| Overall | Jul 1 thru Sep 30, 2011 | To Date |
|---|-------------------------|-------------|
| Total Projected Budget from All Sources | N/A | \$92,110.43 |
| Total Budget | \$0.00 | \$92,110.43 |
| Total Obligated | \$92,110.43 | \$92,110.43 |
| Total Funds Drawdown | \$0.00 | \$0.00 |
| Program Funds Drawdown | \$0.00 | \$0.00 |
| Program Income Drawdown | \$0.00 | \$0.00 |
| Program Income Received | \$0.00 | \$0.00 |
| Total Funds Expended | \$0.00 | \$0.00 |
| Town of Abita Springs | \$0.00 | \$0.00 |
| Match Contributed | \$0.00 | \$0.00 |

Activity Description:

Installing gas/water cutoff valves to increase safety while repairs are made.

Location Description:

Town of Abita Springs

Activity Progress Narrative:

Funds were obligated this quarter.

Accomplishments Performance Measures

No Accomplishments Performance Measures found.

Beneficiaries Performance Measures

No Beneficiaries Performance Measures found.



Other Funding Sources Budgeted - Detail

No Other Match Funding Sources Found

Other Funding Sources

No Other Funding Sources Found Total Other Funding Sources





ILTR - 00235 Southwest LA Entrepreneurial Economic Devl. Center

| Activitiy Category: | Activity Status: | |
|--|---|----------------|
| Rehabilitation/reconstruction of public facilities | Under Way | |
| Project Number: | Project Title: | |
| 0021 | Infrastructure - Long Term Community Recovery | |
| Projected Start Date: | Projected End Date: | |
| 12/23/2009 | 06/30/2013 | |
| Benefit Type: Area() | Completed Activity Actual End Date: | |
| National Objective: | Responsible Organization: | |
| Urgent Need | Calcasieu Parish Police Jury | |
| Overall | Jul 1 thru Sep 30, 2011 | To Date |
| Total Projected Budget from All Sources | N/A | \$7,000,000.00 |
| Total Budget | \$0.00 | \$7,000,000.00 |
| Total Obligated | \$0.00 | \$7,000,000.00 |
| Total Funds Drawdown | \$863,439.60 | \$1,960,248.61 |
| Program Funds Drawdown | \$863,439.60 | \$1,960,248.61 |
| Program Income Drawdown | \$0.00 | \$0.00 |
| Program Income Received | \$0.00 | \$0.00 |
| Total Funds Expended | \$863,439.60 | \$1,960,248.61 |
| Calcasieu Parish Police Jury | \$863,439.60 | \$1,960,248.61 |
| Match Contributed | \$0.00 | \$0.00 |

Activity Description:

Economic Development (Infrastructure improvements and building construction)

Location Description:

McNeese State University Campus, Lake Charles, LA 70602

Activity Progress Narrative:

Construction. Alberta Pate >Infrastructure Analyst >(225) 219-9600

Accomplishments Performance Measures



No Beneficiaries Performance Measures found.

Activity Locations

No Activity Locations found.

Other Funding Sources Budgeted - Detail

No Other Match Funding Sources Found

Other Funding SourcesAmountPrivate Funds\$6,000,000.00Total Other Funding Sources\$0.00



ILTR - 00238 Program Management and Monitoring

| Activitiy Category: | Activity Status: | |
|---|---|----------------|
| Administration | Under Way | |
| Project Number: | Project Title: | |
| 0021 | Infrastructure - Long Term Community Recovery | |
| Projected Start Date: | Projected End Date: | |
| 02/18/2010 | 09/16/2017 | |
| Benefit Type: Area () | Completed Activity Actual End Date: | |
| National Objective: | Responsible Organization: | |
| N/A | City of New Orleans - K/R | |
| Overall | Jul 1 thru Sep 30, 2011 | To Date |
| Total Projected Budget from All Sources | N/A | \$9,788,814.00 |
| Total Budget | \$0.00 | \$9,788,814.00 |
| Total Obligated | \$0.00 | \$9,788,814.00 |
| Total Funds Drawdown | \$263,010.58 | \$2,556,802.05 |
| Program Funds Drawdown | \$263,010.58 | \$2,556,802.05 |
| Program Income Drawdown | \$0.00 | \$0.00 |
| Program Income Received | \$0.00 | \$0.00 |
| Total Funds Expended | \$263,010.58 | \$2,556,802.05 |
| City of New Orleans - K/R | \$263,010.58 | \$2,556,802.05 |
| Match Contributed | \$0.00 | \$0.00 |

Activity Description:

The funding will allow the hire of employees needed to implement recovery efforts.

Location Description:

1300 Perdido Street New Orleans, LA 70112

Activity Progress Narrative:

Admin. Continued payment to City of New Orleans for services rendered in accordance with the project grant application. R.M. Jackson >Compliance Analyst >(225) 219-9600

Accomplishments Performance Measures



No Beneficiaries Performance Measures found.

Activity Locations

No Activity Locations found.

Other Funding Sources Budgeted - Detail

No Other Match Funding Sources Found

Other Funding Sources No Other Funding Sources Found Total Other Funding Sources





ILTR - 00250 **Twin Oaks Drainage Project**

Activity Status:

Under Way

\$0.00

\$0.00

\$0.00

\$0.00

\$81,946.00

\$81,946.00

\$81,946.00

\$81,946.00

Project Title:

Infrastructure - Long Term Community Recovery

Activitiy Category:

Rehabilitation/reconstruction of a public improvement

Project Number:

0021

Overall

Total Obligated

Total Funds Drawdown

Program Income Received

Lafourche Parish

Total Funds Expended

Program Funds Drawdown

Program Income Drawdown

| Projected Start Date: | Projected End Date: | Projected End Date: | |
|---|-------------------------------------|---------------------|--|
| 08/11/2010 | 02/13/2014 | | |
| Benefit Type: Area() | Completed Activity Actual End Date: | | |
| National Objective: | Responsible Organization: | | |
| Urgent Need | Lafourche Parish | | |
| Overall | Jul 1 thru Sep 30, 2011 | To Date | |
| Total Projected Budget from All Sources | N/A | \$1,549,2 | |
| Total Budget | \$0.00 | \$1,549,2 | |

To Date \$1,549,238.00 \$1,549,238.00 \$1,409,368.00 \$81,946.00 \$81,946.00 \$0.00 \$0.00 \$81,946.00 \$81,946.00 \$0.00

Match Contributed

Activity Description:

Construction of approximately 1,260 L.F of sub-surface storm water drainage system & associated catch basins.

Location Description:

Twin Oaks Subdivision, Raceland, LA 70394

Activity Progress Narrative:

Design. Alberta Pate >Infrastructure Analyst >(225) 219-9600

Accomplishments Performance Measures



No Beneficiaries Performance Measures found.

Activity Locations

No Activity Locations found.

Other Funding Sources Budgeted - Detail

No Other Match Funding Sources Found

Other Funding Sources No Other Funding Sources Found Total Other Funding Sources



| Activitiy Category: | Activity Status: | | |
|---|---------------------------------|-----------------|--|
| Public services | Under Way | | |
| Project Number: | Project Title: | | |
| 0021 | Infrastructure - Long Term Comm | nunity Recovery | |
| Projected Start Date: | Projected End Date: | | |
| 09/21/2010 | 09/25/2012 | | |
| Benefit Type: | Completed Activity Actual E | nd Date: | |
| Area () | | | |
| National Objective: | Responsible Organization: | | |
| Low/Mod | City of New Orleans - K/R | | |
| Overall | Jul 1 thru Sep 30, 2011 | To Date | |
| Total Projected Budget from All Sources | N/A | \$250,000.00 | |
| Total Budget | \$0.00 | \$250,000.00 | |
| Total Obligated | \$0.00 | \$250,000.00 | |
| Total Funds Drawdown | \$9,152.00 | \$27,308.39 | |
| Program Funds Drawdown | \$9,152.00 | \$27,308.39 | |
| Program Income Drawdown | \$0.00 | \$0.00 | |
| Program Income Received | \$0.00 | \$0.00 | |
| Total Funds Expended | \$9,152.00 | \$27,308.39 | |
| City of New Orleans - K/R | \$9,152.00 | \$27,308.39 | |
| Match Contributed | \$0.00 | \$0.00 | |

Activity Description:

This project will fund the operations costs and purchase books, equipment and furnishings for a neighborhood/storefront library in Central City, New Orleans.

Location Description:

2405 Jackson Avenue New Orleans, LA 70113

Activity Progress Narrative:

Public Service. Bethany Fields >Compliance Specialist >(225) 219-9600

Accomplishments Performance Measures

No Accomplishments Performance Measures found.



No Beneficiaries Performance Measures found.

Activity Locations

No Activity Locations found.

Other Funding Sources Budgeted - Detail

No Other Match Funding Sources Found

Other Funding Sources No Other Funding Sources Found Total Other Funding Sources





ILTR - 00260 Street Light Repairs

| Activitiy Category: | Activity Status: | | |
|---|---------------------------------|----------------|--|
| Construction/reconstruction of streets | Under Way | | |
| Project Number: | Project Title: | | |
| 0021 | Infrastructure - Long Term Comm | unity Recovery | |
| Projected Start Date: | Projected End Date: | | |
| 12/23/2010 | 12/23/2013 | | |
| Benefit Type: | Completed Activity Actual E | nd Date: | |
| Area () | | | |
| National Objective: | Responsible Organization: | | |
| Low/Mod | City of New Orleans - K/R | | |
| Overall | Jul 1 thru Sep 30, 2011 | To Date | |
| Total Projected Budget from All Sources | N/A | \$4,000,000.00 | |
| Total Budget | \$0.00 | \$4,000,000.00 | |
| Total Obligated | \$0.00 | \$4,000,000.00 | |
| Total Funds Drawdown | \$453,334.29 | \$3,453,334.29 | |
| Program Funds Drawdown | \$453,334.29 | \$3,453,334.29 | |
| Program Income Drawdown | \$0.00 | \$0.00 | |
| Program Income Received | \$0.00 | \$0.00 | |
| Total Funds Expended | \$453,334.29 | \$3,453,334.29 | |
| City of New Orleans - K/R | \$453,334.29 | \$3,453,334.29 | |
| Match Contributed | \$0.00 | \$0.00 | |

Activity Description:

This project reimburses the City of New Orleans for repairs and replacements of wirings and light fixtures for the streetlights spread throughout the city.

Location Description:

New Orleans, citywide

Activity Progress Narrative:

Construction. This is a cost reimbursement contract for the replacement of HD lights with LED lights that are more resistant to high winds. Upon receipt of a City-wide map where lights will be replaced the project began in July. Eighteen draw requests have been received and are being processed for payment. R.M. Jackson >Compliance Analyst >(225) 219-9600

Accomplishments Performance Measures

No Accomplishments Performance Measures found.

No Beneficiaries Performance Measures found.

Activity Locations

No Activity Locations found.

Other Funding Sources Budgeted - Detail

No Other Match Funding Sources Found

Other Funding Sources No Other Funding Sources Found Total Other Funding Sources





ILTR - 00261 University Medical Center (UMC)House Moving/Dry-In

| Activitiy Category: | Activity Status: | | |
|---|--|-----------------|--|
| Clearance and Demolition | Under Way | | |
| Project Number: | Project Title: | | |
| 0021 | • | munity Recovery | |
| Projected Start Date: | Infrastructure - Long Term Community Recovery Projected End Date: | | |
| 05/11/2011 | 05/11/2014 | | |
| | Completed Activity Actual | End Date: | |
| Benefit Type: Area () | Completed Activity Actual | Life Date. | |
| National Objective: | Responsible Organization: | | |
| Low/Mod | City of New Orleans - K/R | | |
| Overall | Jul 1 thru Sep 30, 2011 | To Date | |
| Total Projected Budget from All Sources | N/A | \$581,450.00 | |
| Total Budget | \$0.00 | \$581,450.00 | |
| Total Obligated | \$1,511,777.00 | \$1,511,777.00 | |
| Total Funds Drawdown | \$0.00 | \$0.00 | |
| Program Funds Drawdown | \$0.00 | \$0.00 | |
| Program Income Drawdown | \$0.00 | \$0.00 | |
| Program Income Received | \$0.00 | \$0.00 | |
| Total Funds Expended | \$0.00 | \$0.00 | |
| City of New Orleans - K/R | \$0.00 | \$0.00 | |
| Louisiana Housing Finance Agency K-R | \$0.00 | \$0.00 | |
| Louisiana Housing Finance Authority | \$0.00 | \$0.00 | |
| Match Contributed | \$0.00 | \$0.00 | |

Activity Description:

This project removes twenty-six (26) historically significant residential structures from the University Medical Center (UMC) project site footprint; Relocate the residential structures to available lots located throughout the City; Perform "dry-in" construction activities, which will include construction of new foundations, placement of new roofs and securing the structures to eliminate the potential for vandalism and facilitate dry storage until the rehabilitation of the structure may begin.

Location Description:

University Medical Center project site footprint bounded by Canal Street, Tulane Avenue, South Claiborne Avenue, and South Galvez Street

Activity Progress Narrative:

Funds obligated this quarter.

Accomplishments Performance Measures

This Report Period

Total

Cumulative Actual Total / Expected Total



of Housing Units

0

0/26

Beneficiaries Performance Measures

| | This | This Report Period | | Cumulative Actual Total / Expected | | xpected | |
|-----------------|------|--------------------|-------|------------------------------------|-----|------------|------|
| | Low | Mod | Total | Low | Mod | Total Low/ | Mod% |
| # of Households | 0 | 0 | 0 | 0/0 | 0/0 | 0/0 | 0 |

Activity Locations

No Activity Locations found.

Other Funding Sources Budgeted - Detail

No Other Match Funding Sources Found

Other Funding Sources

No Other Funding Sources Found Total Other Funding Sources





ILTR - 00264 VA House Rehab Loan Pool

| Activitiy Category: | Activity Status: | | |
|---|---|----------------|--|
| Rehabilitation/reconstruction of residential structures | Under Way | | |
| Project Number: | Project Title: | | |
| 0021 | Infrastructure - Long Term Community Recovery | | |
| Projected Start Date: | Projected End Date: | | |
| 09/17/2007 | 09/16/2017 | | |
| Benefit Type: Direct (HouseHold) | Completed Activity Actual End Date: | | |
| National Objective: | Responsible Organization: | | |
| Low/Mod | City of New Orleans - K/R | | |
| Overall | Jul 1 thru Sep 30, 2011 | To Date | |
| Total Projected Budget from All Sources | N/A | \$6,000,000.00 | |
| Total Budget | \$0.00 | \$6,000,000.00 | |
| Total Obligated | \$0.00 | \$0.00 | |
| Total Funds Drawdown | \$0.00 | \$0.00 | |
| Program Funds Drawdown | \$0.00 | \$0.00 | |
| Program Income Drawdown | \$0.00 | \$0.00 | |
| Program Income Received | \$0.00 | \$0.00 | |
| Total Funds Expended | \$0.00 | \$0.00 | |
| Match Contributed | \$0.00 | \$0.00 | |

Activity Description:

This project will fund a loan pool to finance construction take-out loans to developers and individuals rehabilitating single-family and two-unit homes to create affordable housing for Low-to-Moderate (LMI) households throughout the City of New Orleans. Priority will be given to structures relocated from the Veterans Affairs Medical Center Acquisition and Relocation Project (ILTR-00167) footprint.

Location Description:

City-wide, New Orleans, LA

Activity Progress Narrative:

Accomplishments Performance Measures

No Accomplishments Performance Measures found.



No Beneficiaries Performance Measures found.

Activity Locations

No Activity Locations found.

Other Funding Sources Budgeted - Detail

No Other Match Funding Sources Found

Other Funding Sources No Other Funding Sources Found Total Other Funding Sources





ILTR - 00270 Gentilly Woods Shopping Center

Activitiy Category:

Projected Start Date:

National Objective:

0021

09/17/2007

Area ()

Low/Mod

Benefit Type:

Econ. development or recovery activity that creates/retains jobs **Project Number:**

Activity Status:

Under Way

Project Title: Infrastructure - Long Term Community Recovery Projected End Date: 09/16/2017

Completed Activity Actual End Date:

Responsible Organization:

City of New Orleans - K/R

| Overall | Jul 1 thru Sep 30, 2011 | To Date |
|---|-------------------------|----------------|
| Total Projected Budget from All Sources | N/A | \$1,800,000.00 |
| Total Budget | \$0.00 | \$1,800,000.00 |
| Total Obligated | (\$500,000.00) | \$0.00 |
| Total Funds Drawdown | \$0.00 | \$0.00 |
| Program Funds Drawdown | \$0.00 | \$0.00 |
| Program Income Drawdown | \$0.00 | \$0.00 |
| Program Income Received | \$0.00 | \$0.00 |
| Total Funds Expended | \$0.00 | \$0.00 |
| Match Contributed | \$0.00 | \$0.00 |

Activity Description:

This project funds the redevelopment of the Gentilly Woods Shopping Center in New Orleans, LA.

Location Description:

4335 Chef Menteur Highway, New Orleans, LA 70126

Activity Progress Narrative:

This de-obligation is from a cancelled activity, that is being recycled as an activity that is awaiting final approval.

Accomplishments Performance Measures

No Accomplishments Performance Measures found.

Beneficiaries Performance Measures

No Beneficiaries Performance Measures found.



Other Funding Sources Budgeted - Detail

No Other Match Funding Sources Found

Other Funding Sources

No Other Funding Sources Found Total Other Funding Sources



ILTR - Budget for St.Tammany Parish Proj. in Rev. ILTR - Budget for St.Tammany Parish Proj. in Rev.

| Activitiy Category: | Activity Status: | | |
|--|---------------------------------|----------------|--|
| Rehabilitation/reconstruction of public facilities | Planned | | |
| Project Number: | Project Title: | | |
| 0021 | Infrastructure - Long Term Comm | unity Recovery | |
| Projected Start Date: | Projected End Date: | | |
| 07/15/2008 | 07/14/2018 | | |
| Benefit Type: | Completed Activity Actual E | nd Date: | |
| Area () | | | |
| National Objective: | Responsible Organization: | | |
| Low/Mod | St. Tammany Parish | | |
| Overall | Jul 1 thru Sep 30, 2011 | To Date | |
| Total Projected Budget from All Sources | N/A | \$98,187.69 | |
| Total Budget | \$0.00 | \$98,187.69 | |
| Total Obligated | (\$1,603,154.00) | \$1,344,422.21 | |
| Total Funds Drawdown | \$0.00 | \$0.00 | |
| Program Funds Drawdown | \$0.00 | \$0.00 | |
| Program Income Drawdown | \$0.00 | \$0.00 | |
| Program Income Received | \$0.00 | \$0.00 | |
| Total Funds Expended | \$0.00 | \$0.00 | |
| | | | |
| Match Contributed | \$0.00 | \$0.00 | |

Activity Description:

This activity holds funds for Long Term Community Recovery projects not yet approved for St. Tammany Parish.

Location Description:

St. Tammany Parish

Activity Progress Narrative:

Accomplishments Performance Measures

No Accomplishments Performance Measures found.

Beneficiaries Performance Measures

No Beneficiaries Performance Measures found.



Other Funding Sources Budgeted - Detail

No Other Match Funding Sources Found

Other Funding Sources

No Other Funding Sources Found Total Other Funding Sources



| Grantee Activity Number: | ILTR -Budget for Orleans Parish Projects in Review | | |
|---|---|----|--|
| Activity Title: | ILTR -Budget for Orleans Parish Projects in Review | | |
| | | | |
| Activitiy Category: | Activity Status: | | |
| Planning | Planned | | |
| Project Number: | Project Title: | | |
| 0021 | Infrastructure - Long Term Community Recovery | | |
| Projected Start Date: | Projected End Date: | | |
| 01/01/1999 | 01/01/2012 | | |
| Benefit Type: Area() | Completed Activity Actual End Date: | | |
| National Objective: | Responsible Organization: | | |
| N/A | City of New Orleans - K/R | | |
| Overall | Jul 1 thru Sep 30, 2011 To Date | | |
| Total Projected Budget from All Sources | N/A \$177,582.54 | | |
| Total Budget | \$0.00 \$177,582.54 | | |
| Total Obligated | (\$863,970.74) \$2,746,355.7 | '3 | |
| Total Funds Drawdown | \$0.00 \$0.00 | | |
| Program Funds Drawdown | \$0.00 \$0.00 | | |
| Program Income Drawdown | \$0.00 \$0.00 | | |
| Program Income Received | \$0.00 \$0.00 | | |
| Total Funds Expended | \$0.00 \$0.00 | | |
| City of New Orleans - K/R | \$0.00 \$0.00 | | |
| Match Contributed | \$0.00 \$0.00 | | |

Activity Description:

This activity holds funds for Orleans Parish for Long Term Community Recovery. Funds are obligated for this purpose and will be broken out into individual activities as they are approved.

Location Description:

Orleans Parish

Activity Progress Narrative:

Funds de-obligated as additional projects are approved for Orleans Parish.

Accomplishments Performance Measures

No Accomplishments Performance Measures found.



No Beneficiaries Performance Measures found.

Activity Locations

No Activity Locations found.

Other Funding Sources Budgeted - Detail

No Other Match Funding Sources Found

Other Funding Sources No Other Funding Sources Found Total Other Funding Sources



Planning (PLAN) Planning (PLAN)

| Activitiy Category: | Activity Status: | | |
|---|-------------------------------|---------------------|--|
| Planning | Under Way | | |
| Project Number: | Project Title: | | |
| 0091 | Planning | | |
| Projected Start Date: | Projected End Date: | | |
| 05/09/2006 | 04/30/2013 | | |
| Benefit Type: Area() | Completed Activity Actual | End Date: | |
| National Objective: | Responsible Organization: | | |
| N/A | Office of Community Developme | ent (OCD), Disaster | |
| Overall | Jul 1 thru Sep 30, 2011 | To Date | |
| Total Projected Budget from All Sources | N/A | \$15,500,000.00 | |
| Total Budget | \$0.00 | \$15,500,000.00 | |
| Total Obligated | (\$85,554.84) | \$14,943,802.20 | |
| Total Funds Drawdown | \$36,566.96 | \$13,352,296.55 | |
| Program Funds Drawdown | \$36,566.96 | \$13,352,296.55 | |
| Program Income Drawdown | \$0.00 | \$0.00 | |
| Program Income Received | \$0.00 | \$0.00 | |
| Total Funds Expended | \$108,383.13 | \$13,605,849.17 | |
| Calcasieu Parish Police Jury | \$0.00 | \$129,948.10 | |
| Cameron Parish Police Jury | \$56,613.42 | \$56,613.42 | |
| Gregory C. Rigamer & Assoc. Inc. | \$0.00 | \$77,815.10 | |
| Iberia Parish | \$0.00 | \$66,401.26 | |
| Lafourche Parish | \$0.00 | \$30,415.32 | |
| Louisiana Recovery Authority | \$0.00 | \$12,345,877.38 | |
| Louisiana State University | \$20,664.13 | \$97,975.76 | |
| Office of Community Development (OCD), Disaster Recov | very \$0.00 | \$435,684.07 | |
| Terrebonne Parish | \$16,662.45 | \$48,262.28 | |
| University Medical Center Management Corporation | \$14,443.13 | \$316,856.48 | |
| Match Contributed | \$0.00 | \$0.00 | |

Activity Description:

In the wake of the devastation wrought by Hurricanes Katrina and Rita, Governor Blanco established the Louisiana Recovery Authority (LRA) to plan the recovery and rebuilding of Louisiana. The LRA was established by Executive Order KBB 2005-63 on October 17, 2005. Due to the unprecedented scale of destruction to southern Louisiana, the Governor determined that a single state agency should coordinate the resources committed by various state, federal, and private entities toward disaster recovery. The LRA coordinates, leverages, and targets these newly committed resources with existing state and federal resources to improve their efficiency and effectiveness and to avoid duplication of efforts. In accord with the scale of the disaster, LRA&rsquos planning responsibilities are broad in scope. The LRA is charged with securing funding and other resources for recovery efforts. The LRA has established priorities and continues to develop strategies for disaster recovery. The LRA leads long-term community and regional planning efforts and works to ensure transparency and accountability. It also assists coordination of resource allocations as it pertains to issues that may include, but are not limited to the following: 1) economic and workforce development; 2) environmental quality and review; 3) temporary and permanent housing; 4) healthcare; 5) infrastructure and transportation; 6) education; 7) fiscal stability; 8) family services; and 9) law and order.



Location Description:

Disaster affected parishes.

Activity Progress Narrative:

On-going planning efforts through the planning capacity grant have been successful and significantly enhanced the ability of the parishes to follow-through addressing the multitude of recovery needs. Cameron Parish continues to focus on rebuilding the residential base through homeowner compensation/incentive and 1st time homeowner programs and affordable housing, while rebuilding public facilities and working with the Port. Terrebonne is addressing blight, coastal debris and levee fortification. Iberia is installing a parish GIS mapping system. Calcasieu is assisting each municipality in overseeing project implementation, primarily public facilities, based on local needs. Tangipahoa has established a planning department whose focus is the long term recovery plan. Orleans has successful developed a master plan, adopted by the City Council with &ldquothe force of law&rsquo and is now conducting public outreach meetings on the revised zoning plan. Both Jefferson and St. Tammany are addressing blight and managing the LLT properties. St. Bernard and Lafourche are working on projects that will support and enhance the fishing industry. Sandra Gunner

Accomplishments Performance Measures

No Accomplishments Performance Measures found.

Beneficiaries Performance Measures

No Beneficiaries Performance Measures found.

Activity Locations

No Activity Locations found.

Other Funding Sources Budgeted - Detail

No Other Match Funding Sources Found

| Other Funding Sources | Amount |
|-----------------------------|----------------|
| Private Funds | \$5,375,341.00 |
| Total Other Funding Sources | \$0.00 |



Rapid Rehousing - AD (HRRP) Rapid Rehousing - AD (HRRP)

\$64,302.16

\$0.00

| Activitiy Category: | Activity Status: | |
|--|---------------------------|--------------|
| Administration | Under Way | |
| Project Number: | Project Title: | |
| 0003 | Housing for Renters | |
| Projected Start Date: | Projected End Date: | |
| 08/11/2009 | 08/10/2012 | |
| Benefit Type: () | Completed Activity Actual | End Date: |
| National Objective: | Responsible Organization: | |
| N/A | Mir, Fox, & Rodriguez | |
| Overall | Jul 1 thru Sep 30, 2011 | To Date |
| Total Projected Budget from All Sources | N/A | \$125,000.00 |
| Total Budget | \$0.00 | \$125,000.00 |
| Total Obligated | \$0.00 | \$125,000.00 |
| Total Funds Drawdown | \$4,444.85 | \$35,189.58 |
| Program Funds Drawdown | \$4,444.85 | \$35,189.58 |
| J · · · · · · · · · · · · · · · · · · · | J4,444.00 | φου, ισυ.συ |
| Program Income Drawdown | \$4,444.85 \$0.00 | \$0.00 |
| - | | . , |

Mir, Fox, & Rodriguez

Match Contributed

Activity Description:

Location Description:

Activity Progress Narrative:

During this quarter, MFR has continued to process applications for all referrals and walk-ins seeking rental assistance. MFR is working closely with OCD to assist those families who are leaving FEMA temporary Housing Units to ensure their housing stabilization plans. MFR is also working to transition those families whose assistance with STARS (12 months) has come to an end. With the anticipation of the end of DHAP, MFR is also gearing up for those families who will be seeking assistance. Adrienne Duncan

Disaster Recovery Analyst

Accomplishments Performance Measures

No Accomplishments Performance Measures found.

\$95,046.89

\$0.00



No Beneficiaries Performance Measures found.

Activity Locations

No Activity Locations found.

Other Funding Sources Budgeted - Detail

No Other Match Funding Sources Found

Other Funding Sources No Other Funding Sources Found Total Other Funding Sources



Rapid Rehousing - LMI (HRRP) Rapid Rehousing - LMI (HRRP)

| Activitiy Category: | Activity Status: | |
|---|---------------------------|----------------|
| Relocation payments and assistance | Under Way | |
| Project Number: | Project Title: | |
| 0003 | Housing for Renters | |
| Projected Start Date: | Projected End Date: | |
| 08/11/2009 | 08/10/2012 | |
| Benefit Type: Direct (HouseHold) | Completed Activity Actual | End Date: |
| National Objective: | Responsible Organization: | |
| Low/Mod | Mir, Fox, & Rodriguez | |
| Overall | Jul 1 thru Sep 30, 2011 | To Date |
| Total Projected Budget from All Sources | N/A | \$4,875,000.00 |
| Total Budget | \$0.00 | \$4,875,000.00 |
| Total Obligated | \$0.00 | \$4,875,000.00 |
| Total Funds Drawdown | \$960,612.03 | \$2,656,615.28 |
| Program Funds Drawdown | \$960,612.03 | \$2,656,615.28 |
| Program Income Drawdown | \$0.00 | \$0.00 |
| Program Income Received | \$0.00 | \$0.00 |
| Total Funds Expended | \$979,336.64 | \$2,635,664.89 |
| Housing Authority of New Orleans | \$0.00 | \$565,830.96 |
| Mir, Fox, & Rodriguez | \$979,336.64 | \$2,069,833.93 |
| Match Contributed | \$0.00 | \$0.00 |

Activity Description:

These resources are available to all Louisiana residents impacted by the hurricanes of 2005, and will be available to families earning 80% AMI and below that are treatened with homelessness. Currently, there is \$9 million remaining in the Rapid Re-Housing program. These funds pay for temporary rental assistance, utility connections and other costs under the program in order to protect an individual from the threat of homelessness.

Location Description:

Hurricane Katrina/Rita affected parishes.

Activity Progress Narrative:

See Activity Narrative for Rapid Rehousing - Admin (HRRP).

Accomplishments Performance Measures

No Accomplishments Performance Measures found.



| | This Report Period | | Cumulative Actual Total / Expected | | | | |
|---------------------|--------------------|-----|------------------------------------|-------|------|----------|--------|
| | Low | Mod | Total | Low | Mod | Total Lo | w/Mod% |
| # of Households | 0 | 10 | 15 | 349/0 | 22/0 | 571/0 | 64.97 |
| # of Persons | 0 | 0 | 0 | 0/0 | 0/0 | 0/0 | 0 |
| # Renter Households | 0 | 10 | 15 | 349/0 | 22/0 | 571/0 | 64.97 |

Activity Locations

No Activity Locations found.

Other Funding Sources Budgeted - Detail

No Other Match Funding Sources Found

Other Funding Sources

No Other Funding Sources Found Total Other Funding Sources



Road Home-LMI (HAOO) Road Home-LMI (HAOO)

Activitiy Category:

Payment for compensation and incentives (Louisiana only)

Project Number:

0065

Projected Start Date:

05/30/2006

Benefit Type: Direct (HouseHold)

National Objective:

Low/Mod

Activity Status: Under Way Project Title: Homeowner Programs Projected End Date: 05/30/2016 Completed Activity Actual End Date:

Responsible Organization:

ICF International Emergency Management, LLC

| Overall | Jul 1 thru Sep 30, 2011 | To Date |
|---|-------------------------|--------------------|
| Total Projected Budget from All Sources | N/A | \$2,073,339,594.09 |
| Total Budget | \$0.00 | \$2,073,339,594.09 |
| Total Obligated | \$0.00 | \$2,073,275,007.76 |
| Total Funds Drawdown | \$0.00 | \$2,073,339,594.09 |
| Program Funds Drawdown | \$0.00 | \$2,073,275,007.76 |
| Program Income Drawdown | \$0.00 | \$64,586.33 |
| Program Income Received | \$0.00 | \$64,586.33 |
| Total Funds Expended | \$0.00 | \$2,257,741,895.80 |
| ICF International Emergency Management, LLC | \$0.00 | \$2,257,741,895.80 |
| Match Contributed | \$0.00 | \$0.00 |

Activity Description:

The Road Home Homeowner Assistance program provides financial compensation and advisory services will be available for homeowners who wish to select from one of the three following options: 1. Repair/Rebuild ¿ financial incentives to repair or reconstruct on the same site; 2. Sell and Relocate within the state ¿ purchase of the home by the program in exchange for an agreement to resettle in Louisiana; or 3. Sell and Relocate out of the state ¿ voluntary sale of the home with no expectation of resettlement in the state. The allocation for this program represents uses an estimated 55% benefit to low and moderate income citizens. This estimate is based on first and second quarter data which differs from the Road Home registry data. The registry data showed 76.2% of the 107,713 registrants earned at or below \$50,000. Since the registry did not collect data on household size, it is impossible to estimate the number of low income households. This allocation amount and estimated performance will be continually modified as data on the actual applicants is collected. The amount allocated to LMI includes \$8,229,915 of Road Home start up costs that funded program design, the Road Home Registry call center and other start up costs.

Location Description:

The program will serve homeowners in at least 17 permanent and mobile homeowner assistance centers in disaster affected parishes and other areas in and out of state where concentrations of displaced citizens are located.

Activity Progress Narrative:



Accomplishments Performance Measures

| | This Report Period | Cumulative Actual Total / Expected |
|--------------------|--------------------|---|
| | Total | Total |
| # of Properties | 0 | 8/0 |
| | | |
| | This Report Period | Cumulative Actual Total / Expected |
| | Total | Total |
| # of Housing Units | 0 | 44362/0 |

Beneficiaries Performance Measures

| | | This Report Period | | Cumula | Cumulative Actual Total / Expected | | |
|--------------------|-----|--------------------|-------|--------|------------------------------------|-------------|---------|
| | Low | Mod | Total | Low | Mod | Total L | ow/Mod% |
| # of Households | 0 | 0 | 0 | 0/0 | 44362/67500 | 44362/67500 | 100.00 |
| # Owner Households | 0 | 44362 | 44362 | 0/0 | 44362/67500 | 44362/67500 | 100.00 |

Activity Locations

No Activity Locations found.

Other Funding Sources Budgeted - Detail

No Other Match Funding Sources Found

| Other Funding Sources | Amount |
|-----------------------------|------------------|
| HMGP | \$630,432,448.00 |
| Total Other Funding Sources | \$0.00 |





Road Home-UN (HAOO) Road Home-UN (HAOO)

Activitiy Category:

Payment for compensation and incentives (Louisiana only)

Project Number:

0065

Projected Start Date:

05/30/2006

Benefit Type: Direct (HouseHold)

National Objective:

Urgent Need

Activity Status:

Under Way **Project Title:** Homeowner Programs **Projected End Date:** 05/30/2016 **Completed Activity Actual End Date:**

Responsible Organization:

ICF International Emergency Management, LLC

| Overall | Jul 1 thru Sep 30, 2011 | To Date |
|---|-------------------------|--------------------|
| Total Projected Budget from All Sources | N/A | \$1,947,362,800.75 |
| Total Budget | \$0.00 | \$1,947,362,800.75 |
| Total Obligated | \$0.00 | \$1,946,257,771.92 |
| Total Funds Drawdown | \$0.00 | \$1,946,318,401.43 |
| Program Funds Drawdown | \$0.00 | \$1,946,257,771.92 |
| Program Income Drawdown | \$0.00 | \$60,629.51 |
| Program Income Received | \$0.00 | \$60,629.51 |
| Total Funds Expended | \$0.00 | \$1,761,916,099.72 |
| ICF International Emergency Management, LLC | \$0.00 | \$1,761,916,099.72 |
| Match Contributed | \$0.00 | \$0.00 |

Activity Description:

See Road Home-LMI (HAOO) Activity Description.

Location Description:

See Road Home-LMI (HAOO) Location Description.

Activity Progress Narrative:

Accomplishments Performance Measures

| | This Report Period | Cumulative Actual Total / Expected |
|--------------------|--------------------|------------------------------------|
| | Total | Total |
| # of Properties | 0 | 95/0 |
| | | |
| | This Report Period | Cumulative Actual Total / Expected |
| | Total | Total |
| # of Housing Units | 0 | 60376/0 |
| | | |



| | | This Report Period | | Cumula | Cumulative Actual Total / Expected | | |
|--------------------|-----|--------------------|-------|--------|------------------------------------|-------------|----------|
| | Low | Mod | Total | Low | Mod | Total I | _ow/Mod% |
| # of Households | 0 | 0 | 60376 | 0/0 | 0/0 | 60376/55500 | 0.00 |
| # Owner Households | 0 | 0 | 60376 | 0/0 | 0/0 | 60376/55500 | 0.00 |

Activity Locations

No Activity Locations found.

Other Funding Sources Budgeted - Detail

No Other Match Funding Sources Found

| Other Funding Sources | Amount |
|-----------------------------|------------------|
| HMGP | \$515,808,367.00 |
| Total Other Funding Sources | \$0.00 |



Small Loan - Admin (ESLG) Admin for Loan & Grant Programs

| Activitiy Category: |
|-----------------------|
| Administration |
| Project Number: |
| 0030 |
| Projected Start Date: |
| 02/09/2007 |
| Benefit Type: () |
| National Objective: |
| N/A |

Activity Status: Under Way Project Title: Economic Development Projected End Date: 06/30/2017

Completed Activity Actual End Date:

Responsible Organization:

Louisiana Department of Economic Development

| Overall | Jul 1 thru Sep 30, 2011 | To Date |
|---|-------------------------|-----------------|
| Total Projected Budget from All Sources | N/A | \$12,665,367.64 |
| Total Budget | \$0.00 | \$12,665,367.64 |
| Total Obligated | \$0.00 | \$12,077,134.98 |
| Total Funds Drawdown | \$126,867.79 | \$10,094,258.22 |
| Program Funds Drawdown | \$126,867.79 | \$10,094,258.22 |
| Program Income Drawdown | \$0.00 | \$0.00 |
| Program Income Received | \$0.00 | \$0.00 |
| Total Funds Expended | \$126,867.79 | \$10,258,128.87 |
| American Office Machines, Inc. | \$179.00 | \$179.00 |
| AT&T Computer Sciences Corporation | \$10.98 | \$22.34 |
| AT&T Mobility II LLC DBA AT&T Mobility | \$226.72 | \$604.12 |
| EAN Holdings, LLC DBA Enterprise Rent A Car | \$64.00 | \$1,094.40 |
| East Skelly LLC | \$0.00 | \$5,759.14 |
| FuelTrac Inc. | \$36.28 | \$36.28 |
| Help Software Systems Inc. DBA Help Solutions | \$13,157.75 | \$13,157.75 |
| Louisiana Department of Economic Development | \$97,834.43 | \$10,213,942.99 |
| Louisiana Office of Telecommunications Management | \$6,323.17 | \$6,323.17 |
| Office Facilities Corporation Division of Administration Office | \$8,323.98 | \$8,323.98 |
| Office of Computing Services | \$0.00 | \$6,381.27 |
| Standard Parking Corporation Heal Garage | \$208.92 | \$208.92 |
| Verizon Wireless Services LLC | \$502.56 | \$1,230.50 |
| Voyager Fleet Systems Inc. | \$0.00 | \$839.00 |
| Zinsel Glass and Mirror LLC DBA Capital Glass and Mirror, | \$0.00 | \$26.01 |
| Match Contributed | \$0.00 | \$0.00 |

Activity Description:



Location Description:

Activity Progress Narrative:

All loans have been closed and all loan funds have been disbursed. Monitoring of intermediaries, Revolving Capital Fund and Monthly Reporting remains ongoing.

Accomplishments Performance Measures

No Accomplishments Performance Measures found.

Beneficiaries Performance Measures

No Beneficiaries Performance Measures found.

Activity Locations

No Activity Locations found.

Other Funding Sources Budgeted - Detail

No Other Match Funding Sources Found

Other Funding Sources No Other Funding Sources Found Total Other Funding Sources





Small Loan - LMI (ESLG) Small Loan (ESLG)

Activitiy Category:

Econ. development or recovery activity that creates/retains jobs

Project Number:

0030

Projected Start Date:

02/09/2007

Benefit Type: Direct (Person)

National Objective:

Low/Mod

Activity Status: Under Way Project Title: Economic Development Projected End Date: 06/30/2012

Completed Activity Actual End Date:

Responsible Organization:

Louisiana Department of Economic Development

| Overall | Jul 1 thru Sep 30, 2011 | To Date |
|---|-------------------------|-----------------|
| Total Projected Budget from All Sources | N/A | \$88,024,762.22 |
| Total Budget | \$0.00 | \$88,024,762.22 |
| Total Obligated | \$0.00 | \$88,024,762.22 |
| Total Funds Drawdown | \$0.00 | \$88,024,762.22 |
| Program Funds Drawdown | \$0.00 | \$88,024,762.22 |
| Program Income Drawdown | \$0.00 | \$0.00 |
| Program Income Received | \$0.00 | \$0.00 |
| Total Funds Expended | \$0.00 | \$88,024,762.22 |
| Match Contributed | \$0.00 | \$0.00 |

Activity Description:

The Small Firm Recovery Loan and Grant Program is proposed as a program to target assistance to small firms that are deemed to have a chance to survive, contribute to the economy, and maintain and create jobs. Funds would support low-cost loans on flexible terms, small grants to reimburse for tangible losses, and technical assistance to support the firms receiving the financial support, some of which may not qualify for or have received bank and/or Small Business Administration (SBA) loans. Firms assisted would be those expected to survive and pay back the funds if given an opportunity for a loan. Firms will be asked to provide a plan showing how they would use the loans, grants, and technical assistance to survive and move ahead. Louisiana plans to implement a program that is similar to that developed and used in New York after the terrorist attacks on 9/11/2001. Through a Request for Proposals (RFP), Louisiana will seek proposals from nonprofits and community development financial institutions that would be used as intermediaries to provide working capital loans on flexible terms and small grants to reimburse for tangible losses to small firms, including nonprofits, and technical assistance services to companies receiving loans and grants. Results after 9/11 showed that technical assistance linked to the loans and grants was found to be important for the success of the small firms and subsequent repayment of the loans. Among other things, potential contractors seeking to offer assistance to small firms through this program will define in their RFP response information about the amount of funding to be dedicated to the loan category, grant category, or for technical assistance. Firms to be assisted would be those located in the parishes in southeast and southwest Louisiana most affected by hurricanes Katrina and Rita, including but not limited to those with substantial infrastructure damage. This program is planned to close 140 loans, award 2,400 grants, and create or retain 2,400 jobs.

Location Description:

Disaster affected parishes.

Activity Progress Narrative:



Accomplishments Performance Measures

| | This Report Period | Cumulative Actual Total / Expected |
|----------------------------------|--------------------|------------------------------------|
| | Total | Total |
| # of buildings (non-residential) | 0 | 0/0 |
| # of Businesses | 0 | 3200/0 |

Beneficiaries Performance Measures

| | This Report Period | | Cumulative | Cumulative Actual Total / Expected | | | |
|------------------------------|--------------------|-----|------------|---|--------|--------|----------|
| | Low | Mod | Total | Low | Mod | Total | Low/Mod% |
| # of Permanent Jobs Created | 0 | 0 | 0 | 0/0 | 1391/0 | 2780/0 | 50.04 |
| # of Permanent Jobs Retained | 0 | 0 | 0 | 0/0 | 5561/0 | 9024/0 | 61.62 |

| | This Report Period | | | Cumulative Actual Total / Expected | | | |
|--------------|--------------------|-----|-------|------------------------------------|--------|----------------|--------|
| | Low | Mod | Total | Low | Mod | Total Low/Mod% | |
| # of Persons | 0 | 0 | 0 | 0/0 | 7490/0 | 7490/0 | 100.00 |

Activity Locations

No Activity Locations found.

Other Funding Sources Budgeted - Detail No Other Match Funding Sources Found

Other Funding Sources

No Other Funding Sources Found Total Other Funding Sources





Small Loan - UN (ESLG) Small Loan - UN (ESLG)

Activitiy Category:

Econ. development or recovery activity that creates/retains jobs

Project Number:

0030

Projected Start Date:

02/09/2007

Benefit Type: Direct (Person)

National Objective:

Urgent Need

Activity Status:

Under Way
Project Title:
Economic Development
Projected End Date:
06/30/2012
Completed Activity Actual End Date:

Responsible Organization:

Louisiana Department of Economic Development

| Overall | Jul 1 thru Sep 30, 2011 | To Date |
|---|-------------------------|-----------------|
| Total Projected Budget from All Sources | N/A | \$66,073,841.80 |
| Total Budget | \$0.00 | \$66,073,841.80 |
| Total Obligated | \$0.00 | \$66,073,841.80 |
| Total Funds Drawdown | \$0.00 | \$68,846,485.49 |
| Program Funds Drawdown | \$0.00 | \$66,035,841.80 |
| Program Income Drawdown | \$0.00 | \$2,810,643.69 |
| Program Income Received | \$0.00 | \$0.00 |
| Total Funds Expended | \$0.00 | \$66,073,841.80 |
| Match Contributed | \$0.00 | \$0.00 |

Activity Description:

The Small Firm Recovery Loan and Grant Program is proposed as a program to target assistance to small firms that are deemed to have a chance to survive, contribute to the economy, and maintain and create jobs. Funds would support low-cost loans on flexible terms, small grants to reimburse for tangible losses, and technical assistance to support the firms receiving the financial support, some of which may not qualify for or have received bank and/or Small Business Administration (SBA) loans. Firms assisted would be those expected to survive and pay back the funds if given an opportunity for a loan. Firms will be asked to provide a plan showing how they would use the loans, grants, and technical assistance to survive and move ahead. Louisiana plans to implement a program that is similar to that developed and used in New York after the terrorist attacks on 9/11/2001. Through a Request for Proposals (RFP), Louisiana will seek proposals from nonprofits and community development financial institutions that would be used as intermediaries to provide working capital loans on flexible terms and small grants to reimburse for tangible losses to small firms, including nonprofits, and technical assistance services to companies receiving loans and grants. Results after 9/11 showed that technical assistance linked to the loans and grants was found to be important for the success of the small firms and subsequent repayment of the loans. Among other things, potential contractors seeking to offer assistance to small firms through this program will define in their RFP response information about the amount of funding to be dedicated to the loan category, grant category, or for technical assistance. Firms to be assisted would be those located in the parishes in southeast and southwest Louisiana most affected by hurricanes Katrina and Rita, including but not limited to those with substantial infrastructure damage. This program is planned to close 140 loans, award 2,400 grants, and create or retain 2,400 jobs.

Location Description:

Disaster affected parishes.

Activity Progress Narrative:



Accomplishments Performance Measures

| | This Report Period | Cumulative Actual Total / Expected |
|----------------------------------|--------------------|------------------------------------|
| | Total | Total |
| # of buildings (non-residential) | 0 | 0/0 |
| # of Businesses | 0 | 1346/0 |

Beneficiaries Performance Measures

| | This Report Period | | Cumulative | Cumulative Actual Total / Expected | | | |
|------------------------------|--------------------|-----|------------|------------------------------------|-----|---------|----------|
| | Low | Mod | Total | Low | Mod | Total | Low/Mod% |
| # of Permanent Jobs Created | 0 | 0 | 0 | 0/0 | 0/0 | 5377/0 | 0.00 |
| # of Permanent Jobs Retained | 0 | 0 | 0 | 0/0 | 0/0 | 10633/0 | 0.00 |

| | This Report Period | | | Cumulative Actual Total / Expected | | | |
|--------------|--------------------|-----|-------|------------------------------------|-----|----------------|------|
| | Low | Mod | Total | Low | Mod | Total Low/Mod% | |
| # of Persons | 0 | 0 | 0 | 0/0 | 0/0 | 7305/0 | 0.00 |

Activity Locations

No Activity Locations found.

Other Funding Sources Budgeted - Detail No Other Match Funding Sources Found

Other Funding Sources

No Other Funding Sources Found Total Other Funding Sources





Small Rental (HSRP) Small Rental (HSRP)

Activitiy Category:

Affordable Rental Housing (KRW and Ike Grants Only)

Project Number:

0003

Projected Start Date:

05/30/2006

Benefit Type: Direct (HouseHold)

National Objective: Low/Mod

Activity Status: Under Way

Project Title: Housing for Renters Projected End Date: 05/29/2013

Completed Activity Actual End Date:

Responsible Organization:

ICF International Emergency Management, LLC

| Overa | all | Jul 1 thru Sep 30, 2011 | To Date |
|-------|--|-------------------------|------------------|
| Total | Projected Budget from All Sources | N/A | \$232,300,000.00 |
| Total | Budget | \$0.00 | \$232,300,000.00 |
| | Obligated | \$0.00 | \$232,300,000.00 |
| | Funds Drawdown | (\$7,635.45) | \$232,136,597.91 |
| | ogram Funds Drawdown | (\$7,635.45) | \$232,136,597.91 |
| | ogram Income Drawdown | \$0.00 | \$0.00 |
| - | am Income Received | \$0.00 | \$0.00 |
| Total | Funds Expended | (\$94.50) | \$232,181,662.48 |
| | ACS State and Local Solutions | \$0.00 | \$21,891,011.61 |
| | AT&T Computer Sciences Corporation | \$0.00 | \$4.81 |
| | AT&T Global Network Services LLC AT&T Corp. | \$0.00 | \$404.62 |
| | AT&T Mobility II LLC DBA AT&T Mobility | \$0.00 | \$22,292.73 |
| | Atlassian Pty Ltd. | \$0.00 | \$3,456.00 |
| | Atmosphere Movers Inc. | \$0.00 | \$28,433.60 |
| | Bayou Title Inc. | \$0.00 | \$66,779,030.32 |
| | Beau Box Property Management LLC | \$0.00 | \$1,490.00 |
| | Blue Streak Technologies LLC | \$0.00 | \$9,600.00 |
| | CGI Technologies and Solutions | \$0.00 | \$5,006,360.44 |
| | Dell Marketing LP State & Local Governments | \$0.00 | \$77,470.51 |
| | Embarcadero Technologies | \$0.00 | \$2,373.48 |
| | Environ International Corp. | \$0.00 | \$0.00 |
| | Federal Express Corp. | \$0.00 | \$867.85 |
| | FGS Building Venture LLC | \$0.00 | \$209,689.54 |
| | First American Title Insurance Company of Louisiana | \$0.00 | \$92,164,433.96 |
| | Gannett River States Pub. Corp. DBA The Times, DBA Daily | \$0.00 | \$0.00 |
| | Global Data Systems Inc. | \$0.00 | \$49,229.31 |
| | Housing & Development Services, Inc. | (\$94.50) | \$1,177,637.58 |
| | ICF International Emergency Management, LLC | \$0.00 | \$43,680,872.04 |
| | | | |



| | InCircuit Development Corp. | \$0.00 | \$750.00 |
|-------|---|---------|--------------|
| | JAT Bureau of Protective Services & Management Inc. | \$0.00 | \$9,699.33 |
| | Louisiana Office of Telecommunications Management | \$0.00 | \$14,332.39 |
| | Metastorm Inc. | \$0.00 | \$17,717.70 |
| | Office Furniture World Inc. | \$0.00 | \$6,770.00 |
| | Office of Community Development (OCD), Disaster Recover | y\$0.00 | \$129,150.61 |
| | Office of Computing Services | \$0.00 | \$2,033.76 |
| | Proofpoint Inc. | \$0.00 | \$13,876.80 |
| | Reed Elsevier Inc. DBA Lexis-Nexis | \$0.00 | \$888.07 |
| | River Parish Security | \$0.00 | \$77.00 |
| | Secure Data Solutions Inc. | \$0.00 | \$2,781.28 |
| | Shaw Environmental, Inc. | \$0.00 | \$88,102.32 |
| | SHI International Inc. | \$0.00 | \$149,725.90 |
| | Shred It Dallas-New Orleans | \$0.00 | \$2,227.66 |
| | Solarwinds Inc. Solarwinds Worldwide LLC | \$0.00 | \$1,379.70 |
| | Specialty Sales & Service Inc. DBA Absolute Document | \$0.00 | \$833.60 |
| | Venyu Solutions Inc. | \$0.00 | \$580,620.98 |
| | Voyager Fleet Systems Inc. | \$0.00 | \$903.57 |
| | Worley Catastrophe Response | \$0.00 | \$31,113.00 |
| | Xerox Corp. | \$0.00 | \$17,576.41 |
| | Zoho Corp. | \$0.00 | \$6,444.00 |
| Matcl | n Contributed | \$0.00 | \$0.00 |
| | | | |

Activity Description:

Before the disaster, a large portion of very low income working families resided in single-family homes, &ldquodoubles&rdquo and small, multi-family buildings that were owned and operated by small-scale landlords. Many of these properties were underinsured or uninsured, and no longer available for occupancy. The state proposes to provide up to \$869,000,000 in financial assistance to small rental property owners so that they effectively might return an estimated 18,000 affordable and ready-to-be-occupied units to the rental housing market.

A portion of the funds (\$40 million) is set aside as a pilot program to assist in the creation of homeownership opportunities for renters and will be administered by the Louisiana Housing Finance Agency. The primary purposes of this incentive program is to enable small-scale rental properties to return to the market while limiting the amount of debt (and therefore debt service) required for the properties, so that the owners will be able to charge affordable rents. The program will, on a competitive basis, offer incentives in the form of forgivable loans to qualified owners who agree to offer apartments to be occupied by lower income households at affordable rents. Subsidies will be provided on a sliding scale, and the minimum subsidy will be provided for units made available at affordable market rents to households with incomes at or below 80% of median. The maximum amount of subsidy will go to units affordable to families with incomes at or below 50% of AMI. In addition to funding incentives for providing affordable units in small rental properties, the program will, where practical, make funds available to improve building design and make properties less susceptible to damage from natural events. In general, higher per unit amounts will be available to property owners who agree to offer lower rents to reflect the lower amount of rental income the properties will receive. The assistance will be offered as deferred payment loans at zero percent interest, due only upon resale of the property or failure to comply with the agreed-upon restrictions on rents and household incomes. The program will, on a competitive basis, provide zero interest gap financing to restore units that are rented at affordable rates.

Higher funding amounts, up to \$100,000 per unit are available to qualified landlords who agree to offer lower rents, with the maximum amount of subsidy going for larger rental units where rents are for families with incomes at or below 50% area median income. This program is planned to create 18,000 units - 8,100 Low and 5,400 Moderate income; 13,500 affordable units - 8,100 Low and 5,400 Moderate income; 1,500 assisted units occupied by the low income elderly; 600 units subsidized with project based rental assistance; 4,500 lead safe units; and 1,500 units which meet Sec. 504 accessibility standards.



Location Description:

Disaster affected parishes.

Activity Progress Narrative:

-1 Housing units were entered this quarter at HUD's request that the # Housing Units = # Households. The \$94.50 extra added last quarter was deleted from the expenditures this quarter. Laurie Brown Data Manager

Accomplishments Performance Measures

| | This Report Period | Cumulative Actual Total / Expected |
|-----------------|--------------------|------------------------------------|
| | Total | Total |
| # of Properties | 0 | 0/0 |
| | This Report Period | Cumulative Actual Total / Expected |
| | Total | Total |
| | | |

| # of Housing Units | -1 | 3565/2894 |
|-------------------------|----|-----------|
| # of Singlefamily Units | -1 | 3565/2894 |

Beneficiaries Performance Measures

| | This Report Period | | | Cumula | Cumulative Actual Total / Expected | | | |
|---------------------|--------------------|-----|-------|--------|------------------------------------|-----------|---------|--|
| | Low | Mod | Total | Low | Mod | Total L | ow/Mod% | |
| # of Households | 0 | 0 | 0 | 2014/0 | 1062/2572 | 3565/2894 | 86.28 | |
| # Renter Households | 0 | 0 | 0 | 2014/0 | 1062/2572 | 3565/2894 | 86.28 | |

Activity Locations

No Activity Locations found.

Other Funding Sources Budgeted - Detail

No Other Match Funding Sources Found

Other Funding Sources

No Other Funding Sources Found **Total Other Funding Sources**





Small TA - LMI (ETAS) Small TA - LMI (ETAS)

| Activitiy Category: | Activity Status: | | |
|---|--|----------------|--|
| Public services | Under Way | | |
| Project Number: | Project Title: | | |
| 0030 | Economic Development | | |
| Projected Start Date: | Projected End Date: | | |
| 09/15/2006 | 06/30/2010 | | |
| Benefit Type: Direct (Person) | Completed Activity Actual E | nd Date: | |
| National Objective: | Responsible Organization: | | |
| Low/Mod | Louisiana Department of Economic Development | | |
| Overall | Jul 1 thru Sep 30, 2011 | To Date | |
| Total Projected Budget from All Sources | N/A | \$3,675,023.18 | |
| Total Budget | \$0.00 | \$3,675,023.18 | |
| Total Obligated | \$0.00 | \$3,675,023.18 | |
| Total Funds Drawdown | \$0.00 | \$3,579,247.01 | |
| Program Funds Drawdown | \$0.00 | \$3,579,247.01 | |
| Program Income Drawdown | \$0.00 | \$0.00 | |

| Overall | Jul 1 thru Sep 30, 2011 | To Date |
|---|-------------------------|----------------|
| Total Projected Budget from All Sources | N/A | \$3,675,023.18 |
| Total Budget | \$0.00 | \$3,675,023.18 |
| Total Obligated | \$0.00 | \$3,675,023.18 |
| Total Funds Drawdown | \$0.00 | \$3,579,247.01 |
| Program Funds Drawdown | \$0.00 | \$3,579,247.01 |
| Program Income Drawdown | \$0.00 | \$0.00 |
| Program Income Received | \$0.00 | \$0.00 |
| Total Funds Expended | \$0.00 | \$2,542,934.93 |
| | | |
| Match Contributed | \$0.00 | \$0.00 |

Activity Description:

Firms to be assisted would be those located in the parishes in southeast and southwest Louisiana most affected by Katrina and Rita, including but not limited to those with substantial infrastructure damage. Because of the impacts of the storms, many firms need assistance in dealing with changed circumstances. Small firms in niche sectors such as fisheries, tourism, or the cultural economy may require unique assistance that can be provided by nonprofits with a proven track record within that sector. Through this program, technical assistance will be provided in areas such as business management, strategic planning, accounting, insurance, marketing, and legal. Similar to a technical assistance program created in New York after 9/11/2001, Louisiana will seek proposals from intermediaries, which would provide some form of technical assistance. The technical assistance may be provided to existing small firms, to entrepreneurs/persons seeking to start a new business to locate within and take advantage of opportunities in the most affected parishes, and/or provided in other ways that help address the unique needs for local/regional business recovery. The contracting agency will retain the right to select all or some of the applicants, reject any or all proposals, select all or fewer than all responding to the RFP as part of a consortia or partnership, allocate funds in any amount depending on the number and quality of the proposals, and negotiate any part(s) of any proposal. Respondent organizations will be encouraged to develop partnerships with other groups to provide a team that might serve a specific geographic area or specific type of company or industry.

Location Description:

Disaster affected parishes.

Activity Progress Narrative:



Accomplishments Performance Measures

| | This Report Period | Cumulative Actual Total / Expected |
|-----------------|--------------------|---|
| | Total | Total |
| # of Businesses | 0 | 1559/0 |

Beneficiaries Performance Measures

| | This | This Report Period | | Cumulative Actual Total / Expected | | | |
|--------------|------|--------------------|-------|------------------------------------|--------|----------|--------|
| | Low | Mod | Total | Low | Mod | Total Lo | w/Mod% |
| # of Persons | 0 | 0 | 0 | 0/0 | 2788/0 | 2788/0 | 100.00 |

Activity Locations

No Activity Locations found.

Other Funding Sources Budgeted - Detail

No Other Match Funding Sources Found

Other Funding Sources

No Other Funding Sources Found Total Other Funding Sources



Support HSG (HSHO) Support HSG (HSHO)

| Activitiy Category: | Activity Status: | | |
|--|--|-----------------|--|
| Public services | Under Way | | |
| Project Number: | Project Title: | | |
| 0040 | Public Services | | |
| Projected Start Date: | Projected End Date: | | |
| 05/30/2006 | 12/30/2016 | | |
| Benefit Type: Direct(HouseHold) | Completed Activity Actual End Date: | | |
| National Objective: | Responsible Organization: | | |
| Low/Mod | Louisiana Department of Health and Hospitals | | |
| Overall | Jul 1 thru Sep 30, 2011 | To Date | |
| Total Projected Budget from All Sources | N/A | \$46,750,000.00 | |
| Total Budget | \$0.00 | \$46,750,000.00 | |
| Total Obligated | \$0.00 | \$46,750,000.00 | |
| Total Funds Drawdown | \$2,645,174.52 | \$18,781,871.13 | |
| Program Funds Drawdown | \$2,645,174.52 | \$18,781,871.13 | |
| Program Income Drawdown | \$0.00 | \$0.00 | |
| Program Income Received | \$0.00 | \$0.00 | |
| Total Funds Expended | \$2,645,174.52 | \$19,027,787.22 | |
| Louisiana Department of Health and Hospitals | \$2,645,174.52 | \$19,027,787.22 | |
| Match Contributed | \$0.00 | \$0.00 | |

Activity Description:

HUD approved the release of funds for the Supportive Housing Services program; outlined in Action Plan One, Amendment 1; on May 30, 2006, to offer grants for Permanent Supportive Housing (PSH) which are designed to provide flexible, communitybased supportive services for special needs households linked to affordable rental housing units in community-integrated, noninstitutional settings. The Louisiana Department of Health and Hospitals (DHH) will serve as the lead agency for funding, administration, and monitoring of CDBG funds for the Grants. Grants will also be made to sub-recipient Local Lead Agencies designated by DHH and by the Louisiana Department of Social Services (DSS). The Local Lead Agencies will conduct outreach to identify individuals eligible for PSH, develop and maintain waiting lists, enter into agreements with providers of PSH units, pre-screen, prioritize and refer eligible individuals for PSH, and provide the necessary services. This program is planned to assist 3,000 low income people by providing them with new access to a service.

Location Description:

Disaster Affected Parishes.

Activity Progress Narrative:

333 new PSH households received services in the 3rd quarter of 2011. This brought the total number of households receiving assistance since the inception of the program to 3843. All of the households served have incomes below 30% AMI. Of the 333 households served 233 are female headed households. 151 of the households were served in the New Orleans Metro area. Of the 333 households served, 89 were homeless and 53 individuals were chronically homeless. As of the end of September 2011, (3rd quarter 2011) there are a total of 2131 female headed households served and 2442 served in the New Orleans Metro area. Since the beginning of the program 1004 homeless and 393 chronically homeless households have received supportive services. Eileen Fisher

Program Specialist



Accomplishments Performance Measures

| | This Report Period | Cumulative Actual Total / Expected | | |
|------------------------|--------------------|------------------------------------|--|--|
| | Total | Total | | |
| # of Public Facilities | 0 | 0/0 | | |

Beneficiaries Performance Measures

| | | This Report Peri | od | Cumula | tive Actual Tota | I / Expected | |
|-----------------|-----|------------------|-------|-----------|------------------|--------------|---------|
| | Low | Mod | Total | Low | Mod | Total L | ow/Mod% |
| # of Households | 339 | 0 | 339 | 3838/3000 | 5/0 | 3843/3000 | 100.00 |
| # of Persons | 0 | 0 | 0 | 0/0 | 0/0 | 0/0 | 0 |

Activity Locations

No Activity Locations found.

Other Funding Sources Budgeted - Detail

No Other Match Funding Sources Found

Other Funding Sources

No Other Funding Sources Found Total Other Funding Sources





Workforce (ERWT) Workforce (ERWT)

| Activitiy Category: | Activity Status: | | |
|---|-------------------------------------|-----------------|--|
| Public services | Under Way | | |
| Project Number: | Project Title: | | |
| 0030 | Economic Development | | |
| Projected Start Date: | Projected End Date: | | |
| 09/15/2006 | 03/31/2012 | | |
| Benefit Type: Direct (Person) | Completed Activity Actual End Date: | | |
| National Objective: | Responsible Organization: | | |
| Low/Mod | Louisiana Workforce Commission | | |
| Overall | Jul 1 thru Sep 30, 2011 | To Date | |
| Total Projected Budget from All Sources | N/A | \$38,000,000.00 | |
| Total Budget | \$0.00 | \$38,000,000.00 | |
| Total Obligated | \$0.00 | \$38,000,000.00 | |
| Total Funds Drawdown | \$165,284.96 | \$36,974,651.12 | |
| Program Funds Drawdown | \$165,284.96 | \$36,974,651.12 | |
| Program Income Drawdown | \$0.00 | \$0.00 | |
| Program Income Received | \$0.00 | \$0.00 | |
| Total Funds Expended | \$174,993.89 | \$36,987,163.01 | |
| Louisiana Workforce Commission | \$174,993.89 | \$36,987,163.01 | |
| Match Contributed | \$0.00 | \$0.00 | |

Activity Description:

Hurricanes Katrina and Rita dealt a devastating blow to the economic engine in South Louisiana. Approximately 360,000 Louisiana citizens are estimated to have been displaced outside of the State (LRA analysis of population estimates). Some 1.3 Million FEMA applicants were scattered across 50 states by Hurricane Katrina alone (FEMA). It is reported that approximately 18,000 businesses were severely damaged or destroyed, and 220,000 jobs are estimated to have been lost due to the hurricanes (BLS). The loss of jobs from the hurricanes impacted every sector from healthcare and construction to retail and tourism. The Recovery Workforce Training Program (RWTP) will address the loss of jobs and the re-employment of our workforce as a top priority in the recovery of the impacted areas and the long-term recovery of the State¿s overall economy. The program is centered on three inter-related factors critical to the recovery of Louisiana¿s economy: the return of the displaced workforce; the retention of the existing workforce; and a concerted effort to increase skills development for new jobs in sectors related to the immediate and long-term recovery and rebuilding efforts and the future of our economy. This program is planned to train 9,526 people total to be productive members of the workforce. 4,858 will be in the moderate income range.

Location Description:

Activity Progress Narrative:

Since the subrecipients completed training at the end of December 2010, the OCD and Louisiana Workforce Commission (LWC) have been working together to complete the closeout process of the Recovery Workforce Training Program (RWTP). The LWC has completed their review of the closeout packets received from the subrecipients and they submitted them to the Office of Community Development for review. The OCD was originally going to review a 20% sample of the closeout packets, but after the initial review, the OCD found there were considerable errors, inconsistencies and forms were incomplete in the files; therefore the OCD decided to perform a 100% review of the closeout packets approved by the LWC. The LWC has been informed of the errors contained in the packets and is working with the subs to make the necessary amendments. The LWC



stopped charging time to the RWT Program on September 16, 2011, and will submit their final Administration Draw by October 14, 2011 for their final payment. Once these steps are complete, the entire program will be ready for preliminary closeout, pending the final report from HUD on the 2009 HUD OIG Report on Ineligible and Unsupported Costs and a review of subrecipients&rsquo FY2011 A-133 audits.

Lauren Tichenor Economic Development Program Manager 225.219.9600

Accomplishments Performance Measures

| | This Report Period | Cumulative Actual Total / Expected |
|---------------------------------|--------------------|---|
| | Total | Total |
| # of Public Facilities | 0 | 0/0 |
| # of Businesses | 0 | 0/0 |
| # of Non-business Organizations | 0 | 0/0 |

Beneficiaries Performance Measures

| | Thi | This Report Period | | Cumulative Actual Total / Expected | | | |
|--------------|-----|--------------------|-------|---|---------|----------|--------|
| | Low | Mod | Total | Low | Mod | Total Lo | w/Mod% |
| # of Persons | 0 | 0 | 0 | 0/0 | 22673/0 | 28632/0 | 79.19 |

Activity Locations

No Activity Locations found.

Other Funding Sources Budgeted - Detail

No Other Match Funding Sources Found

| Other | Funding | Sources |
|-------|---------|---------|
|-------|---------|---------|

No Other Funding Sources Found Total Other Funding Sources

Monitoring, Audit, and Technical Assistance

| Event Type | This Report Period | To Date |
|--|--------------------|---------|
| Monitoring, Audits, and Technical Assistance | 23 | 114 |
| Monitoring Visits | 0 | 0 |
| Audit Visits | 0 | 0 |
| Technical Assistance Visits | 38 | 178 |
| Monitoring/Technical Assistance Visits | 0 | 0 |
| Report/Letter Issued | 0 | 13 |



