Grantee: Louisiana

Grant: B-13-DS-22-0001

July 1, 2017 thru September 30, 2017 Performance Report





Grant Number: B-13-DS-22-0001	Obligation Date:	Award Date:
Grantee Name: Louisiana	Contract End Date: 02/11/2016	Review by HUD: Reviewed and Approved
Grant Award Amount: \$64,379,084.00	Grant Status: Active	QPR Contact: John Armstrong
LOCCS Authorized Amount: \$59,063,310.00	Estimated PI/RL Funds:	

\$64,379,084.00

Total Budget:

Disasters:

Declaration Number

No Disasters Found

Narratives

Disaster Damage:

The severe storms brought on by Hurricane Isaac caused damage to housing, infrastructure and businesses across the southern region of the state, as well as massive power outages to more than 900,000 homes and businesses. The storms also caused severe flooding due to storm surge in coastal parishes, as well as heavy rainfall and backflow along inland waterways. Isaac's highest storm surge levels were reported to be between eight and 10 feet in Southeast Louisiana.

Specifically, Hurricane Isaac caused significant flooding in most of St. John the Baptist Parish and the vast majority of Plaquemines Parish below the Town of Belle Chasse. These two parishes were designated eligible for Individual Assistance (IA) by the Federal Emergency Management Agency (FEMA) based on aerial reconnaissance identifying vast areas of flooding. An estimated 7,000 homes in St. John the Baptist Parish - which is bisected by the Mississippi River - flooded during and after Hurricane Isaac. Plaquemines Parish experienced overtopped levees and flooding as the storm moved over the area's marshland, fishing communities, oil refineries and shipping lanes.

Additionally, storm surge from Lake Pontchartrain caused significant flooding in the southern portions of St. Tammany, Tangipahoa and Livingston parishes, particularly in the City of Slidell in St. Tammany, as well as the Lake Catherine area of Orleans Parish. Isaac's winds and rain battered Jefferson Parish and Orleans Parish for several hours, dumping 20 inches of rain on these heavily populated areas. Other parishes indicated localized flooding due to either the duration of rainfall or the high water in Lake Maurepas.

In total, Hurricane Isaac caused more than 2,700 individuals to relocate to emergency shelter sites. These sites were operated by the American Red Cross (ARC), the state, parishes and faith-based organizations. Federal medical sites were established to serve individuals with medical needs. As an indicator of the extent of damage done in St. John the Baptist Parish, the final emergency shelter in the parish closed on September 23, more than three weeks after Isaac's landfall.

Recovery Needs:

Combining the unmet needs analyses across housing, economic and infrastructure sectors, the state estimates in excess of \$1.075 billion in remaining unmet needs, with \$914 million in housing need, \$47.2 million in economic need and \$114.4 million in infrastructure need. The top 10 parishes, by need, per this analysis are: Jefferson (\$189.3 million), St. John the Baptist (\$143.2 million), Orleans (\$133.7 million), Plaquemines (\$95.8 million), Tangipahoa (\$76.8 million), St. Tammany (\$68.7 million), Livingston (\$51.3 million), Lafourche (\$38.2 million), Terrebonne (\$36.6 million) and St. Bernard (\$36.1 million). The state will provide separate allocations to St. John the Baptist and Plaquemines parishes, which are the top two most impacted parishes that did not receive allocations as entitlement communities. Additionally, the state will set aside funds to address remaining needs illustrated in the remaining impacted parishes. The state may do this through smaller allocations to those individual parishes or through state-run programs encompassing them as a group.

Housing:

Statewide, 29 parishes reported damages to owner-occupied households, and 26 parishes reported damages to renter households. Outside of St. John the Baptist and Plaquemines parishes, which are discussed in greater detail below, the most instances of reported damage were found in those entitlement communities receiving their own CDBG-DR allocations. However, the state is concerned about unmet needs in other, more rural parishes. As of July 2013, the FEMA IA program had distributed in excess of \$136.3 million in grants to homeowners for repairs and rebuilding in the parish, with 314 households receiving the maximum amount of grant funds available.



In St. John the Baptist Parish, more than 48 percent of households reported some level of damage, including 46 percent of the parish's owneroccupied household population and 57 percent of the parish's renter household population. However, because it is by far the largest population center in the parish and it experienced extensive flooding, the majority of owner-occupied and renter household damage was centralized in LaPlace, with 4,386 owner-occupied households and 1,499 renter households reporting some level of verified damage. Additionally, LaPlace also had the highest concentration of reported damages, with 53 percent of the owner-occupied population and 72 percent of the renter household population with verified damages.

In Plaquemines Parish, 41 percent of the parish's households reported some level of damage, including 46 percent of the parish's owneroccupied household population and 24 percent of the parish's renter household population. However, it is important to note the parish's most extensive flooding occurred in communities outside of the parish's CDPs, specifically Braithwaite. Braithwaite accounts for almost half of the owner-occupied damaged households in "Rest of Parish," and, due to the high levels of damage there, Braithwaite alone accounts for 70 percent of the FEMA verified loss in dollars. Outside of this area, the highest concentrations of damage were located in the Buras-Triumph area (94 percent of households reporting damage), Port Sulphur (87 percent of households reporting damage) and Empire (80 percent of hll, it is important to note the vst mer, Belle Chasse. Much of the own

Recovery Needs:

ether accounted for more than 93 percent of all owner-occupied instances of damage.

Economic Development:

Statewide, using SBA disaster loan data, and reported 35 percent disaster loan approval rate, the state estimates total business damage to be in excess of \$72.6 million. As expected, many of these damages were reported in the state's known clusters of economic activity, notably in Jefferson and Orleans parishes. However, estimated damages in St. John the Baptist, St. Tammany, St. Bernard, Plaquemines and Tangipahoa parishes are notable given their relative absence of economic hubs comparable to those found in Jefferson or Orleans. As such, from a community development perspective, a higher concentration of businesses was likely impacted in these areas and may need to be prioritized in future program design.

In St. John the Baptist Parish, SBA approved a total of 58 disaster business loans, worth more than \$4 million in loan disbursements. This accounts for approximately 11 percent of the 552 loans approved statewide and 16 percent of statewide loan disbursements. Accounting for SBA's reported 35 percent approval rate, the state estimates more than \$11 million in Isaac-related business damages in St. John the Baptist Parish. Industries with the highest levels of estimated damage were lessors of residential buildings and dwellings (\$4.7 million estimated damage).

In Plaquemines Parish, SBA approved a total of 25 disaster business loans, more than \$1.3 million in loan disbursements. This accounts for slightly more than 4.5 percent of the 552 loans approved statewide and more than 5.3 percent of statewide loan disbursements. Again, accounting for SBA's reported 35 percent approval rate, the state estimates a total of \$3.8 million in Isaac-related business damages in Plaquemines Parish. As in St. John the Baptist, lessors of residential buildings and dwellings were estimated to have high proportions of damage (\$1.8 million). The state is also mindful of damages estimated to have been incurred by the fishing industry (\$712,000), especially given that industry's relative importance within the greater Plaquemines economy.

Infrastructure:

Statewide, unmet infrastructure need is calculated by using the total 25 percent PA cost share, exceeding \$114 million, since this represents the remaining local obligation for infrastructure repairs once insurance and FEMA PA are considered. The rationale for this is simple: as Isaacimpacted areas that had been adversely impacted by previous storms, any fiscal obligation incurred on account of Isaac actively prevents a parish from investing in projects designed to make that parish more sustainable and resilient as it encounters future weather events. Examples of this include those parishes with the largest PA cost shares: Plaquemines (\$27.0 million), Orleans (\$12.7 million), St. John the Baptist (\$11.7 million) and Jefferson (\$11.0 million). Therefore, as part of a safe, sound rebuilding effort designed to mitigate future losses, the state believesitisintheinterestofgovernment at all levels - local, state and national - to consider the full, category AthroughGcostshareasunmetinfrastructureneeds.

In St. John the BaptistParish, FEMAPA obligations in a remore widely distributed by category than most other affected pa

Recovery Needs:

rishes, with more than \$17.9 million of obligations in categories A and B, resulting in a 25 percent cost share of more than \$4.4 million, and more than \$28.8 million of obligations in categories C through G, resulting in a 25 percent cost share of more than \$7.2 million. Notably, the parish suffered damage to at least three area schools - Lake Pontchartrain Elementary, West St. John High School and East St. John High School - and a fire house. Combined, the parish has more than \$46.8 million in obligations, resulting in a 25 percent cost share in excess of \$11.7 million. In addition to the cost share, the parish will likely incur additional costs to upgrade infrastructure. This will drain resources from the parish that would otherwise be available for infrastructure maintenance and other needed improvements.

In Plaquemines Parish, the vast majority of PA obligations are in categories A and B, debris removal and emergency protective measures. Obligations for these two categories exceed \$83.9 million, resulting in a 25 percent cost share of more than \$20.9 million. These projects include emergency levee repairs and water control measures. Additionally, the parish had more than \$13.4 million of obligations in category E, public buildings and contents. In total, Plaquemines had more than \$108 million in obligations for categories A through G, resulting in a cost share of more than \$27 million. The burden of this cost share, combined with other FEMA-ineligible costs, divert critical resources from other critical infrastructure projects, particularly levees, drainage projects and other water control measures, which are critical to the long-term viability of the parish.



Overall Total Projected Budget from All Sources	This Report Period N/A	To Date \$63,776,727.44
Total Budget	\$11,834,991.35	\$63,776,727.44
Total Obligated	\$11,634,991.35	\$50,685,820.44
Total Funds Drawdown	\$5,875,277.41	\$34,541,375.54
Program Funds Drawdown	\$5,875,277.41	\$34,541,375.54
Program Income Drawdown	\$0.00	\$0.00
Program Income Received	\$0.00	\$0.00
Total Funds Expended	\$5,902,464.47	\$34,413,570.68
Most Impacted and Distressed Expended	\$5,461,931.21	\$5,461,931.21
Match Contributed	\$0.00	\$0.00

Progress Toward Required Numeric Targets

Requirement	Target	Actual
Overall Benefit Percentage (Projected)		74.74%
Overall Benefit Percentage (Actual)		78.47%
Minimum Non-Federal Match	\$0.00	\$0.00
Limit on Public Services	\$9,656,862.60	\$0.00
Limit on Admin/Planning	\$12,875,816.80	\$1,403,180.88
Limit on State Admin	\$3,218,954.20	\$1,378,960.64
Most Impacted and Distressed Threshold (Projected)	\$0.00	\$51,552,932.08

Overall Progress Narrative:

Overall Progress Narrative 2017:

In Quarter 3, LHC and OCD-DRU continued to provide technical assistance to Plaquemines and St. John the Baptist Parish Housing Programs as they continued with construction for households. LHC and OCD-DRU continued to assist parishes as they drew down funds for the Hazard Mitigation Assistance Cost-Share for LMI Households program.

St. John the Baptist Parish

This quarter, 23 households were served. The parish continues to provide construction to eligible households for their Housing Programs. The properties identified in the Demo and Clearance Program have completed the Program Wide Environmental Review and are scheduled to begin demolition. The Parish is currently going through the required 30-day advertisement period for the Demo and Clearance Program. The Small Business Grant and Loan Program drawdowns during this quarter were for direct costs and project delivery associated with the last group of approved loans in this program.

Plaquemines Parish

Homeowner Assistance: This quarter, kickoff meetings, contractor signing meetings, and damage assessments and construction continued, as well as eligible expenses paid for displaced applicants and project delivery.

Elevation Cost-Share: This quarter, eligible expenses were paid for the elevation process, displaced applicants, and project delivery.



Parish Programs

HMA Cost-Share for LMI Households: This quarter, LHC continued to provide technical assistance to Lafourche, Livingston, St. Martin, Terrebonne and Washington Parishes as they continued to process applicant files.

Parish Recovery Priority Projects: This quarter, OCD-DRU provided technical assistance to Tangipahoa and Livingston parishes for the remainder of their program allocations.

Homeowner Repair Program

Drawdowns during this quarter were for construction costs of three projects and project delivery costs for the rehabilitation program.

Isaac Guidelines/Policies

OCD-DRU continued to keep grantees abreast of regulatory requirements and new state/OCD-DRU policy and procedural requirements via direct e-mails, with attachments, or OCD-DRU's E-Blast system which goes out to all Katrina/Rita, Gustav/Ike and Isaac grantees.

Project Summary

Project #, Project Title	This Report Period	To Date	
	Program Funds Drawdown	Project Funds Budgeted	Program Funds Drawdown
3060-R01, State Admin and Planning-R1	\$0.00	\$726,908.63	\$726,908.63
3060-R02, State Admin and Planning-R2	\$0.00	\$25,041.64	\$25,041.64
3060-R04, State Admin and Planning-R4	\$0.00	\$101,211.91	\$101,211.91
3060-R06, State Admin and Planning-R6	\$0.00	\$73,349.26	\$73,349.26
3060-R10, State Admin and Planning-R10	\$79,191.73	\$2,128,788.06	\$313,014.94
3061-R01, St. John the Baptist Allocation-R1	\$0.00	\$56,806.87	\$56,806.87
3061-R02, St. John the Baptist Allocation-R2	\$0.00	\$1,942,520.96	\$1,942,520.96
3061-R04, St. John the Baptist Allocation-R4	\$0.00	\$497,623.16	\$497,623.16
3061-R05, St. John the Baptist Allocation-R5	\$0.00	\$607,731.09	\$607,731.09
3061-R06, St. John the Baptist Allocation-R6	\$3,947,764.27	\$17,975,505.00	\$10,346,807.52
3061-R10, St. John the Baptist Allocation-R10	\$257,600.42	\$1,004,000.00	\$684,912.98
3061-R11, St. John the Baptist Allocation-R11	\$0.00	\$5,000,000.00	\$5,000,000.00
3061-R14, St. John The Baptist Allocation-R14	\$0.00	\$5,565,000.00	\$0.00
3062-R01, Plaquemines Parish Allocation - R1	\$0.00	\$284.50	\$284.50
3062-R02, Plaquemines Parish Allocation-R2	\$0.00	\$328,715.50	\$328,715.50
3062-R03, Plaquemines Parish Allocation-R3	\$0.00	\$800,000.00	\$800,000.00
3062-R07, Plaquemines Parish Allocation-R7	\$237,315.63	\$2,083,025.00	\$1,241,118.37
3062-R09, Plaquemines Parish Allocation-R9	\$555,080.02	\$3,000,000.00	\$2,983,549.22
3062-R12, Plaquemines Parish Allocation-R12	\$439,357.95	\$5,500,000.00	\$1,018,669.73
3062-R13, Plaquemines Parish Allocation-R13	\$0.00	\$7,191,720.00	\$0.00
3063-R02, State Programs-R2	\$0.00	\$6,429,721.90	\$6,429,721.90
3063-R04, State Programs-R4	\$0.00	\$484,562.93	\$484,562.93
3063-R05, State Programs-R5	\$0.00	\$104,768.91	\$104,768.91
3063-R06, State Programs-R6	\$105,480.58	\$207,431.09	\$105,480.58





3063-R08, State Programs-R8	\$38,289.81	\$728,109.61	\$434,306.53
3063-R10, State Programs-R10	\$0.00	\$598.35	\$598.35
3063-R12, State Programs-R12	\$0.00	\$270,356.14	\$18,473.06
3063-R13, State Programs-R13	\$215,197.00	\$1,520,490.07	\$215,197.00



Activities

Project # / Title: 3060-R10 / State Admin and Planning-R10

Grantee Activity Number:65TADM1010 - State Administration - R10Activity Title:State Administration - R10

Activitiy Category:	Activity Status:
Administration	Under Way
Project Number:	Project Title:
3060-R10	State Admin and Planning-R10
Projected Start Date:	Projected End Date:
06/01/2013	04/05/2018
Benefit Type: ()	Completed Activity Actual End Date:
National Objective:	Responsible Organization:
N/A	Office of Community Development (OCD), Disaster

Overall	Jul 1 thru Sep 30, 2017	To Date
Total Projected Budget from All Sources	N/A	\$2,117,788.06
Total Budget	(\$10,000.00)	\$2,117,788.06
Total Obligated	(\$10,000.00)	\$2,117,788.06
Total Funds Drawdown	\$78,892.45	\$312,132.82
Program Funds Drawdown	\$78,892.45	\$312,132.82
Program Income Drawdown	\$0.00	\$0.00
Program Income Received	\$0.00	\$0.00
Total Funds Expended	\$80,266.59	\$313,761.31
Office of Community Development (OCD), Disaster	\$80,266.59	\$313,761.31
Most Impacted and Distressed Expended	\$0.00	\$0.00
Match Contributed	\$0.00	\$0.00

Activity Description:

This activity is for overall state administration of the Isaac D-CDBG grant.

Location Description:

Across the affected and declared parishes from Isaac in the state

Activity Progress Narrative:

Drawdown in this quarter went towards providing the State's administrative support functions for the St. John the Baptist and Plaquemines Parish programs, as well as the statewide Hazard Mitigation Assistance Cost-Share and Homeowner Repair programs.



Accomplishments Performance Measures

No Accomplishments Performance Measures

Beneficiaries Performance Measures No Beneficiaries Performance Measures found.

Activity Locations No Activity Locations found.

Other Funding Sources Budgeted - Detail

No Other Match Funding Sources Found

Other Funding Sources

No Other Funding Sources Found Total Other Funding Sources



65TITA1010 - State Technical Assistance - R10

Activity Title:

Activitiy Category: Planning Project Number: 3060-R10 Projected Start Date: 06/01/2013 Benefit Type: Area () National Objective: N/A

State Technical Assistance - R10

Activity Status: Under Way Project Title: State Admin and Planning-R10 Projected End Date: 04/05/2018 Completed Activity Actual End Date:

Responsible Organization: Office of Community Development (OCD), Disaster

Overall	Jul 1 thru Sep 30, 2017	To Date
Total Projected Budget from All Sources	N/A	\$11,000.00
Total Budget	\$10,000.00	\$11,000.00
Total Obligated	\$10,000.00	\$11,000.00
Total Funds Drawdown	\$299.28	\$882.12
Program Funds Drawdown	\$299.28	\$882.12
Program Income Drawdown	\$0.00	\$0.00
Program Income Received	\$0.00	\$0.00
Total Funds Expended	\$299.28	\$882.12
Office of Community Development (OCD), Disaster	\$299.28	\$882.12
Most Impacted and Distressed Expended	\$0.00	\$0.00
Match Contributed	\$0.00	\$0.00

Activity Description:

This activity is for overall technical assistance provided to grantees by the state for the establishment of recovery plans from Isaac.

Location Description:

In the affected and presidentially declared parishes from Isaac in the state

Activity Progress Narrative:

Drawdown in this quarter was for Technical Assistance provided by OCD-DRU Staff to a sub-grantee, St. John the Baptist Parish.

Accomplishments Performance Measures

No Accomplishments Performance Measures



No Beneficiaries Performance Measures found.

Activity Locations

No Activity Locations found.

Other Funding Sources Budgeted - Detail

No Other Match Funding Sources Found

Other Funding Sources No Other Funding Sources Found Total Other Funding Sources Amount

Project # / Title: 3061-R06 / St. John the Baptist Allocation-R6

Grantee Activity Number:	48USJB1006 - St. John - Admin - R6
Activity Title:	St. John the Baptist - Administration - R6

Activitiy Category:	Activity Status:
Administration	Under Way
Project Number:	Project Title:
3061-R06	St. John the Baptist Allocation-R6
Projected Start Date:	Projected End Date:
07/13/2015	09/01/2019
Benefit Type: ()	Completed Activity Actual End Date:
National Objective:	Responsible Organization:
N/A	St. John the Baptist Parish

Jul 1 thru Sep 30, 2017	To Date
N/A	\$13,359.24
\$0.00	\$13,359.24
\$0.00	\$13,359.24
\$12,133.15	\$13,359.24
\$12,133.15	\$13,359.24
\$0.00	\$0.00
\$0.00	\$0.00
\$12,133.15	\$13,359.24
\$12,133.15	\$13,359.24
	N/A \$0.00 \$12,133.15 \$12,133.15 \$0.00 \$0.00 \$12,133.15



Most Impacted and Distressed Expended	\$12,133.15	\$12,133.15
Match Contributed	\$0.00	\$0.00

Activity Description:

Allocation #3 for overall administrative expenses for St. John the Baptist's allocation.

Location Description:

St. John the Baptist Parish

Activity Progress Narrative:

Drawdown in this quarter provided administrative support for the various St. John the Baptist Parish programs.

Accomplishments Performance Measures

No Accomplishments Performance Measures

Beneficiaries Performance Measures

No Beneficiaries Performance Measures found.

Activity Locations

No Activity Locations found.

Other Funding Sources Budgeted - Detail

No Other Match Funding Sources Found

Other Funding Sources No Other Funding Sources Found Total Other Funding Sources





Grantee Activity Number: Activity Title:

48USJB1109 - Home Rehab LMI 3 -St.John St. John - Home Rehab LMI 3- 48USJB1109

Activitiy Category: Rehabilitation/reconstruction of residential structures Project Number: 3061-R06 Projected Start Date: 07/13/2015 Benefit Type: Direct (HouseHold)

National Objective: Low/Mod

Activity Status: Under Way Project Title: St. John the Baptist Allocation-R6 Projected End Date: 09/01/2019 Completed Activity Actual End Date:

Responsible Organization: St. John the Baptist Parish

Overall Total Projected Budget from All Sources	Jul 1 thru Sep 30, 2017 N/A	To Date \$8,601,872.02
Total Budget	\$4,477,037.88	\$8,601,872.02
Total Obligated	\$4,477,037.88	\$8,601,872.02
Total Funds Drawdown	\$2,238,345.06	\$6,208,957.82
Program Funds Drawdown	\$2,238,345.06	\$6,208,957.82
Program Income Drawdown	\$0.00	\$0.00
Program Income Received	\$0.00	\$0.00
Total Funds Expended	\$2,238,345.06	\$6,208,957.82
St. John the Baptist Parish	\$2,238,345.06	\$6,208,957.82
Most Impacted and Distressed Expended	\$2,238,345.06	\$2,238,345.06
Match Contributed	\$0.00	\$0.00

Activity Description:

3rd allocation for homeowner rehabilitation program for St. John the Baptist Parish

Location Description:

Throughout St. John the Baptist Parish

Activity Progress Narrative:

Drawdown during this quarter was for construction and retainage invoices for the rehabilitation project.

Accomplishments Performance Measures

	This Report Period	Cumulative Actual Total / Expected
	Total	Total
# of Housing Units	17	73/165
# of Singlefamily Units	17	73/165



	т	This Report Period		Cumula	Cumulative Actual Total / Expected		
	Low	Mod	Total	Low	Mod	Total	Low/Mod
# of Households	11	6	17	46/0	27/165	73/165	100.00
# Owner Households	11	6	17	46/0	27/165	73/165	100.00

Activity Locations

No Activity Locations found.

Other Funding Sources Budgeted - Detail No Other Match Funding Sources Found

Other Funding Sources

No Other Funding Sources Found Total Other Funding Sources



Grantee Activity Number: Activity Title:

48USJB1110 - Home Rehab UN 3 - St. John St. John - Home Rehab UN 3 - 48USJB1110

Activitiy Category: Rehabilitation/reconstruction of residential structures Project Number: 3061-R06 Projected Start Date: 07/13/2015 Benefit Type: Direct (HouseHold)

National Objective: Urgent Need

Activity Status: Under Way Project Title: St. John the Baptist Allocation-R6 Projected End Date: 09/01/2019 Completed Activity Actual End Date:

Responsible Organization: St. John the Baptist Parish

Overall	Jul 1 thru Sep 30, 2017	To Date
Total Projected Budget from All Sources	N/A	\$2,661,599.14
Total Budget	\$1,558,904.16	\$2,661,599.14
Total Obligated	\$1,558,904.16	\$2,661,599.14
Total Funds Drawdown	\$1,019,426.00	\$1,960,950.11
Program Funds Drawdown	\$1,019,426.00	\$1,960,950.11
Program Income Drawdown	\$0.00	\$0.00
Program Income Received	\$0.00	\$0.00
Total Funds Expended	\$1,044,238.92	\$1,985,763.03
St. John the Baptist Parish	\$1,044,238.92	\$1,985,763.03
Most Impacted and Distressed Expended	\$1,044,238.92	\$1,044,238.92
Match Contributed	\$0.00	\$0.00

Activity Description:

3rd allocation for homeowner rehabilitation program in St. John the Baptist Parish

Location Description:

throughout St. John the Baptist Parish

Activity Progress Narrative:

Drawdown during this quarter was for construction and retainage invoices for the rehabilitation project. Additionally, \$24,812.92 was returned as part of a previous HUD finding.

Accomplishments Performance Measures

	This Report Period	Cumulative Actual Total / Expected
	Total	Total
# of Housing Units	5	19/0
# of Singlefamily Units	5	19/0



	This Report Period		Cumulative Actual Total / Expected				
	Low	Mod	Total	Low	Mod	Total	Low/Mod
# of Households	0	0	5	0/0	0/0	19/0	0.00
# Owner Households	0	0	5	0/0	0/0	19/0	0.00

Activity Locations

No Activity Locations found.

Other Funding Sources Budgeted - Detail

No Other Match Funding Sources Found

Other Funding Sources

No Other Funding Sources Found Total Other Funding Sources



Grantee Activity Number: Activity Title:

48USJB1111 - Elevation LMI 3 - St. John St. John - Elevation LMI 3 - 48USJB1111

Activitiy Category: Rehabilitation/reconstruction of residential structures Project Number: 3061-R06 Projected Start Date: 07/13/2015 Benefit Type:

Direct (HouseHold)

National Objective: Low/Mod

Activity Status: Under Way Project Title: St. John the Baptist Allocation-R6 Projected End Date: 09/01/2019 Completed Activity Actual End Date:

Responsible Organization: St. John the Baptist Parish

Overall Total Projected Budget from All Sources	Jul 1 thru Sep 30, 2017 N/A	To Date \$2,555,427.10
Total Budget	\$2,146,717.53	\$2,555,427.10
Total Obligated	\$2,146,717.53	\$2,555,427.10
Total Funds Drawdown	\$188,112.58	\$563,509.57
Program Funds Drawdown	\$188,112.58	\$563,509.57
Program Income Drawdown	\$0.00	\$0.00
Program Income Received	\$0.00	\$0.00
Total Funds Expended	\$188,112.58	\$563,509.57
St. John the Baptist Parish	\$188,112.58	\$563,509.57
Most Impacted and Distressed Expended	\$188,112.58	\$188,112.58
Match Contributed	\$0.00	\$0.00

Activity Description:

Allocation #3 for housing elevation program in St. John the Baptist Parish.

Location Description:

Throughout St. John the Baptist Parish.

Activity Progress Narrative:

Drawdown during this quarter was for construction and retainage invoices for the elevation project.

Accomplishments Performance Measures

	This Report Period	Cumulative Actual Total / Expected
	Total	Total
# of Housing Units	1	1/8
# of Singlefamily Units	1	1/8



	This Report Period		Cumula	Cumulative Actual Total / Expected			
	Low	Mod	Total	Low	Mod	Total	Low/Mod
# of Households	0	1	1	0/0	1/8	1/8	100.00
# Owner Households	0	1	1	0/0	1/8	1/8	100.00

Activity Locations

No Activity Locations found.

Other Funding Sources Budgeted - Detail No Other Match Funding Sources Found

Other Funding Sources

No Other Funding Sources Found Total Other Funding Sources



Grantee Activity Number: Activity Title:

48USJB1115- Elevation UN 3 - St. John St. John - Elevation UN 3 - 48USJB1115

Activitiy Category: Rehabilitation/reconstruction of residential structures Project Number: 3061-R06 Projected Start Date: 07/13/2015 Benefit Type: Direct (HouseHold)

National Objective: Urgent Need

Activity Status: Under Way Project Title: St. John the Baptist Allocation-R6 Projected End Date: 09/01/2019 Completed Activity Actual End Date:

Responsible Organization: St. John the Baptist Parish

Overall	Jul 1 thru Sep 30, 2017	To Date
Total Projected Budget from All Sources	N/A	\$715,572.51
Total Budget	\$715,572.51	\$715,572.51
Total Obligated	\$715,572.51	\$715,572.51
Total Funds Drawdown	\$376,276.50	\$376,276.50
Program Funds Drawdown	\$376,276.50	\$376,276.50
Program Income Drawdown	\$0.00	\$0.00
Program Income Received	\$0.00	\$0.00
Total Funds Expended	\$376,276.50	\$376,276.50
St. John the Baptist Parish	\$376,276.50	\$376,276.50
Most Impacted and Distressed Expended	\$376,276.50	\$376,276.50
Match Contributed	\$0.00	\$0.00

Activity Description:

Allocation #3 for housing elevation program for St. John the Baptist Parish

Location Description:

Throughout St. John the Baptist parish

Activity Progress Narrative:

Drawdown during this quarter was for construction and retainage invoices for the elevation project.

Accomplishments Performance Measures

	This Report Period	Cumulative Actual Total / Expected
	Total	Total
# of Housing Units	0	0/0
# of Singlefamily Units	0	0/0



		This Report Period		Cumula	Cumulative Actual Total / Expected		
	Low	Mod	Total	Low	Mod	Total	Low/Mod
# of Households	0	0	0	0/0	0/0	0/0	0
# Owner Households	0	0	0	0/0	0/0	0/0	0

Activity Locations

No Activity Locations found.

Other Funding Sources Budgeted - Detail No Other Match Funding Sources Found

Other Funding Sources

No Other Funding Sources Found Total Other Funding Sources



Grantee Activity Number: Activity Title:

48USJB1503 - Sm Rental LMI 3 - St. John St. John - Sm Rental LMI 3 - 48USJB1503

Activitiy Category: Rehabilitation/reconstruction of residential structures Project Number: 3061-R06 Projected Start Date: 07/13/2015 Benefit Type: Direct (HouseHold)

National Objective: Low/Mod

Activity Status: Under Way Project Title: St. John the Baptist Allocation-R6 Projected End Date: 09/01/2019 Completed Activity Actual End Date:

Responsible Organization: St. John the Baptist Parish

Overall	Jul 1 thru Sep 30, 2017	To Date
Total Projected Budget from All Sources	N/A	\$2,259,611.29
Total Budget	\$1,974,644.27	\$2,259,611.29
Total Obligated	\$1,974,644.27	\$2,259,611.29
Total Funds Drawdown	\$113,470.98	\$355,819.74
Program Funds Drawdown	\$113,470.98	\$355,819.74
Program Income Drawdown	\$0.00	\$0.00
Program Income Received	\$0.00	\$0.00
Total Funds Expended	\$113,470.98	\$355,819.74
St. John the Baptist Parish	\$113,470.98	\$355,819.74
Most Impacted and Distressed Expended	\$113,470.98	\$113,470.98
Match Contributed	\$0.00	\$0.00

Activity Description:

3rd allocation for Small Rental Rehabilitaiton Program in St. John the Baptist Parish

Location Description:

Throughout St. John the Baptist Parish

Activity Progress Narrative:

Drawdown during this quarter was for construction invoices for the small rental rehabilitation project.

Accomplishments Performance Measures

No Accomplishments Performance Measures



No Beneficiaries Performance Measures found.

Activity Locations

No Activity Locations found.

Other Funding Sources Budgeted - Detail

No Other Match Funding Sources Found

Other Funding Sources No Other Funding Sources Found Total Other Funding Sources



Activity Title:

St. John - Demo and Clearance - SB - 48USJB1703

Activitiy Category:	Activity Status:
Clearance and Demolition	Under Way
Project Number:	Project Title:
3061-R06	St. John the Baptist Allocation-R6
Projected Start Date:	Projected End Date:
07/13/2015	09/01/2019
Benefit Type: Direct(HouseHold)	Completed Activity Actual End Date:
National Objective:	Responsible Organization:
Slums and Blight	St. John the Baptist Parish

Overall	Jul 1 thru Sep 30, 2017	To Date
Total Projected Budget from All Sources	N/A	\$300,129.16
Total Budget	\$258,115.00	\$300,129.16
Total Obligated	\$258,115.00	\$300,129.16
Total Funds Drawdown	\$0.00	\$0.00
Program Funds Drawdown	\$0.00	\$0.00
Program Income Drawdown	\$0.00	\$0.00
Program Income Received	\$0.00	\$0.00
Total Funds Expended	\$0.00	\$0.00
St. John the Baptist Parish	\$0.00	\$0.00
Most Impacted and Distressed Expended	\$0.00	\$0.00
Match Contributed	\$0.00	\$0.00

Activity Description:

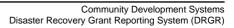
This Program is designed to revitalize neighborhoods by clearing out damaged or destroyed residential units that have a negative impact on the community and to leave land that can be returned to commerce. Initial obligation of funds are for program design serving the national objective of Slum and Blight.

Location Description:

Throughout St. John the Baptist Parish

Activity Progress Narrative:

Activity during this quarter was the result of obligation and deobligation of funds. There were no drawdowns during this quarter.





Accomplishments Performance Measures

No Accomplishments Performance Measures

Beneficiaries Performance Measures

No Beneficiaries Performance Measures found.

Activity Locations

No Activity Locations found.

Other Funding Sources Budgeted - Detail

No Other Match Funding Sources Found

Other Funding Sources No Other Funding Sources Found Total Other Funding Sources Amount

Project # / Title: 3061-R10 / St. John the Baptist Allocation-R10

Grantee Activity Number:	48USJB7001 - LM Small Business GL - St. John
Activity Title:	St. John - LM Small Business GL - 48USJB7001

Econ. development or recovery activity that creates/retains

Project Number:

3061-R10

Projected Start Date: 02/01/2016

Benefit Type: Direct (Person)

National Objective: Low/Mod

Activity Status: Under Way Project Title: St. John the Baptist Allocation-R10 Projected End Date: 04/05/2018

Completed Activity Actual End Date:

Responsible Organization:

St. John the Baptist Parish

Overall Total Projected Budget from All Sources	Jul 1 thru Sep 30, 2017 N/A	To Date \$644,449.52
Total Budget	\$356,264.13	\$644,449.52
Total Obligated	\$356,264.13	\$644,449.52
Total Funds Drawdown	\$154,733.70	\$382,883.58
Program Funds Drawdown	\$154,733.70	\$382,883.58



Program Income Drawdown	\$0.00	\$0.00
Program Income Received	\$0.00	\$0.00
Total Funds Expended	\$154,733.70	\$382,883.58
St. John the Baptist Parish	\$154,733.70	\$382,883.58
Most Impacted and Distressed Expended	\$154,733.70	\$154,733.70
Match Contributed	\$0.00	\$0.00

Ancillary Activities

Responsible Organization	Activity Type	Project #	Grantee Activity #	Activity Title	Program Income Account
St. John the Baptist Parish	Econ. development or recovery activity that creates/retains jobs	3061-R10	48USJB7002 - UN Small Business GL - St. John	St. John - UN Small Business GL - 48USJB7002	General Account
St. John the Baptist Parish	Econ. development or recovery activity that creates/retains jobs	3061-R06	48USJB7003 - LM Small Business GL - St. John	St. John - LM Small Business GL - 48USJB7003	General Account

Activity Description:

Provide grants/loans to existing small businesses and microenterprises impacted by Hurricane Isaac and create a long-term revolving loan fund to support economic development and make capital available for entrepreneurs, expansions, and business retention purposes.

Location Description:

Across St. John Parish

Activity Progress Narrative:

Drawdown during this quarter was for the project delivery and direct costs associated with the last group of loans approved in this program.

Accomplishments Performance Measures

No Accomplishments Performance Measures

Beneficiaries Performance Measures

	This Report Period			Cumulative Actual Total / Expected			
	Low	Mod	Total	Low	Mod	Total	Low/Mod
# of Persons	0	14	14	1/0	14/1	15/1	100.00

Activity Locations

No Activity Locations found.

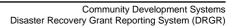
Other Funding Sources Budgeted - Detail

No Other Match Funding Sources Found

Other Funding Sources

No Other Funding Sources Found Total Other Funding Sources







48USJB7002 - UN Small Business GL - St. John St. John - UN Small Business GL - 48USJB7002

Activitiy Category:

Econ. development or recovery activity that creates/retains

Project Number: 3061-R10

Projected Start Date: 02/01/2016

Benefit Type: Direct (Person)

National Objective: Urgent Need

Activity Status: Under Way Project Title: St. John the Baptist Allocation-R10 Projected End Date: 04/05/2018 Completed Activity Actual End Date:

Responsible Organization: St. John the Baptist Parish

Overall	Jul 1 thru Sep 30, 2017	To Date
Total Projected Budget from All Sources	N/A	\$359,550.48
Total Budget	\$147,735.87	\$359,550.48
Total Obligated	\$147,735.87	\$359,550.48
Total Funds Drawdown	\$102,866.72	\$302,029.40
Program Funds Drawdown	\$102,866.72	\$302,029.40
Program Income Drawdown	\$0.00	\$0.00
Program Income Received	\$0.00	\$0.00
Total Funds Expended	\$102,866.72	\$302,029.40
St. John the Baptist Parish	\$102,866.72	\$302,029.40
Most Impacted and Distressed Expended	\$102,866.72	\$102,866.72
Match Contributed	\$0.00	\$0.00

Activity Description:

Provide grants/loans to existing small businesses and microenterprises impacted by Hurricane Isaac and create a long-term revolving loan fund to support economic development and make capital available for entrepreneurs, expansions, and business retention purposes.

Location Description:

Across St. John Parish

Activity Progress Narrative:

Drawdown during this quarter was for the project delivery and direct costs associated with the last group of loans approved in this program.

Accomplishments Performance Measures

No Accomplishments Performance Measures



	This	This Report Period		Cumulative Actual Total / Expected			
	Low	Mod	Total	Low	Mod	Total	Low/Mod
# of Persons	0	0	4	0/0	0/0	4/0	0.00

Activity Locations

No Activity Locations found.

Other Funding Sources Budgeted - Detail

No Other Match Funding Sources Found

Other Funding Sources

No Other Funding Sources Found Total Other Funding Sources Amount

Project # / Title: 3062-R07 / Plaquemines Parish Allocation-R7

Grantee Activity Number:	38UPLQ1105 - Elev Cost Share - UN - Plaquemines
Activity Title:	Plaquemines - Elev Cost Share - UN - 38UPLQ1105

Activitiy Category:	Activity Status:
Rehabilitation/reconstruction of residential structures	Under Way
Project Number:	Project Title:
3062-R07	Plaquemines Parish Allocation-R7
Projected Start Date:	Projected End Date:
08/14/2015	09/01/2019
Benefit Type: Direct(HouseHold)	Completed Activity Actual End Date:
National Objective:	Responsible Organization:
Urgent Need	Plaquemines Parish Government

Overall	Jul 1 thru Sep 30, 2017	To Date
Total Projected Budget from All Sources	N/A	\$3,627,696.53
Total Budget	\$0.00	\$3,627,696.53
Total Obligated	\$0.00	\$1,796,121.53
Total Funds Drawdown	\$215,253.13	\$1,092,152.40
Program Funds Drawdown	\$215,253.13	\$1,092,152.40
Program Income Drawdown	\$0.00	\$0.00



Program Income Received	\$0.00	\$0.00
Total Funds Expended	\$215,253.13	\$1,092,152.40
Plaquemines Parish Government	\$215,253.13	\$1,092,152.40
Most Impacted and Distressed Expended	\$215,253.13	\$215,253.13
Match Contributed	\$0.00	\$0.00

Ancillary Activities

Responsible Organization	Activity Type	Project #	Grantee Activity #	Activity Title	Program Income Account
Plaquemines Parish Government	Rehabilitation/reconstru ction of residential structures	3062-R07	38UPLQ1106 - Elev Cost Share - LMI - Plaquemines	Plaquemines - Elev Cost Share - LMI - 38UPLQ1106	General Account

Activity Description:

The Housing Elevation/HMGP Non-Federal Match Program is a voluntary elevation program, implemented and administered in conjunction with homeowner elevation activities conducted in accordance with the parish's FEMA-funded Hazard Mitigation Grant Program (HMGP) for those homes located in flood-prone areas throughout the parish.

Location Description:

Throughout Plaquemines Parish, LA

Activity Progress Narrative:

Drawdown during this quarter provided displacement costs for one applicant and allowed six applicants to reach Milestone 1, as well as covering project delivery costs.

Accomplishments Performance Measures

	This Report Period	Cumulative Actual Total / Expected
	Total	Total
# of Housing Units	0	3/0
# of Singlefamily Units	0	3/0

Beneficiaries Performance Measures

	TI	nis Report Period		Cumulative	Actual Total / E	xpected	
	Low	Mod	Total	Low	Mod	Total	Low/Mod
# of Households	0	0	0	0/0	4/0	7/0	57.14
# Owner Households	0	0	0	0/0	4/0	7/0	57.14

Activity Locations

No Activity Locations found.

Other Funding Sources Budgeted - Detail

No Other Match Funding Sources Found



Other Funding Sources

No Other Funding Sources Found Total Other Funding Sources



Grantee Activity Number:

38UPLQ1106 - Elev Cost Share - LMI -Plaquemines Plaquemines - Elev Cost Share - LMI -38UPLQ1106

Activitiy Category: Rehabilitation/reconstruction of residential structures

Project Number: 3062-R07

Activity Title:

Projected Start Date: 08/14/2015

Benefit Type: Direct (HouseHold)

National Objective:

Activity Status: Under Way Project Title: Plaquemines Parish Allocation-R7 Projected End Date: 09/01/2019 Completed Activity Actual End Date:

Responsible Organization: Plaquemines Parish Government

Overall	Jul 1 thru Sep 30, 2017	To Date
Total Projected Budget from All Sources	N/A	\$411,903.47
Total Budget	\$0.00	\$411,903.47
Total Obligated	\$0.00	\$286,903.47
Total Funds Drawdown	\$22,062.50	\$148,965.97
Program Funds Drawdown	\$22,062.50	\$148,965.97
Program Income Drawdown	\$0.00	\$0.00
Program Income Received	\$0.00	\$0.00
Total Funds Expended	\$22,062.50	\$148,965.97
Plaquemines Parish Government	\$22,062.50	\$148,965.97
Most Impacted and Distressed Expended	\$22,062.50	\$22,062.50
Match Contributed	\$0.00	\$0.00

Activity Description:

The Housing Elevation/HMGP Non-Federal Match Program is a voluntary elevation program, implemented and administered in conjunction with homeowner elevation activities conducted in accordance with the parish's FEMA-funded Hazard Mitigation Grant Program (HMGP) for those homes located in flood-prone areas throughout the parish.

Location Description:

Throughout Plaquemines Parish, LA

Activity Progress Narrative:

Drawdown during this quarter allowed one applicant to reach Milestone 1 and one applicant to reach Milestone 5.





Accomplishments Performance Measures

No Accomplishments Performance Measures

Beneficiaries Performance Measures

No Beneficiaries Performance Measures found.

Activity Locations

No Activity Locations found.

Other Funding Sources Budgeted - Detail

No Other Match Funding Sources Found

Other Funding Sources No Other Funding Sources Found Total Other Funding Sources Amount

Project # / Title: 3062-R09 / Plaquemines Parish Allocation-R9

Grantee Activity Number:	38UPLQ1107 - HAP3 - LMI - Plaquemines
Activity Title:	Plaquemines - HAP3 - LMI - 38UPLQ1107

Activitiy Category:	А
Rehabilitation/reconstruction of residential structures	U
Project Number:	F
3062-R09	F
Projected Start Date:	Р
10/01/2014	0
Benefit Type: Direct (HouseHold)	C
National Objective:	F

Activity Status: Under Way Project Title: Plaquemines Parish Allocation-R9 Projected End Date: 05/01/2018 Completed Activity Actual End Date:

Responsible Organization:

Plaquemines Parish Government

Overall Total Projected Budget from All Sources	Jul 1 thru Sep 30, 2017 N/A	To Date \$3,000,000.00
Total Budget	\$0.00	\$3,000,000.00
Total Obligated	\$0.00	\$3,000,000.00
Total Funds Drawdown	\$555,080.02	\$2,983,549.22
Program Funds Drawdown	\$555,080.02	\$2,983,549.22



Low/Mod

Program Income Drawdown	\$0.00	\$0.00
Program Income Received	\$0.00	\$0.00
Total Funds Expended	\$555,080.02	\$2,983,549.22
Plaquemines Parish Government	\$555,080.02	\$2,983,549.22
Most Impacted and Distressed Expended	\$555,080.02	\$555,080.02
Match Contributed	\$0.00	\$0.00

Activity Description:

This activity is for the Plaquemines Homeowner Assistance Program which will provide homeowner rehabilitation assistance to parish residents.

Location Description:

Throughout Plaquemines Parish, LA

Activity Progress Narrative:

Drawdown during this quarter provided five displacement payments for three applicants and allowed four applicants to reach Milestone 1, one to reach Milestone 3, two to reach Milestone 4, three to reach Milestone 5, and five to reach Milestone 6.

Accomplishments Performance Measures

	This Report Period	Cumulative Actual Total / Expected
	Total	Total
# of Properties	0	3/0
	This Report Period	Cumulative Actual Total / Expected
	Total	Total
# of Housing Units	0	3/0
# of Singlefamily Units	0	3/0

Beneficiaries Performance Measures

	т	This Report Period		Cumula	Cumulative Actual Total / Expected		
	Low	Mod	Total	Low	Mod	Total	Low/Mod
# of Households	0	0	0	3/0	0/0	3/0	100.00
# Owner Households	0	0	0	3/0	0/0	3/0	100.00

Activity Locations

No Activity Locations found.

Other Funding Sources Budgeted - Detail

No Other Match Funding Sources Found

Other Funding Sources

No Other Funding Sources Found Total Other Funding Sources





Project # / Title: 3062-R12 / Plaquemines Parish Allocation-R12

Grantee Activity Number: Activity Title:

38UPLQ1109 - HAP4 - LMI - Plaquemines Plaquemines - HAP4 - LMI - 38UPLQ1109

Activitiy Category:
Rehabilitation/reconstruction of residential structures
Project Number:
3062-R12
Projected Start Date:
10/01/2014
Benefit Type: Direct(HouseHold)

National Objective: Low/Mod

Activity Status: Under Way Project Title: Plaquemines Parish Allocation-R12 Projected End Date: 05/01/2018 Completed Activity Actual End Date:

Responsible Organization: Plaquemines Parish Government

Overall	Jul 1 thru Sep 30, 2017	To Date
Total Projected Budget from All Sources	N/A	\$8,535,145.00
Total Budget	\$0.00	\$8,535,145.00
Total Obligated	\$0.00	\$5,500,000.00
Total Funds Drawdown	\$439,357.95	\$1,018,669.73
Program Funds Drawdown	\$439,357.95	\$1,018,669.73
Program Income Drawdown	\$0.00	\$0.00
Program Income Received	\$0.00	\$0.00
Total Funds Expended	\$439,357.95	\$1,018,669.73
Plaquemines Parish Government	\$439,357.95	\$1,018,669.73
Most Impacted and Distressed Expended	\$439,357.95	\$439,357.95
Match Contributed	\$0.00	\$0.00

Activity Description:

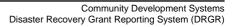
This activity is for the Plaquemines Homeowner Assistance Program which will provide homeowner rehabilitation assistance to parish residents.

Location Description:

Throughout Plaquemines Parish, LA

Activity Progress Narrative:

Drawdown during this quarter allowed three applicants to reach Milestone 1, two to reach Milestone 2, one to reach Milestone 3, two to reach Milestone 6, and three to reach Milestone 7. Drawdown also provided payment for project delivery costs.





Accomplishments Performance Measures

	This Report Period	Cumulative Actual Total / Expected
	Total	Total
# of Housing Units	3	4/0
# of Singlefamily Units	3	4/0

Beneficiaries Performance Measures

	This Report Period		Cumula	Cumulative Actual Total / Expected			
	Low	Mod	Total	Low	Mod	Total	Low/Mod
# of Households	3	0	3	3/0	1/0	4/0	100.00
# Owner Households	3	0	3	3/0	1/0	4/0	100.00

Activity Locations

No Activity Locations found.

Other Funding Sources Budgeted - Detail

No Other Match Funding Sources Found

Other Funding Sources

No Other Funding Sources Found Total Other Funding Sources Amount

Project # / Title: 3063-R06 / State Programs-R6

Grantee Activity Number:	65VHRP1104 - Homeowner Rehab Program 4
Activity Title:	Homeowner Rehab Program 4 - 65VHRP1104

Activitiy Category: Activity Status: Rehabilitation/reconstruction of residential structures Under Way **Project Number: Project Title:** 3063-R06 State Programs-R6 **Projected Start Date: Projected End Date:** 07/13/2015 09/01/2019 **Completed Activity Actual End Date: Benefit Type:** Direct (HouseHold) National Objective: **Responsible Organization:** Low/Mod Louisiana Housing Corporation

Overall

Total Projected Budget from All Sources

Jul 1 thru Sep 30, 2017 N/A **To Date** \$207,431.09



Total Budget	\$0.00	\$207,431.09
Total Obligated	\$0.00	\$207,431.09
Total Funds Drawdown	\$105,480.58	\$105,480.58
Program Funds Drawdown	\$105,480.58	\$105,480.58
Program Income Drawdown	\$0.00	\$0.00
Program Income Received	\$0.00	\$0.00
Total Funds Expended	\$105,480.58	\$105,480.58
Louisiana Housing Corporation	\$105,480.58	\$105,480.58
Most Impacted and Distressed Expended	\$0.00	\$0.00
Match Contributed	\$0.00	\$0.00

Activity Description:

This activity will provides grants to eligible homeowners to assist in rehabbing their homes from damages caused by Hurricane Isaac. The activity will be administered by the Louisiana Housing Corporation.

Location Description:

Throughout the State of Louisiana in disaster affected parishes.

Activity Progress Narrative:

Drawdown during this quarter was for construction costs of two rehab projects and project delivery costs for the rehabilitation program. Retainage not yet paid.

Accomplishments Performance Measures

No Accomplishments Performance Measures

Beneficiaries Performance Measures

No Beneficiaries Performance Measures found.

Activity Locations

No Activity Locations found.

Other Funding Sources Budgeted - Detail

No Other Match Funding Sources Found

Other Funding Sources

No Other Funding Sources Found Total Other Funding Sources Amount

Project # / Title: 3063-R08 / State Programs-R8

Grantee Activity Number:

65VHRP1103 - Homeowner Rehab Program 3



Activity Title:

Homeowner Rehab Program 3 - 65VHRP1103

Activitiy Category:	Activity Status:
Rehabilitation/reconstruction of residential structures	Under Way
Project Number:	Project Title:
3063-R08	State Programs-R8
Projected Start Date:	Projected End Date:
04/28/2015	09/01/2019
Benefit Type: Direct (HouseHold)	Completed Activity Actual End Date:
National Objective:	Responsible Organization:
Low/Mod	Louisiana Housing Corporation

Overall	Jul 1 thru Sep 30, 2017	To Date
Total Projected Budget from All Sources	N/A	\$153,403.00
Total Budget	\$0.00	\$153,403.00
Total Obligated	\$0.00	\$153,403.00
Total Funds Drawdown	\$38,289.81	\$88,680.66
Program Funds Drawdown	\$38,289.81	\$88,680.66
Program Income Drawdown	\$0.00	\$0.00
Program Income Received	\$0.00	\$0.00
Total Funds Expended	\$39,289.81	\$89,680.66
Louisiana Housing Corporation	\$39,289.81	\$89,680.66
Most Impacted and Distressed Expended	\$0.00	\$0.00
Match Contributed	\$0.00	\$0.00

Activity Description:

This activity will provides grants to eligible homeowners to assist in rehabbing their homes from damages caused by Hurricane Isaac. The activity will be administered by the Louisiana Housing Corporation.

Location Description:

Throughout the State of Louisiana in disaster affected parishes.

Activity Progress Narrative:

Drawdown during this quarter was for construction costs of one rehab project and project delivery costs for the rehabilitation program. Retainage not yet paid.

Accomplishments Performance Measures

No Accomplishments Performance Measures



No Beneficiaries Performance Measures found.

Activity Locations

No Activity Locations found.

Other Funding Sources Budgeted - Detail

No Other Match Funding Sources Found

Other Funding Sources No Other Funding Sources Found Total Other Funding Sources Amount

Project # / Title: 3063-R13 / State Programs-R13

Grantee Activity Number:	32VPRP2601 - Comm Tower - Livingston
Activity Title:	Livingston - Comm Tower - 32VPRP2601

Activitiy Category: Rehabilitation/reconstruction of public facilities Project Number: 3063-R13 Projected Start Date: 02/13/2017 Benefit Type: Area () National Objective: Urgent Need Activity Status: Under Way Project Title: State Programs-R13 Projected End Date: 09/01/2019 Completed Activity Actual End Date:

Responsible Organization: Livingston Parish Council

Overall	Jul 1 thru Sep 30, 2017	To Date
Total Projected Budget from All Sources	N/A	\$215,212.93
Total Budget	\$0.00	\$215,212.93
Total Obligated	\$0.00	\$215,212.93
Total Funds Drawdown	\$215,197.00	\$215,197.00
Program Funds Drawdown	\$215,197.00	\$215,197.00
Program Income Drawdown	\$0.00	\$0.00
Program Income Received	\$0.00	\$0.00
Total Funds Expended	\$215,197.00	\$215,197.00
Livingston Parish Council	\$215,197.00	\$215,197.00



Most Impacted and Distressed Expended	\$0.00	\$0.00
Match Contributed	\$0.00	\$0.00

Activity Description:

The project/activity is to construct a communications tower for Livingston Parish that will include Parish operations, the sheriff, 12 fire parish operations, 7 municipal governments, 911 and room for the Governor's Office of Homeland Security. Lower tower space between 200 and 350 feet would be available to lease to private interests, such as cell phone companies. The proposed communications tower is expected to be at elevation of 800 feet to 1,000 feet depending on the design and specified area of coverage. It will be constructed on land already owned by the parish adjacent to the sheriff's training facility.

Location Description:

Livingston Parish, Louisiana

Activity Progress Narrative:

Drawdown during this quarter was for Motorola equipment purchased for the Communications Tower project.

Accomplishments Performance Measures

	This Report Period	Cumulative Actual Total / Expected	
	Total	Total	
# of public facilities	1	1/1	

Beneficiaries Performance Measures

No Beneficiaries Performance Measures found.

Activity Locations

No Activity Locations found.

Other Funding Sources Budgeted - Detail

No Other Match Funding Sources Found

Other Funding Sources

No Other Funding Sources Found Total Other Funding Sources Amount

Monitoring, Audit, and Technical Assistance

Event Type	This Report Period	To Date
Monitoring, Audits, and Technical Assistance	0	348
Monitoring Visits	0	0



Audit Visits	0	0
Technical Assistance Visits	0	348
Monitoring/Technical Assistance Visits	0	0
Report/Letter Issued	0	0

