Louisiana Grantee:

Grant: B-08-DI-22-0001

April 1, 2020 thru June 30, 2020 Performance Report

Grant Number: B-08-DI-22-0001

Grantee Name: Louisiana

Grant Award Amount: \$1,093,212,571.00

LOCCS Authorized Amount: \$1,093,212,571.00

Total Budget: \$1,130,024,923.13

Disasters:

Declaration Number

FFMA-1792-I A

Narratives

Disaster Damage:

Hurricane Gustav caused major wind and flood damage throughout the state, from the southern coastal parishes through central and north Louisiana. Two weeks later, Hurricane Ike hit sending tidal surges across the State's southern coastal communities. Ike exceeded storm surge caused by hurricanes Rita and Katrina. More than 1.9 million Louisiana residents were forced to evacuate for hurricanes Gustav and Ike. Many of these residents were unable to return to their homes and jobs for a number of days, and a large number of residents whose homes remain unlivable continue to need short-term shelter and longer-term transitional housing. The State was forced to evacuate 30,000 critical transportation-need residents, including 10,400 medical evacuations. This represented the largest medical evacuation in U.S. history. The State was also left with 1.5 million cubic yards of debris from Hurricane Gustav along federal and state highways. Approximately 150,000 to 300,000 homes experienced some level of damage in the storm; more than 12,000 homes were flooded. Preliminary estimates show that approximately \$2 to \$7 billion in residential property loss was incurred. Even homes built to the Federal Emergency Management Agencies Advisory Base Flood Elevations flooded as a result of this storm. The state also estimates more than \$1 billion in public infrastructure damage. The state has spent more than \$400 million in emergency response and immediate recovery activities. Fifty-three (53) of the States sixty-four (64) parishes were included in the President's disaster declaration for individual assistance; all 64 parishes were declared for public assistance. The two storms caused tremendous damage, which, in turn, left most communities without electricity for days, and many for weeks. More than 120,000 homes received some damage.

Recovery Needs:

A large percentage of the State's educational facilities received damage from the storm. Preliminary estimates indicate that there was at least \$100 to \$150 million in damages to the primary (including pre-K) and secondary education facilities. While most of these repairs will be covered through FEMA's public assistance program, certain repairs or necessary rebuilds may be deemed ineligible through FEMA's program. Hurricanes Gustav and Ike impacted many of the State's port facilities resulting in large economic losses to the State and exposing the nation to large and significant economic impacts, from long-term disruptions as much of the nation's oil and gas, commodity and cargo traffic flows through south Louisiana facilities. While oil and gas enter the Nation through facilities in south Louisiana, many more commodities that are vital to the upper Midwest, and north and central Louisiana flow down the Mississippi River and are maintained at specific temperatures at port warehouse facilities along the Mississippi River before becoming exports. These raw products in turn employ thousands of Louisianans and create millions of dollars in economic value.

While the majority of public infrastructure repairs will be covered by FEMA programs, it is known from experience with the 2005 storms that there are certain costs of repair including improvements or rebuilding will be deemed ineligible for FEMA funding. Preliminary cost estimates for the repair of Federal Highway Administration (FHWA) eligible roads and bridges sustained as a result of Hurricane Gustav total \$127 million. Federal-aid highway damage estimates are about \$119 million.

1



Obligation Date: 04/27/2009

Contract End Date:

Grant Status: Active

Estimated PI/RL Funds: \$36,812,352.13

Award Date: 04/27/2009

Review by HUD: Original - In Progress

QPR Contact: No QPR Contact Found While funding to address these damages is authorized under current law, the backlog associated with these needs may prevent the restoration or threaten the integrity of this critical law, the backlog associated with these needs may prevent the restoration or threaten the integrity of this critical infrastructure. To repair this critical infrastructure, \$119 million would be needed for Louisiana (Gustav - \$53 million; Ike - \$66 million) through the Federal Highway Administrations Emergency Relief program.

- \$66 million) through the Federal Highway Administrations Emergency Relief program. Preliminary estimates indicate approximately \$1.7 billion in uninsured housing losses, with over half of that amount likely being homeowners. Hurricanes Katrina and Rita have taught us that repair costs generally outstrip insurance proceeds. Initial damage models based on flood and wind damage vary widely, but have a midpoint between \$3 and 4 billion dollars. Half of this damage may be uninsured losses due to uninsured and underinsured properties.

With losses of housing stock concentrated in certain communities, Louisiana could have up to \$1.5 billion in uncompensated housing losses. Of this, the State will need to design programs in concert with local communities to rebuild and make up this loss. The State will develop the programs in concert with local communities to rebuild and make up this loss.

Based of the 2007 Summary of Agriculture and Natural Resources by the LSU Agriculture Center and NMFS Revenue Data, the seafood industries experienced nearly \$250 million in revenue loss as a result of the two storms. Even prior to hurricanes Gustav and Ike, Louisiana,s fisheries were struggling to recover from more than \$528 million in losses resulting from hurricanes Katrina and Rita in 2005. Hurricanes Gustav and Ike moved across the central Gulf of Mexico through some of the nation's most valuable and productive fishing grounds at the start of the state's most valuable shrimp season.

Overall Total Projected Budget from All Sources Total Budget Total Obligated	This Report Period N/A (\$131,164.75) \$466,121.69	To Date \$1,112,559,030.63 \$1,112,559,030.63 \$1,104,860,328.55
Total Funds Drawdown	\$9,126,793.52	\$1,054,744,298.82
Program Funds Drawdown	\$8,793,677.62	\$1,038,163,321.37
Program Income Drawdown	\$333,115.90	\$16,580,977.45
Program Income Received	\$272,511.52	\$33,311,280.17
Total Funds Expended	\$9,126,793.52	\$1,049,337,320.19
Most Impacted and Distressed Expended	\$0.00	\$0.00
Match Contributed	\$0.00	\$454,782.02

Progress Toward Required Numeric Targets

Requirement Overall Benefit Percentage (Projected) Overall Benefit Percentage (Actual)	Target	Actual 53.99% 55.16%
Minimum Non-Federal Match	\$0.00	\$454,782.02
Limit on Public Services	\$163,981,885.65	\$46,388,548.73
Limit on Admin/Planning	\$218,642,514.20	\$75,031,833.80
Limit on Admin	\$54,660,628.55	\$45,833,943.16
Most Impacted and Distressed Threshold (Projected)	\$0.00	\$1,900,000.00



Overall Progress Narrative:

Overall Progress Narrative:

Quarter 1: April 1, 2020 - June 30, 2020

The State of Louisiana, Office of Community Development, and Disaster Recovery Unit continued to move both projects and programs to completion. Total expenditures increased from 94.50% to 94.52% of total grant funds during the quarter. Close out of completed projects and programs continues to be a major focus. Program managers continue to work with grantees to reallocate remaining funds from completed projects and programs to existing programs or new initiatives.

As the number of active state-run programs continue to decline, project and program managers are focused on closing out the remaining projects and reallocating funds as programs reach completion.

Parish grantees continue to amend allocation budgets due to projects coming in under budget or acquiring other funding sources and other projects being deemed no longer viable due to permitting or other issues. The budget reallocations are resulting in additional funds for existing projects and alternate projects being moved up to priority status. Among approved parish projects representing more than \$562 million in funding, more than \$530 million or 95% has been expended among 56 parish grantees.

Management and close-out staff continue to systematically track project completions and notify grantees that closeouts are due. As of the end of this 2020 Q2, 551 Gustav/Ike (G/I) activities have been closed with 45 of those in final close-out status and 11 of those conditioned upon final audits. This represents more than 78% of all Gustav/Ike activities. Close-out efforts at the local level are also enabling grantees to reallocate funds as needed to existing disaster recovery projects, in particular drainage, sewage and road repair that may require additional mitigation or adjustments once the work needed can be thoroughly assessed.

The OCD-DRU's project managers continue to provide technical assistance as well as convene monthly calls with grantees to ensure that progress is continually being made on projects that have impediments.

Project Summary

Project #, Project Title	This Report	To Dat	e
	Program Funds Drawdown	Project Funds Budgeted	Program Funds Drawdown
3080, Planning and Grant Administration	\$504,812.01	\$55,636,234.00	\$44,432,901.68
3081, Allocation to Parishes	\$3,799,343.49	\$565,541,122.00	\$530,418,871.21
3082, Affordable Rental Housing Program	\$1,033,223.31	\$123,503,300.20	\$121,539,556.21
3083, Agriculture	\$0.00	\$58,808,336.94	\$58,655,888.09
3084, Fishery Recovery and Fishery Infrastructure Program	\$0.00	\$33,515,957.00	\$33,355,555.85
3085, Coastal Communities Recovery Program	\$1,533,255.03	\$27,383,297.00	\$26,660,520.89
3086, Municipalities Infrastructure Program	\$163,496.35	\$35,092,337.80	\$33,876,827.11
3087, Economic Revitalization	\$201,207.60	\$62,990,234.24	\$63,225,530.55
3088, Pilot Comprehensive Resiliency Program	\$0.00	\$13,030,716.68	\$12,924,404.75
3089, Nonprofit Homeowner Rehab Program	\$0.00	\$0.00	\$0.00
3090, Interoperable Communications	\$0.00	\$17,074,657.14	\$17,074,657.14
3091, Recovery Public Services Program	\$0.00	\$19,845,472.07	\$19,845,472.07
3092, Economic Development and Growth Infrastructure	\$1,558,339.83	\$80,000,000.00	\$76,153,135.82
9998, Allocation Pending HUD Approval	\$0.00	\$0.00	\$0.00
9999, Restricted Balance	\$0.00	\$0.00	\$0.00
S383-Ag, Program Income-Agriculture	\$0.00	\$31,486,979.14	\$0.00
S383-Parishes, Program Income-Allocation to Parishes	\$0.00	\$0.00	\$0.00
S383-Piggyback, Program Income-Piggyback	\$0.00	\$791,368.53	\$0.00



Activities

Project # / 3080 / Planning and Grant Administration

36GIPL9101 - Planning - New Orleans **Grantee Activity Number:** New Orleans - Planning - 36GIPL9101 **Activity Title:**

Activitiy Category:	Activity Status:
Planning	Under Way
Project Number:	Project Title:
3080	Planning and Grant Administration
Projected Start Date:	Projected End Date:
06/01/2010	06/30/2020
Benefit Type: Area Benefit (Census)	Completed Activity Actual End Date:
National Objective:	Responsible Organization:
N/A	City of New Orleans - K/R

Overall	Apr 1 thru Jun 30, 2020	To Date
Total Projected Budget from All Sources	N/A	\$749,127.56
Total Budget	\$0.00	\$749,127.56
Total Obligated	\$0.00	\$749,127.56
Total Funds Drawdown	\$0.00	\$749,127.56
Program Funds Drawdown	\$0.00	\$749,127.56
Program Income Drawdown	\$0.00	\$0.00
Program Income Received	\$0.00	\$0.00
Total Funds Expended	\$0.00	\$749,127.56
City of New Orleans - K/R	\$0.00	\$749,127.56
Most Impacted and Distressed Expended	\$0.00	\$0.00
Match Contributed	\$0.00	\$0.00

Activity Description:

These funds are to be used for:

1. Activities associated with refining zone base maps

2. Activities associated with soliciting community input on zoning ordinace drafts

Drafting and distribution of a final zoning ordinance document
 Required amendments to the zoning ordinance document

Location Description:

New Orleans, LA

Activity Progress Narrative:

No APA necessary, there were no expenditures in this quarter.





Accomplishments Performance Measures

	This Report Period	Cumulative Actual Total / Expected
	Total	Total
Activity funds eligible for DREF	0	749127/75000

Beneficiaries Performance Measures

	Beneficia	Beneficiaries - Area Benefit Census		
	Low	Mod	Total	Low/Mod
# of Persons	175621	79523	467013	54.63
LMI%:				54.63

Activity Locations

No Activity Locations found.

Other Funding Sources Budgeted - Detail

No Other Match Funding Sources Found

Other Funding Sources No Other Funding Sources Found **Total Other Funding Sources**



Grantee Activity Number: Activity Title:

55GIAD1001 - Admin - Terrebonne Terrebonne - Admin - 55GIAD1001

Activitiy Category: Administration Project Number: 3080 Projected Start Date: 03/19/2009 Benefit Type:

N/A

National Objective: N/A

Activity Status:

Completed **Project Title:** Planning and Grant Administration **Projected End Date:** 11/17/2016 **Completed Activity Actual End Date:**

Responsible Organization:

Terrebonne Parish

Overall	Apr 1 thru Jun 30, 2020	To Date
Total Projected Budget from All Sources	N/A	\$49,999.24
Total Budget	\$0.00	\$49,999.24
Total Obligated	\$0.00	\$49,999.24
Total Funds Drawdown	\$0.00	\$49,999.24
Program Funds Drawdown	\$0.00	\$49,999.24
Program Income Drawdown	\$0.00	\$0.00
Program Income Received	\$0.00	\$0.00
Total Funds Expended	\$0.00	\$49,999.24
Terrebonne Parish	\$0.00	\$49,999.24
Most Impacted and Distressed Expended	\$0.00	\$0.00
Match Contributed	\$0.00	\$0.00

Activity Description:

Parish Admin

Location Description:

Terrebonne Parish

Activity Progress Narrative:

No APA necessary, there were no expenditures in this quarter.

Accomplishments Performance Measures



No Beneficiaries Performance Measures found.

Activity Locations

No Activity Locations found.

Other Funding Sources Budgeted - Detail

No Other Match Funding Sources Found

Other Funding Sources No Other Funding Sources Found Total Other Funding Sources



66GIAD1001 - State Level Admin State Level Admin - 66GIAD1001

Activitiy Category: Administration Project Number: 3080 Projected Start Date: 03/19/2009 Benefit Type: N/A National Objective:

N/A

Activity Status: Under Way Project Title: Planning and Grant Administration Projected End Date: 06/30/2020 Completed Activity Actual End Date:

Responsible Organization:

Office of Community Development (OCD), Disaster

Overall	Apr 1 thru Jun 30, 2020	To Date
Total Projected Budget from All Sources	N/A	\$47,860,105.00
Total Budget	\$0.00	\$47,860,105.00
Total Obligated	\$0.00	\$47,860,105.00
Total Funds Drawdown	\$504,812.01	\$41,054,877.21
Program Funds Drawdown	\$504,812.01	\$41,054,877.21
Program Income Drawdown	\$0.00	\$0.00
Program Income Received	\$0.00	\$0.00
Total Funds Expended	\$504,812.01	\$40,962,210.28
Louisiana Recovery Authority	\$0.00	\$4,241,828.99
Office of Community Development (OCD), Disaster	\$504,812.01	\$36,720,381.29
Most Impacted and Distressed Expended	\$0.00	\$0.00
Match Contributed	\$0.00	\$0.00

Activity Description:

Supports the administrative work conducted to implement disaster recovery projects funded with these resources. This includes technical assistance as well as general administrative costs.

Location Description:

Baton Rouge, Louisiana

Activity Progress Narrative:

The State of Louisiana, Office of Community Development and Disaster Recovery Unit continued to move both projects and programs to completion. Total expenditures increased from 94.50% to 94.52% of total grant funds during the quarter. Close out of completed projects and programs continues to be a major focus. Program managers continue to work with grantees to reallocate remaining funds from completed projects and programs to existing programs or new initiatives.



Accomplishments Performance Measures

No Accomplishments Performance Measures

Beneficiaries Performance Measures

No Beneficiaries Performance Measures found.

Activity Locations

No Activity Locations found.

Other Funding Sources Budgeted - Detail No Other Match Funding Sources Found

Other Funding Sources No Other Funding Sources Found

Total Other Funding Sources

Amount

Project # / 3081 / Allocation to Parishes

Grantee Activity Number:01PARA3202 - Morse Hall - AcadiaActivity Title:Acadia - Morse Hall - 01PARA3202

Activitiy Category: Rehabilitation/reconstruction of public facilities Project Number: 3081 Projected Start Date: 05/24/2011 Benefit Type: Area Benefit (Census)

National Objective: Low/Mod Activity Status: Completed Project Title: Allocation to Parishes Projected End Date: 11/13/2017 Completed Activity Actual End Date:

Responsible Organization: Acadia Parish Police Jury

Overall	Apr 1 thru Jun 30, 2020	To Date
Total Projected Budget from All Sources	N/A	\$505,688.30
Total Budget	\$0.00	\$505,688.30
Total Obligated	\$0.00	\$505,688.30
Total Funds Drawdown	\$0.00	\$505,688.30
Program Funds Drawdown	\$0.00	\$505,688.30
Program Income Drawdown	\$0.00	\$0.00
Program Income Received	\$0.00	\$0.00
Total Funds Expended	\$0.00	\$505,688.30



Acadia Parish Police Jury	\$0.00	\$505,688.30
Most Impacted and Distressed Expended	\$0.00	\$0.00
Match Contributed	\$0.00	\$0.00

Activity Description:

The purpose of this project is to construct a new Village Hall in Morse, La.

Location Description:

Morse, La. - Acadia

Activity Progress Narrative:

No APA necessary, there were no expenditures in this quarter.

Accomplishments Performance Measures

	This Report Period	Cumulative Actual Total / Expected
	Total	Total
# of public facilities	0	0/1

Beneficiaries Performance Measures

	Benefici	Beneficiaries - Area Benefit Census		
	Low	Mod	Total	Low/Mod
# of Persons	240	173	763	54.13
LMI%:				54.13

Activity Locations

No Activity Locations found.

Other Funding Sources Budgeted - Detail No Other Match Funding Sources Found

Other Funding Sources No Other Funding Sources Found Total Other Funding Sources



Grantee Activity Number: Activity Title:

03PARA2301-Parish Sewer-Ascension
Ascension-Parish Sewer-03PARA2301

Activitiy Category:

Rehabilitation/reconstruction of public facilities

Project Number:

3081

Projected Start Date: 12/31/2011

Benefit Type: Area Benefit (Census)

National Objective: Low/Mod

Activity Status: Under Way Project Title: Allocation to Parishes Projected End Date: 06/30/2020 Completed Activity Actual End Date:

Responsible Organization:

Ascension Parish Government

Overall	Apr 1 thru Jun 30, 2020	To Date
Total Projected Budget from All Sources	N/A	\$5,502,255.56
Total Budget	\$0.00	\$5,502,255.56
Total Obligated	\$0.00	\$5,502,255.56
Total Funds Drawdown	\$912,194.40	\$2,812,053.43
Program Funds Drawdown	\$912,194.40	\$2,812,053.43
Program Income Drawdown	\$0.00	\$0.00
Program Income Received	\$0.00	\$0.00
Total Funds Expended	\$912,194.40	\$2,812,053.43
Ascension Parish Government	\$912,194.40	\$2,812,053.43
Most Impacted and Distressed Expended	\$0.00	\$0.00
Match Contributed	\$0.00	\$0.00

Activity Description:

The purpose of the project is to connect of all of the outlying communities into one comprehensive regional sewer treatment facility.

Location Description:

Hillaryville, Darrow, Astroland, St Elmo - Ascension

Activity Progress Narrative:

Invoices for services from Evans Graves, Shaw Construction Services, LLC and the Beta Group Engineering.

	This Report Period	Cumulative Actual Total / Expected
	Total	Total
# of public facilities	0	0/1



	Beneficiaries - Area Benefit Census			
	Low	Mod	Total	Low/Mod
# of Persons	450	239	1523	45.24
LMI%:				45.24

Activity Locations

No Activity Locations found.

Other Funding Sources Budgeted - Detail

No Other Match Funding Sources Found

Other Funding Sources

No Other Funding Sources Found Total Other Funding Sources



Activity Title:

Ascension-Lamar Dixon Hardening-03PARA3201

Activitiy Category:	Activity Status:
Rehabilitation/reconstruction of public facilities	Completed
Project Number:	Project Title:
3081	Allocation to Parishes
Projected Start Date:	Projected End Date:
07/01/2013	07/20/2018
Benefit Type: Area Benefit (Census)	Completed Activity Actual End Date:
National Objective:	Responsible Organization:
Urgent Need	Ascension Parish Government

Overall	Apr 1 thru Jun 30, 2020	To Date
Total Projected Budget from All Sources	N/A	\$4,505,894.55
Total Budget	\$0.00	\$4,505,894.55
Total Obligated	\$0.00	\$4,505,894.55
Total Funds Drawdown	\$0.00	\$4,505,894.55
Program Funds Drawdown	\$0.00	\$4,505,894.55
Program Income Drawdown	\$0.00	\$0.00
Program Income Received	\$0.00	\$0.00
Total Funds Expended	\$0.00	\$4,505,894.55
Ascension Parish Government	\$0.00	\$4,505,894.55
Most Impacted and Distressed Expended	\$0.00	\$0.00
Match Contributed	\$0.00	\$0.00

Activity Description:

The Lamar Dixon Expo Center is a 247.5 Acre property with existing multi-use facilities located just off interstate 10 near Gonzales, LA. The purpose of the Expo Center is to provide the community with a multi-use events facility. This project focuses on the 4-H Building specifically – enclosing the facility, installing insulation, energy efficient light fixture, light sensors, upgrading the restrooms and the addition of HVAC systems in order to expand and diversify the number, type and frequency of events as a publicly owned facility.

Location Description:

9039 South Saint Landry Avenue, Gonzales , LA 70737-8044

Activity Progress Narrative:

No APA necessary, there were no expenditures in this quarter.



Accomplishments Performance Measures			
	This Report Period	Cumulative Actual Total / Expected	
	Total	Total	
# of public facilities	0	0/1	

	Benefici	Beneficiaries - Area Benefit Census		
	Low	Mod	Total	Low/Mod
# of Persons	10390	9856	59429	34.07
LMI%:				34.07

Activity Locations

No Activity Locations found.

Other Funding Sources Budgeted - Detail

No Other Match Funding Sources Found

Other Funding Sources

No Other Funding Sources Found Total Other Funding Sources



03PARA3205-Sorrento Comm Ctr-Ascension

Activity Title:

Ascension-Sorrento Comm Ctr-03PARA3205

Activitiy Category:	Activity Status:
Rehabilitation/reconstruction of public facilities	Completed
Project Number:	Project Title:
3081	Allocation to Parishes
Projected Start Date:	Projected End Date:
08/01/2011	01/13/2016
Benefit Type: Area Benefit (Census)	Completed Activity Actual End Date:
National Objective:	Responsible Organization:
Low/Mod	Ascension Parish Government

Overall	Apr 1 thru Jun 30, 2020	To Date
Total Projected Budget from All Sources	N/A	\$654,792.08
Total Budget	\$0.00	\$654,792.08
Total Obligated	\$0.00	\$654,792.08
Total Funds Drawdown	\$0.00	\$654,792.08
Program Funds Drawdown	\$0.00	\$654,792.08
Program Income Drawdown	\$0.00	\$0.00
Program Income Received	\$0.00	\$0.00
Total Funds Expended	\$0.00	\$654,792.08
Ascension Parish Government	\$0.00	\$654,792.08
Most Impacted and Distressed Expended	\$0.00	\$0.00
Match Contributed	\$0.00	\$0.00

Activity Description:

The purpose of the project is to build, maintain and operate a new and appropriate facility in the town of Sorrento that the town can use.

Location Description:

Sorrento, La. - Ascension

Activity Progress Narrative:

No APA necessary, there were no expenditures in this quarter.

	This Report Period	Cumulative Actual Total / Expected
	Total	Total
# of public facilities	0	0/1



	Benefic	Beneficiaries - Area Benefit Census		
	Low	Mod	Total	Low/Mod
# of Persons	518	257	1491	51.98
LMI%:				58.81

Activity Locations

No Activity Locations found.

Other Funding Sources Budgeted - Detail

No Other Match Funding Sources Found

Other Funding Sources

No Other Funding Sources Found Total Other Funding Sources



Grantee Activity Number: Activity Title:

04PARA2302-Parish Sewer-Assumption
Assumption-Parish Sewer

Activitiy Category:

Rehabilitation/reconstruction of public facilities

Project Number:

3081

Projected Start Date: 12/31/2011

Benefit Type: Area Benefit (Census)

National Objective: Low/Mod

Activity Status: Under Way Project Title: Allocation to Parishes Projected End Date: 09/29/2020 Completed Activity Actual End Date:

Responsible Organization:

Assumption Parish

Overall	Apr 1 thru Jun 30, 2020	To Date
Total Projected Budget from All Sources	N/A	\$898,670.00
Total Budget	\$0.00	\$898,670.00
Total Obligated	\$0.00	\$898,670.00
Total Funds Drawdown	\$5,250.00	\$675,950.12
Program Funds Drawdown	\$5,250.00	\$675,950.12
Program Income Drawdown	\$0.00	\$0.00
Program Income Received	\$0.00	\$0.00
Total Funds Expended	\$5,250.00	\$675,950.12
Assumption Parish	\$5,250.00	\$675,950.12
Most Impacted and Distressed Expended	\$0.00	\$0.00
Match Contributed	\$0.00	\$0.00

Activity Description:

The purpose of this project is for parish sewer improvements and the installation of generators.

Location Description:

Napoleonville, La. - Assumption

Activity Progress Narrative:

Invoice for Administrative services from SCPDC.

	This Report Period	Cumulative Actual Total / Expected
	Total	Total
# of public facilities	0	0/1



	Benefic	Beneficiaries - Area Benefit Census		
	Low	Mod	Total	Low/Mod
# of Persons	3665	1993	13445	42.08
LMI%:				42.08

Activity Locations

No Activity Locations found.

Other Funding Sources Budgeted - Detail

No Other Match Funding Sources Found

Other Funding Sources

No Other Funding Sources Found Total Other Funding Sources



Activity Title:

Assumption-Marais Oxidation Pond-04PARA2309

Activitiy Category:

Construction/reconstruction of water/sewer lines or systems

Project Number: 3081

Projected Start Date: 07/31/2016

Benefit Type: Area Benefit (Census)

National Objective: Low/Mod

Activity Status: Under Way Project Title: Allocation to Parishes Projected End Date: 09/29/2020

Completed Activity Actual End Date:

Responsible Organization:

Assumption Parish

Overall	Apr 1 thru Jun 30, 2020	To Date
Total Projected Budget from All Sources	N/A	\$1,097,448.00
Total Budget	\$0.00	\$1,097,448.00
Total Obligated	\$0.00	\$1,097,448.00
Total Funds Drawdown	\$275,582.45	\$844,097.05
Program Funds Drawdown	\$275,582.45	\$844,097.05
Program Income Drawdown	\$0.00	\$0.00
Program Income Received	\$0.00	\$0.00
Total Funds Expended	\$275,582.45	\$844,097.05
Assumption Parish	\$275,582.45	\$844,097.05
Most Impacted and Distressed Expended	\$0.00	\$0.00
Match Contributed	\$0.00	\$0.00

Activity Description:

The project proposes to replace an existing oxidation pond that is located in the midst of a wooded and a residential community with a modern community package plant. The plant will be provided with an emergency generator in order to sustain operations during storm related or other electrical outage events. The plant chosen for the area will be one that is of suitable capacity to handle the existing neighborhood.

Location Description:

149 French Lane, Napoleonville, LA 70390

Activity Progress Narrative:

Invoices for Construction Services from Byron E Talbot Contractor, CJ Savoie Engineers and SCPDC for Administrative Services.





Accomplishments Performance Measures

No Accomplishments Performance Measures

Beneficiaries Performance Measures No Beneficiaries Performance Measures found.

Activity Locations

No Activity Locations found.

Other Funding Sources Budgeted - Detail No Other Match Funding Sources Found

Other Funding Sources No Other Funding Sources Found Total Other Funding Sources



Activity Title:

Assumption-Parish-wide Drainage-04PARA3402

Activitiy Category:	Activity Status:
Rehabilitation/reconstruction of public facilities	Under Way
Project Number:	Project Title:
3081	Allocation to Parishes
Projected Start Date:	Projected End Date:
01/02/2012	03/30/2021
Benefit Type: Area Benefit (Census)	Completed Activity Actual End Date:
National Objective:	Responsible Organization:
Low/Mod	Assumption Parish

Overall	Apr 1 thru Jun 30, 2020	To Date
Total Projected Budget from All Sources	N/A	\$1,684,294.00
Total Budget	\$0.00	\$1,684,294.00
Total Obligated	\$0.00	\$1,684,294.00
Total Funds Drawdown	\$1,693.42	\$163,400.67
Program Funds Drawdown	\$1,693.42	\$163,400.67
Program Income Drawdown	\$0.00	\$0.00
Program Income Received	\$0.00	\$0.00
Total Funds Expended	\$1,693.42	\$163,400.67
Assumption Parish	\$1,693.42	\$163,400.67
Most Impacted and Distressed Expended	\$0.00	\$0.00
Match Contributed	\$0.00	\$0.00

Activity Description:

The purpose of this project is to improve the drainage system in Napoleonville and Cancienne.

Location Description:

Napoleonville and Cancienne, La. - Assumption

Activity Progress Narrative:

Invoices for Administrative services from SCPDC and ads from Bayou Pioneer for bidding.

	This Report Period	Cumulative Actual Total / Expected
	Total	Total
# of public facilities	0	0/1



	Benefi	Beneficiaries - Area Benefit Census		
	Low	v Mod	Total	Low/Mod
# of Persons	560	263	1644	50.06
LMI%:				50.06

Activity Locations

No Activity Locations found.

Other Funding Sources Budgeted - Detail

No Other Match Funding Sources Found

Other Funding Sources

No Other Funding Sources Found Total Other Funding Sources



Activity Title:

Avoyellse - Marksville Legion Dr - 05PARA3410

Activitiy Category:	Activity Status:
Rehabilitation/reconstruction of public facilities	Completed
Project Number:	Project Title:
3081	Allocation to Parishes
Projected Start Date:	Projected End Date:
09/15/2011	08/20/2018
Benefit Type: Area Benefit (Census)	Completed Activity Actual End Date:
National Objective:	Responsible Organization:
Low/Mod	Avoyelles Parish Police Jury

Overall	Apr 1 thru Jun 30, 2020	To Date
Total Projected Budget from All Sources	N/A	\$200,098.01
Total Budget	\$0.00	\$200,098.01
Total Obligated	\$0.00	\$200,098.01
Total Funds Drawdown	\$0.00	\$200,098.01
Program Funds Drawdown	\$0.00	\$200,098.01
Program Income Drawdown	\$0.00	\$0.00
Program Income Received	\$0.00	\$0.00
Total Funds Expended	\$0.00	\$200,098.01
Avoyelles Parish Police Jury	\$0.00	\$200,098.01
Most Impacted and Distressed Expended	\$0.00	\$0.00
Match Contributed	\$0.00	\$0.00

Activity Description:

The purpose of this project is to alleviate flooding along Legion Drive in the City of Marksville. This project will consist of eliminating flow restrictions and reshaping drainage features as well as installing additional drainage features along Legion Drive.

Location Description:

Marksville, La. - Avoyelles

Activity Progress Narrative:

No APA necessary, there were no expenditures in this quarter.

	This Report Period	Cumulative Actual Total / Expected
	Total	Total
# of public facilities	0	0/1



	Benefic	iaries - Area Ben	efit Census	
	Low	Mod	Total	Low/Mod
# of Persons	2149	742	5216	55.43
LMI%:				55.43

Activity Locations

No Activity Locations found.

Other Funding Sources Budgeted - Detail

No Other Match Funding Sources Found

Other Funding Sources

No Other Funding Sources Found Total Other Funding Sources



Grantee Activity Number: Activity Title:

05PARA3429-Luke Martin-Avoyelles
Avoyelles-Luke Martin-05PARA3429

Activitiy Category:

Construction/reconstruction of water/sewer lines or systems

Project Number:

3081

Projected Start Date: 07/01/2012

Benefit Type: Area Benefit (Census)

National Objective:

Low/Mod

Activity Status: Completed Project Title: Allocation to Parishes Projected End Date: 11/15/2017

Completed Activity Actual End Date:

Responsible Organization:

Avoyelles Parish Police Jury

Overall	Apr 1 thru Jun 30, 2020	To Date
Total Projected Budget from All Sources	N/A	\$579,743.78
Total Budget	\$0.00	\$579,743.78
Total Obligated	\$0.00	\$579,743.78
Total Funds Drawdown	\$0.00	\$579,743.78
Program Funds Drawdown	\$0.00	\$579,743.78
Program Income Drawdown	\$0.00	\$0.00
Program Income Received	\$0.00	\$0.00
Total Funds Expended	\$0.00	\$579,743.78
Avoyelles Parish Police Jury	\$0.00	\$579,743.78
Most Impacted and Distressed Expended	\$0.00	\$0.00
Match Contributed	\$0.00	\$0.00

Activity Description:

This project consists of drainage improvements to Turner Canal, beginning at its intersection with La. Hwy. 115, thence extending a distance of approximately 2.8 miles in a southerly direction. The project also includes drainage improvements to an un-named tributary of Turner Canal, beginning at its intersection with Turner Canal, thence extending a distance of approximately 2,600' in an easterly direction to the corporate limits of the City of Bunkie. This project will increase the hydraulic capacity of the Canal. The probability of flooding in the area will be significantly reduced.

Location Description:

Bunkie, La. - Avoyelles Parish

Activity Progress Narrative:

No APA necessary, there were no expenditures in this quarter.

	This Report Period	Cumulative Actual Total / Expected
	Total	Total
# of public facilities	0	0/1



	Benefici	aries - Area Bene	fit Census	
	Low	Mod	Total	Low/Mod
# of Persons	2076	498	4662	55.21
LMI%:				58.21

Activity Locations

No Activity Locations found.

Other Funding Sources Budgeted - Detail

No Other Match Funding Sources Found

Other Funding Sources

No Other Funding Sources Found Total Other Funding Sources



Grantee Activity Number: Activity Title:

05PARA3430-Drainage Hwy 114-Avoyelles Avoyelles-Drainage Hwy 114-05PARA3430

Activitiy Category:

Rehabilitation/reconstruction of public facilities

Project Number:

3081

Projected Start Date: 10/01/2012

Benefit Type: Area Benefit (Census)

National Objective: Low/Mod

Activity Status: Completed Project Title: Allocation to Parishes Projected End Date: 08/20/2018 Completed Activity Actual End Date:

Responsible Organization:

Avoyelles Parish Police Jury

Overall	Apr 1 thru Jun 30, 2020	To Date
Total Projected Budget from All Sources	N/A	\$1,228,603.65
Total Budget	\$0.00	\$1,228,603.65
Total Obligated	\$0.00	\$1,228,603.65
Total Funds Drawdown	\$0.00	\$1,228,603.65
Program Funds Drawdown	\$0.00	\$1,228,603.65
Program Income Drawdown	\$0.00	\$0.00
Program Income Received	\$0.00	\$0.00
Total Funds Expended	\$0.00	\$1,228,603.65
Avoyelles Parish Police Jury	\$0.00	\$1,228,603.65
Most Impacted and Distressed Expended	\$0.00	\$0.00
Match Contributed	\$0.00	\$0.00

Activity Description:

The purpose is this project is to alleviate flooding in the Village of Hessmer and the Town of Mansura.

Location Description:

Hessmer & Mansura, Louisiana-Avoyelles Parish

Activity Progress Narrative:

No APA necessary, there were no expenditures in this quarter.

	This Report Period	Cumulative Actual Total / Expected
	Total	Total
# of public facilities	0	0/1



	Beneficiaries - Area Benefit Census			
	Low	Mod	Total	Low/Mod
# of Persons	5777	3671	22902	41.25
LMI%:				41.25

Activity Locations

No Activity Locations found.

Other Funding Sources Budgeted - Detail

No Other Match Funding Sources Found

Other Funding Sources

No Other Funding Sources Found Total Other Funding Sources



Grantee Activity Number: Activity Title:

05PARA3431 - Bayou Choctaw - Avoyelles Avoyelles - Bayou Choctaw - 05PARA3431

Activitiy Category:	Activity Status:
Rehabilitation/reconstruction of public facilities	Completed
Project Number:	Project Title:
3081	Allocation to Parishes
Projected Start Date:	Projected End Date:
11/01/2011	08/20/2018
Benefit Type: Area Benefit (Census)	Completed Activity Actual End Date:
National Objective:	Responsible Organization:
Urgent Need	Avoyelles Parish Police Jury

Overall	Apr 1 thru Jun 30, 2020	To Date
Total Projected Budget from All Sources	N/A	\$1,622,508.40
Total Budget	\$0.00	\$1,622,508.40
Total Obligated	\$0.00	\$1,622,508.40
Total Funds Drawdown	\$0.00	\$1,622,508.40
Program Funds Drawdown	\$0.00	\$1,622,508.40
Program Income Drawdown	\$0.00	\$0.00
Program Income Received	\$0.00	\$0.00
Total Funds Expended	\$0.00	\$1,622,508.40
Avoyelles Parish Police Jury	\$0.00	\$1,622,508.40
Most Impacted and Distressed Expended	\$0.00	\$0.00
Match Contributed	\$0.00	\$0.00

Activity Description:

Bayou Choctaw

The purpose of this portion of the project is to alleviate flooding in the communities of Fifth Ward, Hickory Hill, and Moncla.

La. Highway 1191

The purpose of this portion of the project is to alleviate flooding in the community of Hickory Hill.

Little River Road

The purpose of this portion of the project is to improve vehicular access on Little River Road to allow ingress and egress from the Little River Road area during rain events such as that which occurred during Hurricane Gustav.

Location Description:

Marksville, La. - Avoyelles

Activity Progress Narrative:

No APA necessary, there were no expenditures in this quarter.



Accomplishments Performance Measures			
	This Report Period	Cumulative Actual Total / Expected	
	Total	Total	
# of public facilities	0	0/1	

	Benefic	Beneficiaries - Area Benefit Census		
	Low	Mod	Total	Low/Mod
# of Persons	3561	2313	14026	41.88
LMI%:				41.88

Activity Locations

No Activity Locations found.

Other Funding Sources Budgeted - Detail

No Other Match Funding Sources Found

Other Funding Sources

No Other Funding Sources Found Total Other Funding Sources





05PARA3432 - Bunkie Drainage Imp - Avoyelles

Activity Title:

Avoyelles - Bunkie Drainage Imp - 05PARA3432

Activitiy Category:

Construction/reconstruction of water/sewer lines or systems

Project Number: 3081

Projected Start Date: 06/29/2018

Benefit Type: Area Benefit (Survey)

National Objective: Low/Mod

Activity Status: Under Way Project Title: Allocation to Parishes Projected End Date: 03/30/2021 Completed Activity Actual End Date:

Responsible Organization:

Avoyelles Parish Police Jury

Overall	Apr 1 thru Jun 30, 2020	To Date
Total Projected Budget from All Sources	N/A	\$248,500.00
Total Budget	\$0.00	\$248,500.00
Total Obligated	\$0.00	\$248,500.00
Total Funds Drawdown	\$0.00	\$47,687.50
Program Funds Drawdown	\$0.00	\$47,687.50
Program Income Drawdown	\$0.00	\$0.00
Program Income Received	\$0.00	\$0.00
Total Funds Expended	\$0.00	\$47,687.50
Avoyelles Parish Police Jury	\$0.00	\$47,687.50
Most Impacted and Distressed Expended	\$0.00	\$0.00
Match Contributed	\$0.00	\$0.00

Activity Description:

The purpose of the project is to alleviate flooding in the City of Bunkie.

Location Description:

Bunkie, LA 71322

Activity Progress Narrative:

No APA necessary, there were no expenditures in this quarter.

	This Report Period	Cumulative Actual Total / Expected
	Total	Total
# of Linear feet of Public	0	0/408



	Beneficiaries - Area Benefit Survey			
	Low	Mod	Total	Low/Mod
# of Persons	1000	400	2520	55.56
Activity Locations				
No Activity Locations found.				

Other Funding Sources Budgeted - Detail No Other Match Funding Sources Found

Other Funding Sources No Other Funding Sources Found Total Other Funding Sources



Grantee Activity Number: Activity Title:

10PARA1602 - Cont Care - Calcasieu Calcasieu - Cont Care - 10PARA1602

Activitiy Category:

Homeownership Assistance to low- and moderate-income

Project Number:

3081

Projected Start Date: 01/01/2012

Benefit Type: Direct Benefit (Households)

National Objective:

Low/Mod

Activity Status: Completed Project Title: Allocation to Parishes Projected End Date: 09/30/2019 Completed Activity Actual End Date:

Responsible Organization:

Calcasieu Parish Police Jury

Overall	Apr 1 thru Jun 30, 2020	To Date
Total Projected Budget from All Sources	N/A	\$354,449.83
Total Budget	\$0.00	\$354,449.83
Total Obligated	\$0.00	\$354,449.83
Total Funds Drawdown	\$0.00	\$354,449.83
Program Funds Drawdown	\$0.00	\$354,449.83
Program Income Drawdown	\$0.00	\$0.00
Program Income Received	\$0.00	\$0.00
Total Funds Expended	\$0.00	\$354,449.83
Calcasieu Parish Police Jury	\$0.00	\$354,449.83
Most Impacted and Distressed Expended	\$0.00	\$0.00
Match Contributed	\$0.00	\$0.00

Activity Description:

Provide for a Continuum of Care Program for Calcasieu Parish residents.

Location Description:

Across Calcasieu Parish, LA

Activity Progress Narrative:

No APA necessary, there were no expenditures in this quarter.

	This Report Period	Cumulative Actual Total / Expected
	Total	Total
# of Housing Units	0	0/0
# of Multifamily Units	0	0/0



	This Report Period		Cumulative A	Cumulative Actual Total / Expected			
	Low	Mod	Total	Low	Mod	Total	Low/Mod
# of Households	0	0	0	0/0	0/0	0/0	0

Activity Locations

No Activity Locations found.

Other Funding Sources Budgeted - Detail

No Other Match Funding Sources Found

Other Funding Sources

No Other Funding Sources Found Total Other Funding Sources



Grantee Activity Number:

Activity Title:

Activitiy Category:

Construction/reconstruction of streets **Project Number:** 3081 **Projected Start Date:** 12/03/2013 **Benefit Type:** Area Benefit (Census) **National Objective:** Urgent Need

10PARA2101-Elevate Lightning St. Bridge-Calcasieu Calcasieu-Elevate Lightning St. Bridge-10PARA2101

Activity Status: Completed Project Title: Allocation to Parishes Projected End Date: 05/22/2018 Completed Activity Actual End Date:

Responsible Organization:

Calcasieu Parish Police Jury

Overall	Apr 1 thru Jun 30, 2020	To Date
Total Projected Budget from All Sources	N/A	\$538,072.00
Total Budget	\$0.00	\$538,072.00
Total Obligated	\$0.00	\$538,072.00
Total Funds Drawdown	\$0.00	\$538,072.00
Program Funds Drawdown	\$0.00	\$538,072.00
Program Income Drawdown	\$0.00	\$0.00
Program Income Received	\$0.00	\$0.00
Total Funds Expended	\$0.00	\$538,072.00
Calcasieu Parish Police Jury	\$0.00	\$538,072.00
Most Impacted and Distressed Expended	\$0.00	\$0.00
Match Contributed	\$0.00	\$0.00

Activity Description:

This project involves the reconstruction of the Lightning Street Bridge to adjust the elevation. The existing bridge spans approximately 76 feet and consists of precast concrete deck panels, precast concrete pile caps with timber pile substructure. The timber piles are in poor condition with substantial physical deterioration. Proposed improvements consists of the demolition of the existing bridge in its entirety and replacement with a new bridge structure consisting of drilled concrete shaft piling with precast concrete caps, deck panels and guardrail. The existing concrete revetment under the bridge will be replaced with new cast in place revetment. An existing water main attached to the existing bridge will be replaced with a new water main to be attached to the new bridge structure. The new bridge superstructure (caps, deck and guardrail) will be located above the 100 year base flood elevation as established by FEMA Flood Studies for the City of Sulphur incorporated area. Street approaches for the bridge will be rebuilt/raised to accommodate the new higher bridge.

Location Description:

Lightning Street, Sulphur, LA

Activity Progress Narrative:

No APA necessary, there were no expenditures in this quarter.



Accomplishments Performance Measures

	This Report Period	Cumulative Actual Total / Expected
	Total	Total
# of Linear feet of Public	0	0/76

Beneficiaries Performance Measures

	Benefie	Beneficiaries - Area Benefit Census			
	Low	Mod	Total	Low/Mod	
# of Persons	4204	3221	20118	36.91	
LMI%:				36.91	

Activity Locations

No Activity Locations found.

Other Funding Sources Budgeted - Detail

No Other Match Funding Sources Found

Other Funding Sources No Other Funding Sources Found **Total Other Funding Sources**



10PARA3202 - 901 Lakeshore - Calcasieu Calcasieu - 901 Lakeshore - 10PARA3202

Activitiy Category:

Rehabilitation/reconstruction of public facilities

Project Number:

3081

Projected Start Date: 04/15/2011

Benefit Type: Area Benefit (Census)

National Objective: Urgent Need

Activity Status: Under Way Project Title: Allocation to Parishes Projected End Date: 03/31/2021 Completed Activity Actual End Date:

Responsible Organization:

Calcasieu Parish Police Jury

Overall	Apr 1 thru Jun 30, 2020	To Date
Total Projected Budget from All Sources	N/A	\$1,752,645.64
Total Budget	\$109,136.40	\$1,752,645.64
Total Obligated	\$109,136.40	\$1,752,645.64
Total Funds Drawdown	\$0.00	\$1,636,885.84
Program Funds Drawdown	\$0.00	\$1,636,885.84
Program Income Drawdown	\$0.00	\$0.00
Program Income Received	\$0.00	\$0.00
Total Funds Expended	\$0.00	\$1,636,885.84
Calcasieu Parish Police Jury	\$0.00	\$1,636,885.84
Most Impacted and Distressed Expended	\$0.00	\$0.00
Match Contributed	\$0.00	\$0.00

Activity Description:

The Parish is requesting \$1,375,000 of CDBG Disaster Recovery funds for the hardening of the eleven (11) story Parish owned office building located at 901 Lakeshore Drive.

Location Description:

Lake Charles, La. - Calcasieu

Activity Progress Narrative:

Increase budget and obligated amount from \$1,643,509.24 to \$1,752,645.64.

	This Report Period	Cumulative Actual Total / Expected
	Total	Total
# of public facilities	0	0/1



	Beneficiaries - Area Benefit Census	Beneficiaries - Area Benefit Census		
	Low Mod Total	Low/Mod		
# of Persons	7252 3956 28630	39.15		
LMI%:		39.15		

Activity Locations

No Activity Locations found.

Other Funding Sources Budgeted - Detail

No Other Match Funding Sources Found

Other Funding Sources

No Other Funding Sources Found Total Other Funding Sources



Activity Title:

Calcasieu-Sulphur Public Works-10PARA3206

Activitiy Category:	Activity Status:
Rehabilitation/reconstruction of public facilities	Completed
Project Number:	Project Title:
3081	Allocation to Parishes
Projected Start Date:	Projected End Date:
07/15/2011	01/26/2015
Benefit Type: Area Benefit (Census)	Completed Activity Actual End Date:
National Objective:	Responsible Organization:
Urgent Need	Calcasieu Parish Police Jury

Overall	Apr 1 thru Jun 30, 2020	To Date
Total Projected Budget from All Sources	N/A	\$268,300.00
Total Budget	\$0.00	\$268,300.00
Total Obligated	\$0.00	\$268,300.00
Total Funds Drawdown	\$0.00	\$268,300.00
Program Funds Drawdown	\$0.00	\$268,300.00
Program Income Drawdown	\$0.00	\$0.00
Program Income Received	\$0.00	\$0.00
Total Funds Expended	\$0.00	\$268,300.00
Calcasieu Parish Police Jury	\$0.00	\$268,300.00
Most Impacted and Distressed Expended	\$0.00	\$0.00
Match Contributed	\$0.00	\$0.00

Activity Description:

The purpose of this project is to increase the capacity of the facility to accommodate the personnel required to remain on site, install additional security measures to ensure personnel and material safety by providing monitoring of the hallways and maintenance yard during and after storm events and construct sanitation improvements to provide appropriate facilities for personnel to utilize during storm events.

Location Description:

Sulphur, La. - Calcasieu

Activity Progress Narrative:

No APA necessary, there were no expenditures in this quarter.

Accomplishments Performance Measures

This Report Period Total

Cumulative Actual Total / Expected Total



	Benefic	Beneficiaries - Area Benefit Census		
	Low	Mod	Total	Low/Mod
# of Persons	4204	3221	20118	36.91
LMI%:				36.91

Activity Locations

No Activity Locations found.

Other Funding Sources Budgeted - Detail

No Other Match Funding Sources Found

Other Funding Sources No Other Funding Sources Found Total Other Funding Sources



10PARA3207-Vinton Water Plant- Calcasieu

Activity Title:

Calcasieu-Vinton Water Plant-10PARA3207

Activitiy Category:	Activity Status:
Rehabilitation/reconstruction of public facilities	Completed
Project Number:	Project Title:
3081	Allocation to Parishes
Projected Start Date:	Projected End Date:
08/01/2011	08/17/2011
Benefit Type: Area Benefit (Census)	Completed Activity Actual End Date:
National Objective:	Responsible Organization:
Low/Mod	Calcasieu Parish Police Jury

Overall	Apr 1 thru Jun 30, 2020	To Date
Total Projected Budget from All Sources	N/A	\$2,626.00
Total Budget	\$0.00	\$2,626.00
Total Obligated	\$0.00	\$2,626.00
Total Funds Drawdown	\$0.00	\$2,626.00
Program Funds Drawdown	\$0.00	\$2,626.00
Program Income Drawdown	\$0.00	\$0.00
Program Income Received	\$0.00	\$0.00
Total Funds Expended	\$0.00	\$2,626.00
Calcasieu Parish Police Jury	\$0.00	\$2,626.00
Most Impacted and Distressed Expended	\$0.00	\$0.00
Match Contributed	\$0.00	\$0.00

Activity Description:

The purpose of this project is to remove existing sheeting and replace with 26 gauge sheeting around the water pump shed, install insulation in the walls and ceiling, replace the door, install a steel canopy to cover water filters and construct a 120 mph wind rated building to be utilized as an equipment shed.

Location Description:

Vinton, La. - Calcasieu

Activity Progress Narrative:

No APA necessary, there were no expenditures in this quarter.

	This Report Period	Cumulative Actual Total / Expected
	Total	Total
# of public facilities	0	0/1



	Benef	Beneficiaries - Area Benefit Census		
	Lov	v Mod	Total	Low/Mod
# of Persons	1159	9 700	3287	56.56
LMI%:				56.56

Activity Locations

No Activity Locations found.

Other Funding Sources Budgeted - Detail

No Other Match Funding Sources Found

Other Funding Sources

No Other Funding Sources Found Total Other Funding Sources



10PARA3209-Retrofit Bay Doors-Calcasieu
Calcasieu-Retrofit Bay Doors-10PARA3209

Activitiy Category:

Rehabilitation/reconstruction of public facilities

Project Number:

3081

Projected Start Date: 09/30/2013

Benefit Type: Area Benefit (Census)

National Objective:

Urgent Need

Activity Status: Completed Project Title: Allocation to Parishes Projected End Date: 10/02/2015 Completed Activity Actual End Date:

Responsible Organization:

Calcasieu Parish Police Jury

Overall	Apr 1 thru Jun 30, 2020	To Date
Total Projected Budget from All Sources	N/A	\$9,605.00
Total Budget	\$0.00	\$9,605.00
Total Obligated	\$0.00	\$9,605.00
Total Funds Drawdown	\$0.00	\$9,605.00
Program Funds Drawdown	\$0.00	\$9,605.00
Program Income Drawdown	\$0.00	\$0.00
Program Income Received	\$0.00	\$0.00
Total Funds Expended	\$0.00	\$9,605.00
Calcasieu Parish Police Jury	\$0.00	\$9,605.00
Most Impacted and Distressed Expended	\$0.00	\$0.00
Match Contributed	\$0.00	\$0.00

Activity Description:

The Parish completed extensive research with all of the Fire Districts located within the unincorporated areas of the Parish to determine the need for new wind rated bay doors. The need is tremendous. The total list of bay doors needed is sixty five. The current budget for the project will only allow for the installation of ten of the sixty five bay doors. The list of doors requested was reviewed and prioritized. The current budget for the project will allow for the installation of new bay doors at the following locations:

- 1738 Sutherland Road 2 doors
- 1000 Topsy Road 2 doors
- 134 Fire House Road 3 doors
- 2888 Cardinal Lane 2 doors
- 5599 Hwy 14 East 2 doors
- 2991 Gauthier Road 6 doors
- 9253 Gulf Hwy 2 doors
- 789 W Houston River Road 4 doors
- 1786 Hwy 90 2 doors
- 3495 Hecker 4 doors

All bay doors at each station will be replaced to ensure the entire facility is secure from wind and water damage.

Location Description:

1015 Pithon Street, Lake Charles, LA 70602



Activity Progress Narrative:

No APA necessary, there were no expenditures in this quarter.

Accomplishments Performance Measures

	This Report Period	Cumulative Actual Total / Expected
	Total	Total
# of public facilities	0	0/10

Beneficiaries Performance Measures

	Beneficiaries - Area Benefit Census			
	Low	Mod	Total	Low/Mod
# of Persons	22347	15370	98551	38.27
LMI%:				38.27

Activity Locations

No Activity Locations found.

Other Funding Sources Budgeted - Detail No Other Match Funding Sources Found

Other Funding Sources

No Other Funding Sources Found Total Other Funding Sources



10PARA3211-Animal Services-Calcasieu
Calcasieu-Animal Services-10PARA3211

Activitiy Category:	Activity Status:
Rehabilitation/reconstruction of public facilities	Completed
Project Number:	Project Title:
3081	Allocation to Parishes
Projected Start Date:	Projected End Date:
09/01/2011	12/13/2012
Benefit Type: Area Benefit (Census)	Completed Activity Actual End Date:
National Objective:	Responsible Organization:
Urgent Need	Calcasieu Parish Police Jury

Overall	Apr 1 thru Jun 30, 2020	To Date
Total Projected Budget from All Sources	N/A	\$10,850.00
Total Budget	\$0.00	\$10,850.00
Total Obligated	\$0.00	\$10,850.00
Total Funds Drawdown	\$0.00	\$10,850.00
Program Funds Drawdown	\$0.00	\$10,850.00
Program Income Drawdown	\$0.00	\$0.00
Program Income Received	\$0.00	\$0.00
Total Funds Expended	\$0.00	\$10,850.00
Calcasieu Parish Police Jury	\$0.00	\$10,850.00
Most Impacted and Distressed Expended	\$0.00	\$0.00
Match Contributed	\$0.00	\$0.00

Activity Description:

The purpose of the project is for the hardening of the Parish Animal Services Facility. In order to provide protection to the animals housed at the Animal Services Facility during Hurricane Gustav, parish employees were required to relocate the animals to alternate facilities. The hardening of this facility will provide the necessary protection required to safely accommodate the animals and Parish staff required to care for the animals during future storm events.

Location Description:

5500-A Swift Plant Road, Lake Charles, La. - Calcasieu

Activity Progress Narrative:

No APA necessary, there were no expenditures in this quarter.

	This Report Period	Cumulative Actual Total / Expected
	Total	Total
# of public facilities	0	0/1



	Beneficiaries - Area Benefit Census			
	Low	Mod	Total	Low/Mod
# of Persons	44528	29366	183577	40.25
LMI%:				38.7

Activity Locations

No Activity Locations found.

Other Funding Sources Budgeted - Detail

No Other Match Funding Sources Found

Other Funding Sources

No Other Funding Sources Found Total Other Funding Sources



10PARA3402 - 2 Lift Stns - Calcasieu Calcasieu - 2 Lift Stns - 10PARA3402

Activitiy Category:

Rehabilitation/reconstruction of public facilities

Project Number:

3081

Projected Start Date: 01/01/2011

Benefit Type: Area Benefit (Census)

National Objective: **Urgent Need**

Activity Status: Completed **Project Title:** Allocation to Parishes **Projected End Date:** 10/02/2015 **Completed Activity Actual End Date:**

Responsible Organization:

Calcasieu Parish Police Jury

Overall	Apr 1 thru Jun 30, 2020	To Date
Total Projected Budget from All Sources	N/A	\$4,384.00
Total Budget	\$0.00	\$4,384.00
Total Obligated	\$0.00	\$4,384.00
Total Funds Drawdown	\$0.00	\$4,384.00
Program Funds Drawdown	\$0.00	\$4,384.00
Program Income Drawdown	\$0.00	\$0.00
Program Income Received	\$0.00	\$0.00
Total Funds Expended	\$0.00	\$4,384.00
Calcasieu Parish Police Jury	\$0.00	\$4,384.00
Most Impacted and Distressed Expended	\$0.00	\$0.00
Match Contributed	\$0.00	\$0.00

Activity Description:

The Parish is requesting CDBG Disaster Recovery funds for the elevation of two sewer lift stations within the City of Sulphur. Improvements to the Maplewood Lift Station #2 and the GNB Lift Station will include elevating the lift stations to protect against future storm surges.

Location Description:

Driftwood Lane, Maplewood Drive, Sulfur, La 70665

Activity Progress Narrative:

No APA necessary, there were no expenditures in this quarter.

	This Report Period	Cumulative Actual Total / Expected
	Total	Total
# of public facilities	0	0/0



	Beneficiari	es - Area Benefi	t Census	
	Low	Mod	Total	Low/Mod
# of Persons	0	0	0	0
LMI%:				

Activity Locations

No Activity Locations found.

Other Funding Sources Budgeted - Detail

No Other Match Funding Sources Found

Other Funding Sources

No Other Funding Sources Found Total Other Funding Sources



10PARA3403 - Maple Bridge - Calcasieu Calcasieu - Maple Bridge - 10PARA3403

Activitiy Category:

Rehabilitation/reconstruction of public facilities

Project Number:

3081

Projected Start Date: 06/30/2011 Benefit Type:

Area Benefit (Census)

National Objective: Urgent Need

Activity Status: Completed Project Title: Allocation to Parishes Projected End Date: 08/18/2011 Completed Activity Actual End Date: 08/19/2011 Responsible Organization: Calcasieu Parish Police Jury

Overall	Apr 1 thru Jun 30, 2020	To Date
Total Projected Budget from All Sources	N/A	\$17,856.00
Total Budget	\$0.00	\$17,856.00
Total Obligated	\$0.00	\$17,856.00
Total Funds Drawdown	\$0.00	\$17,856.00
Program Funds Drawdown	\$0.00	\$17,856.00
Program Income Drawdown	\$0.00	\$0.00
Program Income Received	\$0.00	\$0.00
Total Funds Expended	\$0.00	\$17,856.00
Calcasieu Parish Police Jury	\$0.00	\$17,856.00
Most Impacted and Distressed Expended	\$0.00	\$0.00
Match Contributed	\$0.00	\$0.00

Activity Description:

The purpose of this project is the mitigation of the Maplewood Drive Bridge.

Location Description:

Sulphur, La.

Activity Progress Narrative:

No APA necessary, there were no expenditures in this quarter.

	This Report Period	Cumulative Actual Total / Expected
	Total	Total
# of public facilities	0	0/0



	Beneficiaries	s - Area Benefi	t Census	
	Low	Mod	Total	Low/Mod
# of Persons	4204	3221	20118	36.91
LMI%:				36.91

Activity Locations

No Activity Locations found.

Other Funding Sources Budgeted - Detail

No Other Match Funding Sources Found

Other Funding Sources

No Other Funding Sources Found Total Other Funding Sources



12PAAD1001 - Cameron Parish Admin Alloc to Cameron Parish (PAAD)

Activitiy Category:	Activity Status:
Administration	Under Way
Project Number:	Project Title:
3081	Allocation to Parishes
Projected Start Date:	Projected End Date:
01/01/2010	12/31/2021
Benefit Type: N/A	Completed Activity Actual End Date:
National Objective:	Responsible Organization:
N/A	Cameron Parish Police Jury

Overall	Apr 1 thru Jun 30, 2020	To Date
Total Projected Budget from All Sources	N/A	\$265,741.00
Total Budget	\$0.00	\$265,741.00
Total Obligated	\$0.00	\$265,741.00
Total Funds Drawdown	\$0.00	\$217,640.18
Program Funds Drawdown	\$0.00	\$217,640.18
Program Income Drawdown	\$0.00	\$0.00
Program Income Received	\$0.00	\$0.00
Total Funds Expended	\$0.00	\$191,629.22
Cameron Parish Police Jury	\$0.00	\$191,629.22
Most Impacted and Distressed Expended	\$0.00	\$0.00
Match Contributed	\$0.00	\$0.00

Activity Description:

These funds will be used to pay reasonable administration costs from the parishes related to the execution of disaster recovery community development activities. Program administration costs will include staff and related costs required for overall program management, coordination, monitoring, reporting and evaluation.

Location Description:

Cameron Parish

Activity Progress Narrative:

No APA necessary, there were no expenditures in this quarter.

Accomplishments Performance Measures



No Beneficiaries Performance Measures found.

Activity Locations

No Activity Locations found.

Other Funding Sources Budgeted - Detail

No Other Match Funding Sources Found

Other Funding Sources No Other Funding Sources Found Total Other Funding Sources



12PARA3202 - Courthouse - Cameron Cameron - Courthouse - 12PARA3202

Activitiy Category:

Rehabilitation/reconstruction of public facilities

Project Number:

3081 Projected Start Date:

01/31/2011

Benefit Type: Area Benefit (Census)

National Objective:

Urgent Need

Activity Status: Completed Project Title: Allocation to Parishes Projected End Date: 02/14/2020 Completed Activity Actual End Date:

Responsible Organization:

Cameron Parish Police Jury

Overall	Apr 1 thru Jun 30, 2020	To Date
Total Projected Budget from All Sources	N/A	\$7,050,000.00
Total Budget	\$0.00	\$7,050,000.00
Total Obligated	\$0.00	\$7,050,000.00
Total Funds Drawdown	\$0.00	\$7,050,000.00
Program Funds Drawdown	\$0.00	\$7,050,000.00
Program Income Drawdown	\$0.00	\$0.00
Program Income Received	\$0.00	\$0.00
Total Funds Expended	\$0.00	\$7,050,000.00
Cameron Parish Police Jury	\$0.00	\$7,050,000.00
Most Impacted and Distressed Expended	\$0.00	\$0.00
Match Contributed	\$0.00	\$0.00

Activity Description:

Renovation of parish courthouse.

Location Description:

Cameron Parish, LA

Activity Progress Narrative:

No APA necessary, there were no expenditures in this quarter.

	This Report Period	Cumulative Actual Total / Expected
	Total	Total
# of public facilities	0	0/1





	Benefic	Beneficiaries - Area Benefit Census		
	Low	Mod	Total	Low/Mod
# of Persons	2069	2040	9926	41.40
LMI%:				44.08

Activity Locations

No Activity Locations found.

Other Funding Sources Budgeted - Detail

No Other Match Funding Sources Found

Other Funding Sources

No Other Funding Sources Found Total Other Funding Sources



Grantee Activity Number:

Activity Title:

Activitiy Category:

Rehabilitation/reconstruction of other non-residential

Project Number: 3081

Projected Start Date: 12/01/2018

Benefit Type: Area Benefit (Census)

National Objective: Urgent Need

12PARA3301-Rockefeller Refuge Shoreline-Cameron Cameron-Rockefeller Refuge Shoreline-12PARA3301

Activity Status: Under Way Project Title: Allocation to Parishes Projected End Date: 01/06/2021 Completed Activity Actual End Date:

Responsible Organization:

Cameron Parish Police Jury

Overall	Apr 1 thru Jun 30, 2020	To Date
Total Projected Budget from All Sources	N/A	\$4,270,262.72
Total Budget	\$0.00	\$4,270,262.72
Total Obligated	\$0.00	\$4,270,262.72
Total Funds Drawdown	\$28,084.00	\$401,715.00
Program Funds Drawdown	\$28,084.00	\$401,715.00
Program Income Drawdown	\$0.00	\$0.00
Program Income Received	\$0.00	\$0.00
Total Funds Expended	\$28,084.00	\$401,715.00
Cameron Parish Police Jury	\$28,084.00	\$401,715.00
Most Impacted and Distressed Expended	\$0.00	\$0.00
Match Contributed	\$0.00	\$0.00

Activity Description:

To help combat the direct loss of wetlands in the Rockefeller Refuge, Cameron Parish is proposing to construct a 0.72-mile segment of shoreline protection along the Gulf coast. The project's intent is to halt erosion along a portion of Rockefeller Refuge that is located west of Joseph Harbor Bayou.

Location Description:

3 miles west of Joseph Harbor in Cameron Parish

Activity Progress Narrative:

Rockefeller Refuge Shoreline Protection Project - application dated 10/18/18; application approved 12/11/18; ERR approved/release of funds 4/15/19; C.H. Fenstermaker & Associates contract dated 5/17/19; project amendment no. 1 approved 1/7/20; Engineering plans and specifications approved 12/17/19; bids received 2/20/20; construction contract awarded to Rigid Constructors, LLC 3/10/20; notice to proceed issued 4/20/20.



Accomplishments Performance Measures

No Accomplishments Performance Measures

Beneficiaries Performance Measures No Beneficiaries Performance Measures found.

Activity Locations

No Activity Locations found.

Other Funding Sources Budgeted - Detail No Other Match Funding Sources Found

Other Funding Sources No Other Funding Sources Found Total Other Funding Sources



13PARA3402 - Sicily Island - Catahoula Catahoula - Sicily Island - 13PARA3402

Activitiy Category:

Rehabilitation/reconstruction of public facilities

Project Number:

3081

Projected Start Date: 07/31/2011

Benefit Type: Area Benefit (Census)

National Objective:

Low/Mod

Activity Status: Under Way **Project Title:** Allocation to Parishes **Projected End Date:** 12/30/2020 **Completed Activity Actual End Date:**

Responsible Organization:

Catahoula Parish Police Jury

Overall	Apr 1 thru Jun 30, 2020	To Date
Total Projected Budget from All Sources	N/A	\$225,319.40
Total Budget	(\$113,289.85)	\$225,319.40
Total Obligated	(\$113,289.85)	\$225,319.40
Total Funds Drawdown	\$0.00	\$105,161.85
Program Funds Drawdown	\$0.00	\$105,161.85
Program Income Drawdown	\$0.00	\$0.00
Program Income Received	\$0.00	\$0.00
Total Funds Expended	\$0.00	\$105,161.85
Catahoula Parish Police Jury	\$0.00	\$105,161.85
Most Impacted and Distressed Expended	\$0.00	\$0.00
Match Contributed	\$0.00	\$0.00

Activity Description:

This project consists of replacing inadequate drainage structures found within Hooter Bayou. The channel shall be reshaped, smoothed, and improved to provide adequate hydraulic capacity along approximately 20,000 LF of the Hooter Bayou segment and 4,000 LF of an unnamed drainage channel beginning in the South part of town near the Sicily Island School.

Location Description:

Sicily Island, La. - Catahoula

Activity Progress Narrative:

Decrease budget and obligated amount from \$338,609.25 to \$225,319.40.

	This Report Period	Cumulative Actual Total / Expected
	Total	Total
# of public facilities	0	0/1



	Benefi	ciaries - Area Be	enefit Census	
	Low	Mod	Total	Low/Mod
# of Persons	200	79	467	59.74
LMI%:				59.74

Activity Locations

No Activity Locations found.

Other Funding Sources Budgeted - Detail

No Other Match Funding Sources Found

Other Funding Sources

No Other Funding Sources Found Total Other Funding Sources



13PARA3406 - Jonesville - Catahoula Catahoula - Jonesville - 13PARA3406

Activitiy Category:

Rehabilitation/reconstruction of public facilities

Project Number:

3081

Projected Start Date: 07/31/2011

Benefit Type: Area Benefit (Census)

National Objective:

Low/Mod

Activity Status: Under Way **Project Title:** Allocation to Parishes **Projected End Date:** 12/30/2020 **Completed Activity Actual End Date:**

Responsible Organization:

Catahoula Parish Police Jury

Overall	Apr 1 thru Jun 30, 2020	To Date
Total Projected Budget from All Sources	N/A	\$107,071.67
Total Budget	(\$2,961.23)	\$107,071.67
Total Obligated	(\$2,961.23)	\$107,071.67
Total Funds Drawdown	\$0.00	\$107,071.67
Program Funds Drawdown	\$0.00	\$107,071.67
Program Income Drawdown	\$0.00	\$0.00
Program Income Received	\$0.00	\$0.00
Total Funds Expended	\$0.00	\$107,071.67
Catahoula Parish Police Jury	\$0.00	\$107,071.67
Most Impacted and Distressed Expended	\$0.00	\$0.00
Match Contributed	\$0.00	\$0.00

Activity Description:

This project consists of replacing inadequate and damaged drainage structure, clearing of fallen trees, grubbing of roots and stumps, and removing accumulated storm debris. Approximately 120 LF of 24" diameter culverts will be replaced. The channel shall be reshaped, smoothed, and improved to provide adequate hydraulic capacity along approximately 9,700 LF (4.5 acres) of waterway along Woodlawn and Jasmine Streets in the West part of town, which is considered a residential area.

Location Description:

Jonesville, La. - Catahoula

Activity Progress Narrative:

Decrease budget and obligated amount from \$110,032.90 to \$107,071.67.

	This Report Period	Cumulative Actual Total / Expected
	Total	Total
# of public facilities	0	0/1



			Beneficiaries - Area Benefit Census			
	Low	/ Mod	Total	Low/Mod		
# of Persons	955	5 367	2358	56.06		
LMI%:				56.06		

Activity Locations

No Activity Locations found.

Other Funding Sources Budgeted - Detail

No Other Match Funding Sources Found

Other Funding Sources

No Other Funding Sources Found Total Other Funding Sources



13PARA3408 - Wallace Lake - Catahoula Catahoula - Wallace Lake - 13PARA3408

Activitiy Category:	Activity Status:
Rehabilitation/reconstruction of public facilities	Completed
Project Number:	Project Title:
3081	Allocation to Parishes
Projected Start Date:	Projected End Date:
08/01/2011	08/20/2018
Benefit Type: Area Benefit (Census)	Completed Activity Actual End Date:
National Objective:	Responsible Organization:
Urgent Need	Catahoula Parish Police Jury

Overall	Apr 1 thru Jun 30, 2020	To Date
Total Projected Budget from All Sources	N/A	\$414,483.11
Total Budget	\$0.00	\$414,483.11
Total Obligated	\$0.00	\$414,483.11
Total Funds Drawdown	\$0.00	\$414,483.11
Program Funds Drawdown	\$0.00	\$414,483.11
Program Income Drawdown	\$0.00	\$0.00
Program Income Received	\$0.00	\$0.00
Total Funds Expended	\$0.00	\$414,483.11
Catahoula Parish Police Jury	\$0.00	\$414,483.11
Most Impacted and Distressed Expended	\$0.00	\$0.00
Match Contributed	\$0.00	\$0.00

Activity Description:

This project consists of the construction of an adequately sized drainage control structure, which would drain storm water out of Wallace Lake and into Ouachita River. It will involve replacing the existing control structure under Patton Church Road with a new 48" diameter culvert, 36" diameter overflow standpipe, control gates, a walkway, and bedding material.

Location Description:

Jonesville, La. - Catahoula

Activity Progress Narrative:

No APA necessary, there were no expenditures in this quarter.

	This Report Period	Cumulative Actual Total / Expected
	Total	Total
# of public facilities	0	0/1





Beneficiar	Beneficiaries - Area Benefit Census			
Low	Mod	Total	Low/Mod	
848	850	3525	48.17	
			48.17	
	Low	Low Mod	Low Mod Total	

Activity Locations

No Activity Locations found.

Other Funding Sources Budgeted - Detail

No Other Match Funding Sources Found

Other Funding Sources

No Other Funding Sources Found Total Other Funding Sources



Grantee Activity Number:

Activity Title:

Activitiy Category:

Construction/reconstruction of water lift stations

Project Number:

3081

Projected Start Date: 06/29/2013

Benefit Type: Area Benefit (Census)

National Objective: Low/Mod

13PARA3409-T/Jonesville HMGP Drainage-Catahoula Catahoula-T/Jonesville HMGP Drainage-13PARA3409

Activity Status: Under Way Project Title: Allocation to Parishes Projected End Date: 12/30/2020 Completed Activity Actual End Date:

Responsible Organization:

Catahoula Parish Police Jury

Overall	Apr 1 thru Jun 30, 2020	To Date
Total Projected Budget from All Sources	N/A	\$316,116.02
Total Budget	\$0.00	\$316,116.02
Total Obligated	\$0.00	\$316,116.02
Total Funds Drawdown	\$4,471.00	\$50,841.02
Program Funds Drawdown	\$4,471.00	\$50,841.02
Program Income Drawdown	\$0.00	\$0.00
Program Income Received	\$0.00	\$0.00
Total Funds Expended	\$4,471.00	\$50,841.02
Catahoula Parish Police Jury	\$4,471.00	\$50,841.02
Most Impacted and Distressed Expended	\$0.00	\$0.00
Match Contributed	\$0.00	\$0.00

Activity Description:

This project consists of upgrading the existing pump station facility, for the Town of Jonesville using funds from the Office of Community Development (OCD) Disaster Recovery Unit (DRU). The Town of Jonesville is protected from floodwaters by a ringlevee and a Pump Station. During heavy rain events, the water level in Little River rises and causes back flooding which floods the Town's streets, residents, and sewer system. The Pump Station removes rain water inside the ring-levee and conveys the storm water to Little River through an existing channel. The existing Pump Station contains an existing metal building, discharge pumps, pump discharge pipes, and gravity discharge pipes with cast-iron slide gates.

The purpose of the project is to increase the station's capacity for gravity discharge; thereby, enabling the Pump Station to reduce flooding issues within the Town. Improvements will include installing two (2) 108" diameter RCP gravity drainage pipes with cast-iron slide grates, anti-seep collars, grading and related site work. The slide gates will allow the option of gravity drainage during smaller rain events, and will close to allow the activation of the pumps during heavier rain events. In addition, the gates will prevent backwater flooding from entering the pump station.

Location Description:

West Park Street @ Ring Levee, Jonesville, LA 71343



Activity Progress Narrative:

Processing of request for payments and review files for completion. Updated financials.

Accomplishments Performance Measures

	This Report Period	Cumulative Actual Total / Expected
	Total	Total
# of public facilities	0	0/1

Beneficiaries Performance Measures

	Benef	iciaries - Area Be	nefit Census	
	Low	v Mod	Total	Low/Mod
# of Persons	955	5 367	2358	56.06
LMI%:				56.06

Activity Locations

No Activity Locations found.

Other Funding Sources Budgeted - Detail

No Other Match Funding Sources Found

Other Funding Sources No Other Funding Sources Found Total Other Funding Sources



17PARA1101 - Home Repair - EBR EBR - Home Repair - 17PARA1101

Activitiy Category:

Rehabilitation/reconstruction of residential structures

Project Number:

3081

Projected Start Date: 01/01/2011

Benefit Type: Direct Benefit (Households)

National Objective:

Low/Mod

Activity Status: Under Way Project Title: Allocation to Parishes Projected End Date: 06/30/2020 Completed Activity Actual End Date:

Responsible Organization:

East Baton Rouge Parish

Overall	Apr 1 thru Jun 30, 2020	To Date
Total Projected Budget from All Sources	N/A	\$345,134.50
Total Budget	\$0.00	\$345,134.50
Total Obligated	\$0.00	\$345,134.50
Total Funds Drawdown	\$0.00	\$345,134.50
Program Funds Drawdown	\$0.00	\$345,134.50
Program Income Drawdown	\$0.00	\$0.00
Program Income Received	\$0.00	\$0.00
Total Funds Expended	\$0.00	\$345,134.50
East Baton Rouge Parish	\$0.00	\$345,134.50
Most Impacted and Distressed Expended	\$0.00	\$0.00
Match Contributed	\$0.00	\$0.00

Activity Description:

To provide home repair to residents of East Baton Rouge Parish who's homes were damaged from Hurricane Gustav.

Location Description:

Throughout East Baton Rouge Parish, LA

Activity Progress Narrative:

No APA necessary, there were no expenditures in this quarter.

	This Report Period	Cumulative Actual Total / Expected
	Total	Total
# of Properties	0	28/19
	This Report Period	Cumulative Actual Total / Expected
	Total	Total



# of Housing Units	0	28/19
# of Singlefamily Units	0	28/19

	This Report Period		Cumula	Cumulative Actual Total / Expected			
	Low	Mod	Total	Low	Mod	Total	Low/Mod
# of Households	0	0	0	28/19	0/0	28/19	100.00
# Owner Households	0	0	0	28/19	0/0	28/19	100.00

Activity Locations

No Activity Locations found.

Other Funding Sources Budgeted - Detail No Other Match Funding Sources Found

Other Funding Sources

No Other Funding Sources Found Total Other Funding Sources



17PARA1203 - GAP Financing PD - EBR EBR - GAP Financing PD - 17PARA1203

Activitiy Category:

Affordable Rental Housing **Project Number:**

3081

Projected Start Date: 01/01/2011

Benefit Type: Direct Benefit (Households)

National Objective: Low/Mod

Activity Status: Under Way Project Title: Allocation to Parishes Projected End Date: 06/30/2020 Completed Activity Actual End Date:

Responsible Organization:

East Baton Rouge Parish

Overall	Apr 1 thru Jun 30, 2020	To Date
Total Projected Budget from All Sources	N/A	\$257,801.87
Total Budget	\$0.00	\$257,801.87
Total Obligated	\$0.00	\$257,801.87
Total Funds Drawdown	\$0.00	\$171,578.36
Program Funds Drawdown	\$0.00	\$171,578.36
Program Income Drawdown	\$0.00	\$0.00
Program Income Received	\$0.00	\$0.00
Total Funds Expended	\$0.00	\$171,578.36
East Baton Rouge Parish	\$0.00	\$171,578.36
Most Impacted and Distressed Expended	\$0.00	\$0.00
Match Contributed	\$0.00	\$0.00

Activity Description:

GAP Financing Program - Parish is using part of its regular parish allocation to supplement the GAP Financing Program as part of its Affordable Rental Housing allocation

Location Description:

Throughout East Baton Rouge Parish, LA

Activity Progress Narrative:

No APA necessary, there were no expenditures in this quarter.

	This Report Period	Cumulative Actual Total / Expected
	Total	Total
# of Properties	0	0/0
	This Report Period	Cumulative Actual Total / Expected
	Total	Total



# of Housing Units	0	0/0
# of Multifamily Units	0	0/0
# of Singlefamily Units	0	0/0

	This Report Period		Cumula	Cumulative Actual Total / Expected			
	Low	Mod	Total	Low	Mod	Total	Low/Mod
# of Households	0	0	0	0/0	0/0	0/0	0
# Renter Households	0	0	0	0/0	0/0	0/0	0

Activity Locations

No Activity Locations found.

Other Funding Sources Budgeted - Detail

No Other Match Funding Sources Found

Other Funding Sources No Other Funding Sources Found Total Other Funding Sources



17PARA1502 - Rental Rehab PD - EBR EBR - Rental Rehab PD - 17PARA1502

Activitiy Category:

Affordable Rental Housing **Project Number:**

3081 Projected Start Date:

01/01/2011

Benefit Type: Direct Benefit (Households)

National Objective: Low/Mod

Activity Status: Under Way Project Title: Allocation to Parishes Projected End Date: 06/30/2020 Completed Activity Actual End Date:

Responsible Organization:

East Baton Rouge Parish

Overall	Apr 1 thru Jun 30, 2020	To Date
Total Projected Budget from All Sources	N/A	\$33,790.97
Total Budget	\$0.00	\$33,790.97
Total Obligated	\$0.00	\$33,790.97
Total Funds Drawdown	\$0.00	\$33,790.97
Program Funds Drawdown	\$0.00	\$33,790.97
Program Income Drawdown	\$0.00	\$0.00
Program Income Received	\$0.00	\$0.00
Total Funds Expended	\$0.00	\$33,790.97
East Baton Rouge Parish	\$0.00	\$33,790.97
Most Impacted and Distressed Expended	\$0.00	\$0.00
Match Contributed	\$0.00	\$0.00

Activity Description:

Rental Rehab Program - Parish is using part of its regular parish allocation to supplement the Rental Rehab Program as part of its Affordable Rental Housing allocation

Location Description:

Across East Baton Rouge Parish, LA

Activity Progress Narrative:

No APA necessary, there were no expenditures in this quarter.

	This Report Period	Cumulative Actual Total / Expected
	Total	Total
# of Properties	0	0/0
	This Report Period	Cumulative Actual Total / Expected
	Total	Total



# of Housing Units	0	0/0
# of Multifamily Units	0	0/0
# of Singlefamily Units	0	0/0

	This Report Period		Cumula	Cumulative Actual Total / Expected			
	Low	Mod	Total	Low	Mod	Total	Low/Mod
# of Households	0	0	0	0/0	0/0	0/0	0
# Renter Households	0	0	0	0/0	0/0	0/0	0

Activity Locations

No Activity Locations found.

Other Funding Sources Budgeted - Detail

No Other Match Funding Sources Found

Other Funding Sources No Other Funding Sources Found Total Other Funding Sources



17PARA	1503	-Elysian	2-EBR
EBR-Ely	/sian	2-17PAF	RA1503

Activitiy Category:

Rehabilitation/reconstruction of residential structures

Project Number:

3081

Projected Start Date: 03/01/2015

Benefit Type: Direct Benefit (Households)

National Objective:

Low/Mod

Activity Status:

Under Way **Project Title:** Allocation to Parishes **Projected End Date:** 06/30/2020 **Completed Activity Actual End Date:**

Responsible Organization:

East Baton Rouge Parish

Overall	Apr 1 thru Jun 30, 2020	To Date
Total Projected Budget from All Sources	N/A	\$808,462.19
Total Budget	\$0.00	\$808,462.19
Total Obligated	\$0.00	\$808,462.19
Total Funds Drawdown	\$0.00	\$606,805.50
Program Funds Drawdown	\$0.00	\$606,805.50
Program Income Drawdown	\$0.00	\$0.00
Program Income Received	\$0.00	\$0.00
Total Funds Expended	\$0.00	\$606,805.50
East Baton Rouge Parish	\$0.00	\$606,805.50
Most Impacted and Distressed Expended	\$0.00	\$0.00
Match Contributed	\$0.00	\$0.00

Activity Description:

The number and type of units, including configuration (i.e., BR/BA), and income targeting information that comprise the unit mix for the Project is summarized in the table below.Fifty-one percentof the units (51units) at The ElysianIIwill provide new construction affordable rental housing for Low to Moderate Income (LMI) households. Assuming 1.5 persons per bedroom, the Project will provide housing for up to113LMI persons and 106 market rate tenants.

Location Description:

Baton Rouge, La.

Activity Progress Narrative:

No APA necessary, there were no expenditures in this quarter.

Accomplishments Performance Measures

This Report Period Total Cumulative Actual Total / Expected Total





0

0/5

	This Report Period	Cumulative Actual Total / Expected
	Total	Total
# of Housing Units	0	0/51
# of Singlefamily Units	0	0/51

Beneficiaries Performance Measures

	This Report Period		Cumula	Cumulative Actual Total / Expected			
	Low	Mod	Total	Low	Mod	Total	Low/Mod
# of Households	0	0	0	0/113	0/0	0/219	0
# Renter Households	0	0	0	0/113	0/0	0/219	0

Activity Locations

No Activity Locations found.

Other Funding Sources Budgeted - Detail

No Other Match Funding Sources Found

Other Funding Sources

No Other Funding Sources Found Total Other Funding Sources



17PARA1701 - Neighborhood Rehab - EBR EBR - Neighborhood Rehab - 17PARA1701

Activitiy Category:

Acquisition - general **Project Number:** 3081 **Projected Start Date:** 07/01/2011 **Benefit Type:** Area Benefit (Census)

National Objective: Low/Mod

Activity Status: Under Way Project Title: Allocation to Parishes Projected End Date: 06/30/2020 Completed Activity Actual End Date:

Responsible Organization:

East Baton Rouge Parish

Overall	Apr 1 thru Jun 30, 2020	To Date
Total Projected Budget from All Sources	N/A	\$507,532.16
Total Budget	\$0.00	\$507,532.16
Total Obligated	\$0.00	\$507,532.16
Total Funds Drawdown	\$0.00	\$436,236.96
Program Funds Drawdown	\$0.00	\$436,236.96
Program Income Drawdown	\$0.00	\$0.00
Program Income Received	\$0.00	\$0.00
Total Funds Expended	\$0.00	\$436,236.96
East Baton Rouge Parish	\$0.00	\$436,236.96
Most Impacted and Distressed Expended	\$0.00	\$0.00
Match Contributed	\$0.00	\$0.00

Activity Description:

The purpose of this activity is to put abandoned properties in disparate neighborhoods back into service to re-establish the communities.

Location Description:

Across East Baton Rouge Parish, LA

Activity Progress Narrative:

No APA necessary, there were no expenditures in this quarter.

	This Report Period	Cumulative Actual Total / Expected
	Total	Total
# of Properties	0	40/50
	This Report Period	Cumulative Actual Total / Expected
	Total	Total



# of Housing Units	0	40/50
# of Singlefamily Units	0	40/50

No Beneficiaries Performance Measures found.

Activity Locations

No Activity Locations found.

Other Funding Sources Budgeted - Detail

No Other Match Funding Sources Found

Other Funding Sources No Other Funding Sources Found Total Other Funding Sources



17PARA2101-E Chimes Bridge Repair-EBR EBR-E Chimes Bridge Repair-17PARA2101

Activitiy Category:

Rehabilitation/reconstruction of public facilities

Project Number:

3081

Projected Start Date: 03/01/2011

Benefit Type: Area Benefit (Census)

National Objective: Low/Mod

Activity Status: Under Way Project Title: Allocation to Parishes Projected End Date: 03/31/2021 Completed Activity Actual End Date:

Responsible Organization:

East Baton Rouge Parish

Overall	Apr 1 thru Jun 30, 2020	To Date
Total Projected Budget from All Sources	N/A	\$2,669,247.57
Total Budget	\$0.00	\$2,669,247.57
Total Obligated	\$0.00	\$2,669,247.57
Total Funds Drawdown	\$0.00	\$2,621,785.62
Program Funds Drawdown	\$0.00	\$2,621,785.62
Program Income Drawdown	\$0.00	\$0.00
Program Income Received	\$0.00	\$0.00
Total Funds Expended	\$0.00	\$2,621,785.62
East Baton Rouge Parish	\$0.00	\$2,621,785.62
Most Impacted and Distressed Expended	\$0.00	\$0.00
Match Contributed	\$0.00	\$0.00

Activity Description:

The purpose of this project is to construct new bridges on E Chimes, E Garfield, and Taylor St to reduce water backup that caused significant flooding during Hurricane Gustav.

Location Description:

Baton Rouge, La. - East Baton Rouge

Activity Progress Narrative:

No APA necessary, there were no expenditures in this quarter.

	This Report Period	Cumulative Actual Total / Expected
	Total	Total
# of public facilities	0	0/1





	Beneficiaries - Area Benefit Census			
	Low	Mod	Total	Low/Mod
# of Persons	7177	2046	11759	78.43
LMI%:				78.43

Activity Locations

No Activity Locations found.

Other Funding Sources Budgeted - Detail

No Other Match Funding Sources Found

Other Funding Sources

No Other Funding Sources Found Total Other Funding Sources



17PARA2102-Amelia Earhart-Sally Ride-EBR

Activity Title:

EBR-Amelia Earhart-Sally Ride-17PARA2102

Activitiy Category:	Activity Status:
Rehabilitation/reconstruction of public facilities	Completed
Project Number:	Project Title:
3081	Allocation to Parishes
Projected Start Date:	Projected End Date:
12/29/2012	12/31/2018
Benefit Type: Area Benefit (Census)	Completed Activity Actual End Date:
National Objective:	Responsible Organization:
Low/Mod	East Baton Rouge Parish

Overall	Apr 1 thru Jun 30, 2020	To Date
Total Projected Budget from All Sources	N/A	\$1,379,646.99
Total Budget	\$0.00	\$1,379,646.99
Total Obligated	\$0.00	\$1,379,646.99
Total Funds Drawdown	\$0.00	\$1,379,646.99
Program Funds Drawdown	\$0.00	\$1,379,646.99
Program Income Drawdown	\$0.00	\$0.00
Program Income Received	\$0.00	\$0.00
Total Funds Expended	\$0.00	\$1,379,646.99
East Baton Rouge Parish	\$0.00	\$1,379,646.99
Most Impacted and Distressed Expended	\$0.00	\$0.00
Match Contributed	\$0.00	\$0.00

Activity Description:

The purpose of this project is to repair bridges on Amelia Earhart and Sally Ride.

Location Description:

Baton Rouge, La. - East Baton Rouge

Activity Progress Narrative:

No APA necessary, there were no expenditures in this quarter.

	This Report Period	Cumulative Actual Total / Expected
	Total	Total
# of public facilities	0	0/1



	Beneficiaries - Area Benefit Census			
	Low	Mod	Total	Low/Mod
# of Persons	974	126	1316	83.59
LMI%:				83.59

Activity Locations

No Activity Locations found.

Other Funding Sources Budgeted - Detail

No Other Match Funding Sources Found

Other Funding Sources

No Other Funding Sources Found Total Other Funding Sources



17PARA2105-Bridge Repair UN Group-EBR EBR-Bridge Repair UN Group-17PARA2105

Activitiy Category:

Rehabilitation/reconstruction of public facilities

Project Number:

3081

Projected Start Date: 06/28/2013

Benefit Type: Area Benefit (Census)

National Objective: **Urgent Need**

Activity Status: Under Way **Project Title:** Allocation to Parishes **Projected End Date:** 06/30/2021 **Completed Activity Actual End Date:**

Responsible Organization:

East Baton Rouge Parish

Overall	Apr 1 thru Jun 30, 2020	To Date
Total Projected Budget from All Sources	N/A	\$6,080,607.64
Total Budget	\$0.00	\$6,080,607.64
Total Obligated	\$0.00	\$6,080,607.64
Total Funds Drawdown	\$544,777.25	\$5,985,176.25
Program Funds Drawdown	\$544,777.25	\$5,985,176.25
Program Income Drawdown	\$0.00	\$0.00
Program Income Received	\$0.00	\$0.00
Total Funds Expended	\$544,777.25	\$5,985,176.25
East Baton Rouge Parish	\$544,777.25	\$5,985,176.25
Most Impacted and Distressed Expended	\$0.00	\$0.00
Match Contributed	\$0.00	\$0.00

Activity Description:

Fifty-seven (57) bridges in East Baton Rouge Parish are currently rated four (out of 9) or below, a marginally poor to critical condition warranting major rehabilitation to replacement, or closure. Nineteen (19) of these fifty-seven are load rated to 15 tons or below for safety reasons and are not considered adequate for heavy trucks, traffic associated with heavy vehicles utilized by first responders (fire trucks, debris movers...), garbage trucks, or school buses. These bridges are mostly structurally supported by timber. Woodland Ridge at Jones Creek, Cayhanga Parkway at Jones Creek, Claycut Road at Ward Creek, Port Hudson-Pride Road at Little Sandy Creek and Mollylea at Jones Creek are some of the aforementioned bridges. These bridges are considered structurally inadequate to withstand the forces associated with surge waters and riverine flooding from storms such as hurricanes. The possibility of a failure occurring on one or more of these bridges during a future storm event such as a hurricane, would create an unnecessary and dangerous burden on those trying to evacuate or service the area. New bridges will be all concrete and surge resistant and structurally superior to what exist today with new approaches to handle any type of vehicle that may be subject to crossing during an evacuation or emergency situation.

It was also noticed bridges with a timber substructure pile configuration tended to "hang-up" more debris increasing the likelihood of upstream flooding. These bridges have notable hydraulic grade jumps (increase in flood water surface elevation) at the upstream side caused by constrictions in the stream channel at the bridge locations. During intense rainfall events associated with hurricanes, upstream flooding is a real potential threat in these immediate watersheds. Hydraulic capacity of each of these bridges is considered to be inadequate. The bridges are not adequately sized to handle the large amounts of water associated with stream flooding and extreme rainfall. The accumulation of excess water at these undersized structures, immediately after Hurricane Gustav, caused water to back up resulting in significant flooding upstream and downstream of the bridges and along the roadside ditches. The installation of an adequately sized bridge would prevent this problem from



occurring in the event of future floods or hurricanes.

For these structures, it will be necessary to conduct a complete topographic survey, create a comprehensive design study, and prepare plans and specifications to construct a new and functional bridge. These proposed bridge improvements will not only increase the load capacity and safety of each bridge but will also aid the parish in the economic recovery of Hurricane Gustav. Increasing the bridge spans will increase their hydraulic capacity and reduce the upstream impoundment of storm water by allowing it to flow more freely and recede at a much quicker rate during future events of storm and riverine flooding.

Location Description:

9647 Cuyhanga Parkway, Baton Rouge, LA 70815

Activity Progress Narrative:

Payment for construction on Woodland Ridge.

Accomplishments Performance Measures

	This Report Period	Cumulative Actual Total / Expected
	Total	Total
# of public facilities	0	0/5

Beneficiaries Performance Measures

	Beneficiaries - Area Benefit Census			
	Low	Mod	Total	Low/Mod
# of Persons	2919	2938	19453	30.11
LMI%:				30.11

Activity Locations

No Activity Locations found.

Other Funding Sources Budgeted - Detail

No Other Match Funding Sources Found

Other Funding Sources No Other Funding Sources Found Total Other Funding Sources



Activity Title:

EBR-Bridge Repair, LMI Group II-17PARA2106

Activitiy Category:	Activity Status:
Rehabilitation/reconstruction of public facilities	Under Way
Project Number:	Project Title:
3081	Allocation to Parishes
Projected Start Date:	Projected End Date:
05/31/2013	09/30/2020
Benefit Type: Area Benefit (Census)	Completed Activity Actual End Date:
National Objective:	Responsible Organization:
Low/Mod	East Baton Rouge Parish

Overall	Apr 1 thru Jun 30, 2020	To Date
Total Projected Budget from All Sources	N/A	\$6,327,453.06
Total Budget	\$0.00	\$6,327,453.06
Total Obligated	\$0.00	\$6,327,453.06
Total Funds Drawdown	\$0.00	\$4,648,436.20
Program Funds Drawdown	\$0.00	\$4,648,436.20
Program Income Drawdown	\$0.00	\$0.00
Program Income Received	\$0.00	\$0.00
Total Funds Expended	\$0.00	\$4,648,436.20
East Baton Rouge Parish	\$0.00	\$4,648,436.20
Most Impacted and Distressed Expended	\$0.00	\$0.00
Match Contributed	\$0.00	\$0.00

Activity Description:

During intense rainfall events associated with hurricanes, upstream flooding is a real potential threat in these immediate watersheds. Hydraulic capacity of each of these bridges is considered to be inadequate. The bridges are not adequately sized to handle the large amounts of water associated with stream flooding and extreme rainfall. The accumulation of excess water at these undersized structures, immediately after Hurricane Gustav, caused water to back up resulting in significant flooding upstream and downstream of the bridges and along the roadside ditches. The installation of an adequately sized bridge would prevent this problem from occurring in the event of future floods or hurricanes. Majority of the areas drained through the channels that pass beneath these bridges are low to moderate income areas (LMI).

Location Description:

East Baton Rouge Parish

Activity Progress Narrative:

No APA necessary, there were no expenditures in this quarter.



Accomplishments Performance Measures

No Accomplishments Performance Measures

Beneficiaries Performance Measures

	Beneficiaries - Area Be	Beneficiaries - Area Benefit Census		
	Low Mod	Total	Low/Mod	
# of Persons	26982 17920	112437	39.94	
LMI%:			39.94	

Activity Locations

No Activity Locations found.

Other Funding Sources Budgeted - Detail

No Other Match Funding Sources Found

Other Funding Sources

No Other Funding Sources Found Total Other Funding Sources



Activity Title:

EBR-Bridge Repair LMI Group 3-17PARA2107

Activitiy Category:	Activity Status:
Rehabilitation/reconstruction of public facilities	Under Way
Project Number:	Project Title:
3081	Allocation to Parishes
Projected Start Date:	Projected End Date:
10/29/2013	12/31/2020
Benefit Type: Area Benefit (Census)	Completed Activity Actual End Date:
National Objective:	Responsible Organization:
Low/Mod	East Baton Rouge Parish

Overall	Apr 1 thru Jun 30, 2020	To Date
Total Projected Budget from All Sources	N/A	\$2,650,087.96
Total Budget	\$0.00	\$2,650,087.96
Total Obligated	\$0.00	\$2,650,087.96
Total Funds Drawdown	\$6,813.31	\$2,650,087.96
Program Funds Drawdown	\$6,813.31	\$2,650,087.96
Program Income Drawdown	\$0.00	\$0.00
Program Income Received	\$0.00	\$0.00
Total Funds Expended	\$6,813.31	\$2,650,087.96
East Baton Rouge Parish	\$6,813.31	\$2,650,087.96
Most Impacted and Distressed Expended	\$0.00	\$0.00
Match Contributed	\$0.00	\$0.00

Activity Description:

Fifty-seven (57) bridges in East Baton Rouge Parish are currently rated four (out of 9) or below, a marginally poor to critical condition warranting major rehabilitation to replacement, or closure. Nineteen (19) of these fifty-seven are load rated to 15 tons or below for safety reasons and are not considered adequate for heavy trucks, traffic associated with heavy vehicles utilized by first responders (fire trucks, debris movers...), garbage trucks, or school buses. These bridges are mostly structurally supported by timber. Claycut at Dawson Creek, Greenwell Street at Roberts Canal and Milldale at Beaver Bayou are some of the aforementioned bridges. These bridges are considered structurally inadequate to withstand the forces associated with surge waters and riverine flooding from storms such as hurricanes. The possibility of a failure occurring on one or more of these bridges during a future storm event such as a hurricane, would create an unnecessary and dangerous burden on those trying to evacuate or service the area. New bridges will be all concrete and surge resistant and structurally superior to what exist today with new approaches to handle any type of vehicle that may be subject to crossing during an evacuation or emergency situation.

It was also noticed bridges with a timber substructure pile configuration tended to "hang-up" more debris increasing the likelihood of upstream flooding. These bridges have notable hydraulic grade jumps (increase in flood water surface elevation) at the upstream side caused by constrictions in the stream channel at the bridge locations. During intense rainfall events associated with hurricanes, upstream flooding is a real potential threat in these immediate watersheds. Hydraulic capacity of each of these bridges is considered to be inadequate. The bridges are not adequately sized to handle the large amounts of water associated with stream flooding and extreme rainfall. The accumulation of excess water at these undersized structures, immediately after Hurricane



Gustav, caused water to back up resulting in significant flooding upstream and downstream of the bridges and along the roadside ditches. The installation of an adequately sized bridge would prevent this problem from occurring in the event of future floods or hurricanes. Majority of the areas drained through the channels that pass beneath these bridges are low to moderate income areas (LMI).

For these structures, it will be necessary to conduct a complete topographic survey, create a comprehensive design study, and prepare plans and specifications to construct a new and functional bridge. These proposed bridge improvements will not only increase the load capacity and safety of each bridge but will also aid the parish in the economic recovery of Hurricane Gustav. Increasing the bridge spans will increase their hydraulic capacity and reduce the upstream impoundment of storm water by allowing it to flow more freely and recede at a much quicker rate during future events of storm and riverine flooding.

The target structures for this project, shown in the attached Project Map, include the geographical areas of these bridges. No acquisitions are expected to be required for these projects. All improvements will be completely within the existing right-of-ways of East Baton Rouge Parish; however temporary construction servitude may be required. East Baton Rouge Parish will retain ownership of the replaced bridges and approach spans and be responsible for the future inspection and maintenance of the proposed replacements. The replacement of this bridge is expected to reduce the cost of maintenance; therefore, no additional funds will be necessary for maintenance following these improvements.

Location Description:

8232 Greenwell Street, Baton Rouge, LA 70812

Activity Progress Narrative:

Payment for construction on Milidale.

Accomplishments Performance Measures

	This Report Period	Cumulative Actual Total / Expected
	Total	Total
# of public facilities	0	0/3

Beneficiaries Performance Measures

	Beneficiaries - Area Benefit Census	Beneficiaries - Area Benefit Census			
	Low Mod Total	Low/Mod			
# of Persons	21217 16750 106791	35.55			
LMI%:		35.55			

Activity Locations

No Activity Locations found.

Other Funding Sources Budgeted - Detail

No Other Match Funding Sources Found

Other Funding Sources

No Other Funding Sources Found Total Other Funding Sources



17PARA3201-St Vincent DePaul-EBR
EBR-St Vincent DePaul-17PARA3201

Activitiy Category:

Rehabilitation/reconstruction of public facilities

Project Number:

3081

Projected Start Date: 07/01/2011

Benefit Type: Area Benefit (Census)

National Objective: Low/Mod

Activity Status: Completed Project Title: Allocation to Parishes Projected End Date: 12/31/2018 Completed Activity Actual End Date:

Responsible Organization:

East Baton Rouge Parish

Overall	Apr 1 thru Jun 30, 2020	To Date
Total Projected Budget from All Sources	N/A	\$534,134.37
Total Budget	\$0.00	\$534,134.37
Total Obligated	\$0.00	\$534,134.37
Total Funds Drawdown	\$0.00	\$534,134.37
Program Funds Drawdown	\$0.00	\$534,134.37
Program Income Drawdown	\$0.00	\$0.00
Program Income Received	\$0.00	\$0.00
Total Funds Expended	\$0.00	\$534,134.37
East Baton Rouge Parish	\$0.00	\$534,134.37
Most Impacted and Distressed Expended	\$0.00	\$0.00
Match Contributed	\$0.00	\$0.00

Activity Description:

The purpose of this project is for the construction of a facility for emergency shelter during disaster times.

Location Description:

Baton Rouge, La. - East Baton Rouge

Activity Progress Narrative:

No APA necessary, there were no expenditures in this quarter.

	This Report Period	Cumulative Actual Total / Expected
	Total	Total
# of public facilities	0	0/1



	Beneficiarie	Beneficiaries - Area Benefit Census		
	Low	Mod	Total	Low/Mod
# of Persons	109813	64652	398290	43.80
LMI%:				43.8

Activity Locations

No Activity Locations found.

Other Funding Sources Budgeted - Detail

No Other Match Funding Sources Found

Other Funding Sources

No Other Funding Sources Found Total Other Funding Sources



17PARA3202

RENOVATE 1701 MAIN STREET

Activitiy Category:

Rehabilitation/reconstruction of public facilities

Project Number:

3081

Projected Start Date: 04/01/2019

Benefit Type: Area Benefit (Census)

National Objective: Low/Mod

Activity Status: Under Way

Project Title: Allocation to Parishes Projected End Date: 07/01/2020 Completed Activity Actual End Date:

Responsible Organization:

East Baton Rouge Parish

Overall	Apr 1 thru Jun 30, 2020	To Date
Total Projected Budget from All Sources	N/A	\$1,318,088.75
Total Budget	\$0.00	\$1,318,088.75
Total Obligated	\$0.00	\$1,318,088.75
Total Funds Drawdown	\$0.00	\$18,088.75
Program Funds Drawdown	\$0.00	\$18,088.75
Program Income Drawdown	\$0.00	\$0.00
Program Income Received	\$0.00	\$0.00
Total Funds Expended	\$0.00	\$18,088.75
East Baton Rouge Parish	\$0.00	\$18,088.75
Most Impacted and Distressed Expended	\$0.00	\$0.00
Match Contributed	\$0.00	\$0.00

Activity Description:

Renovation of 1701 Main Street

Location Description:

1701 Main Street Baton Rouge, LA

Activity Progress Narrative:

No APA necessary, there were no expenditures in this quarter.

	This Report Period	Cumulative Actual Total / Expected
	Total	Total
# of public facilities	0	0/1
# of Non-business	0	0/1



No Beneficiaries Performance Measures found.

Activity Locations

No Activity Locations found.

Other Funding Sources Budgeted - Detail No Other Match Funding Sources Found

Other Funding Sources No Other Funding Sources Found Total Other Funding Sources



17PARA3203-O'Brien House-EBR EBR-O'Brien House-17PARA3203

Activitiy Category:

Rehabilitation/reconstruction of public facilities

Project Number:

3081

Projected Start Date: 08/01/2011

Benefit Type: Area Benefit (Census)

National Objective: Low/Mod

Activity Status: Completed Project Title: Allocation to Parishes Projected End Date: 02/28/2019 Completed Activity Actual End Date:

Responsible Organization:

East Baton Rouge Parish

Overall	Apr 1 thru Jun 30, 2020	To Date
Total Projected Budget from All Sources	N/A	\$461,532.01
Total Budget	\$0.00	\$461,532.01
Total Obligated	\$0.00	\$461,532.01
Total Funds Drawdown	\$0.00	\$461,532.01
Program Funds Drawdown	\$0.00	\$461,532.01
Program Income Drawdown	\$0.00	\$0.00
Program Income Received	\$0.00	\$0.00
Total Funds Expended	\$0.00	\$461,532.01
East Baton Rouge Parish	\$0.00	\$461,532.01
Most Impacted and Distressed Expended	\$0.00	\$0.00
Match Contributed	\$0.00	\$0.00

Activity Description:

This project entails the renovation of an existing O'Brien House structure for the purpose of housing homeless individuals in need of shelter whilereceiving substance use disorder services.

Location Description:

Baton Rouge, La. - East Baton Rouge

Activity Progress Narrative:

No APA necessary, there were no expenditures in this quarter.

	This Report Period Cumulative Actual	
	Total	Total
# of public facilities	0	0/1





	Beneficiari	Beneficiaries - Area Benefit Census		
	Low	Mod	Total	Low/Mod
# of Persons	109813	64652	398290	43.80
LMI%:				43.8

Activity Locations

No Activity Locations found.

Other Funding Sources Budgeted - Detail

No Other Match Funding Sources Found

Other Funding Sources

No Other Funding Sources Found Total Other Funding Sources



17PARA3204-Salvation Army-EBR EBR-Salvation Army-17PARA3204

Activitiy Category:

Rehabilitation/reconstruction of public facilities

Project Number:

3081

Projected Start Date: 09/01/2011

Benefit Type: Area Benefit (Census)

National Objective: Low/Mod

Activity Status: Completed Project Title: Allocation to Parishes Projected End Date: 05/07/2019 Completed Activity Actual End Date:

Responsible Organization:

East Baton Rouge Parish

Overall	Apr 1 thru Jun 30, 2020	To Date
Total Projected Budget from All Sources	N/A	\$511,087.01
Total Budget	\$0.00	\$511,087.01
Total Obligated	\$0.00	\$511,087.01
Total Funds Drawdown	\$0.00	\$511,087.01
Program Funds Drawdown	\$0.00	\$511,087.01
Program Income Drawdown	\$0.00	\$0.00
Program Income Received	\$0.00	\$0.00
Total Funds Expended	\$0.00	\$511,087.01
East Baton Rouge Parish	\$0.00	\$511,087.01
Most Impacted and Distressed Expended	\$0.00	\$0.00
Match Contributed	\$0.00	\$0.00

Activity Description:

The purpose of this project is to construct a new 50-bed facility for the homeless that will replace an existing 20-bed facility.

Location Description:

Baton Rouge, La. - East Baton Rouge

Activity Progress Narrative:

No APA necessary, there were no expenditures in this quarter.

	This Report Period	Cumulative Actual Total / Expected
	Total	Total
# of public facilities	0	1/1



	Benefic	Beneficiaries - Area Benefit Census		
	Low	Mod	Total	Low/Mod
# of Persons	29863	0	29863	100.00
LMI%:				51.72

Activity Locations

No Activity Locations found.

Other Funding Sources Budgeted - Detail

No Other Match Funding Sources Found

Other Funding Sources

No Other Funding Sources Found Total Other Funding Sources



Activity Title:

East Baton Rouge-Smiley Heights-17PARA3601

Activitiy Category:	Activity Status:
Rehabilitation/reconstruction of public facilities	Under Way
Project Number:	Project Title:
3081	Allocation to Parishes
Projected Start Date:	Projected End Date:
01/01/2012	12/31/2020
Benefit Type: Area Benefit (Census)	Completed Activity Actual End Date:
National Objective:	Responsible Organization:
Low/Mod	East Baton Rouge Parish

Overall	Apr 1 thru Jun 30, 2020	To Date
Total Projected Budget from All Sources	N/A	\$1,245,937.87
Total Budget	\$0.00	\$1,245,937.87
Total Obligated	\$0.00	\$1,245,937.87
Total Funds Drawdown	\$0.00	\$1,245,937.87
Program Funds Drawdown	\$0.00	\$1,245,937.87
Program Income Drawdown	\$0.00	\$0.00
Program Income Received	\$0.00	\$0.00
Total Funds Expended	\$0.00	\$1,506,820.00
East Baton Rouge Parish	\$0.00	\$1,506,820.00
Most Impacted and Distressed Expended	\$0.00	\$0.00
Match Contributed	\$0.00	\$0.00

Activity Description:

The East Baton Rouge Redevelopment Authority ("RDA"), as part of the disaster recovery initiative, will purchase and develop a 196-acre tract of vacant land commonly referred to as Smiley Heights ("property"); located in a distressed urban community in North Baton Rouge called Melrose East. The development of this property will realize a community-driven strategic vision for a mix of educational institutions, new retail, commercial development, and mixed-income residential units in a green, walkable setting. In addition, the physical and natural conditions of the site lend an opportunity to introduce sustainable approaches to site resource management. Once completed, this project will create educational campuses, thriving commercial areas, successful neighborhood businesses, access to equitable quality jobs, and new affordable and market-rate housing options.

Location Description:

Smiley Heights Neighborhood, Baton Rouge, LA 70806

Activity Progress Narrative:

No APA necessary, there were no expenditures in this quarter.



Accomplishments Performance Measures			
	This Report Period	Cumulative Actual Total / Expected	
	Total	Total	
# of public facilities	0	1/1	

	Beneficia	Beneficiaries - Area Benefit Census		
	Low	Mod	Total	Low/Mod
# of Persons	4064	1348	6992	77.40
LMI%:				77.4

Activity Locations

No Activity Locations found.

Other Funding Sources Budgeted - Detail

No Other Match Funding Sources Found

Other Funding Sources

No Other Funding Sources Found Total Other Funding Sources



17PARA7002 - ED L&G - EBR EBR - ED L&G - 17PARA7002

Activitiy Category:

Capacity building for nonprofit or public entities

Project Number:

3081

Projected Start Date: 01/01/2011

Benefit Type: Area Benefit (Survey)

National Objective:

Activity Status:

Under Way **Project Title:** Allocation to Parishes **Projected End Date:** 12/31/2021 **Completed Activity Actual End Date:**

Responsible Organization:

East Baton Rouge Parish

Overall	Apr 1 thru Jun 30, 2020	To Date
Total Projected Budget from All Sources	N/A	\$732,894.54
Total Budget	\$0.00	\$732,894.54
Total Obligated	\$0.00	\$732,894.54
Total Funds Drawdown	\$0.00	\$732,894.54
Program Funds Drawdown	\$0.00	\$732,894.54
Program Income Drawdown	\$0.00	\$0.00
Program Income Received	\$0.00	\$0.00
Total Funds Expended	\$0.00	\$732,894.54
East Baton Rouge Parish	\$0.00	\$732,894.54
Most Impacted and Distressed Expended	\$0.00	\$0.00
Match Contributed	\$0.00	\$0.00

Activity Description:

The East Baton Rouge Parish Small Business Recovery Loan Program is being created to provide disaster recovery and assistance to small businesses and to catalyze economic development in neighborhoods directly impacted by Hurricane Gustav. The assistance may be in the form of loans for working capital, capital improvements, and equipment financing, and the provision of pre-financing and post-financing technical assistance to applicants. The program is designed to provide assistance to small businesses that are currently located in or will open in an area suffering from the long-term effects of hurricane Gustav and will consider requests for financial assistance from business owners that were either directly impacted by Hurricane Gustav or that established businesses post-Hurricane Gustav in designated recovery districts. Included in priority loans would be business owners who believe their businesses can be reopened or expanded and have been unable to secure financing from conventional sources.

Location Description:

Across East Baton Rouge Parish, LA

Activity Progress Narrative:

No APA necessary, there were no expenditures in this quarter.



Accomplishments Performance Measures

	This Report Period	Cumulative Actual Total / Expected
	Total	Total
# of Non-business	0	64/50

Beneficiaries Performance Measures

No Beneficiaries Performance Measures found.

Activity Locations

No Activity Locations found.

Other Funding Sources Budgeted - Detail

No Other Match Funding Sources Found

Other Funding Sources

No Other Funding Sources Found Total Other Funding Sources



18PAAD1001 - E Carroll Admin Alloc to E Carroll (PAAD)

Activitiy Category: Administration Project Number: 3081 Projected Start Date: 03/18/2009 Benefit Type: N/A

National Objective: N/A

Activity Status: Under Way Project Title: Allocation to Parishes Projected End Date: 09/29/2020 Completed Activity Actual End Date:

Responsible Organization:

East Carroll Parish Police Jury

Overall	Apr 1 thru Jun 30, 2020	To Date
Total Projected Budget from All Sources	N/A	\$0.00
Total Budget	\$0.00	\$0.00
Total Obligated	\$0.00	\$0.00
Total Funds Drawdown	\$0.00	\$0.00
Program Funds Drawdown	\$0.00	\$0.00
Program Income Drawdown	\$0.00	\$0.00
Program Income Received	\$0.00	\$0.00
Total Funds Expended	\$0.00	\$0.00
East Carroll Parish Police Jury	\$0.00	\$0.00
Most Impacted and Distressed Expended	\$0.00	\$0.00
Match Contributed	\$0.00	\$0.00

Activity Description:

Funds for administration of the parish's grant allocation

Location Description:

East Carroll Parish, LA

Activity Progress Narrative:

No APA necessary, there were no expenditures in this quarter.

Accomplishments Performance Measures



No Beneficiaries Performance Measures found.

Activity Locations

No Activity Locations found.

Other Funding Sources Budgeted - Detail

No Other Match Funding Sources Found

Other Funding Sources No Other Funding Sources Found Total Other Funding Sources



Grantee Activity Number:

Activity Title:

Activitiy Category:

Construction/reconstruction of water/sewer lines or systems **Project Number:**

3081

Projected Start Date: 04/29/2015

Benefit Type: Area Benefit (Survey)

National Objective: Low/Mod

18PARA3401-DOTD Drainage Improvements-East Carroll East Carroll-DOTD Drainage Improvements-18PARA3401

Activity Status: Under Way Project Title: Allocation to Parishes Projected End Date: 09/29/2020 Completed Activity Actual End Date:

Responsible Organization:

East Carroll Parish Police Jury

Overall	Apr 1 thru Jun 30, 2020	To Date
Total Projected Budget from All Sources	N/A	\$159,414.98
Total Budget	(\$108,080.02)	\$159,414.98
Total Obligated	(\$108,080.02)	\$159,414.98
Total Funds Drawdown	\$0.00	\$159,414.98
Program Funds Drawdown	\$0.00	\$159,414.98
Program Income Drawdown	\$0.00	\$0.00
Program Income Received	\$0.00	\$0.00
Total Funds Expended	\$0.00	\$159,414.98
East Carroll Parish Police Jury	\$0.00	\$159,414.98
Most Impacted and Distressed Expended	\$0.00	\$0.00
Match Contributed	\$0.00	\$0.00

Activity Description:

The proposed improvements are designed to mitigate flooding around the Town of Lake Providence. The project improvements will ensure increased flow during storm events, relieve the Town of flooding, and help to ensure the health and safety of the residents.

Construction includes clearing, de-snagging, removal of structures and obstructions, channel excavation and widening, and removal and replacement of culverts within L- 25A Canal.

Location Description:

Town of Lake Providence, Lake Providence, LA 71254

Activity Progress Narrative:

Project Amendment #3 reduced the CDBG project budget by \$108,080.22, which was moved to the Parish's unallocated budget.



Accomplishments Performance Measures

No Accomplishments Performance Measures

Beneficiaries Performance Measures No Beneficiaries Performance Measures found.

Activity Locations

No Activity Locations found.

Other Funding Sources Budgeted - Detail No Other Match Funding Sources Found

Other Funding Sources No Other Funding Sources Found Total Other Funding Sources



Grantee Activity Number:

Activity Title:

Activitiy Category:

Construction/reconstruction of water/sewer lines or systems **Project Number:**

3081

Projected Start Date: 04/29/2015

Benefit Type: Area Benefit (Survey)

National Objective: Low/Mod

18PARA3403-CDBG Drainage Improvements-East Carroll East Carroll-CDBG Drainage Improvements-18PARA3403

Activity Status: Under Way Project Title: Allocation to Parishes Projected End Date: 09/29/2020 Completed Activity Actual End Date:

Responsible Organization:

East Carroll Parish Police Jury

Overall	Apr 1 thru Jun 30, 2020	To Date
Total Projected Budget from All Sources	N/A	\$856,735.85
Total Budget	(\$79,076.15)	\$856,735.85
Total Obligated	(\$79,076.15)	\$856,735.85
Total Funds Drawdown	\$0.00	\$856,735.85
Program Funds Drawdown	\$0.00	\$856,735.85
Program Income Drawdown	\$0.00	\$0.00
Program Income Received	\$0.00	\$0.00
Total Funds Expended	\$0.00	\$856,735.85
East Carroll Parish Police Jury	\$0.00	\$856,735.85
Most Impacted and Distressed Expended	\$0.00	\$0.00
Match Contributed	\$0.00	\$0.00

Activity Description:

The proposed improvements are designed to mitigate flooding within the Town of Lake Providence. The project improvements will ensure increased flow during rain events, relieve the Town of flooding, and help to ensure the health and safety of the residents.

Construction includes clearing, de-snagging, removal of structures and obstructions, cleaning and replacing culverts, and channel excavation within designated drainageways.

Location Description:

Town of Lake Providence, Lake Providence, LA 71254

Activity Progress Narrative:

Project Amendment #2 reduced project budget by \$79,076.15, which was moved to the Parish's unallocated budget.



Accomplishments Performance Measures No Accomplishments Performance Measures

No Accomplishments r enormance measure.

Beneficiaries Performance Measures

Beneficiaries - Area Benefit Survey			
Low	Mod	Total	Low/Mod
2189	881	4755	64.56

Activity Locations No Activity Locations found.

of Persons

Other Funding Sources Budgeted - Detail No Other Match Funding Sources Found

Other Funding Sources No Other Funding Sources Found Total Other Funding Sources



19PARA2101 - Road/Drain - E Feliciana E Feliciana - Road/Drain - 19PARA2101

Activitiy Category:

Rehabilitation/reconstruction of public facilities

Project Number:

3081

Projected Start Date: 09/15/2011

Benefit Type: Area Benefit (Census)

National Objective: Low/Mod

Activity Status: Completed Project Title: Allocation to Parishes Projected End Date: 11/05/2014 Completed Activity Actual End Date:

Responsible Organization:

East Feliciana Parish Police Jury

Overall	Apr 1 thru Jun 30, 2020	To Date
Total Projected Budget from All Sources	N/A	\$2,250,079.96
Total Budget	\$0.00	\$2,250,079.96
Total Obligated	\$0.00	\$2,250,079.96
Total Funds Drawdown	\$0.00	\$2,250,079.96
Program Funds Drawdown	\$0.00	\$2,250,079.96
Program Income Drawdown	\$0.00	\$0.00
Program Income Received	\$0.00	\$0.00
Total Funds Expended	\$0.00	\$2,250,079.96
East Feliciana Parish Police Jury	\$0.00	\$2,250,079.96
Most Impacted and Distressed Expended	\$0.00	\$0.00
Match Contributed	\$0.00	\$0.00

Activity Description:

The East Feliciana Parish Police Jury proposes to repair roads in five (5) targeted areas of the Parish, as well as to address a section of storm-damaged roadway in the incorporated Village of Wilson.

Location Description:

Clinton, La. - East Feliciana

Activity Progress Narrative:

No APA necessary, there were no expenditures in this quarter.

	This Report Period	Cumulative Actual Total / Expected
	Total	Total
# of public facilities	0	0/1



	Beneficiaries - Area Benefit Census			
	Low	Mod	Total	Low/Mod
# of Persons	2081	905	5359	55.72
LMI%:				50.06

Activity Locations

No Activity Locations found.

Other Funding Sources Budgeted - Detail

No Other Match Funding Sources Found

Other Funding Sources

No Other Funding Sources Found Total Other Funding Sources



Activity Title:

Evangeline-Crooked Creek Pavillion-20PARA3602

Activitiy Category:	Activity Status:
Rehabilitation/reconstruction of public facilities	Completed
Project Number:	Project Title:
3081	Allocation to Parishes
Projected Start Date:	Projected End Date:
08/30/2012	12/07/2015
Benefit Type: Area Benefit (Census)	Completed Activity Actual End Date:
National Objective:	Responsible Organization:
Low/Mod	Evangeline Parish Police Jury

Overall	Apr 1 thru Jun 30, 2020	To Date
Total Projected Budget from All Sources	N/A	\$293,555.00
Total Budget	\$0.00	\$293,555.00
Total Obligated	\$0.00	\$293,555.00
Total Funds Drawdown	\$0.00	\$293,555.00
Program Funds Drawdown	\$0.00	\$293,555.00
Program Income Drawdown	\$0.00	\$0.00
Program Income Received	\$0.00	\$0.00
Total Funds Expended	\$0.00	\$293,555.00
Evangeline Parish Police Jury	\$0.00	\$293,555.00
Most Impacted and Distressed Expended	\$0.00	\$0.00
Match Contributed	\$0.00	\$0.00

Activity Description:

The Crooked Creek Pavilion project will include the construction of a building approximately 2,000 sq.ft. adjacent to the existing pavilion at the Crooked Creek Recreational Facility, as well as, make improvements to the existing pavilion to harden and stabilize the structure that was weakened by the excessive winds from Hurricane Gustav. The project will involve adding amenities such as handicap accessible restrooms and meeting area. The objective of the project is to improve the pavilion at the Crooked Creek Recreational Facility in order to be used year-round for regional group meetings and as a staging area during disasters.

Location Description:

1300 Sandy Beach Drive, Ville Platte, LA 70586

Activity Progress Narrative:

No APA necessary, there were no expenditures in this quarter.



Accomplishments Performance Measures

	This Report Period	Cumulative Actual Total / Expected
	Total	Total
# of public facilities	0	0/1

Beneficiaries Performance Measures

	Benefici	Beneficiaries - Area Benefit Census			
	Low	Mod	Total	Low/Mod	
# of Persons	12278	5216	33705	51.90	
LMI%:				51.9	

Activity Locations

No Activity Locations found.

Other Funding Sources Budgeted - Detail

No Other Match Funding Sources Found

Other Funding Sources No Other Funding Sources Found **Total Other Funding Sources**



21PARA3401-Ash Slough-Franklin Franklin-Ash Slough-21PARA3401

Activitiy Category:

Rehabilitation/reconstruction of public facilities

Project Number:

3081

Projected Start Date: 05/31/2011

Benefit Type: Area Benefit (Census)

National Objective: Low/Mod

Activity Status: Under Way Project Title: Allocation to Parishes Projected End Date: 12/30/2020 Completed Activity Actual End Date:

Responsible Organization:

Franklin Parish Police Jury

Overall	Apr 1 thru Jun 30, 2020	To Date
Total Projected Budget from All Sources	N/A	\$288,570.00
Total Budget	\$0.00	\$288,570.00
Total Obligated	\$0.00	\$288,570.00
Total Funds Drawdown	\$0.00	\$81,139.57
Program Funds Drawdown	\$0.00	\$81,139.57
Program Income Drawdown	\$0.00	\$0.00
Program Income Received	\$0.00	\$0.00
Total Funds Expended	\$0.00	\$81,139.57
Franklin Parish Police Jury	\$0.00	\$81,139.57
Most Impacted and Distressed Expended	\$0.00	\$0.00
Match Contributed	\$0.00	\$0.00

Activity Description:

Consist of removing and replacing a bridge across Ash Slough following the rechanneling of it.

Location Description:

Winnsboro, La. - Franklin

Activity Progress Narrative:

No APA necessary, there were no expenditures in this quarter.

	This Report Period	Cumulative Actual Total / Expected
	Total	Total
# of public facilities	0	0/1





	Beneficiaries - Area Benefit Census			
	Low	Mod	Total	Low/Mod
# of Persons	2395	923	5194	63.88
LMI%:				63.88

Activity Locations

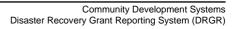
No Activity Locations found.

Other Funding Sources Budgeted - Detail

No Other Match Funding Sources Found

Other Funding Sources

No Other Funding Sources Found Total Other Funding Sources





21PARA3404 - Boggy Bayou - Franklin Franklin - Boggy Bayou - 21PARA3404

Activitiy Category:

Rehabilitation/reconstruction of public facilities

Project Number:

3081

Projected Start Date: 07/31/2011

Benefit Type: Area Benefit (Census)

National Objective: Low/Mod

Activity Status: Under Way Project Title: Allocation to Parishes Projected End Date: 12/30/2020 Completed Activity Actual End Date:

Responsible Organization:

Franklin Parish Police Jury

Overall	Apr 1 thru Jun 30, 2020	To Date
Total Projected Budget from All Sources	N/A	\$1,134,589.00
Total Budget	\$0.00	\$1,134,589.00
Total Obligated	\$0.00	\$1,134,589.00
Total Funds Drawdown	\$0.00	\$1,067,009.41
Program Funds Drawdown	\$0.00	\$1,067,009.41
Program Income Drawdown	\$0.00	\$0.00
Program Income Received	\$0.00	\$0.00
Total Funds Expended	\$0.00	\$1,067,009.41
Franklin Parish Police Jury	\$0.00	\$1,067,009.41
Most Impacted and Distressed Expended	\$0.00	\$0.00
Match Contributed	\$0.00	\$0.00

Activity Description:

This project consists of rechanneling, reshaping, and restoring approximately 7.6 miles of channel.

Location Description:

Winnsboro, La. - Franklin

Activity Progress Narrative:

No APA necessary, there were no expenditures in this quarter.

Accomplishments Performance Measures

	This Report Period	Cumulative Actual Total / Expected
	Total	Total
# of public facilities	0	0/1



Beneficiaries Performance Measures

	Benefici	Beneficiaries - Area Benefit Census		
	Low	Mod	Total	Low/Mod
# of Persons	3396	1633	8844	56.86
LMI%:				56.86

Activity Locations

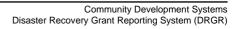
No Activity Locations found.

Other Funding Sources Budgeted - Detail

No Other Match Funding Sources Found

Other Funding Sources

No Other Funding Sources Found Total Other Funding Sources





23PAAD1001 - Iberia Parish Admin Alloc to Iberia Parish (PAAD)

Activitiy Category:
Administration
Project Number:
3081
Projected Start Date:
01/01/2010
Benefit Type: N/A
National Objective: N/A

Activity Status: Under Way Project Title: Allocation to Parishes Projected End Date: 12/31/2022 Completed Activity Actual End Date:

Responsible Organization: Iberia Parish

Overall	Apr 1 thru Jun 30, 2020	To Date
Total Projected Budget from All Sources	N/A	\$55,000.00
Total Budget	\$0.00	\$55,000.00
Total Obligated	\$0.00	\$55,000.00
Total Funds Drawdown	\$0.00	\$21,721.85
Program Funds Drawdown	\$0.00	\$21,721.85
Program Income Drawdown	\$0.00	\$0.00
Program Income Received	\$0.00	\$0.00
Total Funds Expended	\$0.00	\$21,721.85
Iberia Parish	\$0.00	\$21,721.85
Most Impacted and Distressed Expended	\$0.00	\$0.00
Match Contributed	\$0.00	\$0.00

Activity Description:

These funds will be used to pay reasonable administration costs from the parishes related to the execution of disaster recovery community development activities. Program administration costs will include staff and related costs required for overall program management, coordination, monitoring, reporting and evaluation.

Location Description:

Iberia Parish

Activity Progress Narrative:

No APA necessary, there were no expenditures in this quarter.

Accomplishments Performance Measures

No Accomplishments Performance Measures



Beneficiaries Performance Measures

No Beneficiaries Performance Measures found.

Activity Locations

No Activity Locations found.

Other Funding Sources Budgeted - Detail

No Other Match Funding Sources Found

Other Funding Sources No Other Funding Sources Found Total Other Funding Sources



23PARA1301 - Comp UN - Iberia Iberia - Comp UN - 23PARA1301

Activitiy Category:

Compensation for disaster-related losses (Louisiana and **Project Number:**

3081

Projected Start Date: 01/01/2011

Benefit Type:

N/A

National Objective:

Urgent Need

Activity Status: Completed Project Title: Allocation to Parishes Projected End Date: 06/05/2017 Completed Activity Actual End Date:

Responsible Organization: Iberia Parish

Overall	Apr 1 thru Jun 30, 2020	To Date
Total Projected Budget from All Sources	N/A	\$1,101,979.77
Total Budget	\$0.00	\$1,101,979.77
Total Obligated	\$0.00	\$1,101,979.77
Total Funds Drawdown	\$0.00	\$1,101,979.77
Program Funds Drawdown	\$0.00	\$1,101,979.77
Program Income Drawdown	\$0.00	\$0.00
Program Income Received	\$0.00	\$0.00
Total Funds Expended	\$0.00	\$129,200.00
Iberia Parish	\$0.00	\$129,200.00
Most Impacted and Distressed Expended	\$0.00	\$0.00
Match Contributed	\$0.00	\$0.00

Activity Description:

Provides up to \$40,000 to eligible applicants in order to assist with unmet needs resulting from damages caused by Hurricanes Gustav and/or Ike as an incentive to remain residents of the Parish. Funding recipients will be required to sign a covenant agreeing to occupy the home and maintain proper insurance for 3 years. The award is calculated as the total cost of elevation project less funds received from other sources (intended to compensate individuals for their out of pocket expenses). The program is limited to individuals that have already completed the elevation project or obtained a permit to complete the work by 2/1/11 with priority given to LMI households.

Location Description:

Across Iberia Parish, LA

Activity Progress Narrative:



No Accomplishments Performance Measures

Beneficiaries Performance Measures No Beneficiaries Performance Measures found.

Activity Locations

No Activity Locations found.

Other Funding Sources Budgeted - Detail No Other Match Funding Sources Found

Other Funding Sources No Other Funding Sources Found Total Other Funding Sources



23PARA1302 - Comp LMI - Iberia Iberia - Comp LMI - 23PARA1302

Activitiy Category:

Compensation for disaster-related losses (Louisiana and **Project Number:**

3081

Projected Start Date:

01/01/2011

Benefit Type: N/A

•,,,

National Objective:

Activity Status: Completed Project Title: Allocation to Parishes Projected End Date: 05/24/2017 Completed Activity Actual End Date:

Responsible Organization: Iberia Parish

Overall	Apr 1 thru Jun 30, 2020	To Date
Total Projected Budget from All Sources	N/A	\$118,388.57
Total Budget	\$0.00	\$118,388.57
Total Obligated	\$0.00	\$118,388.57
Total Funds Drawdown	\$0.00	\$118,388.57
Program Funds Drawdown	\$0.00	\$118,388.57
Program Income Drawdown	\$0.00	\$0.00
Program Income Received	\$0.00	\$0.00
Total Funds Expended	\$0.00	\$11,750.00
Iberia Parish	\$0.00	\$11,750.00
Most Impacted and Distressed Expended	\$0.00	\$0.00
Match Contributed	\$0.00	\$0.00

Activity Description:

Provides up to \$40,000 to eligible applicants in order to assist with unmet needs resulting from damages caused by Hurricanes Gustav and/or Ike as an incentive to remain residents of the Parish. Funding recipients will be required to sign a covenant agreeing to occupy the home and maintain proper insurance for 3 years. The award is calculated as the total cost of elevation project less funds received from other sources (intended to compensate individuals for their out of pocket expenses). The program is limited to individuals that have already completed the elevation project or obtained a permit to complete the work by 2/1/11 with priority given to LMI households.

Location Description:

Across Iberia Parish, LA

Activity Progress Narrative:



No Accomplishments Performance Measures

Beneficiaries Performance Measures No Beneficiaries Performance Measures found.

Activity Locations

No Activity Locations found.

Other Funding Sources Budgeted - Detail No Other Match Funding Sources Found

Other Funding Sources No Other Funding Sources Found Total Other Funding Sources Amount

Community Development Systems Disaster Recovery Grant Reporting System (DRGR)



23PARA2101-Acadiana Regional Airport-Iberia

Activity Title:

Iberia-Acadiana Regional Airport-23PARA2101

Activitiy Category:	Activity Status:
Rehabilitation/reconstruction of public facilities	Under Way
Project Number:	Project Title:
3081	Allocation to Parishes
Projected Start Date:	Projected End Date:
10/01/2012	09/30/2021
Benefit Type: Area Benefit (Census)	Completed Activity Actual End Date:
National Objective:	Responsible Organization:
Urgent Need	Iberia Parish

Overall	Apr 1 thru Jun 30, 2020	To Date
Total Projected Budget from All Sources	N/A	\$3,321,078.11
Total Budget	\$0.00	\$3,321,078.11
Total Obligated	\$0.00	\$3,321,078.11
Total Funds Drawdown	\$0.00	\$53,437.46
Program Funds Drawdown	\$0.00	\$53,437.46
Program Income Drawdown	\$0.00	\$0.00
Program Income Received	\$0.00	\$0.00
Total Funds Expended	\$0.00	\$53,437.46
Iberia Parish	\$0.00	\$53,437.46
Most Impacted and Distressed Expended	\$0.00	\$0.00
Match Contributed	\$0.00	\$0.00

Activity Description:

This proposed infrastructure improvement project consists of extending Louisiana Hwy 3212 from its existing course to its intersection with a newly completed interchange at US Highway 90 (Hwy 90). This project will include the acquisition of the necessary right-of-way and the construction of a five lane asphalt roadway with open ditch drainage.

Location Description:

Extension of LA Hwy 3212 to US Hwy 90 New Iberia, LA 70560 - Iberia

Activity Progress Narrative:

No APA necessary, there were no expenditures in this quarter.

Accomplishments Performance Measures

	This Report Period	Cumulative Actual Total / Expected
	Total	Total
# of public facilities	0	0/1



Beneficiaries Performance Measures

	Benefic	Beneficiaries - Area Benefit Census		
	Low	Mod	Total	Low/Mod
# of Persons	20026	10704	71651	42.89
LMI%:				42.89

Activity Locations

No Activity Locations found.

Other Funding Sources Budgeted - Detail

No Other Match Funding Sources Found

Other Funding Sources

No Other Funding Sources Found Total Other Funding Sources



23PARA3401-Bayou Du Portage-Iberia Iberia-Bayou Du Portage-23PARA3401

Activitiy Category:

Rehabilitation/reconstruction of public facilities

Project Number:

3081

Projected Start Date: 10/01/2012

Benefit Type: Area Benefit (Census)

National Objective: Urgent Need

Activity Status: Completed Project Title: Allocation to Parishes Projected End Date: 02/10/2020 Completed Activity Actual End Date: 02/10/2020 Responsible Organization: Iberia Parish

Overall	Apr 1 thru Jun 30, 2020	To Date
Total Projected Budget from All Sources	N/A	\$790,780.56
Total Budget	\$0.00	\$790,780.56
Total Obligated	\$0.00	\$790,780.56
Total Funds Drawdown	\$0.00	\$790,780.56
Program Funds Drawdown	\$0.00	\$790,780.56
Program Income Drawdown	\$0.00	\$0.00
Program Income Received	\$0.00	\$0.00
Total Funds Expended	\$0.00	\$790,780.56
Iberia Parish	\$0.00	\$790,780.56
Most Impacted and Distressed Expended	\$0.00	\$0.00
Match Contributed	\$0.00	\$0.00

Activity Description:

The proposed improvements for this project are to excavate the channel to dimensions capable of handling a 5-year storm, remove the built-up sediment at the mouth of the Bayou, and construct a sediment trap at the mouth of the Bayou.

Location Description:

Bayou Du Portagelberia & St. Martin Parishes, LA

Activity Progress Narrative:

No APA necessary, there were no expenditures in this quarter.

Accomplishments Performance Measures

	This Report Period	Cumulative Actual Total / Expected
	Total	Total
# of public facilities	0	0/1



Beneficiaries Performance Measures

	Benefic	ciaries - Area Bei	nefit Census	
	Low	Mod	Total	Low/Mod
# of Persons	1001	565	1566	100.00
LMI%:				47.22

Activity Locations

No Activity Locations found.

Other Funding Sources Budgeted - Detail

No Other Match Funding Sources Found

Other Funding Sources

No Other Funding Sources Found Total Other Funding Sources



Activitiy Category:

Rehabilitation/reconstruction of residential structures

Project Number:

3081

Projected Start Date:

06/01/2010 **Benefit Type:**

Direct Benefit (Households)

National Objective: Low/Mod

Activity Status: Completed **Project Title:** Allocation to Parishes **Projected End Date:** 04/13/2018 **Completed Activity Actual End Date:**

Responsible Organization: Iberville Parish

Overall	Apr 1 thru Jun 30, 2020	To Date
Total Projected Budget from All Sources	N/A	\$444,075.00
Total Budget	\$0.00	\$444,075.00
Total Obligated	\$0.00	\$444,075.00
Total Funds Drawdown	\$0.00	\$429,103.00
Program Funds Drawdown	\$0.00	\$429,103.00
Program Income Drawdown	\$0.00	\$0.00
Program Income Received	\$0.00	\$0.00
Total Funds Expended	\$0.00	\$429,103.00
Iberville Parish	\$0.00	\$429,103.00
Most Impacted and Distressed Expended	\$0.00	\$0.00
Match Contributed	\$0.00	\$0.00

Activity Description:

Create housing program in Iberville Parish (Unicorporate), LA to assist low/mod residents with house assistance, varying from simple home repairs, homeowner rehabilitation, and possibly replacement housing. Teh assistance will have the objective to return individuals to decent, safe and sanitary conditions.

Iberville Parish is the third most impacted parish in the state, enduring considerable flooding to homes. Pending details on the specific applicants and uses of the program funds, OCD-DRU has estimated the percentage that will be spent on mitigation activities. OCD-DRU utilized data from Katrina and Rita and assumed that the ratio of mitigation activities to total costs would be similar. To date LA has expended over \$8.5 billion for the Road Home program; additionally \$850 million dedicated to mitigation activities (\$750 through HMGP and \$100M through CDBG) for a total of approximately \$9.4 billion. The dollars that have (or will) go towards mitigation activities include the aforementioned \$850 million plus \$879 million that have gone to Road Home elevations plus \$880 million that have gone towards relocating Road Home applicants (this does NOT include the cost of demolition and transference of those properties to local governments) for a total of \$2.6 billion. This amounts to a total of 28% of the total homeowner program costs that have or will go towards mitigation activities. To be conservative, OCD-DRU rounded to 25% for Gustav/Ike programs.

Location Description:

Iberville Parish (Unincorporated), LA

Activity Progress Narrative:



	This Report Period	Cumulative Actual Total / Expected
	Total	Total
# of Properties	0	27/70
Activity funds eligible for DREF	0	124498/47632
	This Report Period	Cumulative Actual Total / Expected

	Total	Total
# of Housing Units	0	30/70
# of Singlefamily Units	0	30/70

Beneficiaries Performance Measures

		This Report Per	riod	Cumula	tive Actual Tota	I / Expected	
	Low	Mod	Total	Low	Mod	Total	Low/Mod
# of Households	0	0	0	78/56	22/14	100/70	100.00
# Owner Households	0	0	0	78/56	22/14	100/70	100.00

Activity Locations

No Activity Locations found.

Other Funding Sources Budgeted - Detail

No Other Match Funding Sources Found

Other Funding Sources

No Other Funding Sources Found Total Other Funding Sources



Activitiy Category:

Rehabilitation/reconstruction of residential structures

Project Number:

3081

Projected Start Date:

06/01/2010 **Benefit Type:**

Direct Benefit (Households)

National Objective: Low/Mod

Activity Status: Completed **Project Title:** Allocation to Parishes **Projected End Date:** 11/23/2015 **Completed Activity Actual End Date:**

Responsible Organization: Iberville Parish

Overall	Apr 1 thru Jun 30, 2020	To Date
Total Projected Budget from All Sources	N/A	\$295,507.00
Total Budget	\$0.00	\$295,507.00
Total Obligated	\$0.00	\$295,507.00
Total Funds Drawdown	\$0.00	\$295,507.00
Program Funds Drawdown	\$0.00	\$295,507.00
Program Income Drawdown	\$0.00	\$0.00
Program Income Received	\$0.00	\$0.00
Total Funds Expended	\$0.00	\$295,507.00
Iberville Parish	\$0.00	\$295,507.00
Most Impacted and Distressed Expended	\$0.00	\$0.00
Match Contributed	\$0.00	\$0.00

Activity Description:

Create housing program in Maringouin, Iberville Parish, LA to assist low/mod residents with house assistance, varying from simple home repairs, homeowner rehabilitation, and possibly replacement housing. The assistance will have the objective to return individuals to decent, safe and sanitary conditions.

Pending details on the specific applicants and uses of the program funds, OCD-DRU has estimated the percentage that will be spent on mitigation activities. OCD-DRU utilized data from Katrina and Rita and assumed that the ratio of mitigation activities to total costs would be similar. To date LA has expended over \$8.5 billion for the Road Home program; additionally \$850 million dedicated to mitigation activities (\$750 through HMGP and \$100M through CDBG) for a total of approximately \$9.4 billion. The dollars that have (or will) go towards mitigation activities include the aforementioned \$850 million plus \$879 million that have gone to Road Home elevations plus \$880 million that have gone towards relocating Road Home applicants (this does NOT include the cost of demolition and transference of those properties to local governments) for a total of \$2.6 billion. This amounts to a total of 28% of the total homeowner program costs that have or will go towards mitigation activities. To be conservative, OCD-DRU rounded to 25% for Gustav/Ike programs.

Location Description:

Maringouin, Iberville Parish, LA

Activity Progress Narrative:



This Report Period	Cumulative Actual Total / Expected
Total	Total
0	50/38
0	73877/130921
This Report Period	Cumulative Actual Total / Expected
	Total 0 0

	Total	Total
# of Housing Units	0	19/38
# of Singlefamily Units	0	19/38

Beneficiaries Performance Measures

		This Report Per	iod	Cumula	tive Actual Tota	I / Expected	
	Low	Mod	Total	Low	Mod	Total	Low/Mod
# of Households	0	0	0	46/31	11/7	57/38	100.00
# Owner Households	0	0	0	46/31	11/7	57/38	100.00

Activity Locations

No Activity Locations found.

Other Funding Sources Budgeted - Detail

No Other Match Funding Sources Found

Other Funding Sources

No Other Funding Sources Found Total Other Funding Sources



Activitiy Category:

Rehabilitation/reconstruction of residential structures

Project Number:

3081

Projected Start Date:

06/01/2010 **Benefit Type:**

Direct Benefit (Households)

National Objective:

Low/Mod

Activity Status: Completed **Project Title:** Allocation to Parishes **Projected End Date:** 08/05/2013 **Completed Activity Actual End Date:**

Responsible Organization: Iberville Parish

Overall	Apr 1 thru Jun 30, 2020	To Date
Total Projected Budget from All Sources	N/A	\$12,474.00
Total Budget	\$0.00	\$12,474.00
Total Obligated	\$0.00	\$12,474.00
Total Funds Drawdown	\$0.00	\$12,474.00
Program Funds Drawdown	\$0.00	\$12,474.00
Program Income Drawdown	\$0.00	\$0.00
Program Income Received	\$0.00	\$0.00
Total Funds Expended	\$0.00	\$12,474.00
Iberville Parish	\$0.00	\$12,474.00
Most Impacted and Distressed Expended	\$0.00	\$0.00
Match Contributed	\$0.00	\$0.00

Activity Description:

Create housing program in Iberville, Iberville Parish, LA to assist low/mod residents with house assistance, varying from simple home repairs, homeowner rehabilitation, and possibly replacement housing. Teh assistance will have the objective to return individuals to decent, safe and sanitary conditions.

Pending details on the specific applicants and uses of the program funds, OCD-DRU has estimated the percentage that will be spent on mitigation activities. OCD-DRU utilized data from Katrina and Rita and assumed that the ratio of mitigation activities to total costs would be similar. To date LA has expended over \$8.5 billion for the Road Home program; additionally \$850 million dedicated to mitigation activities (\$750 through HMGP and \$100M through CDBG) for a total of approximately \$9.4 billion. The dollars that have (or will) go towards mitigation activities include the aforementioned \$850 million plus \$879 million that have gone to Road Home elevations plus \$880 million that have gone towards relocating Road Home applicants (this does NOT include the cost of demolition and transference of those properties to local governments) for a total of \$2.6 billion. This amounts to a total of 28% of the total homeowner program costs that have or will go towards mitigation activities. To be conservative, OCD-DRU rounded to 25% for Gustav/Ike programs.

Location Description:

No APA necessary. Closeout activity.

Activity Progress Narrative:



	This Report Period	Cumulative Actual Total / Expected
	Total	Total
# of Properties	0	1/15
Activity funds eligible for DREF	0	3119/39276
	This Report Period	Cumulative Actual Total / Expected

	Total	Total
# of Housing Units	0	1/1
# of Singlefamily Units	0	1/1

Beneficiaries Performance Measures

		This Report Period		Cumula	Cumulative Actual Total / Expected		
	Low	Mod	Total	Low	Mod	Total	Low/Mod
# of Households	0	0	0	1/0	1/1	2/1	100.00
# Owner Households	0	0	0	1/0	1/1	2/1	100.00

Activity Locations

No Activity Locations found.

Other Funding Sources Budgeted - Detail

No Other Match Funding Sources Found

Other Funding Sources

No Other Funding Sources Found Total Other Funding Sources



24PARA1107 - House Rehab - C/Plaquemine

Activity Title:

C/Plaquemine - House Rehab - 24PARA1107

Activitiy Category:	Activity Status:
Rehabilitation/reconstruction of residential structures	Completed
Project Number:	Project Title:
3081	Allocation to Parishes
Projected Start Date:	Projected End Date:
06/01/2010	03/20/2018
Benefit Type: Direct Benefit (Households)	Completed Activity Actual End Date:
National Objective:	Responsible Organization:
Low/Mod	Iberville Parish

Overall	Apr 1 thru Jun 30, 2020	To Date
Total Projected Budget from All Sources	N/A	\$561,231.25
Total Budget	\$0.00	\$561,231.25
Total Obligated	\$0.00	\$561,231.25
Total Funds Drawdown	\$0.00	\$561,231.25
Program Funds Drawdown	\$0.00	\$561,231.25
Program Income Drawdown	\$0.00	\$0.00
Program Income Received	\$0.00	\$0.00
Total Funds Expended	\$0.00	\$561,231.25
Iberville Parish	\$0.00	\$561,231.25
Most Impacted and Distressed Expended	\$0.00	\$0.00
Match Contributed	\$0.00	\$0.00

Activity Description:

Create housing program in City of Plaquemine, Iberville Parish, LA to assist low/mod residents with house assistance, varying from simple home repairs, homeowner rehabilitation, and possibly replacement housing. The assistance will have the objective to return individuals to decent, safe and sanitary conditions.

Pending details on the specific applicants and uses of the program funds, OCD-DRU has estimated the percentage that will be spent on mitigation activities. OCD-DRU utilized data from Katrina and Rita and assumed that the ratio of mitigation activities to total costs would be similar. To date LA has expended over \$8.5 billion for the Road Home program; additionally \$850 million dedicated to mitigation activities (\$750 through HMGP and \$100M through CDBG) for a total of approximately \$9.4 billion. The dollars that have (or will) go towards mitigation activities include the aforementioned \$850 million plus \$879 million that have gone to Road Home elevations plus \$880 million that have gone towards relocating Road Home applicants (this does NOT include the cost of demolition and transference of those properties to local governments) for a total of \$2.6 billion. This amounts to a total of 28% of the total homeowner program costs that have or will go towards mitigation activities. To be conservative, OCD-DRU rounded to 25% for Gustav/Ike programs.

Location Description:

City of Plaquemine, Iberville Parish, LA

Activity Progress Narrative:



No APA necessary, there were no expenditures in this quarter.

Accomplishments Performance Measures

	This Report Period	Cumulative Actual Total / Expected
	Total	Total
# of Properties	0	38/79
Activity funds eligible for DREF	0	155815/45822

	This Report Period	Cumulative Actual Total / Expected
	Total	Total
# of Housing Units	0	40/79
# of Singlefamily Units	0	40/79

Beneficiaries Performance Measures

		This Report Period		Cumula	Cumulative Actual Total / Expected		
	Low	Mod	Total	Low	Mod	Total	Low/Mod
# of Households	0	0	0	99/69	20/10	123/79	96.75
# Owner Households	0	0	0	99/69	20/10	123/79	96.75

Activity Locations

No Activity Locations found.

Other Funding Sources Budgeted - Detail No Other Match Funding Sources Found

Other Funding Sources No Other Funding Sources Found Total Other Funding Sources Amount

Community Development Systems Disaster Recovery Grant Reporting System (DRGR)



24PARA2305-St. Gabriel Sewer Expansion-Iberville

Activity Title:

Iberville-St. Gabriel Sewer Expansion-24PARA2305

Activitiy Category:	Activity Status:
Rehabilitation/reconstruction of public facilities	Completed
Project Number:	Project Title:
3081	Allocation to Parishes
Projected Start Date:	Projected End Date:
04/05/2013	12/11/2017
Benefit Type: Area Benefit (Census)	Completed Activity Actual End Date:
National Objective:	Responsible Organization:
Urgent Need	Iberville Parish

Overall	Apr 1 thru Jun 30, 2020	To Date
Total Projected Budget from All Sources	N/A	\$1,429,908.05
Total Budget	\$0.00	\$1,429,908.05
Total Obligated	\$0.00	\$1,429,908.05
Total Funds Drawdown	\$0.00	\$1,429,908.05
Program Funds Drawdown	\$0.00	\$1,429,908.05
Program Income Drawdown	\$0.00	\$0.00
Program Income Received	\$0.00	\$0.00
Total Funds Expended	\$0.00	\$1,429,908.05
Iberville Parish	\$0.00	\$1,429,908.05
Most Impacted and Distressed Expended	\$0.00	\$0.00
Match Contributed	\$0.00	\$0.00

Activity Description:

During Hurricanes Gustav and Ike, the Sunshine WWTP became nonoperational, however the plant continued to receive wastewater from those drainage basins that still had electrical service for pump stations or had direct gravity flow connection to the treatment plant. As flow reached the plant on the front end, it continued to be routed through the treatment plant, although much of the equipment was inoperative and still discharged out the backend of the plant into Bayou Paul. The effluent was being discharge of sewage combined with backwater flooding resulted in sewage effluent being spread over the flooded topography. The situation did not improve until the swamps drained down thereby allowing Bayou Paul to also drain. The construction of a new pump station and force main to discharge directly into the Mississippi River will provide a solution to the unsanitary situation that existed when flooding of the Bayou Paul basin occurs, by rerouting sewage effluent to the Mississippi River.

Location Description:

1697 Besson Lane St. Gabriel, LA

Activity Progress Narrative:



	This Report Period	Cumulative Actual Total / Expected
	Total	Total
# of public facilities	0	0/1

Beneficiaries Performance Measures

	Benefic	Beneficiaries - Area Benefit Census		
	Low	Mod	Total	Low/Mod
# of Persons	773	417	2510	47.41
LMI%:				47.41

Activity Locations

No Activity Locations found.

Other Funding Sources Budgeted - Detail

No Other Match Funding Sources Found

Other Funding Sources No Other Funding Sources Found **Total Other Funding Sources**



24PARA2307 - St Gabriel - Iberville Iberville - St Gabriel - 24PARA2307

Activitiy Category:

Rehabilitation/reconstruction of public facilities

Project Number:

3081

Projected Start Date: 12/01/2010

Benefit Type: Area Benefit (Census)

National Objective: Urgent Need

Activity Status: Completed Project Title: Allocation to Parishes Projected End Date: 11/12/2014 Completed Activity Actual End Date:

Responsible Organization: Iberville Parish

Overall Total Projected Budget from All Sources	Apr 1 thru Jun 30, 2020 N/A	To Date \$209.438.55
Total Budget	\$0.00	\$209,438.55 \$209,438.55
Total Obligated	\$0.00	\$209,438.55
Total Funds Drawdown	\$0.00	\$209,438.55
Program Funds Drawdown	\$0.00	\$209,438.55
Program Income Drawdown	\$0.00	\$0.00
Program Income Received	\$0.00	\$0.00
Total Funds Expended	\$0.00	\$209,438.55
Iberville Parish	\$0.00	\$209,438.55
Most Impacted and Distressed Expended	\$0.00	\$0.00
Match Contributed	\$0.00	\$0.00

Activity Description:

Nature of Project:

The purpose of this project is to provide standby emergency power for critical services in the City of St. Gabriel. The critical services covered will be three sewer treatment plants.

Description of the Problem:

During time of Hurricanes Gustav/Ike, The City of St. Gabriel, experienced widespread loss of electricity. With this loss of electrical power, the City lost its ability to treat raw sewage, posing an immediate threat and harm to the safety and welfare of the citizens of the City of St. Gabriel. There was also a loss in the supply of potable water. Due to the City's loss of critical systems during Hurricane's Gustav/Ike, maintaining critical services during power outages is essential to the health and safety of the community.

Location Description:

St. Gabriel, Iberville Parish, LA

Activity Progress Narrative:



Accomplishments Performance Measures			
	This Report Period	Cumulative Actual Total / Expected	
	Total	Total	
# of public facilities	0	0/2	

Beneficiaries Performance Measures

	Beneficiaries - Area Benefit Census			
	Low	Mod	Total	Low/Mod
# of Persons	773	417	2510	47.41
LMI%:				47.41

Activity Locations

No Activity Locations found.

Other Funding Sources Budgeted - Detail

No Other Match Funding Sources Found

Other Funding Sources

No Other Funding Sources Found Total Other Funding Sources



Activity Title:

Iberville-Alligator Bayou Drainage-24PARA3406

Activitiy Category:	Activity Status:
Rehabilitation/reconstruction of public facilities	Completed
Project Number:	Project Title:
3081	Allocation to Parishes
Projected Start Date:	Projected End Date:
06/30/2014	09/25/2019
Benefit Type:	Completed Activity Actual End Date:
Area Benefit (Census)	09/25/2019
National Objective:	Responsible Organization:
Urgent Need	Iberville Parish

Overall	Apr 1 thru Jun 30, 2020	To Date
Total Projected Budget from All Sources	N/A	\$2,950,996.23
Total Budget	\$0.00	\$2,950,996.23
Total Obligated	\$0.00	\$2,950,996.23
Total Funds Drawdown	\$0.00	\$2,950,996.23
Program Funds Drawdown	\$0.00	\$2,950,996.23
Program Income Drawdown	\$0.00	\$0.00
Program Income Received	\$0.00	\$0.00
Total Funds Expended	\$0.00	\$2,950,996.23
Iberville Parish	\$0.00	\$2,950,996.23
Most Impacted and Distressed Expended	\$0.00	\$0.00
Match Contributed	\$0.00	\$0.00

Activity Description:

The proposed improvements would consist of erosion protection where Alligator Bayou discharges into Bayou Manchac, demolition of an undersized 8' x 8' box culvert, installation of a double 8' x 8' reinforced concrete box culvert with automatic controlled flood gates and operators, construction of a water access ramp to Alligator Bayou and Bayou Manchac to allow for access for maintenance and clearing of debris from the improvements, and construction of a control tower and related scada communications equipment and auxiliary power generator for operations of scada and automatic gate closure equipment in times of local power outages. The auxiliary power generator would be sized to handle small horsepower motors that drive the gates for lifting and for control panel and scada operation. The generator would be diesel and have a rating of 10 kW.

Location Description:

St. Gabriel, LA

Activity Progress Narrative:



No Accomplishments Performance Measures

Beneficiaries Performance Measures

	Beneficiaries	Beneficiaries - Area Benefit Census		
	Low	Mod	Total	Low/Mod
# of Persons	887	523	3716	37.94
LMI%:				47.41

Activity Locations

No Activity Locations found.

Other Funding Sources Budgeted - Detail

No Other Match Funding Sources Found

Other Funding Sources

No Other Funding Sources Found Total Other Funding Sources



24PARA3408-Iron Farm Drainage-Iberville	
Iberville-Iron Farm Drainage-24PARA3408	

Activitiy Category:

Construction/reconstruction of water/sewer lines or systems

Project Number:

3081

Projected Start Date: 03/01/2017

Benefit Type: Area Benefit (Census)

National Objective:

Low/Mod

Activity Status: Completed Project Title: Allocation to Parishes Projected End Date: 11/01/2018 Completed Activity Actual End Date:

Responsible Organization: Iberville Parish

Overall	Apr 1 thru Jun 30, 2020	To Date
Total Projected Budget from All Sources	N/A	\$627,326.00
Total Budget	\$0.00	\$627,326.00
Total Obligated	\$0.00	\$627,326.00
Total Funds Drawdown	\$0.00	\$627,326.00
Program Funds Drawdown	\$0.00	\$627,326.00
Program Income Drawdown	\$0.00	\$0.00
Program Income Received	\$0.00	\$0.00
Total Funds Expended	\$0.00	\$627,326.00
Iberville Parish	\$0.00	\$627,326.00
Most Impacted and Distressed Expended	\$0.00	\$0.00
Match Contributed	\$0.00	\$0.00

Activity Description:

The proposed improvements are designed to mitigate flooding in the City of

Plaquemine similar to what occurred during Hurricane Gustav/Ike. The revetment or slopping will

provide bank stabilization and will ensure increased flow during future storm events, relieving the

City of flooding and erosion, alleviating current maintenance issues, and ensuring the health and safety of the residents. IbervilleParish'sHazard Mitigation Plan (2010) contains flood control as a

high priority and the proposed Project will mitigate localized flooding around the channel.

Location Description:

Sherwood Drive, Plaquemine, LA 70765

Activity Progress Narrative:



No Accomplishments Performance Measures

Beneficiaries Performance Measures

	Beneficiaries - Area Benefit Census			
	Low	Mod	Total	Low/Mod
# of Persons	0	0	0	0
LMI%:				

Activity Locations

No Activity Locations found.

Other Funding Sources Budgeted - Detail

No Other Match Funding Sources Found

Other Funding Sources

No Other Funding Sources Found Total Other Funding Sources



Activity Title:

Iberville-Maringouin Drainage Improv-24PARA3410

Activitiy Category:

Construction/reconstruction of water/sewer lines or systems

Project Number:

3081 Projected Start Date:

12/15/2017

Benefit Type: Area Benefit (Census)

National Objective: Low/Mod

Activity Status: Under Way Project Title: Allocation to Parishes Projected End Date: 06/30/2020 Completed Activity Actual End Date:

Responsible Organization: Iberville Parish

Overall	Apr 1 thru Jun 30, 2020	To Date
Total Projected Budget from All Sources	N/A	\$589,680.25
Total Budget	\$0.00	\$589,680.25
Total Obligated	\$0.00	\$589,680.25
Total Funds Drawdown	\$0.00	\$531,050.99
Program Funds Drawdown	\$0.00	\$531,050.99
Program Income Drawdown	\$0.00	\$0.00
Program Income Received	\$0.00	\$0.00
Total Funds Expended	\$0.00	\$531,050.99
Iberville Parish	\$0.00	\$531,050.99
Most Impacted and Distressed Expended	\$0.00	\$0.00
Match Contributed	\$0.00	\$0.00

Activity Description:

This drainage lateral was one of many throughout the Parish that

was flooded and severely eroded which hampers drainage conveyance producing large runoff as was experienced during Hurricanes Gustav and Ike. The drainage basin serves as a major drainage lateral for the Town. In its current condition, the canal has issues such as erosion, encroachment into adjacent properties, and it is inefficient for conveyance of flows from large rain events. The existing steep side slopes also prevent routine maintenance and mowing by Parish personnel. Herbicides currently used to control vegetation along the existing outfall has resulted in further erosion problems by killing vegetation that tends to aid in stabilizing the existing outfall side slopes. Because of the very steep eroded side slopes, the Parish has determined that the outfall would better accommodate hydraulic flows and result in the resolution of on-going severe erosion, if the outfall was constructed with a subsurface piping system of catch-basins, pipes, and backfill.

Location Description:

Winstock Lane and LA Hwy.77 Maringouin , LA 70757

Activity Progress Narrative:



	This Report Period	Cumulative Actual Total / Expected
	Total	Total
# of public facilities	0	0/1

Beneficiaries Performance Measures

	Benefic	Beneficiaries - Area Benefit Census		
	Low	Mod	Total	Low/Mod
# of Persons	122	0	122	100.00
LMI%:				41.05

Activity Locations

No Activity Locations found.

Other Funding Sources Budgeted - Detail

No Other Match Funding Sources Found

Other Funding Sources No Other Funding Sources Found **Total Other Funding Sources**



24PARA3601-Bayou Pigeon-Iberville Iberville-Bayou Pigeon-24PARA3601

Activitiy Category:

Rehabilitation/reconstruction of public facilities

Project Number:

3081

Projected Start Date: 12/31/2013

Benefit Type: Area Benefit (Census)

National Objective:

Urgent Need

Activity Status: Completed Project Title: Allocation to Parishes Projected End Date: 05/15/2015 Completed Activity Actual End Date:

Responsible Organization: Iberville Parish

Overall	Apr 1 thru Jun 30, 2020	To Date
Total Projected Budget from All Sources	N/A	\$235,810.11
Total Budget	\$0.00	\$235,810.11
Total Obligated	\$0.00	\$235,810.11
Total Funds Drawdown	\$0.00	\$235,810.11
Program Funds Drawdown	\$0.00	\$235,810.11
Program Income Drawdown	\$0.00	\$0.00
Program Income Received	\$0.00	\$0.00
Total Funds Expended	\$0.00	\$235,810.11
Iberville Parish	\$0.00	\$235,810.11
Most Impacted and Distressed Expended	\$0.00	\$0.00
Match Contributed	\$0.00	\$0.00

Activity Description:

The construction of a new public boat launch will address the failures that occurred during previous hurricanes by:

1. Provide additional parking for emergency personnel as well as additional parking for commercial and industrial users.

2. Provide additional boat launch to increase the capacity for the launching and recovery of boats and fishing vessels.

3. Provide for shorter waiting periods and quicker response time for boat launching during search and rescue efforts for missing boaters, water accidents and hurricanes.

The new public boat landing will provide the source of a much needed additional access point to the waterways of Iberville parish. This will provide adequate capacity to ensure residents, fisherman, oil field personnel, and local, state and federal emergency personnel access local waterways.

Location Description:

Hwy 75, Bayou Pigeon Community

Activity Progress Narrative:



No Accomplishments Performance Measures

Beneficiaries Performance Measures

	Beneficiaries - A	Beneficiaries - Area Benefit Census		
	Low	Mod	Total	Low/Mod
# of Persons	6617	4065	25514	41.87
LMI%:				41.87

Activity Locations

No Activity Locations found.

Other Funding Sources Budgeted - Detail

No Other Match Funding Sources Found

Other Funding Sources

No Other Funding Sources Found Total Other Funding Sources



26PARA2301-Kenner Hanson-Jefferson Jefferson-Kenner Hanson-26PARA2301

Activitiy Category:

Rehabilitation/reconstruction of public facilities

Project Number:

3081

Projected Start Date: 03/29/2012 Benefit Type:

Area Benefit (Census)

National Objective: Low/Mod

Activity Status: Under Way Project Title: Allocation to Parishes Projected End Date: 09/29/2020 Completed Activity Actual End Date:

Responsible Organization:

Jefferson Parish

Overall	Apr 1 thru Jun 30, 2020	To Date
Total Projected Budget from All Sources	N/A	\$814,236.55
Total Budget	\$0.00	\$814,236.55
Total Obligated	\$0.00	\$814,236.55
Total Funds Drawdown	\$0.00	\$814,236.55
Program Funds Drawdown	\$0.00	\$814,236.55
Program Income Drawdown	\$0.00	\$0.00
Program Income Received	\$0.00	\$0.00
Total Funds Expended	\$0.00	\$814,236.55
Jefferson Parish	\$0.00	\$814,236.55
Most Impacted and Distressed Expended	\$0.00	\$0.00
Match Contributed	\$0.00	\$0.00

Activity Description:

The purpose of this project is to install a sewer lift station in Kenner, La.

Location Description:

Kenner, La. - Jefferson

Activity Progress Narrative:

No APA necessary, there were no expenditures in this quarter.

Accomplishments Performance Measures

	This Report Period Cumulative Actual Total / Expe	
	Total	Total
# of public facilities	0	0/2



Beneficiaries Performance Measures

	Beneficiaries - Area Benefit Census			
	Low	Mod	Total	Low/Mod
# of Persons	658	360	1525	66.75
LMI%:				66.75

Activity Locations

No Activity Locations found.

Other Funding Sources Budgeted - Detail

No Other Match Funding Sources Found

Other Funding Sources

No Other Funding Sources Found Total Other Funding Sources



Activity Title:

Jefferson-Eastbank Wastewater-26PARA2303

Activitiy Category:	Activity Status:
Rehabilitation/reconstruction of public facilities	Completed
Project Number:	Project Title:
3081	Allocation to Parishes
Projected Start Date:	Projected End Date:
06/01/2011	09/30/2019
Benefit Type: Area Benefit (Census)	Completed Activity Actual End Date:
National Objective:	Responsible Organization:
Urgent Need	Jefferson Parish

Overall	Apr 1 thru Jun 30, 2020	To Date
Total Projected Budget from All Sources	N/A	\$2,886,346.44
Total Budget	\$0.00	\$2,886,346.44
Total Obligated	\$0.00	\$2,886,346.44
Total Funds Drawdown	\$0.00	\$2,886,346.44
Program Funds Drawdown	\$0.00	\$2,886,346.44
Program Income Drawdown	\$0.00	\$0.00
Program Income Received	\$0.00	\$0.00
Total Funds Expended	\$0.00	\$2,886,346.44
Jefferson Parish	\$0.00	\$2,886,346.44
Most Impacted and Distressed Expended	\$0.00	\$0.00
Match Contributed	\$0.00	\$0.00

Activity Description:

The Jefferson Parish Council proposes to purchase and install a back-up power generation system at the East Bank Waste Water Treatment Plant in Jefferson, LA. The purchase and installation of the system will allow for the continued operation of the Plant in the event of a power outage such as that experienced during Hurricane Gustav.

Location Description:

Jefferson, La.

Activity Progress Narrative:

No APA necessary, there were no expenditures in this quarter.

Accomplishments Performance Measures

	This Report Period Cumulative Actual Total / Expected	
	Total	Total
# of public facilities	0	0/1



Beneficiaries Performance Measures

	Benefic	Beneficiaries - Area Benefit Census		
	Low	Mod	Total	Low/Mod
# of Persons	45868	39327	256746	33.18
LMI%:				33.18

Activity Locations

No Activity Locations found.

Other Funding Sources Budgeted - Detail

No Other Match Funding Sources Found

Other Funding Sources

No Other Funding Sources Found Total Other Funding Sources



26PARA2304-Unicorp Jeff-Harvey-Jefferson
Jefferson-Unicorp Jeff-Harvey-26PARA2304

Activitiy Category:
Rehabilitation/reconstruction of public facilities
Project Number:

3081 **Projected Start Date:** 07/05/2011

Benefit Type: Area Benefit (Census)

National Objective: Low/Mod

Activity Status: Completed Project Title: Allocation to Parishes Projected End Date: 08/20/2019 Completed Activity Actual End Date:

Responsible Organization: Jefferson Parish

Overall	Apr 1 thru Jun 30, 2020	To Date
Total Projected Budget from All Sources	N/A	\$1,854,309.97
Total Budget	\$0.00	\$1,854,309.97
Total Obligated	\$0.00	\$1,854,309.97
Total Funds Drawdown	\$0.00	\$1,854,309.97
Program Funds Drawdown	\$0.00	\$1,854,309.97
Program Income Drawdown	\$0.00	\$0.00
Program Income Received	\$0.00	\$0.00
Total Funds Expended	\$0.00	\$1,854,309.97
Jefferson Parish	\$0.00	\$1,854,309.97
Most Impacted and Distressed Expended	\$0.00	\$0.00
Match Contributed	\$0.00	\$0.00

Activity Description:

The purpose of the project is to make improvements to the Harvey Wastewater Treatment Plant. The Parish intends to purchase and install an emergency back-up generator rated at 1,750 kW which will provide emergency power and allow for continued operation of the plant in the case of primary power outages.

Location Description:

Harvey, La. - Jefferson

Activity Progress Narrative:

No APA necessary, there were no expenditures in this quarter.

	This Report Period	Cumulative Actual Total / Expected
	Total	Total
# of public facilities	0	2/1



	Benefic	iaries - Area Ben	efit Census	
	Low	Mod	Total	Low/Mod
# of Persons	7470	3769	21975	51.14
LMI%:				51.58

Activity Locations

No Activity Locations found.

Other Funding Sources Budgeted - Detail

No Other Match Funding Sources Found

Other Funding Sources

No Other Funding Sources Found Total Other Funding Sources



Activity Title:

Jefferson-Westwego Water Facilities-26PARA2306

Activitiy	Category:
-----------	-----------

Construction/reconstruction of water/sewer lines or systems

Project Number:

3081

Projected Start Date: 07/29/2013

Benefit Type: Area Benefit (Census)

National Objective: Low/Mod

Activity Status: Completed Project Title: Allocation to Parishes Projected End Date: 08/21/2018 Completed Activity Actual End Date:

Responsible Organization:

Overall Apr 1 thru Jun 30, 2020 To Date **Total Projected Budget from All Sources** N/A \$1,931,049.14 **Total Budget** \$0.00 \$1,931,049.14 **Total Obligated** \$0.00 \$1,931,049.14 **Total Funds Drawdown** \$0.00 \$1,931,049.14 **Program Funds Drawdown** \$0.00 \$1,931,049.14 **Program Income Drawdown** \$0.00 \$0.00 **Program Income Received** \$0.00 \$0.00 **Total Funds Expended** \$0.00 \$1,931,049.14 Jefferson Parish \$0.00 \$1,931,049.14 \$0.00 Most Impacted and Distressed Expended \$0.00 **Match Contributed** \$0.00 \$0.00

Activity Description:

This project will provide a citywide benefit, which according to the 2010 U.S. Census, has a population of 8,534 persons, all of which are served by the City's water facilities. The City of Westwego consists of three (3) distinct CDP areas (CDP's 27100, 27200, & 27602). The residential population of Westwego resides in CDP's 27100 & 27200; CDP 27602 has developed as a commercial and industrial area, serving traffic on the Mississippi River. In a comprehensive review of 2010 U.S. Census data, it was found that that the City of Westwego has a low-to-moderate income (LMI) population of 5,474 residents, which constitutes a 64.1% LMI percentage.

Location Description:

419 Avenue A, Westwego, LA 70094

Activity Progress Narrative:

No APA necessary, there were no expenditures in this quarter.



Accomplishments Perform	nance Measures	
	This Report Period	Cumulative Actual Total / Expected
	Total	Total
# of public facilities	0	0/1

	Beneficiaries - Area E	lenefit Census	
	Low Mo	d Total	Low/Mod
# of Persons	5941 443	1 26600	38.99
LMI%:			38.99

Activity Locations

No Activity Locations found.

Other Funding Sources Budgeted - Detail

No Other Match Funding Sources Found

Other Funding Sources

No Other Funding Sources Found Total Other Funding Sources



Activity Title:

Jefferson-Jean Lafitte/Vicinity-26PARA342

Activitiy Category:

Construction/reconstruction of water/sewer lines or systems

Project Number: 3081 Projected Start Date: 05/30/2012

Benefit Type: Area Benefit (Census)

National Objective: Urgent Need Activity Status: Completed Project Title: Allocation to Parishes Projected End Date:

08/21/2018

Completed Activity Actual End Date:

Responsible Organization:

Jefferson Parish

	_
Apr 1 thru Jun 30, 2020	To Date
N/A	\$7,878,310.00
\$0.00	\$7,878,310.00
\$0.00	\$7,878,310.00
\$0.00	\$7,878,310.00
\$0.00	\$7,878,310.00
\$0.00	\$0.00
\$0.00	\$0.00
\$0.00	\$7,878,310.00
\$0.00	\$7,878,310.00
\$0.00	\$0.00
\$0.00	\$0.00
	\$0.00 \$0.00 \$0.00 \$0.00 \$0.00 \$0.00 \$0.00 \$0.00

Activity Description:

The purpose of the project is to provide subsurface and enhanced drainage in the Town of Jean Lafitte, Barataria, and Crown Point. The project will be broken down into six (6) sub-projects. These sub-projects include Crown Point Drainage Improvements, LA45 Phase I Drainage Improvements, LA45 Phase II Drainage Improvements, Lafitte Drainage, Lower Lafitte Drainage Improvements, and Perkins Street Drainage Improvements.

Location Description:

Lafitte, Lower Lafitte, Orleans Way Street, LA 45, Perkins Street Jean Lafitte, La. - Jefferson

Activity Progress Narrative:

No APA necessary, there were no expenditures in this quarter.

Accomplishments Performance Measures

	This Report Period	Cumulative Actual Total / Expected
	Total	Total
# of Linear feet of Public	0	0/10963

۲

	Benefic	iaries - Area Ben	nefit Census	
	Low	Mod	Total	Low/Mod
# of Persons	541	411	2136	44.57
LMI%:				44.57

Activity Locations

No Activity Locations found.

Other Funding Sources Budgeted - Detail

No Other Match Funding Sources Found

Other Funding Sources

No Other Funding Sources Found Total Other Funding Sources



26PARA3424-Willowbrook Drive-Jefferson
Jefferson-Willowbrook Drive-26PARA3424

Activitiy Category:

Construction/reconstruction of water/sewer lines or systems

Project Number:

3081

Projected Start Date: 03/01/2012

Benefit Type: Area Benefit (Census)

National Objective:

Urgent Need

Activity Status: Completed Project Title: Allocation to Parishes Projected End Date: 01/12/2016 Completed Activity Actual End Date:

Responsible Organization:

Jefferson Parish

Overall	Apr 1 thru Jun 30, 2020	To Date
Total Projected Budget from All Sources	N/A	\$730,838.00
Total Budget	\$0.00	\$730,838.00
Total Obligated	\$0.00	\$730,838.00
Total Funds Drawdown	\$0.00	\$730,838.00
Program Funds Drawdown	\$0.00	\$730,838.00
Program Income Drawdown	\$0.00	\$0.00
Program Income Received	\$0.00	\$0.00
Total Funds Expended	\$0.00	\$730,838.00
Jefferson Parish	\$0.00	\$730,838.00
Most Impacted and Distressed Expended	\$0.00	\$0.00
Match Contributed	\$0.00	\$0.00

Activity Description:

The purpose of the project is to install a larger subsurface drainage system that will increase the conveyance of stormwater runoff to a Jefferson Parish pumping station, allowing for an improved drainage infrastructure that can handle increased stormwater capacity such as that that occurred during Hurricanes Katrina and Gustav.

Location Description:

All area between Lapalco Boulevard, Wall Boulevard, Mt. Laurel Drive, and Willowbrook Drive.

Activity Progress Narrative:

No APA necessary, there were no expenditures in this quarter.



Accomplishments Performance Measures

No Accomplishments Performance Measures

Beneficiaries Performance Measures

	Beneficia	Beneficiaries - Area Benefit Census		
	Low	Mod	Total	Low/Mod
# of Persons	381	1760	2141	100.00
LMI%:				37.76

Activity Locations

No Activity Locations found.

Other Funding Sources Budgeted - Detail

No Other Match Funding Sources Found

Other Funding Sources

No Other Funding Sources Found Total Other Funding Sources



Grantee Activity Number:

Activity Title:

Activitiy Category:

Rehabilitation/reconstruction of public facilities

Project Number: 3081

Projected Start Date: 08/13/2018

Benefit Type: Area Benefit (Census)

National Objective: Low/Mod

26PARA3425-Gretna Downtown Drainage-Jefferson Gretna Downtown Drainage-26PARA3425

> Activity Status: Under Way Project Title: Allocation to Parishes Projected End Date: 11/30/2020 Completed Activity Actual End Date:

Responsible Organization:

Jefferson Parish

Overall	Apr 1 thru Jun 30, 2020	To Date
Total Projected Budget from All Sources	N/A	\$900,000.00
Total Budget	\$0.00	\$900,000.00
Total Obligated	\$0.00	\$900,000.00
Total Funds Drawdown	\$544,837.38	\$544,837.38
Program Funds Drawdown	\$544,837.38	\$544,837.38
Program Income Drawdown	\$0.00	\$0.00
Program Income Received	\$0.00	\$0.00
Total Funds Expended	\$544,837.38	\$544,837.38
Jefferson Parish	\$544,837.38	\$544,837.38
Most Impacted and Distressed Expended	\$0.00	\$0.00
Match Contributed	\$0.00	\$0.00

Activity Description:

The Parish plans to increase drainage capacity to alleviate localized flooding and improvement to public spaces and the streetscape that create a more welcoming pedestrian-oriented environment. Phase 1 takes a layered approach alleviates localized flooding conditions and offsets downstream runoff impacts while enhancing the physical environment of the downtown area. The project reflects the importance of place making and hazard mitigation as economic development and environmental/ecological stewardship tools.

Location Description:

Gretna City Hall, 740 2nd Street, Gretna, LA. 705003

Activity Progress Narrative:

Construction services.



Accomplishments Performance Measures

	This Report Period	Cumulative Actual Total / Expected
	Total	Total
# of Housing Units	0	0/0
# of Multifamily Units	0	0/0
# of Singlefamily Units	0	0/0

Beneficiaries Performance Measures

No Beneficiaries Performance Measures found.

Activity Locations

No Activity Locations found.

Other Funding Sources Budgeted - Detail

No Other Match Funding Sources Found

Other Funding Sources No Other Funding Sources Found Total Other Funding Sources



Activity Title:

Jefferson Davis-Fenton Generator-27PARA3201

Activitiy Category:	Activity Status:
Rehabilitation/reconstruction of public facilities	Completed
Project Number:	Project Title:
3081	Allocation to Parishes
Projected Start Date:	Projected End Date:
07/01/2013	05/06/2016
Benefit Type: Area Benefit (Census)	Completed Activity Actual End Date:
National Objective:	Responsible Organization:
Low/Mod	Jefferson Davis Parish Police Jury

Overall	Apr 1 thru Jun 30, 2020	To Date
Total Projected Budget from All Sources	N/A	\$44,856.00
Total Budget	\$0.00	\$44,856.00
Total Obligated	\$0.00	\$44,856.00
Total Funds Drawdown	\$0.00	\$44,856.00
Program Funds Drawdown	\$0.00	\$44,856.00
Program Income Drawdown	\$0.00	\$0.00
Program Income Received	\$0.00	\$0.00
Total Funds Expended	\$0.00	\$44,856.00
Jefferson Davis Parish Police Jury	\$0.00	\$44,856.00
Most Impacted and Distressed Expended	\$0.00	\$0.00
Match Contributed	\$0.00	\$0.00

Activity Description:

Construction will involve the placement of a reinforced concrete pad to support a 10 KW diesel powered generator; electrical wiring and controls to connect generator to the Fenton Maintenance Facility electrical service panel. The 10 KW diesel powered generator is equipped with an attached fuel tank to operate the generator.

Location Description:

920 Third Avenue, Fenton, LA 70640

Activity Progress Narrative:

No APA necessary, there were no expenditures in this quarter.

	This Report Period	Cumulative Actual Total / Expected
	Total	Total
# of public facilities	0	0/1



	Benefic	Beneficiaries - Area Benefit Census		
	Low	Mod	Total	Low/Mod
# of Persons	140	72	385	55.06
LMI%:				55.06

Activity Locations

No Activity Locations found.

Other Funding Sources Budgeted - Detail

No Other Match Funding Sources Found

Other Funding Sources

No Other Funding Sources Found Total Other Funding Sources



Grantee Activity Number:

Activity Title:

Activitiy Category:

Rehabilitation/reconstruction of public facilities

Project Number: 3081

Projected Start Date: 03/01/2012

Benefit Type: Area Benefit (Census)

National Objective: Urgent Need

28PARA3401-Coulee IIe des Cannes/Mine-Lafayette Lafayette-Coulee IIe des Cannes/Mine-28PARA3401

Activity Status: Under Way Project Title: Allocation to Parishes Projected End Date: 06/30/2020 Completed Activity Actual End Date:

Responsible Organization:

Lafayette City Parish Consolidated Government

Overall	Apr 1 thru Jun 30, 2020	To Date
Total Projected Budget from All Sources	N/A	\$3,845,258.00
Total Budget	\$0.00	\$3,845,258.00
Total Obligated	\$0.00	\$3,845,258.00
Total Funds Drawdown	\$11,578.92	\$3,844,899.81
Program Funds Drawdown	\$11,578.92	\$3,844,899.81
Program Income Drawdown	\$0.00	\$0.00
Program Income Received	\$0.00	\$0.00
Total Funds Expended	\$11,578.92	\$3,844,899.81
Lafayette City Parish Consolidated Government	\$11,578.92	\$3,844,899.81
Most Impacted and Distressed Expended	\$0.00	\$0.00
Match Contributed	\$0.00	\$0.00

Activity Description:

The purpose of this project is to clear out and reinforce Coulee IIe des Cannes and Coulee Mine. According to the LCG Public Works Department, the drainage improvement projects for these coulees would improve the combined level of flood protection for approximately 9% of Lafayette Parish.

Location Description:

705 West University Avenue, Lafayette, LA 70502

Activity Progress Narrative:

Construction is ongoing. Completion approximately 95%.

Accomplishments Performance Measures

This Report Period

Cumulative Actual Total / Expected Total





	Benefici	Beneficiaries - Area Benefit Census		
	Low	Mod	Total	Low/Mod
# of Persons	137	125	1212	21.62
LMI%:				21.62

Activity Locations

No Activity Locations found.

Other Funding Sources Budgeted - Detail

No Other Match Funding Sources Found

Other Funding Sources No Other Funding Sources Found Total Other Funding Sources





29PARA3204-Raceland Ag Center-Lafourche

Activity Title:

Lafourche-Raceland Ag Center-29PARA3204

Activitiy Category:	Activity Status:
Rehabilitation/reconstruction of public facilities	Completed
Project Number:	Project Title:
3081	Allocation to Parishes
Projected Start Date:	Projected End Date:
09/01/2012	06/04/2015
Benefit Type: Area Benefit (Census)	Completed Activity Actual End Date:
National Objective:	Responsible Organization:
Low/Mod	Lafourche Parish Council

Overall	Apr 1 thru Jun 30, 2020	To Date
Total Projected Budget from All Sources	N/A	\$1,575,525.75
Total Budget	\$0.00	\$1,575,525.75
Total Obligated	\$0.00	\$1,575,525.75
Total Funds Drawdown	\$0.00	\$1,575,525.75
Program Funds Drawdown	\$0.00	\$1,575,525.75
Program Income Drawdown	\$0.00	\$0.00
Program Income Received	\$0.00	\$0.00
Total Funds Expended	\$0.00	\$1,575,525.75
Lafourche Parish Council	\$0.00	\$1,575,525.75
Most Impacted and Distressed Expended	\$0.00	\$0.00
Match Contributed	\$0.00	\$0.00

Activity Description:

The Lafourche Parish Government is requesting \$1,680,670.00 in CDBG-Disaster Recovery funding needed to cover the costs to improve the facility capacity of the Raceland Ag Center for the planning, sheltering, loading, and evacuation of cattle and other livestock during hurricane storm events.

Location Description:

Raceland, La. - Lafourche

Activity Progress Narrative:

No APA necessary, there were no expenditures in this quarter.

	This Report Period	Cumulative Actual Total / Expected
	Total	Total
# of public facilities	0	0/1





	Benefici	iaries - Area Ben	efit Census	
	Low	Mod	Total	Low/Mod
# of Persons	16937	12099	75065	38.68
LMI%:				58.44

Activity Locations

No Activity Locations found.

Other Funding Sources Budgeted - Detail

No Other Match Funding Sources Found

Other Funding Sources

No Other Funding Sources Found Total Other Funding Sources



Grantee Activity Number:

Activity Title:

Activitiy Category:

Rehabilitation/reconstruction of public facilities **Project Number:**

3081

Projected Start Date: 12/01/2013

Benefit Type: Area Benefit (Census)

National Objective: Low/Mod

29PARA3205-Locport Comm and Rec Center-Lafourche Lafourche-Lockport Comm and Rec Center-29PARA3205

Activity Status: Under Way Project Title: Allocation to Parishes Projected End Date: 07/28/2020 Completed Activity Actual End Date:

Responsible Organization:

Lafourche Parish Council

Overall	Apr 1 thru Jun 30, 2020	To Date
Total Projected Budget from All Sources	N/A	\$4.063,728.55
, ,		
Total Budget	\$0.00	\$4,063,728.55
Total Obligated	\$0.00	\$4,063,728.55
Total Funds Drawdown	\$879,148.38	\$3,833,544.18
Program Funds Drawdown	\$879,148.38	\$3,833,544.18
Program Income Drawdown	\$0.00	\$0.00
Program Income Received	\$0.00	\$0.00
Total Funds Expended	\$879,148.38	\$3,833,544.18
Lafourche Parish Council	\$879,148.38	\$3,833,544.18
Most Impacted and Distressed Expended	\$0.00	\$0.00
Match Contributed	\$0.00	\$0.00

Activity Description:

The parish is proposing the construction of a new multi-purpose community and recreation center in the Town of Lockport, located in the southern portion of Lafourche Parish, Louisiana.

Location Description:

Town of Lockport - Lafourche

Activity Progress Narrative:

Invoices from Onshore pay app #13 for construction, Duplantis Design Group for A/E services and Picciola & Associates Inc. project delivery/project management.

	This Report Period	Cumulative Actual Total / Expected
	Total	Total
# of public facilities	0	0/1



	Beneficiaries - Area Benefit Census			
	Low	Mod	Total	Low/Mod
# of Persons	730	306	2616	39.60
[]				
LMI%:				39.6

Activity Locations

No Activity Locations found.

Other Funding Sources Budgeted - Detail

No Other Match Funding Sources Found

Other Funding Sources

No Other Funding Sources Found Total Other Funding Sources



29PARA3303-LA HWY 308-Lafourche Lafourche-LA HWY 308-29PARA3303

Activitiy Category:

Rehabilitation/reconstruction of public facilities

Project Number:

3081

Projected Start Date: 06/01/2011

Benefit Type: Area Benefit (Census)

National Objective:

Low/Mod

Activity Status: Completed Project Title: Allocation to Parishes Projected End Date: 09/30/2019 Completed Activity Actual End Date:

Responsible Organization:

Lafourche Parish Council

Overall	Apr 1 thru Jun 30, 2020	To Date
Total Projected Budget from All Sources	N/A	\$710,244.99
Total Budget	\$0.00	\$710,244.99
Total Obligated	\$0.00	\$710,244.99
Total Funds Drawdown	\$0.00	\$710,244.99
Program Funds Drawdown	\$0.00	\$710,244.99
Program Income Drawdown	\$0.00	\$0.00
Program Income Received	\$0.00	\$0.00
Total Funds Expended	\$0.00	\$710,244.99
Lafourche Parish Council	\$0.00	\$710,244.99
Most Impacted and Distressed Expended	\$0.00	\$0.00
Match Contributed	\$0.00	\$0.00

Activity Description:

The proposed project will consist of the following:Installation of approximately ten (10) flap gated in the existing ten (10) drainage culverts.Elevation of approximately 2000 linear feet of roadway along Bayou Lafourche.Construction will consist of milling approximately two inches (2") from the existing roadway to create a roper surface to bind the new layer of asphalt;Priming of the milled roadway with necessary oil mixture;Laying of approximately eighteen inches (18") of new asphalt;Installation of approximately ten (10) flap gates in the existing drainage culverts to prohibit back flow of water into the Bayou.

Location Description:

Golden Meadow, La. - Lafourche

Activity Progress Narrative:

No APA necessary, there were no expenditures in this quarter.

	This Report Period	Cumulative Actual Total / Expected
	Total	Total
# of public facilities	0	0/1



	Beneficiaries - Area Benefit Census			
	Low	v Mod	Total	Low/Mod
# of Persons	644	4 383	2131	48.19
LMI%:				43.45

Activity Locations

No Activity Locations found.

Other Funding Sources Budgeted - Detail

No Other Match Funding Sources Found

Other Funding Sources

No Other Funding Sources Found Total Other Funding Sources



29PARA3304 - Des Allem - Lafourche Lafourche - Des Allem - 29PARA3304

Activitiy Category:

Dike/dam/stream-river bank repairs

Project Number:

3081 **Projected Start Date:** 02/01/2011

Benefit Type: Area Benefit (Census)

National Objective: Urgent Need

Activity Status: Under Way Project Title: Allocation to Parishes Projected End Date: 06/30/2020 Completed Activity Actual End Date:

Responsible Organization:

Lafourche Parish Council

Overall	Apr 1 thru Jun 30, 2020	To Date
Total Projected Budget from All Sources	N/A	\$3,617,668.01
Total Budget	\$0.00	\$3,617,668.01
Total Obligated	\$0.00	\$3,617,668.01
Total Funds Drawdown	\$0.00	\$3,617,668.01
Program Funds Drawdown	\$0.00	\$3,617,668.01
Program Income Drawdown	\$0.00	\$0.00
Program Income Received	\$0.00	\$0.00
Total Funds Expended	\$0.00	\$3,617,668.01
Lafourche Parish Council	\$0.00	\$3,617,668.01
Most Impacted and Distressed Expended	\$0.00	\$0.00
Match Contributed	\$0.00	\$0.00

Activity Description:

The project involves the reconstruction of the bulkhead along Bayou Des Allemands and shoring up the breakwater system along an existing levee.

Location Description:

Des Allemands, La. - Lafourche

Activity Progress Narrative:

No APA necessary, there were no expenditures in this quarter.

	This Report Period	Cumulative Actual Total / Expected
	Total	Total
# of public facilities	0	0/1



	Benefic	ciaries - Area Ber	nefit Census	
	Low	Mod	Total	Low/Mod
# of Persons	347	450	2124	37.52
LMI%:				37.52

Activity Locations

No Activity Locations found.

Other Funding Sources Budgeted - Detail

No Other Match Funding Sources Found

Other Funding Sources

No Other Funding Sources Found Total Other Funding Sources



Activity Title:

29PARA3305-Lockport/Company Canal-Lafourche

Lafourche-Lockport/Company Canal-29PARA3305

Activitiy Category:	Activity Status:
Dike/dam/stream-river bank repairs	Completed
Project Number:	Project Title:
3081	Allocation to Parishes
Projected Start Date:	Projected End Date:
06/01/2011	11/21/2017
Benefit Type: Area Benefit (Census)	Completed Activity Actual End Date:
National Objective:	Responsible Organization:
Urgent Need	Lafourche Parish Council

Overall	Apr 1 thru Jun 30, 2020	To Date
Total Projected Budget from All Sources	N/A	\$1,224,070.53
Total Budget	\$0.00	\$1,224,070.53
Total Obligated	\$0.00	\$1,224,070.53
Total Funds Drawdown	\$0.00	\$1,224,070.53
Program Funds Drawdown	\$0.00	\$1,224,070.53
Program Income Drawdown	\$0.00	\$0.00
Program Income Received	\$0.00	\$0.00
Total Funds Expended	\$0.00	\$1,224,070.53
Lafourche Parish Council	\$0.00	\$1,224,070.53
Most Impacted and Distressed Expended	\$0.00	\$0.00
Match Contributed	\$0.00	\$0.00

Activity Description:

The purpose of this project is to cover the cost to construct the Lockport/Company Canal South Bank Levee Lift. The project involves increasing the elevation and providing armoring of a section of levee along the south bank of the Company Canal Levee in Lockport.

Location Description:

Lockport, La. - Lafourche

Activity Progress Narrative:

No APA necessary, there were no expenditures in this quarter.

	This Report Period	Cumulative Actual Total / Expected
	Total	Total
# of public facilities	0	0/1



	Beneficiaries - Area Benefit Census			
	Low	Mod	Total	Low/Mod
# of Persons	315	155	1251	37.57
LMI%:				52

Activity Locations

No Activity Locations found.

Other Funding Sources Budgeted - Detail

No Other Match Funding Sources Found

Other Funding Sources

No Other Funding Sources Found Total Other Funding Sources



Activitiy Category:

Rehabilitation/reconstruction of public facilities

Project Number:

3081

Projected Start Date: 09/29/2011

Benefit Type: Area Benefit (Census)

National Objective: Low/Mod

Activity Status: Completed Project Title: Allocation to Parishes Projected End Date: 09/30/2019 Completed Activity Actual End Date:

Responsible Organization:

Lafourche Parish Council

Overall	Apr 1 thru Jun 30, 2020	To Date
Total Projected Budget from All Sources	N/A	\$1,658,836.59
Total Budget	\$0.00	\$1,658,836.59
Total Obligated	\$0.00	\$1,658,836.59
Total Funds Drawdown	\$0.00	\$1,658,836.59
Program Funds Drawdown	\$0.00	\$1,658,836.59
Program Income Drawdown	\$0.00	\$0.00
Program Income Received	\$0.00	\$0.00
Total Funds Expended	\$0.00	\$1,658,836.59
Lafourche Parish Council	\$0.00	\$1,658,836.59
Most Impacted and Distressed Expended	\$0.00	\$0.00
Match Contributed	\$0.00	\$0.00

Activity Description:

The purpose of this project is to construct improvements to the existing subsurface and open ditch drainage infrastructure, commonly referred to as the Westside Drainage System.

Location Description:

Thibodeaux, La. - Lafourche

Activity Progress Narrative:

No APA necessary, there were no expenditures in this quarter.

	This Report Period	Cumulative Actual Total / Expected
	Total	Total
# of public facilities	0	0/1





	Beneficiaries	s - Area Benefit	Census	
	Low	Mod	Total	Low/Mod
# of Persons	536	131	1412	47.24
LMI%:				69.96

Activity Locations

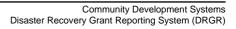
No Activity Locations found.

Other Funding Sources Budgeted - Detail

No Other Match Funding Sources Found

Other Funding Sources

No Other Funding Sources Found Total Other Funding Sources





29PARA3404 - Dugas Canal - Lafourche Lafourche - Dugas Canal - 29PARA3404

Activitiy Category:

Rehabilitation/reconstruction of public facilities

Project Number:

3081

Projected Start Date: 01/01/2011

Benefit Type: Area Benefit (Census)

National Objective:

Urgent Need

Activity Status: Under Way **Project Title:** Allocation to Parishes **Projected End Date:** 07/25/2020 **Completed Activity Actual End Date:**

Responsible Organization:

Lafourche Parish Council

Overall	Apr 1 thru Jun 30, 2020	To Date
Total Projected Budget from All Sources	N/A	\$4,623,907.84
Total Budget	\$0.00	\$4,623,907.84
Total Obligated	\$0.00	\$4,623,907.84
Total Funds Drawdown	\$322,531.14	\$4,623,907.84
Program Funds Drawdown	\$322,531.14	\$4,623,907.84
Program Income Drawdown	\$0.00	\$0.00
Program Income Received	\$0.00	\$0.00
Total Funds Expended	\$322,531.14	\$4,623,907.84
Lafourche Parish Council	\$322,531.14	\$4,623,907.84
Most Impacted and Distressed Expended	\$0.00	\$0.00
Match Contributed	\$0.00	\$0.00

Activity Description:

The Lafourche Parish Government is requesting \$5,785,000.00 in Hurricanes Gustav/Ike CDBG funding to construct the Dugas Canal Project Pump Station and Drainage Infrastructure Improvements, which is located in the northern area of the Parish, just south of the City of Thibodaux.

Location Description:

Thibodeaux, La. - Lafourche

Activity Progress Narrative:

Payments from Beverly Construction pay application no. 24/retainage, HGA project management/project delivery, Walz for surverying services, Walz for A/E services and Bryon E. Talbot Contractor, Inc. for construction.

	This Report Period Cumulative Actual Total /	
	Total	Total
# of public facilities	0	0/1



	Beneficiaries - Area Benefit Census		
	Low Mod Total	Low/Mod	
# of Persons	4367 2092 13185	48.99	
LMI%:		48.99	

Activity Locations

No Activity Locations found.

Other Funding Sources Budgeted - Detail

No Other Match Funding Sources Found

Other Funding Sources

No Other Funding Sources Found Total Other Funding Sources



29PARA3405 - Pump Stn - Lafourche Lafourche - Pump Stn - 29PARA3405

Activitiy Category:

Rehabilitation/reconstruction of public facilities

Project Number:

3081

Projected Start Date: 01/01/2011

Benefit Type: Area Benefit (Census)

National Objective: Urgent Need

Activity Status: Completed **Project Title:** Allocation to Parishes **Projected End Date:** 11/04/2016 **Completed Activity Actual End Date:**

Responsible Organization:

Lafourche Parish Council

Overall	Apr 1 thru Jun 30, 2020	To Date
Total Projected Budget from All Sources	N/A	\$3,330,586.61
Total Budget	\$0.00	\$3,330,586.61
Total Obligated	\$0.00	\$3,330,586.61
Total Funds Drawdown	\$0.00	\$3,330,586.61
Program Funds Drawdown	\$0.00	\$3,330,586.61
Program Income Drawdown	\$0.00	\$0.00
Program Income Received	\$0.00	\$0.00
Total Funds Expended	\$0.00	\$3,330,586.61
Lafourche Parish Council	\$0.00	\$3,330,586.61
Most Impacted and Distressed Expended	\$0.00	\$0.00
Match Contributed	\$0.00	\$0.00

Activity Description:

The Lafourche Parish Government is requesting \$2,345,000.00 to construct improvements to the District 1 and District 2 of District 12 Pump Stations. The planned improvements include the following: District 1 of District 12 Pump Station.

Location Description:

Raceland, La. - Lafourche

Activity Progress Narrative:

No APA necessary, there were no expenditures in this quarter.

	This Report Period	Cumulative Actual Total / Expected
	Total	Total
# of public facilities	0	0/2



	Beneficiaries - Area Benefit Census		
	Low Mo	d Total Low/Mod	
# of Persons	2128 149	3 9724 37.24	
LMI%:		37.24	

Activity Locations

No Activity Locations found.

Other Funding Sources Budgeted - Detail

No Other Match Funding Sources Found

Other Funding Sources

No Other Funding Sources Found Total Other Funding Sources



Grantee Activity Number:

Activity Title:

Activitiy Category:

Rehabilitation/reconstruction of public facilities **Project Number:**

3081

Projected Start Date: 06/01/2011

Benefit Type: Area Benefit (Census)

National Objective: Urgent Need

29PARA3406-Parr/Larose Pump Stations-Lafourche Lafourche-Parr/Larose Pump Stations-29PARA3406

Activity Status: Completed Project Title: Allocation to Parishes Projected End Date: 08/13/2019 Completed Activity Actual End Date:

Responsible Organization:

Lafourche Parish Council

Overall	Apr 1 thru, Jup 20, 2020	To Date
Overall	Apr 1 thru Jun 30, 2020	To Date
Total Projected Budget from All Sources	N/A	\$1,866,637.88
Total Budget	\$0.00	\$1,866,637.88
Total Obligated	\$0.00	\$1,866,637.88
Total Funds Drawdown	\$0.00	\$1,866,637.88
Program Funds Drawdown	\$0.00	\$1,866,637.88
Program Income Drawdown	\$0.00	\$0.00
Program Income Received	\$0.00	\$0.00
Total Funds Expended	\$0.00	\$1,866,637.88
Lafourche Parish Council	\$0.00	\$1,866,637.88
Most Impacted and Distressed Expended	\$0.00	\$0.00
Match Contributed	\$0.00	\$0.00

Activity Description:

The purpose of this project is to undertake the construction of infrastructure improvements to eliminate flooding and improve drainage within the Valentine community.

Location Description:

Valentine, La. - Lafourche

Activity Progress Narrative:

No APA necessary, there were no expenditures in this quarter.

	This Report Period Cumulative Actual Total / Exp	
	Total	Total
# of public facilities	0	1/1



	Benef	Beneficiaries - Area Benefit Census		
	Low	/ Mod	Total	Low/Mod
# of Persons	183	67	687	36.39
LMI%:				41.95

Activity Locations

No Activity Locations found.

Other Funding Sources Budgeted - Detail

No Other Match Funding Sources Found

Other Funding Sources

No Other Funding Sources Found Total Other Funding Sources



32PARA2101 - Spring Ranch Rd - Livingston

Activity Title:

Livingston - Spring Ranch Rd - 32PARA2101

Activitiy Category:	Activity Status:
Construction/reconstruction of streets	Completed
Project Number:	Project Title:
3081	Allocation to Parishes
Projected Start Date:	Projected End Date:
01/01/2011	03/13/2017
Benefit Type: Area Benefit (Census)	Completed Activity Actual End Date:
National Objective:	Responsible Organization:
Urgent Need	Livingston Parish Council

Overall	Apr 1 thru Jun 30, 2020	To Date
Total Projected Budget from All Sources	N/A	\$2,803,158.36
Total Budget	\$0.00	\$2,803,158.36
Total Obligated	\$0.00	\$2,803,158.36
Total Funds Drawdown	\$0.00	\$2,803,158.36
Program Funds Drawdown	\$0.00	\$2,803,158.36
Program Income Drawdown	\$0.00	\$0.00
Program Income Received	\$0.00	\$0.00
Total Funds Expended	\$0.00	\$2,803,158.36
Livingston Parish Council	\$0.00	\$2,803,158.36
Most Impacted and Distressed Expended	\$0.00	\$0.00
Match Contributed	\$0.00	\$0.00

Activity Description:

This project consist of the improving and widening of Spring Ranch Rd. in Livingston Parish.

Location Description:

Livingston, La.

Activity Progress Narrative:

No APA necessary, there were no expenditures in this quarter.

	This Report Period Cumulative Actual Total / E	
	Total	Total
# of Linear miles of Public	0	0/5



	Benefi	Beneficiaries - Area Benefit Census		
	Low	/ Mod	Total	Low/Mod
# of Persons	426	5 224	1390	46.76
LMI%:				37.61

Activity Locations

No Activity Locations found.

Other Funding Sources Budgeted - Detail

No Other Match Funding Sources Found

Other Funding Sources

No Other Funding Sources Found Total Other Funding Sources



32PARA2601 - Comm Tower - Livingston
Livingston - Comm Tower - 32PARA2601

Activitiy Category:

Acquisition, construction, reconstruction of public facilities

Project Number:

3081

Projected Start Date: 01/01/2011

Benefit Type: Area Benefit (Census)

National Objective:

Urgent Need

Activity Status: Completed Project Title: Allocation to Parishes Projected End Date: 01/23/2019 Completed Activity Actual End Date:

Responsible Organization:

Livingston Parish Council

Overall	Apr 1 thru Jun 30, 2020	To Date
Total Projected Budget from All Sources	N/A	\$3,686,605.06
Total Budget	\$0.00	\$3,686,605.06
Total Obligated	\$0.00	\$3,686,605.06
Total Funds Drawdown	\$0.00	\$3,686,605.06
Program Funds Drawdown	\$0.00	\$3,686,605.06
Program Income Drawdown	\$0.00	\$0.00
Program Income Received	\$0.00	\$0.00
Total Funds Expended	\$0.00	\$3,686,605.06
Livingston Parish Council	\$0.00	\$3,686,605.06
Most Impacted and Distressed Expended	\$0.00	\$0.00
Match Contributed	\$0.00	\$0.00

Activity Description:

The project/activity is to construct a communications tower for Livingston Parish that will include Parish operations, the sheriff, 12 fire parish operations, 7 municipal governments, 911 and room for the Governor's Office of Homeland Security. Lower tower space between 200 and 350 feet would be available to lease to private interests, such as cell phone companies. The proposed communications tower is expected to be at elevation of 800 feet to 1,000 feet depending on the design and specified area of coverage. It will be constructed on land already owned by the parish adjacent to the sheriff's training facility.

Location Description:

Livingston Parish, Louisiana

Activity Progress Narrative:

No APA necessary, there were no expenditures in this quarter.

	This Report Period Cumulative Actual Total /	
	Total	Total
# of public facilities	0	0/1



	Benefic	Beneficiaries - Area Benefit Census		
	Low	Mod	Total	Low/Mod
# of Persons	102	50	386	39.38
LMI%:				39.38

Activity Locations

No Activity Locations found.

Other Funding Sources Budgeted - Detail

No Other Match Funding Sources Found

Other Funding Sources

No Other Funding Sources Found Total Other Funding Sources



32PARA3401 - Parish Drain - Livingston Livingston - Parish Drain - 32PARA3401

Activitiy Category:

Rehabilitation/reconstruction of public facilities

Project Number:

3081

Projected Start Date: 03/15/2011

Benefit Type: Area Benefit (Census)

National Objective:

Low/Mod

Activity Status: Completed **Project Title:** Allocation to Parishes **Projected End Date:** 08/20/2018 **Completed Activity Actual End Date:**

Responsible Organization:

Livingston Parish Council

Overall	Apr 1 thru Jun 30, 2020	To Date
Total Projected Budget from All Sources	N/A	\$4,446,087.94
Total Budget	\$0.00	\$4,446,087.94
Total Obligated	\$0.00	\$4,446,087.94
Total Funds Drawdown	\$0.00	\$4,446,087.94
Program Funds Drawdown	\$0.00	\$4,446,087.94
Program Income Drawdown	\$0.00	\$0.00
Program Income Received	\$0.00	\$0.00
Total Funds Expended	\$0.00	\$4,446,087.94
Livingston Parish Council	\$0.00	\$4,446,087.94
Most Impacted and Distressed Expended	\$0.00	\$0.00
Match Contributed	\$0.00	\$0.00

Activity Description:

The projects consist of demolition of old wooden piling bridges at various locations in the parish that are low/moderate income neighborhoods/communities.

Location Description:

Livingston, La. - Livingston

Activity Progress Narrative:

No APA necessary, there were no expenditures in this quarter.

	This Report Period	Cumulative Actual Total / Expected
	Total	Total
# of public facilities	0	0/1



	Benefic	Beneficiaries - Area Benefit Census		
	Low	Mod	Total	Low/Mod
# of Persons	6078	4348	23671	44.05
LMI%:				44.05

Activity Locations

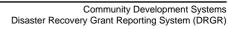
No Activity Locations found.

Other Funding Sources Budgeted - Detail

No Other Match Funding Sources Found

Other Funding Sources

No Other Funding Sources Found Total Other Funding Sources





33PARA3401-Airport Drainage Project-Madison

Activity Title:

Madison-Airport Drainage Project-33PARA3401

Activitiy (Category:
-------------	-----------

Construction/reconstruction of water/sewer lines or systems

Project Number: 3081

Projected Start Date: 12/01/2013

Benefit Type: Area Benefit (Census)

National Objective: Low/Mod

Activity Status: Completed Project Title: Allocation to Parishes Projected End Date: 02/20/2019 Completed Activity Actual End Date:

Responsible Organization:

Madison Parish Police Jury

Overall	Apr 1 thru Jun 30, 2020	To Date
Total Projected Budget from All Sources	N/A	\$149,500.00
Total Budget	\$0.00	\$149,500.00
Total Obligated	\$0.00	\$149,500.00
Total Funds Drawdown	\$0.00	\$149,500.00
Program Funds Drawdown	\$0.00	\$149,500.00
Program Income Drawdown	\$0.00	\$0.00
Program Income Received	\$0.00	\$0.00
Total Funds Expended	\$0.00	\$149,500.00
Madison Parish Police Jury	\$0.00	\$149,500.00
Most Impacted and Distressed Expended	\$0.00	\$0.00
Match Contributed	\$0.00	\$0.00

Activity Description:

The primary focus of this project is the berm/plug/levee to be placed across the old, original, Southward route of Cypress Bayou, to prevent flood waters from traveling the original channel and flooding the airport. An earthen berm/plug/levee, will be constructed at the confluence of the re-routed channel, which runs Eastward and the original channel, which runs Southward. Stone riprap will be placed on the inside surface of the berm, to prevent the channel current from scouring the newly placed berm.

Location Description:

175 VTR - Airport Road, Tallulah, LA 71282

Activity Progress Narrative:

No APA necessary, there were no expenditures in this quarter.

Accomplishments Performance Measures

This Report Period

Cumulative Actual Total / Expected Total



	Benefic	Beneficiaries - Area Benefit Census		
	Low	Mod	Total	Low/Mod
# of Persons	3904	1793	8554	66.60
LMI%:				66.6

Activity Locations

No Activity Locations found.

Other Funding Sources Budgeted - Detail

No Other Match Funding Sources Found

Other Funding Sources

No Other Funding Sources Found Total Other Funding Sources



Grantee Activity Number:

Activity Title:

Activitiy Category:

Construction/reconstruction of water/sewer lines or systems **Project Number:**

3081

Projected Start Date: 12/01/2013

Benefit Type: Area Benefit (Census)

National Objective: Urgent Need

34PARA3401-Staulkinghead Creek Drainage-Morehouse Morehouse-Staulkinghead Creek Drainage-34PARA3401

Activity Status: Under Way Project Title: Allocation to Parishes Projected End Date: 06/30/2020 Completed Activity Actual End Date:

Responsible Organization:

Morehouse Parish Police Jury

Overall	Apr 1 thru Jun 30, 2020	To Date
Total Projected Budget from All Sources	N/A	\$361,753.00
Total Budget	\$0.00	\$361,753.00
Total Obligated	\$0.00	\$361,753.00
Total Funds Drawdown	\$0.00	\$344,260.00
Program Funds Drawdown	\$0.00	\$344,260.00
Program Income Drawdown	\$0.00	\$0.00
Program Income Received	\$0.00	\$0.00
Total Funds Expended	\$0.00	\$344,260.00
Morehouse Parish Police Jury	\$0.00	\$344,260.00
Most Impacted and Distressed Expended	\$0.00	\$0.00
Match Contributed	\$0.00	\$0.00

Activity Description:

This shall be a drainage project to facilitate drainage in Bastrop and portions of unincorporated Morehouse Parish. Please see the attached map, for the area to be served. The project is all or selected portions of Staulkinghead Creek, which begins just West of LA 3051 and our area of interest ends about Spyke Road. Lateral W-10 flows into Staulkinghead Creek. Staulkinghead Creek is designated as W-9, which is a major drainage channel for the region. Drainage-access easements may be required for construction of berms, access with heavy equipment and shaping.

Location Description:

9404 Carbon Plant Road, Bastrop, LA 71220

Activity Progress Narrative:

No APA necessary, there were no expenditures in this quarter.



Accomplishments Performance Measures			
	This Report Period	Cumulative Actual Total / Expected	
	Total	Total	
# of Linear feet of Public	0	0/15000	

	Benefic	Beneficiaries - Area Benefit Census		
	Low	Mod	Total	Low/Mod
# of Persons	5599	2380	15085	52.89
LMI%:				52.89

Activity Locations

No Activity Locations found.

Other Funding Sources Budgeted - Detail

No Other Match Funding Sources Found

Other Funding Sources

No Other Funding Sources Found Total Other Funding Sources



36PARA2101-Street Light Repair-Orleans Orleans-Street Light Repair-36PARA2101

Activitiy Category:

Rehabilitation/reconstruction of public facilities

Project Number:

3081

Projected Start Date: 10/01/2011

Benefit Type: Area Benefit (Census)

National Objective: Low/Mod

Activity Status: Under Way Project Title: Allocation to Parishes Projected End Date: 06/30/2020 Completed Activity Actual End Date:

Responsible Organization: Orleans Parish

Overall	Apr 1 thru Jun 30, 2020	To Date
Total Projected Budget from All Sources	N/A	\$1,970,196.44
Total Budget	\$0.00	\$1,970,196.44
Total Obligated	\$0.00	\$1,970,196.44
Total Funds Drawdown	\$0.00	\$1,970,196.44
Program Funds Drawdown	\$0.00	\$1,970,196.44
Program Income Drawdown	\$0.00	\$0.00
Program Income Received	\$0.00	\$0.00
Total Funds Expended	\$0.00	\$1,970,196.44
Orleans Parish	\$0.00	\$1,970,196.44
Most Impacted and Distressed Expended	\$0.00	\$0.00
Match Contributed	\$0.00	\$0.00

Activity Description:

The City of New Orleans proposed to expend CDBG funding for street light repairs damaged by Hurricanes Gustav and Ike.

Location Description:

New Orleans, La. - Orleans

Activity Progress Narrative:

No APA necessary, there were no expenditures in this quarter.

	This Report Period	Cumulative Actual Total / Expected		
	Total	Total		
# of public facilities	0	1/1		



	Beneficiar	Beneficiaries - Area Benefit Census		
	Low	Mod	Total	Low/Mod
# of Persons	0	0	467013	0.00
LMI%:				54.63

Activity Locations

No Activity Locations found.

Other Funding Sources Budgeted - Detail

No Other Match Funding Sources Found

Other Funding Sources

No Other Funding Sources Found Total Other Funding Sources Amount

Community Development Systems Disaster Recovery Grant Reporting System (DRGR)



37PARA3401-Ouachita H1 Canal-Ouachita Ouachita-Ouachita H1 Canal-37PARA3401

Activitiy Category:

Rehabilitation/reconstruction of public facilities

Project Number:

3081

Projected Start Date: 06/30/2013

Benefit Type: Area Benefit (Census)

National Objective: Low/Mod

Activity Status: Completed Project Title: Allocation to Parishes Projected End Date: 02/07/2014 Completed Activity Actual End Date:

Responsible Organization:

Ouachita Parish Police Jury

Overall	Apr 1 thru Jun 30, 2020	To Date
Total Projected Budget from All Sources	N/A	\$256,311.69
Total Budget	\$0.00	\$256,311.69
Total Obligated	\$0.00	\$256,311.69
Total Funds Drawdown	\$0.00	\$256,311.69
Program Funds Drawdown	\$0.00	\$256,311.69
Program Income Drawdown	\$0.00	\$0.00
Program Income Received	\$0.00	\$0.00
Total Funds Expended	\$0.00	\$256,311.69
Ouachita Parish Police Jury	\$0.00	\$256,311.69
Most Impacted and Distressed Expended	\$0.00	\$0.00
Match Contributed	\$0.00	\$0.00

Activity Description:

The H-1 Canal project consists of improvements to an existing canal and its associated tributaries in an area in the northeast quadrant of the parish.

Location Description:

Monroe, La. - Ouachita

Activity Progress Narrative:

No APA necessary, there were no expenditures in this quarter.

	This Report Period	Cumulative Actual Total / Expected
	Total	Total
# of public facilities	0	1/1



	Beneficiaries - Area Benefit Census			
	Low	Mod	Total	Low/Mod
# of Persons	905	537	2720	53.01
LMI%:				53.78

Activity Locations

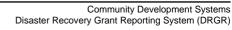
No Activity Locations found.

Other Funding Sources Budgeted - Detail

No Other Match Funding Sources Found

Other Funding Sources

No Other Funding Sources Found Total Other Funding Sources



Activity Title:

Ouachita-Ouachita T 1A Canal-37PARA3402

Activitiy Category:	Activity Status:
Rehabilitation/reconstruction of public facilities	Completed
Project Number:	Project Title:
3081	Allocation to Parishes
Projected Start Date:	Projected End Date:
07/31/2013	10/12/2018
Benefit Type:	Completed Activity Actual End Date:
Area Benefit (Census)	10/12/2018
National Objective:	Responsible Organization:
Low/Mod	Ouachita Parish Police Jury

Overall	Apr 1 thru Jun 30, 2020	To Date
Total Projected Budget from All Sources	N/A	\$585,968.91
Total Budget	\$0.00	\$585,968.91
Total Obligated	\$0.00	\$585,968.91
Total Funds Drawdown	\$0.00	\$585,968.91
Program Funds Drawdown	\$0.00	\$585,968.91
Program Income Drawdown	\$0.00	\$0.00
Program Income Received	\$0.00	\$0.00
Total Funds Expended	\$0.00	\$585,968.91
Ouachita Parish Police Jury	\$0.00	\$585,968.91
Most Impacted and Distressed Expended	\$0.00	\$0.00
Match Contributed	\$0.00	\$0.00

Activity Description:

The T-1A Canal project consists of improvements to an existing canal and its associated tributaries in an area in the southwest quadrant of the parish draining into Black Bayou.

Location Description:

West Monroe, La. - Ouachita

Activity Progress Narrative:

No APA necessary, there were no expenditures in this quarter.

	This Report Period	Cumulative Actual Total / Expected
	Total	Total
# of public facilities	0	0/1



	Benefi	Beneficiaries - Area Benefit Census		
	Low	Mod	Total	Low/Mod
# of Persons	1016	721	2985	58.19
LMI%:				47.34

Activity Locations

No Activity Locations found.

Other Funding Sources Budgeted - Detail

No Other Match Funding Sources Found

Other Funding Sources

No Other Funding Sources Found Total Other Funding Sources



Activity Title:

Ouachita-C/Monroe Pumping Station-37PARA3404

Activitiy Category:	Activity Status:
Rehabilitation/reconstruction of public facilities	Under Way
Project Number:	Project Title:
3081	Allocation to Parishes
Projected Start Date:	Projected End Date:
09/01/2011	06/30/2020
Benefit Type: Area Benefit (Census)	Completed Activity Actual End Date:
National Objective:	Responsible Organization:
Low/Mod	Ouachita Parish Police Jury

Overall	Apr 1 thru Jun 30, 2020	To Date
Total Projected Budget from All Sources	N/A	\$1,546,197.00
Total Budget	\$0.00	\$1,546,197.00
Total Obligated	\$0.00	\$1,546,197.00
Total Funds Drawdown	\$0.00	\$1,546,197.00
Program Funds Drawdown	\$0.00	\$1,546,197.00
Program Income Drawdown	\$0.00	\$0.00
Program Income Received	\$0.00	\$0.00
Total Funds Expended	\$0.00	\$1,546,197.00
Ouachita Parish Police Jury	\$0.00	\$1,546,197.00
Most Impacted and Distressed Expended	\$0.00	\$0.00
Match Contributed	\$0.00	\$0.00

Activity Description:

This project will assist the City of Monroe in Hurricane Recovery efforts by conducting various upgrades to the existing stormwater pumping stations to assist the city drainage during high volume rain events. These improvements will consist of installing new pumps and motors with control equipment, as well as the installation of SCADA equipment and systems for continuous monitoring along with modifications of existing SCADA server, repair of existing generators which are currently inoperable due to inundation by floodwaters, and the purchase and installation of three generators for backup power during periods of power failure.

Location Description:

Monroe, La. - Ouachita

Activity Progress Narrative:

No APA necessary, there were no expenditures in this quarter.



Accomplishments Performance Measures			
	This Report Period	Cumulative Actual Total / Expected	
	Total	Total	
# of public facilities	0	0/1	

	Beneficia	Beneficiaries - Area Benefit Census		
	Low	Mod	Total	Low/Mod
# of Persons	19160	7398	49379	53.78
LMI%:				53.78

Activity Locations

No Activity Locations found.

Other Funding Sources Budgeted - Detail

No Other Match Funding Sources Found

Other Funding Sources

No Other Funding Sources Found Total Other Funding Sources



Activity Title:

Ouachita-C/West Monroe Wellerman-37PARA3405

Activitiy Category:	Activity Status:
Rehabilitation/reconstruction of public facilities	Completed
Project Number:	Project Title:
3081	Allocation to Parishes
Projected Start Date:	Projected End Date:
08/31/2011	05/03/2020
Benefit Type:	Completed Activity Actual End Date:
Area Benefit (Census)	05/04/2020
National Objective:	Responsible Organization:
Urgent Need	Ouachita Parish Police Jury

Overall	Apr 1 thru Jun 30, 2020	To Date
Total Projected Budget from All Sources	N/A	\$613,416.34
Total Budget	\$0.00	\$613,416.34
Total Obligated	\$0.00	\$614,066.56
Total Funds Drawdown	\$20,253.34	\$613,416.34
Program Funds Drawdown	\$20,253.34	\$613,416.34
Program Income Drawdown	\$0.00	\$0.00
Program Income Received	\$0.00	\$0.00
Total Funds Expended	\$20,253.34	\$613,416.34
Ouachita Parish Police Jury	\$20,253.34	\$613,416.34
Most Impacted and Distressed Expended	\$0.00	\$0.00
Match Contributed	\$0.00	\$0.00

Activity Description:

The project involves the construction of a new underground drainage system along Wellerman Road that will intercept the stormwater and bypass the residential areas.

Location Description:

Wellerman Road Area, West Monroe, La. - Ouachita

Activity Progress Narrative:

Reimbursement to Ouachita Parish Police Jury for payment to the City of West Monroe for public facilities and improvements activities.

	This Report Period	Cumulative Actual Total / Expected
	Total	Total
# of public facilities	0	0/1



	Benefi	ciaries - Area Ber	nefit Census	
	Low	Mod	Total	Low/Mod
# of Persons	114	235	1434	24.34
LMI%:				30.86

Activity Locations

No Activity Locations found.

Other Funding Sources Budgeted - Detail

No Other Match Funding Sources Found

Other Funding Sources

No Other Funding Sources Found Total Other Funding Sources



38PARA2101-Lake Hermitage-Plaquemines Plaquemines-Lake Hermitage-38PARA2101

Activitiy Category:

Rehabilitation/reconstruction of public facilities

Project Number:

3081

Projected Start Date: 06/01/2011

Benefit Type: Area Benefit (Census)

National Objective: Low/Mod

Activity Status: Completed Project Title: Allocation to Parishes Projected End Date: 05/07/2019 Completed Activity Actual End Date: 05/07/2019 Responsible Organization: Plaquemines Parish Government

Overall Total Projected Budget from All Sources	Apr 1 thru Jun 30, 2020 N/A	To Date \$1,929,289.50
Total Budget	(\$342.50)	\$1,929,289.50
Total Obligated	(\$342.50)	\$1,929,289.50
Total Funds Drawdown	\$0.00	\$1,929,289.50
Program Funds Drawdown	\$0.00	\$1,929,289.50
Program Income Drawdown	\$0.00	\$0.00
Program Income Received	\$0.00	\$0.00
Total Funds Expended	\$0.00	\$1,929,289.50
Plaquemines Parish Government	\$0.00	\$1,929,289.50
Most Impacted and Distressed Expended	\$0.00	\$0.00
Match Contributed	\$0.00	\$0.00

Activity Description:

Lake Hermitage Road Elevation

Location Description:

Plaquemines Parish

Activity Progress Narrative:

Decreased budget by \$342.50. Funds are to be placed in 66PARA6101-Projects in Review Unobligated from 38PARA2101 - Lake Hermitage Plaqumines.

	This Report Period	Cumulative Actual Total / Expected
	Total	Total
# of public facilities	0	0/1



	Beneficiarie	s - Area Benefit	Census	
	Low	Mod	Total	Low/Mod
# of Persons	231	67	493	60.45
LMI%:				50.46

Activity Locations

No Activity Locations found.

Other Funding Sources Budgeted - Detail

No Other Match Funding Sources Found

Other Funding Sources

No Other Funding Sources Found Total Other Funding Sources Amount

Community Development Systems Disaster Recovery Grant Reporting System (DRGR)



Grantee Activity Number:

Activity Title:

39PARA1103 - Minor Repair Program-Pointe Coupee Pointe Coupee-Minor Repair Program

Activitiy Category:
Rehabilitation/reconstruction of residential structures
Project Number:
3081
Projected Start Date:
03/10/2015
Benefit Type: Direct Benefit (Households)

National Objective:

Low/Mod

Activity Status: Under Way Project Title: Allocation to Parishes Projected End Date: 06/30/2020 Completed Activity Actual End Date:

Responsible Organization:

Pointe Coupee Parish Police Jury

Apr 1 thru Jun 30, 2020	To Date
N/A	\$953,280.78
\$0.00	\$953,280.78
\$0.00	\$953,280.78
\$20,066.00	\$943,077.03
\$20,066.00	\$943,077.03
\$0.00	\$0.00
\$0.00	\$0.00
\$20,066.00	\$943,077.03
\$20,066.00	\$943,077.03
\$0.00	\$0.00
\$0.00	\$0.00
	N/A \$0.00 \$0.00 \$20,066.00 \$20,066.00 \$0.00 \$0.00 \$20,066.00 \$20,066.00 \$0.00

Activity Description:

The Pointe Coupee Parish Minor Repair Housing Program (Phase II) has been established to provide assistance to single family homeowners of Pointe Coupee Parish who suffered damage to their home as a result of Hurricane Gustav and/or Ike. The program will concentrate its efforts on minor repairs such as roof repair or replacement, the repair of exterior damage to windows and doors and emergency repairs impacting health and safety.

Location Description:

Pointe Coupee Parish

Activity Progress Narrative:

Payment for project delivery and the completion of the rehabilitation of two homes.

Accomplishments Performance Measures

This Report Period Total Cumulative Actual Total / Expected Total



# of Housing Units	0	11/150
# of Multifamily Units	0	0/50
# of Singlefamily Units	0	11/100

		This Report Pe	riod	Cumula	tive Actual Tota	al / Expected	
	Low	Mod	Total	Low	Mod	Total	Low/Mod
# of Households	2	0	2	39/150	5/0	52/150	84.62
# Owner Households	0	0	0	20/100	5/0	33/100	75.76
# Renter Households	2	0	2	19/50	0/0	19/50	100.00

Activity Locations

No Activity Locations found.

Other Funding Sources Budgeted - Detail

No Other Match Funding Sources Found

Other Funding Sources

No Other Funding Sources Found Total Other Funding Sources



Grantee Activity Number:

Activity Title:

Activitiy Category:

Construction/reconstruction of water/sewer lines or systems **Project Number:**

3081

Projected Start Date: 08/31/2013

Benefit Type: Area Benefit (Census)

National Objective: Low/Mod

39PARA3401 - Parish-wide Drainage - Pointe Coupee Pointe Coupee - Parish-wide Drainage -39PARA3401

Activity Status: Under Way Project Title: Allocation to Parishes Projected End Date: 12/31/2021 Completed Activity Actual End Date:

Responsible Organization:

Pointe Coupee Parish Police Jury

Overall	Apr 1 thru Jun 30, 2020	To Date
Total Projected Budget from All Sources	N/A	\$6,542,472.12
Total Budget	\$0.00	\$6,542,472.12
Total Obligated	\$0.00	\$6,542,472.12
Total Funds Drawdown	\$0.00	\$4,548,904.85
Program Funds Drawdown	\$0.00	\$4,548,904.85
Program Income Drawdown	\$0.00	\$0.00
Program Income Received	\$0.00	\$0.00
Total Funds Expended	\$0.00	\$4,548,904.85
Pointe Coupee Parish Police Jury	\$0.00	\$4,548,904.85
Most Impacted and Distressed Expended	\$0.00	\$0.00
Match Contributed	\$0.00	\$0.00

Activity Description:

The 15 identified and prioritized projects are as follows:

- 1. Fisher Bayou
- 2. Johnson Canal Pumping Station
- 3. Delta Place Drainage
- 4. Stumpy Bayou
- 5. 7970 & 8854 Island Road
- 6. Lighthouse Canal Bulkhead
- 7. Pecan Acres Subdivision
- 8. Richey and St. Paul Streets
- 9. Frisco Ridge Subdivision
 10. Portage Canal Slides and Drop pipes
- 11. Louisiana Highway 411 Drainage
- 12. Louisiana Highway 78 Drainage
- 13. Evelina Street at Railroad
- 14. Canezaro Road Relief
- 15. Waterloo Subdivision (Cook's Landing)

Location Description:

Multiple Locations in Pointe Coupee Parish



Activity Progress Narrative:

No APA necessary, there were no expenditures in this quarter.

Accomplishments Performance Measures

	This Report Period	Cumulative Actual Total / Expected
	Total	Total
# of Linear feet of Public	0	0/247522

Beneficiaries Performance Measures

	Benefici	Beneficiaries - Area Benefit Census		
	Low	Mod	Total	Low/Mod
# of Persons	6307	3455	19019	51.33
LMI%:				51.33

Activity Locations

No Activity Locations found.

Other Funding Sources Budgeted - Detail No Other Match Funding Sources Found

Other Funding Sources

No Other Funding Sources Found Total Other Funding Sources



40PARA3301-North Bank-Rapides Rapides-North Bank-40PARA3301

Activitiy Category:

Rehabilitation/reconstruction of public facilities

Project Number:

3081

Projected Start Date: 10/01/2011

Benefit Type: Area Benefit (Census)

National Objective: Urgent Need

Activity Status: Under Way Project Title: Allocation to Parishes Projected End Date: 12/30/2020 Completed Activity Actual End Date:

Responsible Organization:

Rapides Parish Police Jury

Overall	Apr 1 thru Jun 30, 2020	To Date
Total Projected Budget from All Sources	N/A	\$3,093,355.00
Total Budget	\$0.00	\$3,093,355.00
Total Obligated	\$0.00	\$3,093,355.00
Total Funds Drawdown	\$0.00	\$2,608,123.63
Program Funds Drawdown	\$0.00	\$2,608,123.63
Program Income Drawdown	\$0.00	\$0.00
Program Income Received	\$0.00	\$0.00
Total Funds Expended	\$0.00	\$2,608,123.63
Rapides Parish Police Jury	\$0.00	\$2,608,123.63
Most Impacted and Distressed Expended	\$0.00	\$0.00
Match Contributed	\$0.00	\$0.00

Activity Description:

The purpose of this project is to construct a Landside Sand Seepage Berm on the 19th Levee District on the North Bank of the Red River.

Location Description:

Rapides Parish

Activity Progress Narrative:

No APA necessary, there were no expenditures in this quarter.

	This Report Period	Cumulative Actual Total / Expected
	Total	Total
# of public facilities	0	0/1



	Beneficiaries - Area Benefit Census			
	Low	Mod	Total	Low/Mod
# of Persons	873	835	6212	27.50
LMI%:				27.5

Activity Locations

No Activity Locations found.

Other Funding Sources Budgeted - Detail

No Other Match Funding Sources Found

Other Funding Sources

No Other Funding Sources Found Total Other Funding Sources



40PARA3303-S Bank Levee-Rapides
Rapides-S Bank Levee-Rapides

Activitiy Category:

Rehabilitation/reconstruction of public facilities

Project Number:

3081

Projected Start Date: 03/09/2011

Benefit Type: Area Benefit (Census)

National Objective: Urgent Need

Activity Status: Under Way Project Title: Allocation to Parishes Projected End Date: 06/29/2021 Completed Activity Actual End Date:

Responsible Organization:

Rapides Parish Police Jury

Overall	Apr 1 thru Jun 30, 2020	To Date
Total Projected Budget from All Sources	N/A	\$6,346,162.65
Total Budget	(\$223,291.00)	\$6,346,162.65
Total Obligated	(\$223,291.00)	\$6,346,162.65
Total Funds Drawdown	\$0.00	\$6,330,407.38
Program Funds Drawdown	\$0.00	\$6,330,407.38
Program Income Drawdown	\$0.00	\$0.00
Program Income Received	\$0.00	\$0.00
Total Funds Expended	\$0.00	\$6,334,787.88
Rapides Parish Police Jury	\$0.00	\$6,334,787.88
Most Impacted and Distressed Expended	\$0.00	\$0.00
Match Contributed	\$0.00	\$0.00

Activity Description:

Rainfall events following Hurricane Gustav created excessive rainfall which resulted in sand boils and sinkholes in the South Bank Levee. This rainfall and damages caused decertification of levees.

Location Description:

Rapides Parish, LA

Activity Progress Narrative:

Decrease budget and obligated amount from \$6,569,453.65 to \$6,346,162.65.

	This Report Period	Cumulative Actual Total / Expected
	Total	Total
# of public facilities	0	0/1





	Beneficiaries - Area Benefit Census			
	Low	Mod	Total	Low/Mod
# of Persons	6119	4230	27605	37.49
LMI%:				37.49

Activity Locations

No Activity Locations found.

Other Funding Sources Budgeted - Detail

No Other Match Funding Sources Found

Other Funding Sources

No Other Funding Sources Found Total Other Funding Sources



40PARA3304 - Pineville Utility - Rapides Rapides - Pineville Utility - 40PARA3304

Activitiy Category:

Dike/dam/stream-river bank repairs

Project Number:

3081 Projected Start Date: 08/30/2011 Benefit Type:

Area Benefit (Census)

National Objective: Urgent Need

Activity Status: Under Way Project Title: Allocation to Parishes Projected End Date: 06/29/2021 Completed Activity Actual End Date:

Responsible Organization:

Rapides Parish Police Jury

Overall	Apr 1 thru Jun 30, 2020	To Date
Total Projected Budget from All Sources	N/A	\$4,287,532.00
Total Budget	\$0.00	\$4,287,532.00
Total Obligated	\$0.00	\$4,287,532.00
Total Funds Drawdown	\$0.00	\$4,021,014.20
Program Funds Drawdown	\$0.00	\$4,021,014.20
Program Income Drawdown	\$0.00	\$0.00
Program Income Received	\$0.00	\$0.00
Total Funds Expended	\$0.00	\$4,021,014.20
Rapides Parish Police Jury	\$0.00	\$4,021,014.20
Most Impacted and Distressed Expended	\$0.00	\$0.00
Match Contributed	\$0.00	\$0.00

Activity Description:

The purpose of this project is to make improvements to the levee in Pineville, La.

Location Description:

Pineville, La. - Rapides

Activity Progress Narrative:

No APA necessary, there were no expenditures in this quarter.

	This Report Period	Cumulative Actual Total / Expected
	Total	Total
# of public facilities	0	0/1



	Benefic	Beneficiaries - Area Benefit Census		
	Low	Mod	Total	Low/Mod
# of Persons	6275	4431	28475	37.60
LMI%:				37.6

Activity Locations

No Activity Locations found.

Other Funding Sources Budgeted - Detail

No Other Match Funding Sources Found

Other Funding Sources

No Other Funding Sources Found Total Other Funding Sources



tie: Rapides

Activitiy Category:

Dike/dam/stream-river bank repairs

Project Number:

3081 Projected Start Date: 06/30/2011 Benefit Type:

Area Benefit (Census)

National Objective: Urgent Need

40PARA3305 - Spanish Bayou - Rapides Rapides - Spanish Bayou - 40PARA3305

Activity Status: Under Way Project Title: Allocation to Parishes Projected End Date: 09/30/2020 Completed Activity Actual End Date:

Responsible Organization:

Rapides Parish Police Jury

Overall	Apr 1 thru Jun 30, 2020	To Date
Total Projected Budget from All Sources	N/A	\$1,716,873.00
Total Budget	\$214,725.00	\$1,716,873.00
Total Obligated	\$214,725.00	\$1,716,873.00
Total Funds Drawdown	\$0.00	\$1,296,034.31
Program Funds Drawdown	\$0.00	\$1,296,034.31
Program Income Drawdown	\$0.00	\$0.00
Program Income Received	\$0.00	\$0.00
Total Funds Expended	\$0.00	\$1,296,034.31
Rapides Parish Police Jury	\$0.00	\$1,296,034.31
Most Impacted and Distressed Expended	\$0.00	\$0.00
Match Contributed	\$0.00	\$0.00

Activity Description:

The purpose of the project is to replace flood gates at Spanish Bayou and replacement of outfall structure at Huffman Creek.

Location Description:

Huffman Creek/Spanish Bayou - Rapides

Activity Progress Narrative:

Increase budget and obligated amount from \$1,502,148.00 to \$1,716,873.00.

	This Report Period	Cumulative Actual Total / Expected
	Total	Total
# of public facilities	0	0/1



	Beneficiaries - Area Benefit Census				
	Low	Mod	Total	Low/Mod	
# of Persons	6119	4230	27605	37.49	
LMI%:				37.49	

Activity Locations


No Activity Locations found.

Other Funding Sources Budgeted - Detail

No Other Match Funding Sources Found

Other Funding Sources

No Other Funding Sources Found Total Other Funding Sources





46PARA1101 - Rehab - St. Helena	
St. Helena - Rehab - 46PARA1101	

Activitiy Category:

Rehabilitation/reconstruction of residential structures

Project Number:

3081

Projected Start Date:

05/17/2010 **Benefit Type:**

Direct Benefit (Households)

National Objective:

Low/Mod

Activity Status: Completed **Project Title:** Allocation to Parishes **Projected End Date:** 01/14/2019 **Completed Activity Actual End Date:**

Responsible Organization:

St. Helena Parish Police Jury

Overall	Apr 1 thru Jun 30, 2020	To Date
Total Projected Budget from All Sources	N/A	\$845,976.18
Total Budget	\$0.00	\$845,976.18
Total Obligated	\$0.00	\$845,976.18
Total Funds Drawdown	\$0.00	\$845,976.18
Program Funds Drawdown	\$0.00	\$845,976.18
Program Income Drawdown	\$0.00	\$0.00
Program Income Received	\$0.00	\$0.00
Total Funds Expended	\$0.00	\$845,976.18
St. Helena Parish Police Jury	\$0.00	\$845,976.18
Most Impacted and Distressed Expended	\$0.00	\$0.00
Match Contributed	\$0.00	\$0.00

Activity Description:

This is a minor repair program in St. Helena Parish, LA that will concentrate efforts on roof repairs or replacements, along with repair of exterior damage to windows and emergency repairs impacting health and safety. The project will concentrate on owner-occupied households that meet LMI standards.

Location Description:

Throughout St. Helena Parish, LA

Activity Progress Narrative:

No APA necessary, there were no expenditures in this quarter.

	This Report Period	Cumulative Actual Total / Expected
	Total	Total
# of Properties	0	89/85



	This Report Period	Cumulative Actual Total / Expected
	Total	Total
# of Housing Units	0	117/85
# of Singlefamily Units	0	117/85

		This Report Period		Cumula	Cumulative Actual Total / Expected			
	Low	Mod	Total	Low	Mod	Total	Low/Mod	
# of Households	0	0	0	84/0	22/85	121/85	87.60	
# Owner Households	0	0	0	84/0	22/85	121/85	87.60	

Activity Locations

No Activity Locations found.

Other Funding Sources Budgeted - Detail

No Other Match Funding Sources Found

Other Funding Sources

No Other Funding Sources Found Total Other Funding Sources



47PARA1101 - Minor Repair - St James St James - Minor Repair - 47PARA1101

Activitiy Category:

Rehabilitation/reconstruction of residential structures

Project Number:

3081

Projected Start Date: 06/13/2011

Benefit Type: Direct Benefit (Households)

National Objective:

Low/Mod

Activity Status: Completed Project Title: Allocation to Parishes Projected End Date: 03/25/2020 Completed Activity Actual End Date: 03/25/2020 Responsible Organization: St. James Parish

ot. vanies i ansh

Overall	Apr 1 thru Jun 30, 2020	To Date
Total Projected Budget from All Sources	N/A	\$238,565.88
Total Budget	(\$14,300.00)	\$238,565.88
Total Obligated	(\$14,300.00)	\$238,565.88
Total Funds Drawdown	\$0.00	\$238,565.88
Program Funds Drawdown	\$0.00	\$238,565.88
Program Income Drawdown	\$0.00	\$0.00
Program Income Received	\$0.00	\$0.00
Total Funds Expended	\$0.00	\$238,565.88
St. James Parish	\$0.00	\$238,565.88
Most Impacted and Distressed Expended	\$0.00	\$0.00
Match Contributed	\$0.00	\$0.00

Activity Description:

To provide assistance to LMI single-family homeowners who suffered damage to their roofs as a result of Hurricane Gustav and/or lke.

Location Description:

Across St. James Parish

Activity Progress Narrative:

Processed closeout paperwork, changed status and end date.

	This Report Period	Cumulative Actual Total / Expected
	Total	Total
# of Properties	0	24/25
	This Report Period	Cumulative Actual Total / Expected
	Total	Total



# of Housing Units	0	24/25
# of Singlefamily Units	0	24/25

	т	This Report Period		Cumulative Actual Total / Expected			
	Low	Mod	Total	Low	Mod	Total	Low/Mod
# of Households	0	0	0	7/14	0/1	24/15	29.17
# Owner Households	0	0	0	7/14	0/1	24/15	29.17

Activity Locations

No Activity Locations found.

Other Funding Sources Budgeted - Detail No Other Match Funding Sources Found

Other Funding Sources

No Other Funding Sources Found Total Other Funding Sources



47PARA2101-Evacuation Streets-St. James St. James-Evacuation Streets-47PARA2101

Activitiy Category:	Activity Status:
Administration	Completed
Project Number:	Project Title:
3081	Allocation to Parishes
Projected Start Date:	Projected End Date:
11/30/2013	01/29/2019
Benefit Type: N/A	Completed Activity Actual End Date:
National Objective:	Responsible Organization:
N/A	St. James Parish

Overall	Apr 1 thru Jun 30, 2020	To Date
Total Projected Budget from All Sources	N/A	\$215,598.88
Total Budget	\$0.00	\$215,598.88
Total Obligated	\$0.00	\$215,598.88
Total Funds Drawdown	\$0.00	\$215,598.88
Program Funds Drawdown	\$0.00	\$215,598.88
Program Income Drawdown	\$0.00	\$0.00
Program Income Received	\$0.00	\$0.00
Total Funds Expended	\$0.00	\$215,598.88
St. James Parish	\$0.00	\$215,598.88
Most Impacted and Distressed Expended	\$0.00	\$0.00
Match Contributed	\$0.00	\$0.00

Activity Description:

The Parish is applying for disaster recovery funds to provide connecting streets that will improve the vehicle circulation during evacuations; accordingly, providing residents an alternate route to pass if the street becomes blocked by trees and debris. The urgent need for a solution to this existing condition became ever more apparent during Hurricanes Gustav and Ike. While this matter has always been a concern for area residents, the Parish is unable to finance the activity on its own and there are no other funds available.

The identified streets are Barras Farm Road, Franklin Farm Road, Kilmer Farm Road, Luther King Farm Road and Zenon Farm Road. All five streets in the project are of similar construction. All streets will be 22' wide with 4' wide aggregate shoulders and open ditch drainage. The roadway section will consists of a 95% compacted subgrade with 6" thick compacted aggregate base course, 2" thick asphaltic concrete binder course and 1 ½" thick asphaltic concrete wearing course. The roadside ditches will be graded to drain and have a 2 horizontal to 1 vertical side slopes. Bituminous coated corrugated steel culverts will be installed at all cross ditches as required. Temporary signs and barricades will be provided and installed by the contractor during the entire duration of construction. The total length of all streets within the project is approximately 6,590 linear feet.

Location Description:

5800 LA Hwy 44, Convent, LA 70723



Activity Progress Narrative:

No APA necessary, there were no expenditures in this quarter.

Accomplishments Performance Measures

No Accomplishments Performance Measures

Beneficiaries Performance Measures No Beneficiaries Performance Measures found.

Activity Locations No Activity Locations found.

Other Funding Sources Budgeted - Detail No Other Match Funding Sources Found

Other Funding Sources

No Other Funding Sources Found Total Other Funding Sources



Grantee Activity Number: Activity Title:

47PARA2301-Waterline-St. James St. James-Waterline-47PARA2301

Activitiy Category:

Rehabilitation/reconstruction of public facilities

Project Number:

3081

Projected Start Date: 05/31/2011

Benefit Type: Area Benefit (Census)

National Objective: Urgent Need

Activity Status: Under Way Project Title: Allocation to Parishes Projected End Date: 09/29/2020 Completed Activity Actual End Date:

Responsible Organization:

St. James Parish

Overall	Apr 1 thru Jun 30, 2020	To Date
Total Projected Budget from All Sources	N/A	\$3,640,565.29
Total Budget	\$0.00	\$3,640,565.29
Total Obligated	\$0.00	\$3,640,565.29
Total Funds Drawdown	\$0.00	\$3,640,565.29
Program Funds Drawdown	\$0.00	\$3,640,565.29
Program Income Drawdown	\$0.00	\$0.00
Program Income Received	\$0.00	\$0.00
Total Funds Expended	\$0.00	\$3,640,565.29
St. James Parish	\$0.00	\$3,640,565.29
Most Impacted and Distressed Expended	\$0.00	\$0.00
Match Contributed	\$0.00	\$0.00

Activity Description:

The purpose of this project is to install a waterline under the Mississippi River connection.

Location Description:

St. James Parish

Activity Progress Narrative:

No APA necessary, there were no expenditures in this quarter.

	This Report Period	Cumulative Actual Total / Expected
	Total	Total
# of public facilities	0	0/1



	Beneficiaries - Area Benefit Census			
	Low	Mod	Total	Low/Mod
# of Persons	2344	1336	8423	43.69
LMI%:				43.69

Activity Locations

No Activity Locations found.

Other Funding Sources Budgeted - Detail

No Other Match Funding Sources Found

Other Funding Sources

No Other Funding Sources Found Total Other Funding Sources



Grantee Activity Number: Activity Title:

47PARA2302-Lutcher Sewerage-St. James	
St. James-Lutcher Sewerage-47PARA2302	

Activitiy Category:

Rehabilitation/reconstruction of public facilities

Project Number:

3081

Projected Start Date: 05/31/2011

Benefit Type: Area Benefit (Census)

National Objective: Urgent Need

Activity Status: Under Way Project Title: Allocation to Parishes Projected End Date: 09/29/2020 Completed Activity Actual End Date:

Responsible Organization:

St. James Parish

Overall Total Projected Budget from All Sources	Apr 1 thru Jun 30, 2020 N/A	To Date \$403,456.93
Total Budget	\$0.00	\$403,456.93
Total Obligated	\$0.00	\$403,456.93
Total Funds Drawdown	\$0.00	\$403,456.93
Program Funds Drawdown	\$0.00	\$403,456.93
Program Income Drawdown	\$0.00	\$0.00
Program Income Received	\$0.00	\$0.00
Total Funds Expended	\$0.00	\$403,456.93
St. James Parish	\$0.00	\$403,456.93
Most Impacted and Distressed Expended	\$0.00	\$0.00
Match Contributed	\$0.00	\$0.00

Activity Description:

The purpose of this project is to make improvements to Lutcher Sewerage Pond.

Location Description:

Lutcher, La. - St. James

Activity Progress Narrative:

No APA necessary, there were no expenditures in this quarter.

	This Report Period	Cumulative Actual Total / Expected
	Total	Total
# of public facilities	0	0/1



	Beneficiarie	Beneficiaries - Area Benefit Census		
	Low	Mod	Total Low/Mo	od
# of Persons	1130	587	3675 46.	72
LMI%:			46.	72

Activity Locations

No Activity Locations found.

Other Funding Sources Budgeted - Detail

No Other Match Funding Sources Found

Other Funding Sources

No Other Funding Sources Found Total Other Funding Sources



Grantee Activity Number:

Activity Title:

Activitiy Category:

Rehabilitation/reconstruction of a public improvement

Project Number: 3081

Projected Start Date: 06/01/2011

Benefit Type: Area Benefit (Census)

National Objective: Low/Mod

47PARA2303-Waterline/Hydrant Replacement-St. James St. James-Waterline/Hydrant Replacement-47PARA2303

Activity Status: Completed Project Title: Allocation to Parishes Projected End Date: 04/18/2018 Completed Activity Actual End Date:

Responsible Organization:

St. James Parish

Overall	Apr 1 thru Jun 30, 2020	To Date
Total Projected Budget from All Sources	N/A	\$683,153.45
Total Budget	\$0.00	\$683,153.45
Total Obligated	\$0.00	\$683,153.45
Total Funds Drawdown	\$0.00	\$683,153.45
Program Funds Drawdown	\$0.00	\$683,153.45
Program Income Drawdown	\$0.00	\$0.00
Program Income Received	\$0.00	\$0.00
Total Funds Expended	\$0.00	\$683,153.45
St. James Parish	\$0.00	\$683,153.45
Most Impacted and Distressed Expended	\$0.00	\$0.00
Match Contributed	\$0.00	\$0.00

Activity Description:

The purpose of this project is to replace waterlines and hydrants in St. James Parish.

Location Description:

St. James Parish

Activity Progress Narrative:

No APA necessary, there were no expenditures in this quarter.

	This Report Period	Cumulative Actual Total / Expected
	Total	Total
# of Linear feet of Public	0	1/1



	Benefici	Beneficiaries - Area Benefit Census		
	Low	Mod	Total	Low/Mod
# of Persons	6047	3205	20952	44.16
LMI%:				44.16

Activity Locations

No Activity Locations found.

Other Funding Sources Budgeted - Detail

No Other Match Funding Sources Found

Other Funding Sources

No Other Funding Sources Found Total Other Funding Sources



Grantee Activity Number: Activity Title:

47PARA3201-Lutcher Town Hall-St. James
St. James-Lutcher Town Hall-47PARA3201

Activitiy Category:

Rehabilitation/reconstruction of public facilities

Project Number:

3081

Projected Start Date: 07/15/2011

Benefit Type: Area Benefit (Census)

National Objective: Low/Mod

Activity Status: Under Way Project Title: Allocation to Parishes Projected End Date: 09/29/2020 Completed Activity Actual End Date:

Responsible Organization:

St. James Parish

Overall	Apr 1 thru Jun 30, 2020	To Date
Total Projected Budget from All Sources	N/A	\$350,531.60
Total Budget	\$0.00	\$350,531.60
Total Obligated	\$0.00	\$350,531.60
Total Funds Drawdown	\$0.00	\$350,531.60
Program Funds Drawdown	\$0.00	\$350,531.60
Program Income Drawdown	\$0.00	\$0.00
Program Income Received	\$0.00	\$0.00
Total Funds Expended	\$0.00	\$350,531.60
St. James Parish	\$0.00	\$350,531.60
Most Impacted and Distressed Expended	\$0.00	\$0.00
Match Contributed	\$0.00	\$0.00

Activity Description:

The purpose of the project is to make improvements to Lutcher Town Hall.

Location Description:

Lutcher, La. - St. James

Activity Progress Narrative:

No APA necessary, there were no expenditures in this quarter.

	This Report Period	Cumulative Actual Total / Expected
	Total	Total
# of public facilities	0	0/1



	Beneficiaries - Area Benefit Census			
	Low	Mod	Total	Low/Mod
# of Persons	629	246	1095	79.91
LMI%:				56.98

Activity Locations

No Activity Locations found.

Other Funding Sources Budgeted - Detail

No Other Match Funding Sources Found

Other Funding Sources

No Other Funding Sources Found Total Other Funding Sources



Activity Title:

47PARA3202-Convent Comm, Ctr-St. James

St. James-Convent Comm. Ctr-47PARA3202

Activitiy Category:	Activity Status:
Rehabilitation/reconstruction of public facilities	Under Way
Project Number:	Project Title:
3081	Allocation to Parishes
Projected Start Date:	Projected End Date:
08/08/2011	09/29/2020
Benefit Type: Area Benefit (Census)	Completed Activity Actual End Date:
National Objective:	Responsible Organization:
Low/Mod	St. James Parish

Overall	Apr 1 thru Jun 30, 2020	To Date
Total Projected Budget from All Sources	N/A	\$2,381,372.10
Total Budget	\$0.00	\$2,381,372.10
Total Obligated	\$0.00	\$2,381,372.10
Total Funds Drawdown	\$0.00	\$2,381,372.10
Program Funds Drawdown	\$0.00	\$2,381,372.10
Program Income Drawdown	\$0.00	\$0.00
Program Income Received	\$0.00	\$0.00
Total Funds Expended	\$0.00	\$2,381,372.10
St. James Parish	\$0.00	\$2,381,372.10
Most Impacted and Distressed Expended	\$0.00	\$0.00
Match Contributed	\$0.00	\$0.00

Activity Description:

The purpose of this project is to construct a community center in Convent, La.

Location Description:

Convent, La. - St. James

Activity Progress Narrative:

No APA necessary, there were no expenditures in this quarter.

	This Report Period	Cumulative Actual Total / Expected
	Total	Total
# of public facilities	0	0/1



	Beneficiaries - Area Benefit Census			
	Low	Mod	Total	Low/Mod
# of Persons	918	420	2639	50.70
LMI%:				50.7

Activity Locations

No Activity Locations found.

Other Funding Sources Budgeted - Detail

No Other Match Funding Sources Found

Other Funding Sources

No Other Funding Sources Found Total Other Funding Sources



47PARA3402-Gramercy Drainage-St. James

Activity Title:

St. James-Gramercy Drainage-47PARA3402

Activitiy Category:	Activity Status:
Rehabilitation/reconstruction of public facilities	Under Way
Project Number:	Project Title:
3081	Allocation to Parishes
Projected Start Date:	Projected End Date:
05/31/2011	09/29/2020
Benefit Type: Area Benefit (Census)	Completed Activity Actual End Date:
National Objective:	Responsible Organization:
Urgent Need	St. James Parish

Overall	Apr 1 thru Jun 30, 2020	To Date
Total Projected Budget from All Sources	N/A	\$837,794.59
Total Budget	\$0.00	\$837,794.59
Total Obligated	\$0.00	\$837,794.59
Total Funds Drawdown	\$0.00	\$837,794.59
Program Funds Drawdown	\$0.00	\$837,794.59
Program Income Drawdown	\$0.00	\$0.00
Program Income Received	\$0.00	\$0.00
Total Funds Expended	\$0.00	\$837,794.59
St. James Parish	\$0.00	\$837,794.59
Most Impacted and Distressed Expended	\$0.00	\$0.00
Match Contributed	\$0.00	\$0.00

Activity Description:

Officials from Gramercy identified three phases of work in order to prevent flooding of homes within the town. Phase One will consist of opening, diverting, and improving segments of each canal as needed to improve the overall drainage capabilities of these canals. Phase Two would require installing the proper sized culverts on David Canal to eliminate restrictions of flows at the existing undersized culverts. Phase Three will involve the installation of flood gates at the outfall of one or more of these canals to prevent back flooding.

Location Description:

Gramercy, La. - St. James

Activity Progress Narrative:

No APA necessary, there were no expenditures in this quarter.

Accomplishments Performance Measures

This Report Period Total

Cumulative Actual Total / Expected Total





	Beneficiaries - Area Benefit Census			
	Low	Mod	Total	Low/Mod
# of Persons	873	523	3068	45.50
LMI%:				45.5

Activity Locations

No Activity Locations found.

Other Funding Sources Budgeted - Detail

No Other Match Funding Sources Found

Other Funding Sources No Other Funding Sources Found Total Other Funding Sources





Activity Title:

48PARA3202-Parish Generators (LMI) -St. John

St. John - Parish Generators (LMI) - 48PARA3202

Activitiy Category:	Activity Status:
Rehabilitation/reconstruction of public facilities	Completed
Project Number:	Project Title:
3081	Allocation to Parishes
Projected Start Date:	Projected End Date:
12/01/2012	10/01/2018
Benefit Type: Area Benefit (Census)	Completed Activity Actual End Date:
National Objective:	Responsible Organization:
Low/Mod	St. John the Baptist Parish

Overall	Apr 1 thru Jun 30, 2020	To Date
Total Projected Budget from All Sources	N/A	\$605,412.33
Total Budget	\$0.00	\$605,412.33
Total Obligated	\$0.00	\$605,412.33
Total Funds Drawdown	\$0.00	\$605,412.33
Program Funds Drawdown	\$0.00	\$605,412.33
Program Income Drawdown	\$0.00	\$0.00
Program Income Received	\$0.00	\$0.00
Total Funds Expended	\$0.00	\$597,388.33
St. John the Baptist Parish	\$0.00	\$597,388.33
Most Impacted and Distressed Expended	\$0.00	\$0.00
Match Contributed	\$0.00	\$0.00

Activity Description:

Eleven permanent generators will be installed throughout the Parish.

Location Description:

St. John the Baptist , LA 70068 2000 Census

Activity Progress Narrative:

No APA necessary, there were no expenditures in this quarter.

	This Report Period	Cumulative Actual Total / Expected
	Total	Total
# of public facilities	0	0/9



	Beneficia	Beneficiaries - Area Benefit Census		
	Low	Mod	Total	Low/Mod
# of Persons	3914	2382	11622	54.17
LMI%:				54.17

Activity Locations

No Activity Locations found.

Other Funding Sources Budgeted - Detail

No Other Match Funding Sources Found

Other Funding Sources

No Other Funding Sources Found Total Other Funding Sources



48PARA3203-Parish Generators (UN)-St. John

Activity Title:

St. John - Parish Generators (UN) - 48PARA3203

Activitiy Category:	Activity Status:
Rehabilitation/reconstruction of public facilities	Completed
Project Number:	Project Title:
3081	Allocation to Parishes
Projected Start Date:	Projected End Date:
12/01/2012	10/01/2018
Benefit Type: Area Benefit (Census)	Completed Activity Actual End Date:
National Objective:	Responsible Organization:
Urgent Need	St. John the Baptist Parish

Overall	Apr 1 thru Jun 30, 2020	To Date
Total Projected Budget from All Sources	N/A	\$991,164.94
Total Budget	\$0.00	\$991,164.94
Total Obligated	\$0.00	\$991,164.94
Total Funds Drawdown	\$0.00	\$991,164.94
Program Funds Drawdown	\$0.00	\$991,164.94
Program Income Drawdown	\$0.00	\$0.00
Program Income Received	\$0.00	\$0.00
Total Funds Expended	\$0.00	\$991,164.94
St. John the Baptist Parish	\$0.00	\$991,164.94
Most Impacted and Distressed Expended	\$0.00	\$0.00
Match Contributed	\$0.00	\$0.00

Activity Description:

Eleven permanent generators will be installed throughout the Parish.

Location Description:

St. John the Baptist , LA 70068

Activity Progress Narrative:

No APA necessary, there were no expenditures in this quarter.

Accomplishments Performance Measures



	Benefic	Beneficiaries - Area Benefit Census		
	Low	Mod	Total	Low/Mod
# of Persons	0	0	0	0
L MI0/.				
LMI%:				

Activity Locations

No Activity Locations found.

Other Funding Sources Budgeted - Detail

No Other Match Funding Sources Found

Other Funding Sources

No Other Funding Sources Found Total Other Funding Sources



48PARA3301-Foxwood Levee-St. John the Baptist

Activity Title:

St. John the Baptist-Foxwood Levee-48PARA3301

Activitiy Category:	Activity Status:
Dike/dam/stream-river bank repairs	Completed
Project Number:	Project Title:
3081	Allocation to Parishes
Projected Start Date:	Projected End Date:
06/01/2011	11/28/2017
Benefit Type: Area Benefit (Census)	Completed Activity Actual End Date:
National Objective:	Responsible Organization:
Urgent Need	St. John the Baptist Parish

Overall	Apr 1 thru Jun 30, 2020	To Date
Total Projected Budget from All Sources	N/A	\$2,149,479.92
Total Budget	\$0.00	\$2,149,479.92
Total Obligated	\$0.00	\$2,149,479.92
Total Funds Drawdown	\$0.00	\$2,149,479.92
Program Funds Drawdown	\$0.00	\$2,149,479.92
Program Income Drawdown	\$0.00	\$0.00
Program Income Received	\$0.00	\$0.00
Total Funds Expended	\$0.00	\$2,149,479.92
St. John the Baptist Parish	\$0.00	\$2,149,479.92
Most Impacted and Distressed Expended	\$0.00	\$0.00
Match Contributed	\$0.00	\$0.00

Activity Description:

The purpose of this project is to construct a levee along the north side of Foxwood Subdivision from the Laplace Plantation Canal to the existing Laplace Park levee, and raise the entrance road leading into the subdivision.

Location Description:

Laplace, La. - St. John the Baptist

Activity Progress Narrative:

No APA necessary, there were no expenditures in this quarter.

	This Report Period	Cumulative Actual Total / Expected
	Total	Total
# of public facilities	0	0/1
# of Linear feet of Public	0	0/5274



	Beneficiaries - Area Benefit Census			
	Low	/ Mod	Total	Low/Mod
# of Persons	461	l 177	1557	40.98
LMI%:				55.16

Activity Locations

No Activity Locations found.

Other Funding Sources Budgeted - Detail

No Other Match Funding Sources Found

Other Funding Sources

No Other Funding Sources Found Total Other Funding Sources



Activity Title:

48PARA3401-Canal Clearing-St. John The Baptist

St. John The Baptist-Canal Clearing-48PARA3401

Activitiy Category:	Activity Status:
Rehabilitation/reconstruction of public facilities	Completed
Project Number:	Project Title:
3081	Allocation to Parishes
Projected Start Date:	Projected End Date:
03/01/2012	01/12/2017
Benefit Type: Area Benefit (Census)	Completed Activity Actual End Date:
National Objective:	Responsible Organization:
Urgent Need	St. John the Baptist Parish

Overall	Apr 1 thru Jun 30, 2020	To Date
Total Projected Budget from All Sources	N/A	\$946,324.06
Total Budget	\$0.00	\$946,324.06
Total Obligated	\$0.00	\$946,324.06
Total Funds Drawdown	\$0.00	\$946,324.06
Program Funds Drawdown	\$0.00	\$946,324.06
Program Income Drawdown	\$0.00	\$0.00
Program Income Received	\$0.00	\$0.00
Total Funds Expended	\$0.00	\$946,324.06
St. John the Baptist Parish	\$0.00	\$946,324.06
Most Impacted and Distressed Expended	\$0.00	\$0.00
Match Contributed	\$0.00	\$0.00

Activity Description:

The purpose of this project is forreshaping the canal banks, bank stabilization where required, removal of accumulated silt and enlarging culverts as necessary.

Location Description:

St. John the Baptist, LA 70068

Activity Progress Narrative:

No APA necessary, there were no expenditures in this quarter.

	This Report Period Cumulative Actual Total	
	Total	Total
# of public facilities	0	0/1



	Beneficiaries - Area Benefit Census		
	Low Mod	Total	Low/Mod
# of Persons	7616 2862 2	0945	50.03
LMI%:			46.21

Activity Locations

No Activity Locations found.

Other Funding Sources Budgeted - Detail

No Other Match Funding Sources Found

Other Funding Sources

No Other Funding Sources Found Total Other Funding Sources



Grantee Activity Number:

Activity Title:

Activitiy Category:

Rehabilitation/reconstruction of public facilities **Project Number:**

3081

Projected Start Date: 12/01/2012

Benefit Type: Area Benefit (Census)

National Objective: Urgent Need

48PARA3602-LaPlace Boat Facil-St. John the Baptist St. John the Baptist-LaPlace Boat Facil-48PARA3602

Activity Status: Completed Project Title: Allocation to Parishes Projected End Date: 10/25/2017 Completed Activity Actual End Date:

Responsible Organization:

St. John the Baptist Parish

Overall	Apr 1 thru Jun 30, 2020	To Date
Total Projected Budget from All Sources	N/A	\$363,928.54
Total Budget	\$0.00	\$363,928.54
Total Obligated	\$0.00	\$363,928.54
Total Funds Drawdown	\$0.00	\$363,928.54
Program Funds Drawdown	\$0.00	\$363,928.54
Program Income Drawdown	\$0.00	\$0.00
Program Income Received	\$0.00	\$0.00
Total Funds Expended	\$0.00	\$363,928.54
St. John the Baptist Parish	\$0.00	\$363,928.54
Most Impacted and Distressed Expended	\$0.00	\$0.00
Match Contributed	\$0.00	\$0.00

Activity Description:

The Parish is proposing to replace the existing pier with a longer walking pier that extends over the current rock jetty. No structure presently exists over the jetty; therefore work would consist of installing support pilings, railings and deck boards over the entire length of the rock jetty. The existing channel must be cleared to remove any silt and the final task is to install appropriate channel marking lights for safer boat launch area ingress and egress.

Location Description:

LaPlace, Cambridge Community and Edgard (West Bank) - St. John the Baptist

Activity Progress Narrative:

No APA necessary, there were no expenditures in this quarter.



Accomplishments Performance Measures		
	This Report Period	Cumulative Actual Total / Expected
	Total	Total
# of public facilities	0	0/1

	Beneficiaries - Area Benefit Census	
	Low Mod Total	Low/Mod
# of Persons	16517 6638 45924	50.42
LMI%:		50.77

Activity Locations

No Activity Locations found.

Other Funding Sources Budgeted - Detail

No Other Match Funding Sources Found

Other Funding Sources

No Other Funding Sources Found Total Other Funding Sources



Grantee Activity Number:

Activity Title:

Activitiy Category:

Rehabilitation/reconstruction of public facilities

Project Number: 3081

Projected Start Date: 09/30/2013

Benefit Type: Area Benefit (Census)

National Objective:

Low/Mod

49PARA3203-Opel Muni Plaza Adm Bldg Gen-St. Landry St. Landry-Opel Muni Plaza Adm Bldg Gen-49PARA3203

Activity Status: Completed Project Title: Allocation to Parishes Projected End Date: 12/31/2019 Completed Activity Actual End Date:

Responsible Organization:

St. Landry Parish

Overall	Apr 1 thru Jun 30, 2020	To Date
Total Projected Budget from All Sources	N/A	\$177,439.46
Total Budget	\$0.00	\$177,439.46
Total Obligated	\$0.00	\$177,439.46
Total Funds Drawdown	\$0.00	\$177,439.46
Program Funds Drawdown	\$0.00	\$177,439.46
Program Income Drawdown	\$0.00	\$0.00
Program Income Received	\$0.00	\$0.00
Total Funds Expended	\$0.00	\$177,439.46
St. Landry Parish	\$0.00	\$177,439.46
Most Impacted and Distressed Expended	\$0.00	\$0.00
Match Contributed	\$0.00	\$0.00

Activity Description:

During Hurricanes Gustav and Ike Disasters, the operations and capabilities of the Mayor, City Clerk, City Administrative Staff, Police, Fire and Utility Departments were severely hampered due to the lack of adequate alternate power as a result of extended electrical power outages experienced in Opelousas. The City's major operations are housed in the Municipal Plaza Building to provide coordination of emergency services and other disaster related assistance to the local community. These efforts include assisting citizens, distribution of bottled water and supplies and other governmental activities to those in need. Without an adequate source of power at the City's Municipal Plaza Building during periods of power outages, the City will be unable to provide these services in an efficient manner.

To mitigate the problems experienced with the power outages in Opelousas, the installation of a standby generator capable of providing power to the Municipal Plaza Building is proposed. The generator will be sized (one 250 KW diesel generator) to be capable of providing the necessary power to operate the Municipal Plaza and the generator will be installed at the rear of the Municipal Plaza Building on the west side, adjacent to the existing electrical services. The necessary wiring from the generator to the existing services will be installed below ground in the conduit in accordance with current codes and regulations. There are two electrical service entrances to the building (from the power company) and thus two (2) automatic transfer switches will also be provided (which is more economical than redoing the services to the building) which will



automatically start the generator and provide backup power to the building in the case of the loss of power from the utility company.

Location Description:

105 N. Main Street Opelousas, LA 70570

Activity Progress Narrative:

No APA necessary, there were no expenditures in this quarter.

Accomplishments Performance Measures

No Accomplishments Performance Measures

Beneficiaries Performance Measures

	Benefi	ciaries - Area Be	nefit Census	
	Low	Mod	Total	Low/Mod
# of Persons	4295	2889	15552	46.19
LMI%:				46.19

Activity Locations

No Activity Locations found.

Other Funding Sources Budgeted - Detail

No Other Match Funding Sources Found

Other Funding Sources No Other Funding Sources Found Total Other Funding Sources



Activity Title:

St. Landry-Hazard Mitigation Match-49PARA3204

Activitiy Category:	Activity Status:
Rehabilitation/reconstruction of public facilities	Completed
Project Number:	Project Title:
3081	Allocation to Parishes
Projected Start Date:	Projected End Date:
12/01/2013	06/26/2017
Benefit Type: Area Benefit (Census)	Completed Activity Actual End Date:
National Objective:	Responsible Organization:
Low/Mod	St. Landry Parish

Overall	Apr 1 thru Jun 30, 2020	To Date
Total Projected Budget from All Sources	N/A	\$397,615.90
Total Budget	\$0.00	\$397,615.90
Total Obligated	\$0.00	\$397,615.90
Total Funds Drawdown	\$0.00	\$397,615.90
Program Funds Drawdown	\$0.00	\$397,615.90
Program Income Drawdown	\$0.00	\$0.00
Program Income Received	\$0.00	\$0.00
Total Funds Expended	\$0.00	\$397,615.90
St. Landry Parish	\$0.00	\$397,615.90
Most Impacted and Distressed Expended	\$0.00	\$0.00
Match Contributed	\$0.00	\$0.00

Activity Description:

Flooding and high wind related problems(i.e. power outages, downed trees, damaged roofs, broken windows, etc.) existed throughout the Parish. These problems identified numerous failures and the St. Landry Parish Government has been awarded \$1,037,566.00 of federal financial assistance under the FEMA Hazard Mitigation Grant Program (HMGP) to retrofit twenty-six (26) critical facilities in the Parish. The HMGP Program requires a local financial match of twenty-five percent and St. Landry Parish Government desires to utilize CDBG funds under this PIRP Program for this match.

Location Description:

118 S. Court Street Opelousas, LA 70570

Activity Progress Narrative:

No APA necessary, there were no expenditures in this quarter.



Accomplishments Performance Measures

	This Report Period	Cumulative Actual Total / Expected
	Total	Total
# of public facilities	0	0/26

Beneficiaries Performance Measures

	Benefici	iaries - Area Bene	efit Census	
	Low	Mod	Total	Low/Mod
# of Persons	32429	14702	86175	54.69
LMI%:				52.12

Activity Locations

No Activity Locations found.

Other Funding Sources Budgeted - Detail

No Other Match Funding Sources Found

Other Funding Sources No Other Funding Sources Found Total Other Funding Sources Amount

0/26



Activity Title:

St. Landry-Opelousas Bldg Improv-49PARA3206

Activitiy Category:	Activity Status:
Rehabilitation/reconstruction of public facilities	Completed
Project Number:	Project Title:
3081	Allocation to Parishes
Projected Start Date:	Projected End Date:
09/30/2013	10/02/2015
Benefit Type: N/A	Completed Activity Actual End Date:
National Objective:	Responsible Organization:
Low/Mod	St. Landry Parish

Overall	Apr 1 thru Jun 30, 2020	To Date
Total Projected Budget from All Sources	N/A	\$282,662.92
Total Budget	\$0.00	\$282,662.92
Total Obligated	\$0.00	\$282,662.92
Total Funds Drawdown	\$0.00	\$282,662.92
Program Funds Drawdown	\$0.00	\$282,662.92
Program Income Drawdown	\$0.00	\$0.00
Program Income Received	\$0.00	\$0.00
Total Funds Expended	\$0.00	\$282,662.92
City of Zachary	\$0.00	\$0.00
St. Landry Parish	\$0.00	\$282,662.92
Most Impacted and Distressed Expended	\$0.00	\$0.00
Match Contributed	\$0.00	\$0.00

Activity Description:

Roof Area A: 1¹/₂" polyisocyanurate tapered perlite cover board and metal work, 2-ply modified system Roof Areas B. E and Canopy: 1 layer red rosin paper, 1 base ply, 2 ply modified and metal work. Roof frame and decking for Roof Areas E will be replaced. Roof Areas C and D: 2 ply modified

Location Description:

105 N. Main Street Opelousas, LA 70570

Activity Progress Narrative:

No APA necessary, there were no expenditures in this quarter.



Accomplishments Performance Measures

No Accomplishments Performance Measures

Beneficiaries Performance Measures No Beneficiaries Performance Measures found.

Activity Locations

No Activity Locations found.

Other Funding Sources Budgeted - Detail No Other Match Funding Sources Found

Other Funding Sources No Other Funding Sources Found Total Other Funding Sources



Grantee Activity Number: Activity Title:

49PARA3401-Parish Drainage-St. Landry
St. Landry-Parish Drainage-49PARA3401

Activitiy Category:

Rehabilitation/reconstruction of public facilities

Project Number:

3081

Projected Start Date: 07/31/2013

Benefit Type: Area Benefit (Census)

National Objective: Low/Mod

Activity Status: Completed Project Title: Allocation to Parishes Projected End Date: 09/17/2018 Completed Activity Actual End Date:

Responsible Organization:

St. Landry Parish

Overall	Apr 1 thru Jun 30, 2020	To Date
Total Projected Budget from All Sources	N/A	\$4,715,499.99
Total Budget	\$0.00	\$4,715,499.99
Total Obligated	\$0.00	\$4,715,499.99
Total Funds Drawdown	\$0.00	\$4,715,499.99
Program Funds Drawdown	\$0.00	\$4,715,499.99
Program Income Drawdown	\$0.00	\$0.00
Program Income Received	\$0.00	\$0.00
Total Funds Expended	\$0.00	\$4,715,499.99
St. Landry Parish	\$0.00	\$4,715,499.99
Most Impacted and Distressed Expended	\$0.00	\$0.00
Match Contributed	\$0.00	\$0.00

Activity Description:

This project consist of various types of work to address the failure of the drainage systems throughout portions of the unincorporated areas and in several incorporated areas of St. Landry Parish.

Location Description:

Various Locations St. Landry Parish,LA

Activity Progress Narrative:

No APA necessary, there were no expenditures in this quarter.

	This Report Period	Cumulative Actual Total / Expected
	Total	Total
# of public facilities	0	0/1



	Benefic	Beneficiaries - Area Benefit Census		
	Low	Mod	Total	Low/Mod
# of Persons	0	0	86175	0.00
LMI%:				46.73

Activity Locations

No Activity Locations found.

Other Funding Sources Budgeted - Detail

No Other Match Funding Sources Found

Other Funding Sources

No Other Funding Sources Found Total Other Funding Sources



Activity Title:

St. Landry-C/Eunice Drainage Improv-49PARA3402

Activitiy Category:	Activity Status:
Rehabilitation/reconstruction of public facilities	Completed
Project Number:	Project Title:
3081	Allocation to Parishes
Projected Start Date:	Projected End Date:
12/31/2012	06/30/2016
Benefit Type: Area Benefit (Census)	Completed Activity Actual End Date:
National Objective:	Responsible Organization:
Low/Mod	St. Landry Parish

Overall	Apr 1 thru Jun 30, 2020	To Date
Total Projected Budget from All Sources	N/A	\$650,000.00
Total Budget	\$0.00	\$650,000.00
Total Obligated	\$0.00	\$650,000.00
Total Funds Drawdown	\$0.00	\$650,000.00
Program Funds Drawdown	\$0.00	\$650,000.00
Program Income Drawdown	\$0.00	\$0.00
Program Income Received	\$0.00	\$0.00
Total Funds Expended	\$0.00	\$650,000.00
St. Landry Parish	\$0.00	\$650,000.00
Most Impacted and Distressed Expended	\$0.00	\$0.00
Match Contributed	\$0.00	\$0.00

Activity Description:

This project will improve drainage in two aspects for the City. The first improvement shall consist of replacing a structural arch steel culvert drainage structure onRichard's Gully crossing Vine Street. The second improvement shall consist of replacement of a portion of a timber bulkhead along the west bank of 9 Bayou Mallet drainage lateral along East Street just north of Maple Ave. (LA Hwy 13).

Location Description:

Vine Street & East Street Eunice, LA 70535 - St. Landry

Activity Progress Narrative:

No APA necessary, there were no expenditures in this quarter.

	This Report Period	Cumulative Actual Total / Expected
	Total	Total
# of public facilities	0	0/2



	Benefic	Beneficiaries - Area Benefit Census		
	Low	Mod	Total	Low/Mod
# of Persons	0	0	10837	0.00
LMI%:				57.55

Activity Locations

No Activity Locations found.

Other Funding Sources Budgeted - Detail

No Other Match Funding Sources Found

Other Funding Sources

No Other Funding Sources Found Total Other Funding Sources



50PAAD1001 - St. Martin Parish Admin Alloc to St. Martin Parish (PAAD)

Activitiy Category:	Activity Status:
Administration	Under Way
Project Number:	Project Title:
3081	Allocation to Parishes
Projected Start Date:	Projected End Date:
01/01/2010	12/31/2020
Benefit Type: N/A	Completed Activity Actual End Date:
National Objective:	Responsible Organization:
N/A	St. Martin Parish

Overall	Apr 1 thru Jun 30, 2020	To Date
Total Projected Budget from All Sources	N/A	\$26,648.00
Total Budget	\$0.00	\$26,648.00
Total Obligated	\$0.00	\$26,648.00
Total Funds Drawdown	\$0.00	\$15,434.75
Program Funds Drawdown	\$0.00	\$15,434.75
Program Income Drawdown	\$0.00	\$0.00
Program Income Received	\$0.00	\$0.00
Total Funds Expended	\$0.00	\$15,434.75
St. Martin Parish	\$0.00	\$15,434.75
Most Impacted and Distressed Expended	\$0.00	\$0.00
Match Contributed	\$0.00	\$0.00

Activity Description:

These funds will be used to pay reasonable administration costs from the parishes related to the execution of disaster recovery community development activities. Program administration costs will include staff and related costs required for overall program management, coordination, monitoring, reporting and evaluation.

Location Description:

St. Martin Parish

Activity Progress Narrative:

No APA necessary, there were no expenditures in this quarter.

Accomplishments Performance Measures



No Beneficiaries Performance Measures found.

Activity Locations

No Activity Locations found.

Other Funding Sources Budgeted - Detail

No Other Match Funding Sources Found

Other Funding Sources No Other Funding Sources Found Total Other Funding Sources



Grantee Activity Number: Activity Title:

50F	PARA3401-Ba	ayou	Estates	-St. M	lartin
St.	Martin-Bayo	u Est	ates-50	PARA	3401

Activitiy Category:

Rehabilitation/reconstruction of public facilities

Project Number:

3081

Projected Start Date: 01/31/2012

Benefit Type: Area Benefit (Census)

National Objective:

Urgent Need

Activity Status: Under Way **Project Title:** Allocation to Parishes **Projected End Date:** 12/31/2021 **Completed Activity Actual End Date:**

Responsible Organization:

St. Martin Parish

Overall	Apr 1 thru Jun 30, 2020	To Date
Total Projected Budget from All Sources	N/A	\$3,900,439.22
Total Budget	\$0.00	\$3,900,439.22
Total Obligated	\$0.00	\$3,900,439.22
Total Funds Drawdown	\$0.00	\$187,850.00
Program Funds Drawdown	\$0.00	\$187,850.00
Program Income Drawdown	\$0.00	\$0.00
Program Income Received	\$0.00	\$0.00
Total Funds Expended	\$0.00	\$187,850.00
St. Martin Parish	\$0.00	\$187,850.00
Most Impacted and Distressed Expended	\$0.00	\$0.00
Match Contributed	\$0.00	\$0.00

Activity Description:

The purpose of this project is to: 1. Installing PVC sheet piles with the top elevation at +6.0 NAVD along the outer bank of the drainage canals,

2. Installing one new roller and/or hinged type floodgate,

3. Installing one new drainage pump station with two pumps and a generator,

4. Repairing the existing canal banks in some areas,

5. Repairing the existing drainage pump station,

6. Removing the existing drain pipes from the outer canals and installing new pipes to allow the storm water to be directed toward the drainage pump station,

7. Installing a berm on the western edge of the subdivision to prevent storm water from entering the western edge of the subdivision.

Location Description:

Stephensville, La. - St. Martin

Activity Progress Narrative:

No APA necessary, there were no expenditures in this quarter.





Accomplishments Performance Measures				
	This Report Period	Cumulative Actual Total / Expected		
	Total	Total		
# of public facilities	0	0/1		

	Benefic	Beneficiaries - Area Benefit Census		
	Low	Mod	Total	Low/Mod
# of Persons	307	291	1665	35.92
LMI%:				35.92

Activity Locations

No Activity Locations found.

Other Funding Sources Budgeted - Detail

No Other Match Funding Sources Found

Other Funding Sources

No Other Funding Sources Found Total Other Funding Sources



50PARA3402-Bayou De Portage-St. Ma	rtin
St. Martin-Bayou De Portage-50PARA3	402

Activitiy Category:

Rehabilitation/reconstruction of public facilities

Project Number:

3081

Projected Start Date: 10/31/2012

Benefit Type: Area Benefit (Census)

National Objective: Urgent Need

Activity Status: Completed Project Title: Allocation to Parishes Projected End Date: 02/14/2020 Completed Activity Actual End Date: 02/14/2020 Responsible Organization: St. Martin Parish

Overall Apr 1 thru Jun 30, 2020 **To Date Total Projected Budget from All Sources** N/A \$1,385,560.78 **Total Budget** \$0.00 \$1,385,560.78 **Total Obligated** \$0.00 \$1,385,560.78 **Total Funds Drawdown** \$0.00 \$1,385,560.78 **Program Funds Drawdown** \$0.00 \$1,385,560.78 **Program Income Drawdown** \$0.00 \$0.00 **Program Income Received** \$0.00 \$0.00 **Total Funds Expended** \$0.00 \$1,385,560.78 St. Martin Parish \$0.00 \$1,385,560.78 Most Impacted and Distressed Expended \$0.00 \$0.00 **Match Contributed** \$0.00 \$0.00

Activity Description:

The proposed improvements for this project are to excavate the channel to dimensions capable of handling a 5-year storm, remove the built-up sediment at the mouth of the Bayou, and construct a sediment trap at the mouth of the Bayou.

Location Description:

Bayou Du Portage, Iberia & St. Martin Parishes, LA

Activity Progress Narrative:

No APA necessary, there were no expenditures in this quarter.

	This Report Period	Cumulative Actual Total / Expected
	Total	Total
# of public facilities	0	0/1



	Benefic	Beneficiaries - Area Benefit Census		
	Low	Mod	Total	Low/Mod
# of Persons	1001	565	1566	100.00
LMI%:				47.32

Activity Locations

No Activity Locations found.

Other Funding Sources Budgeted - Detail

No Other Match Funding Sources Found

Other Funding Sources

No Other Funding Sources Found Total Other Funding Sources



51PARA1101 - Rehab - St. Mary
St. Mary - Rehab - 51PARA1101

Activitiy Category:

Rehabilitation/reconstruction of residential structures

Project Number:

3081

Projected Start Date: 01/01/2011

Benefit Type: Direct Benefit (Households)

National Objective:

Low/Mod

Activity Status:

Under Way **Project Title:** Allocation to Parishes **Projected End Date:** 06/30/2020 **Completed Activity Actual End Date:**

Responsible Organization:

St. Mary Parish

Overall Total Projected Budget from All Sources	Apr 1 thru Jun 30, 2020 N/A	To Date \$2,531,250.00
Total Budget	\$0.00	\$2,531,250.00
Total Obligated	\$0.00	\$2,531,250.00
Total Funds Drawdown	\$34,511.40	\$2,231,682.46
Program Funds Drawdown	\$34,511.40	\$2,231,682.46
Program Income Drawdown	\$0.00	\$0.00
Program Income Received	\$0.00	\$0.00
Total Funds Expended	\$34,511.40	\$2,231,682.46
St. Mary Parish	\$34,511.40	\$2,231,682.46
Most Impacted and Distressed Expended	\$0.00	\$0.00
Match Contributed	\$0.00	\$0.00

Activity Description:

Owner occupied housing rehabilitation throughout the parish.

Location Description:

Across St. Mary Parish, LA

Activity Progress Narrative:

Payment for project delivery and the completion of the rehabilitation of five homes.

	This Report Period	Cumulative Actual Total / Expected
	Total	Total
# of Properties	0	39/270
	This Report Period	Cumulative Actual Total / Expected
	Total	Total



# of Housing Units	0	39/270
# of Singlefamily Units	0	39/270

	This Report Period		Cumulative Actual Total / Expected				
	Low	Mod	Total	Low	Mod	Total	Low/Mod
# of Households	4	1	5	54/0	7/270	65/270	93.85
# Owner Households	4	1	5	54/0	7/270	65/270	93.85

Activity Locations

No Activity Locations found.

Other Funding Sources Budgeted - Detail No Other Match Funding Sources Found

Other Funding Sources

No Other Funding Sources Found Total Other Funding Sources



51PARA3302-Yokley Levee Improvements-St. Mary

Activity Title:

St. Mary-Yokley Levee Improvements-51PARA3302

Activitiy Category:	Activity Status:
Dike/dam/stream-river bank repairs	Under Way
Project Number:	Project Title:
3081	Allocation to Parishes
Projected Start Date:	Projected End Date:
08/30/2013	12/30/2020
Benefit Type: Area Benefit (Census)	Completed Activity Actual End Date:
National Objective:	Responsible Organization:
Low/Mod	St. Mary Parish

Overall	Apr 1 thru Jun 30, 2020	To Date
Total Projected Budget from All Sources	N/A	\$1,925,712.58
Total Budget	\$0.00	\$1,925,712.58
Total Obligated	\$0.00	\$1,925,712.58
Total Funds Drawdown	\$0.00	\$1,920,070.37
Program Funds Drawdown	\$0.00	\$1,920,070.37
Program Income Drawdown	\$0.00	\$0.00
Program Income Received	\$0.00	\$0.00
Total Funds Expended	\$0.00	\$1,920,070.37
St. Mary Parish	\$0.00	\$1,920,070.37
Most Impacted and Distressed Expended	\$0.00	\$0.00
Match Contributed	\$0.00	\$0.00

Activity Description:

Levees will be constructed to a height of 8.0' and will have a minimum top width of 10' and side slopes of 1:3. In locations where roads and levees intersect, steel gates will be constructed that will allow traffic access during non-emergency periods and can be closed during pending storms.

Location Description:

US Hwy 90, Franklin, LA 70538

Activity Progress Narrative:

No APA necessary, there were no expenditures in this quarter.

	This Report Period	Cumulative Actual Total / Expected
	Total	Total
# of Linear feet of Public	0	0/15000



	Benefi	Beneficiaries - Area Benefit Census		
	Low	v Mod	Total	Low/Mod
# of Persons	440	366	1579	51.04
LMI%:				51.04

Activity Locations

No Activity Locations found.

Other Funding Sources Budgeted - Detail

No Other Match Funding Sources Found

Other Funding Sources

No Other Funding Sources Found Total Other Funding Sources



53PARA2101 - Club Deluxe Rd - Tangipahoa

Activity Title:

Tangipahoa - Club Deluxe Rd - 53PARA2101

Activitiy Category:	Activity Status:
Rehabilitation/reconstruction of public facilities	Under Way
Project Number:	Project Title:
3081	Allocation to Parishes
Projected Start Date:	Projected End Date:
12/31/2010	12/30/2020
Benefit Type: Area Benefit (Census)	Completed Activity Actual End Date:
National Objective:	Responsible Organization:
Urgent Need	Tangipahoa Parish

Overall	Apr 1 thru Jun 30, 2020	To Date
Total Projected Budget from All Sources	N/A	\$5,022,334.74
Total Budget	\$0.00	\$5,022,334.74
Total Obligated	\$0.00	\$5,022,334.74
Total Funds Drawdown	\$139,069.98	\$4,994,334.74
Program Funds Drawdown	\$139,069.98	\$4,994,334.74
Program Income Drawdown	\$0.00	\$0.00
Program Income Received	\$0.00	\$0.00
Total Funds Expended	\$139,069.98	\$4,994,334.74
Tangipahoa Parish	\$139,069.98	\$4,994,334.74
Most Impacted and Distressed Expended	\$0.00	\$0.00
Match Contributed	\$0.00	\$0.00

Activity Description:

The Tangipahoa Parish Council is proposing to make improvements to Club Deluxe Road, south of Hammond, Louisiana.

Location Description:

Amite, La. - Tangipahoa

Activity Progress Narrative:

This request is for partial payment of Beverly Construction pay application no. 24/retainage. Balance to be paid with HMGP and local funds.

	This Report Period	Cumulative Actual Total / Expected
	Total	Total
# of public facilities	0	0/1



	Beneficiaries - Area Benefit Census	
	Low Mod Total	Low/Mod
# of Persons	8170 5438 35603	38.22
LMI%:		38.22

Activity Locations

No Activity Locations found.

Other Funding Sources Budgeted - Detail

No Other Match Funding Sources Found

Other Funding Sources

No Other Funding Sources Found Total Other Funding Sources



Activity Title:

Tangipahoa-Envir Health/Serv Bldg-53PARA3201

Activitiy Category:	Activity Status:
Rehabilitation/reconstruction of public facilities	Completed
Project Number:	Project Title:
3081	Allocation to Parishes
Projected Start Date:	Projected End Date:
09/01/2011	09/08/2014
Benefit Type: Area Benefit (Census)	Completed Activity Actual End Date:
National Objective:	Responsible Organization:
Low/Mod	Tangipahoa Parish

Overall	Apr 1 thru Jun 30, 2020	To Date
Total Projected Budget from All Sources	N/A	\$2,500,000.00
Total Budget	\$0.00	\$2,500,000.00
Total Obligated	\$0.00	\$2,500,000.00
Total Funds Drawdown	\$0.00	\$2,500,000.00
Program Funds Drawdown	\$0.00	\$2,500,000.00
Program Income Drawdown	\$0.00	\$0.00
Program Income Received	\$0.00	\$0.00
Total Funds Expended	\$0.00	\$2,500,000.50
Tangipahoa Parish	\$0.00	\$2,500,000.50
Most Impacted and Distressed Expended	\$0.00	\$0.00
Match Contributed	\$0.00	\$0.00

Activity Description:

Tangipahoa Parish is proposing the construction of a new multipurpose Environmental/Health Services Building on Club Deluxe Road, in the vicinity of Hammond, Louisiana.

Location Description:

206 East Mulberry Street, Amite, La. - Tangipahoa

Activity Progress Narrative:

No APA necessary, there were no expenditures in this quarter.

	This Report Period	Cumulative Actual Total / Expected
	Total	Total
# of public facilities	0	0/1



	Benefici	Beneficiaries - Area Benefit Census		
	Low	Mod	Total	Low/Mod
# of Persons	27046	15172	97321	43.38
LMI%:				58.58

Activity Locations

No Activity Locations found.

Other Funding Sources Budgeted - Detail

No Other Match Funding Sources Found

Other Funding Sources

No Other Funding Sources Found Total Other Funding Sources



55PARA1302 - Home Buyout - Terrebonne **Terrebonne - Home Buyout - 55PARA1302**

Activitiy Category:

Acquisition - buyout of residential properties

Project Number:

3081

Projected Start Date: 06/01/2010

Benefit Type: Direct Benefit (Households)

National Objective: Slums and Blight

Activity Status: Under Way **Project Title:** Allocation to Parishes **Projected End Date:** 06/30/2020 **Completed Activity Actual End Date:**

Responsible Organization: Terrebonne Parish

Overall	Apr 1 thru Jun 30, 2020	To Date
Total Projected Budget from All Sources	N/A	\$4,439,625.00
Total Budget	\$0.00	\$4,439,625.00
Total Obligated	\$0.00	\$4,439,625.00
Total Funds Drawdown	\$3,036.90	\$4,406,860.00
Program Funds Drawdown	\$3,036.90	\$4,406,860.00
Program Income Drawdown	\$0.00	\$0.00
Program Income Received	\$0.00	\$0.00
Total Funds Expended	\$3,036.90	\$4,406,860.00
Terrebonne Parish	\$3,036.90	\$4,406,860.00
Most Impacted and Distressed Expended	\$0.00	\$0.00
Match Contributed	\$0.00	\$0.00

Activity Description:

To provide buyout assistance to homeowners who live in areas that are constantly flooding in Terrebonne Parish, LA

Location Description:

Throughout Terrebonne Parish, LA

Activity Progress Narrative:

Request for program delivery payments.

	This Report Period	Cumulative Actual Total / Expected
	Total	Total
# of Properties	0	16/188
Activity funds eligible for DREF	759	1103169/1151



	This Report Period	Cumulative Actual Total / Expected
	Total	Total
# of Housing Units	0	23/188
# of Singlefamily Units	0	23/188

	This Report Period		Cumula	Cumulative Actual Total / Expected			
	Low	Mod	Total	Low	Mod	Total	Low/Mod
# of Households	0	0	0	1/0	0/188	16/188	6.25
# Owner Households	0	0	0	1/0	0/188	16/188	6.25

Activity Locations

No Activity Locations found.

Other Funding Sources Budgeted - Detail

No Other Match Funding Sources Found

Other Funding Sources

No Other Funding Sources Found Total Other Funding Sources



55PARA2301-TGMC Waterworks-Terrebonne

Activity Title:

Terrebonne-TGMC Waterworks-55PARA2301

Activitiy Category:	Activity Status:
Rehabilitation/reconstruction of public facilities	Completed
Project Number:	Project Title:
3081	Allocation to Parishes
Projected Start Date:	Projected End Date:
05/31/2011	12/09/2015
Benefit Type: Area Benefit (Census)	Completed Activity Actual End Date:
National Objective:	Responsible Organization:
Urgent Need	Terrebonne Parish

Overall	Apr 1 thru Jun 30, 2020	To Date
Total Projected Budget from All Sources	N/A	\$879,022.24
Total Budget	\$0.00	\$879,022.24
Total Obligated	\$0.00	\$879,022.24
Total Funds Drawdown	\$0.00	\$879,022.24
Program Funds Drawdown	\$0.00	\$879,022.24
Program Income Drawdown	\$0.00	\$0.00
Program Income Received	\$0.00	\$0.00
Total Funds Expended	\$0.00	\$879,022.24
Terrebonne Parish	\$0.00	\$879,022.24
Most Impacted and Distressed Expended	\$0.00	\$0.00
Match Contributed	\$0.00	\$0.00

Activity Description:

The project is the installation of mainline water valves in order to isolate the existing water main serving the Terrebonne General Medical Center(TGMC).

Location Description:

Houma, La. - Terrebonne

Activity Progress Narrative:

No APA necessary, there were no expenditures in this quarter.

	This Report Period	Cumulative Actual Total / Expected
	Total	Total
# of public facilities	0	1/1



	Benef	Beneficiaries - Area Benefit Census		
	Low	v Mod	Total	Low/Mod
# of Persons	453	3 162	1681	36.59
LMI%:				51.08

Activity Locations

No Activity Locations found.

Other Funding Sources Budgeted - Detail

No Other Match Funding Sources Found

Other Funding Sources

No Other Funding Sources Found Total Other Funding Sources



55PARA2302-Gray Facility-Terrebonne Terrebonne-Gray Facility-55PARA2302

Activitiy Category: Rehabilitation/reconstruction of public facilities Project Number: 3081 Projected Start Date: 06/03/2011 Benefit Type: Area Benefit (Census)

National Objective: Low/Mod

Activity Status: Completed Project Title: Allocation to Parishes Projected End Date: 08/20/2018 Completed Activity Actual End Date:

Responsible Organization:

Terrebonne Parish

Overall	Apr 1 thru Jun 30, 2020	To Date
Total Projected Budget from All Sources	N/A	\$2,205,416.00
Total Budget	\$0.00	\$2,205,416.00
Total Obligated	\$0.00	\$2,205,416.00
Total Funds Drawdown	\$0.00	\$2,205,416.00
Program Funds Drawdown	\$0.00	\$2,205,416.00
Program Income Drawdown	\$0.00	\$0.00
Program Income Received	\$0.00	\$0.00
Total Funds Expended	\$0.00	\$2,205,416.00
Terrebonne Parish	\$0.00	\$2,205,416.00
Most Impacted and Distressed Expended	\$0.00	\$0.00
Match Contributed	\$0.00	\$0.00

Activity Description:

The proposed project primarily serves as a sewerage function, and to protect from contaminated environmental conditions from improperly maintained sewerage systems.

Location Description:

Gray, La. - Terrebonne

Activity Progress Narrative:

No APA necessary, there were no expenditures in this quarter.

	This Report Period	Cumulative Actual Total / Expected
	Total	Total
# of public facilities	0	0/1



	Beneficiaries - Area Benefit Census			
	Low	Mod	Total	Low/Mod
# of Persons	843	509	2613	51.74
LMI%:				51.74

Activity Locations

No Activity Locations found.

Other Funding Sources Budgeted - Detail

No Other Match Funding Sources Found

Other Funding Sources

No Other Funding Sources Found Total Other Funding Sources



55PARA3203-DPW Admin Bldg-Terrebonne
Terrebonne-DPW Admin Bldg-55PARA3203

Activitiy Category:

Rehabilitation/reconstruction of public facilities

Project Number:

3081

Projected Start Date: 12/31/2013

Benefit Type: Area Benefit (Census)

National Objective: Low/Mod

Activity Status: Under Way Project Title: Allocation to Parishes Projected End Date: 03/31/2021 Completed Activity Actual End Date:

Responsible Organization:

Terrebonne Parish

Overall	Apr 1 thru Jun 30, 2020	To Date
Total Projected Budget from All Sources	N/A	\$6,185,345.14
Total Budget	\$0.00	\$6,185,345.14
Total Obligated	\$0.00	\$6,185,345.14
Total Funds Drawdown	\$0.00	\$6,159,467.19
Program Funds Drawdown	\$0.00	\$6,159,467.19
Program Income Drawdown	\$0.00	\$0.00
Program Income Received	\$0.00	\$0.00
Total Funds Expended	\$0.00	\$6,159,467.19
Terrebonne Parish	\$0.00	\$6,159,467.19
Most Impacted and Distressed Expended	\$0.00	\$0.00
Match Contributed	\$0.00	\$0.00

Activity Description:

Terrebonne Parish proposes to construct a new Public Works Facility that will provide for continuous operation that will not impose on other Governmental Functions during times of emergency. The proposed location will reside in the Northern part of Terrebonne Parish with proximity to Highway 24/90 corridor, therefore having a higher flood elevation.

Location Description:

Promixity to Highway 24/90 Corridor, Gray, LA 70359

Activity Progress Narrative:

No APA necessary, there were no expenditures in this quarter.

	This Report Period	Cumulative Actual Total / Expected
	Total	Total
# of public facilities	0	0/1



	Benefi	Beneficiaries - Area Benefit Census		
	Low	/ Mod	Total	Low/Mod
# of Persons	194	311	1094	46.16
LMI%:				54.43

Activity Locations

No Activity Locations found.

Other Funding Sources Budgeted - Detail

No Other Match Funding Sources Found

Other Funding Sources

No Other Funding Sources Found Total Other Funding Sources



55PARA3303 - Suzie Canal N - Terrebonne Terrebonne - Suzie Canal N - 55PARA3303

Activitiy Category:

Dike/dam/stream-river bank repairs

Project Number:

3081

Projected Start Date: 08/17/2011

Benefit Type: Area Benefit (Census)

National Objective: Low/Mod Activity Status: Under Way Project Title: Allocation to Parishes Projected End Date: 06/30/2021 Completed Activity Actual End Date:

Responsible Organization:

Terrebonne Parish

Overall	Apr 1 thru Jun 30, 2020	To Date
Total Projected Budget from All Sources	N/A	\$6,603,940.00
Total Budget	\$0.00	\$6,603,940.00
Total Obligated	\$0.00	\$6,603,940.00
Total Funds Drawdown	\$0.00	\$6,072,201.48
Program Funds Drawdown	\$0.00	\$6,072,201.48
Program Income Drawdown	\$0.00	\$0.00
Program Income Received	\$0.00	\$0.00
Total Funds Expended	\$0.00	\$6,072,201.48
Terrebonne Parish	\$0.00	\$6,072,201.48
Most Impacted and Distressed Expended	\$0.00	\$0.00
Match Contributed	\$0.00	\$0.00

Activity Description:

The proposed project is to construct approximately 13,000 linear feet of levee and necessary appurtenances to provide forced drainage and tidal/tropical storm flood protection between northern boundary of Cane Break subdivision to the community of Bobtown.

Location Description:

Bobtown, La. - Terrebonne

Activity Progress Narrative:

No APA necessary, there were no expenditures in this quarter.

	This Report Period	Cumulative Actual Total / Expected
	Total	Total
# of public facilities	0	0/1
# of Linear feet of Public	0	0/13000
Activity funds eligible for DREF	0	5070742/2257



	Benefi	Beneficiaries - Area Benefit Census		
	Low	Mod	Total	Low/Mod
# of Persons	349	174	871	60.05
LMI%:				60.05

Activity Locations

No Activity Locations found.

Other Funding Sources Budgeted - Detail

No Other Match Funding Sources Found

Other Funding Sources

No Other Funding Sources Found Total Other Funding Sources



55PARA3306 - Levee - Ward 7 - Terrebonne

Terrebonne - Levee - Ward 7 - 55PARA3306

Activitiy Category:	Activity Status:
Dike/dam/stream-river bank repairs	Under Way
Project Number:	Project Title:
3081	Allocation to Parishes
Projected Start Date:	Projected End Date:
06/01/2010	06/30/2021
Benefit Type: Area Benefit (Census)	Completed Activity Actual End Date:
National Objective:	Responsible Organization:
Urgent Need	Terrebonne Parish

Overall	Apr 1 thru Jun 30, 2020	To Date
Total Projected Budget from All Sources	N/A	\$21,373,024.89
Total Budget	\$0.00	\$21,373,024.89
Total Obligated	\$0.00	\$21,373,024.89
Total Funds Drawdown	\$0.00	\$20,501,930.08
Program Funds Drawdown	\$0.00	\$20,501,930.08
Program Income Drawdown	\$0.00	\$0.00
Program Income Received	\$0.00	\$0.00
Total Funds Expended	\$0.00	\$20,501,930.08
Terrebonne Parish	\$0.00	\$20,501,930.08
Most Impacted and Distressed Expended	\$0.00	\$0.00
Match Contributed	\$0.00	\$0.00

Activity Description:

Provides for drainage and flood protection for residents and their homes of Ward 7 in Terrebonne Parish The specific purpose of each of this project is to reduce the risk of flooding in the newly protected areas. This will be accomplished either through raising levee elevations, improving pumping capacity, or some combination of the two. Raising levee elevations improves the protection of the areas against storm surge and tidal inundation. Improved pumping capacity reduces the risk of flooding from rainfall within the levees.

The parish of Terrebonne has compiled further analysis of this activity. Through analysis of the HUD study area; parcels, addresses and aerial imagery were loaded into a map document. Addresses were selected using the HUD study areas and were queried for property types – public, commercial, and residential. The parcel layer for this study was queried to located adjudicated properties and aerial imagery was used to examine the adjudicated properties for the presence of a structure. The results of the study showed that 98.4% of the structures within the benefitting area are residential.

Location Description:

Terrebonne Parish, LA

Activity Progress Narrative:

No APA necessary, there were no expenditures in this quarter.



Accomplishments Performance Measures

	This Report Period	Cumulative Actual Total / Expected
	Total	Total
# of Linear miles of Public	0	0/16
Activity funds eligible for DREF	0	14571050/214

Beneficiaries Performance Measures

	Benefi	Beneficiaries - Area Benefit Census		
	Low	/ Mod	Total	Low/Mod
# of Persons	1127	906	4870	41.75
LMI%:				41.75

Activity Locations

No Activity Locations found.

Other Funding Sources Budgeted - Detail

No Other Match Funding Sources Found

Other Funding Sources

No Other Funding Sources Found Total Other Funding Sources



55PARA3312-Falgout Canal-Terrebonne
Terrebonne-Falgout Canal-55PARA3312

Activity Category:ActivityRehabilitation/reconstruction of public facilitiesUnder WProject Number:Project3081AllocatioProjected Start Date:Projected06/01/201112/31/20Benefit Type:
Area Benefit (Census)CompletedNational Objective:Resport
Terrebort

Activity Status:
Under Way
Project Title:
Allocation to Parishes
Projected End Date:
12/31/2020
Completed Activity Actual End Date:

Responsible Organization:

Terrebonne Parish

Overall	Apr 1 thru Jun 30, 2020	To Date
Total Projected Budget from All Sources	N/A	\$15,810,355.94
Total Budget	\$0.00	\$15,810,355.94
Total Obligated	\$0.00	\$15,810,355.94
Total Funds Drawdown	\$0.00	\$15,810,355.94
Program Funds Drawdown	\$0.00	\$15,810,355.94
Program Income Drawdown	\$0.00	\$0.00
Program Income Received	\$0.00	\$0.00
Total Funds Expended	\$0.00	\$15,810,355.94
Terrebonne Parish	\$0.00	\$15,810,355.94
Most Impacted and Distressed Expended	\$0.00	\$0.00
Match Contributed	\$0.00	\$0.00

Activity Description:

The proposed project will include building a levee between an existing (8-1) forced drainage levee, located in Ward 10, Terrebonne Parish, Louisiana. The earthen levee will have a 10 crown levee using haled in material, initially construction to an elevation of +9.0 Geoid 3 NAVD 88 with two flow control structures. The flow control structures would be equipped with 9 each 6 ft. x 6 ft. flap gates, with 5 foot walkway on top of the structure for access to the gates.

Location Description:

Theriot, La. - Terrebonne

Activity Progress Narrative:

No APA necessary, there were no expenditures in this quarter.

	This Report Period	Cumulative Actual Total / Expected
	Total	Total
# of public facilities	0	0/1



	Beneficiaries - Area Benefit Census			
	Lov	v Mod	Total	Low/Mod
# of Persons	670	0 417	2921	37.21
LMI%:				52.9

Activity Locations

No Activity Locations found.

Other Funding Sources Budgeted - Detail

No Other Match Funding Sources Found

Other Funding Sources

No Other Funding Sources Found Total Other Funding Sources



55PARA3601-Clean Waterways-Terrebonne

Activity Title:

Terrebonne-Clean Waterways-55PARA3601

Activitiy Category:	Activity Status:
Debris removal	Completed
Project Number:	Project Title:
3081	Allocation to Parishes
Projected Start Date:	Projected End Date:
01/12/2010	12/23/2015
Benefit Type: Area Benefit (Census)	Completed Activity Actual End Date:
National Objective:	Responsible Organization:
Slums and Blight	Terrebonne Parish

Overall	Apr 1 thru Jun 30, 2020	To Date
Total Projected Budget from All Sources	N/A	\$939,096.53
Total Budget	\$0.00	\$939,096.53
Total Obligated	\$0.00	\$939,096.53
Total Funds Drawdown	\$0.00	\$939,096.53
Program Funds Drawdown	\$0.00	\$939,096.53
Program Income Drawdown	\$0.00	\$0.00
Program Income Received	\$0.00	\$0.00
Total Funds Expended	\$0.00	\$939,096.53
Terrebonne Parish	\$0.00	\$939,096.53
Most Impacted and Distressed Expended	\$0.00	\$0.00
Match Contributed	\$0.00	\$0.00

Activity Description:

The project objectives are to eliminate blight from Bayou Grand Caillou and the surrounding neighborhoods, and to facilitate commercial and recreational travel along the bayou

Location Description:

Houma, La. - Terrebonne

Activity Progress Narrative:

No APA necessary, there were no expenditures in this quarter.

Accomplishments Performance Measures



	Benefic	Beneficiaries - Area Benefit Census		
	Low	Mod	Total	Low/Mod
# of Persons	0	56	508	11.02
LMI%:				11.02

Activity Locations

No Activity Locations found.

Other Funding Sources Budgeted - Detail

No Other Match Funding Sources Found

Other Funding Sources

No Other Funding Sources Found Total Other Funding Sources



56PARA3401 - Gully St. - Union Union - Gully St - 56PARA3401

Activitiy Category:

Rehabilitation/reconstruction of public facilities

Project Number:

3081

Projected Start Date: 07/31/2011

Benefit Type: Area Benefit (Census)

National Objective: Low/Mod

Activity Status: Under Way Project Title: Allocation to Parishes Projected End Date: 06/29/2021 Completed Activity Actual End Date:

Responsible Organization:

Union Parish Police Jury

Overall	Apr 1 thru Jun 30, 2020	To Date
Total Projected Budget from All Sources	N/A	\$145,000.00
Total Budget	\$0.00	\$145,000.00
Total Obligated	\$0.00	\$145,000.00
Total Funds Drawdown	\$0.00	\$38,839.12
Program Funds Drawdown	\$0.00	\$38,839.12
Program Income Drawdown	\$0.00	\$0.00
Program Income Received	\$0.00	\$0.00
Total Funds Expended	\$0.00	\$38,839.12
Union Parish Police Jury	\$0.00	\$38,839.12
Most Impacted and Distressed Expended	\$0.00	\$0.00
Match Contributed	\$0.00	\$0.00

Activity Description:

This project consists of an engineering (hydrologic and hydraulic) analysis and drainage improvements that will alleviate the flooding of Gulley Street that occurred during the storm events of Hurricanes Gustav and Ike.

Location Description:

Farmerville, La. - Union

Activity Progress Narrative:

No APA necessary, there were no expenditures in this quarter.

	This Report Period	Cumulative Actual Total / Expected
	Total	Total
# of public facilities	0	0/1





Beneficiaries - Area Benefit Census				
	Low	Mod	Total	Low/Mod
# of Persons	1305	846	3475	61.90
LMI%:				61.9

Activity Locations

No Activity Locations found.

Other Funding Sources Budgeted - Detail

No Other Match Funding Sources Found

Other Funding Sources

No Other Funding Sources Found Total Other Funding Sources



57PAAD1001 - Vermilion Parish Admin Alloc to Vermilion Parish (PAAD)

Activitiy Category:	Activity Status:
Administration	Under Way
Project Number:	Project Title:
3081	Allocation to Parishes
Projected Start Date:	Projected End Date:
01/01/2010	12/31/2020
Benefit Type: N/A	Completed Activity Actual End Date:
National Objective:	Responsible Organization:
N/A	Vermilion Parish Police Jury

Overall	Apr 1 thru Jun 30, 2020	To Date
Total Projected Budget from All Sources	N/A	\$41,845.00
Total Budget	\$0.00	\$41,845.00
Total Obligated	\$0.00	\$41,845.00
Total Funds Drawdown	\$0.00	\$27,042.19
Program Funds Drawdown	\$0.00	\$27,042.19
Program Income Drawdown	\$0.00	\$0.00
Program Income Received	\$0.00	\$0.00
Total Funds Expended	\$0.00	\$27,042.19
Vermilion Parish Police Jury	\$0.00	\$27,042.19
Most Impacted and Distressed Expended	\$0.00	\$0.00
Match Contributed	\$0.00	\$0.00

Activity Description:

These funds will be used to pay reasonable administration costs from the parishes related to the execution of disaster recovery community development activities. Program administration costs will include staff and related costs required for overall program management, coordination, monitoring, reporting and evaluation.

Location Description:

Vermilion Parish

Activity Progress Narrative:

No APA necessary, there were no expenditures in this quarter.

Accomplishments Performance Measures



No Beneficiaries Performance Measures found.

Activity Locations

No Activity Locations found.

Other Funding Sources Budgeted - Detail

No Other Match Funding Sources Found

Other Funding Sources No Other Funding Sources Found Total Other Funding Sources



57PARA1301 - UN Comp - Vermilion Vermilion - UN Comp - 57PARA1301

Activitiy Category:

Compensation for disaster-related losses (Louisiana and **Project Number:**

3081

Projected Start Date:

01/01/2011 Benefit Type:

N/A

National Objective:

Urgent Need

Activity Status: Completed Project Title: Allocation to Parishes Projected End Date: 05/30/2017 Completed Activity Actual End Date:

Responsible Organization:

Vermilion Parish Police Jury

Overall	Apr 1 thru Jun 30, 2020	To Date
Total Projected Budget from All Sources	N/A	\$1,597,984.61
Total Budget	\$0.00	\$1,597,984.61
Total Obligated	\$0.00	\$1,597,984.61
Total Funds Drawdown	\$0.00	\$1,597,984.61
Program Funds Drawdown	\$0.00	\$1,597,984.61
Program Income Drawdown	\$0.00	\$0.00
Program Income Received	\$0.00	\$0.00
Total Funds Expended	\$0.00	\$1,622,567.81
Vermilion Parish Police Jury	\$0.00	\$1,622,567.81
Vermilion Parish School Board	\$0.00	\$0.00
Most Impacted and Distressed Expended	\$0.00	\$0.00
Match Contributed	\$0.00	\$0.00

Activity Description:

Provides up to \$60,000 to eligible applicants in order to assist with unmet needs resulting from damages caused by Hurricanes Gustav and/or lke as an incentive to remain residents of the Parish. Funding recipients will be required to sign a covenant agreeing to occupy the home and maintain proper insurance for 3 years. The award is calculated as the total cost of elevation/mitigation project less funds received from other sources (intended to compensate individuals for their out of pocket expenses). The program is limited to individuals that elevated their homes or constructed floodwalls around their homes following Gustav/lke with priority given to LMI households.

Location Description:

Across Vermilion Parish, LA

Activity Progress Narrative:

No APA necessary, there were no expenditures in this quarter.



Accomplishments Performance Measures

No Accomplishments Performance Measures

Beneficiaries Performance Measures No Beneficiaries Performance Measures found.

Activity Locations

No Activity Locations found.

Other Funding Sources Budgeted - Detail No Other Match Funding Sources Found

Other Funding Sources No Other Funding Sources Found Total Other Funding Sources



57PARA1302 - LMI Comp - Vermilion
Vermilion - LMI Comp - 57PARA1302

Activitiy Category:

Compensation for disaster-related losses (Louisiana and **Project Number:**

3081

Projected Start Date:

01/01/2011

Benefit Type:

N/A

National Objective:

Activity Status: Completed Project Title: Allocation to Parishes Projected End Date: 05/30/2017 Completed Activity Actual End Date:

Responsible Organization:

Vermilion Parish Police Jury

Overall	Apr 1 thru Jun 30, 2020	To Date
Total Projected Budget from All Sources	N/A	\$404,743.07
Total Budget	\$0.00	\$404,743.07
Total Obligated	\$0.00	\$404,743.07
Total Funds Drawdown	\$0.00	\$404,743.07
Program Funds Drawdown	\$0.00	\$404,743.07
Program Income Drawdown	\$0.00	\$0.00
Program Income Received	\$0.00	\$0.00
Total Funds Expended	\$0.00	\$5,450.00
Vermilion Parish Police Jury	\$0.00	\$5,450.00
Most Impacted and Distressed Expended	\$0.00	\$0.00
Match Contributed	\$0.00	\$0.00

Activity Description:

Provides up to \$60,000 to eligible applicants in order to assist with unmet needs resulting from damages caused by Hurricanes Gustav and/or lke as an incentive to remain residents of the Parish. Funding recipients will be required to sign a covenant agreeing to occupy the home and maintain proper insurance for 3 years. The award is calculated as the total cost of elevation/mitigation project less funds received from other sources (intended to compensate individuals for their out of pocket expenses). The program is limited to individuals that elevated their homes or constructed floodwalls around their homes following Gustav/lke with priority given to LMI households.

Location Description:

Across Vermilion Parish, LA

Activity Progress Narrative:

No APA necessary, there were no expenditures in this quarter.



Accomplishments Performance Measures

No Accomplishments Performance Measures

Beneficiaries Performance Measures No Beneficiaries Performance Measures found.

Activity Locations

No Activity Locations found.

Other Funding Sources Budgeted - Detail No Other Match Funding Sources Found

Other Funding Sources No Other Funding Sources Found Total Other Funding Sources



Grantee Activity Number:

Activity Title:

Activitiy Category:

Rehabilitation/reconstruction of public facilities **Project Number:**

3081

Projected Start Date: 12/30/2014

Benefit Type: Area Benefit (Census)

National Objective: Urgent Need

57PARA2101 - Parish Bridge Replacements -Vermilion Vermilion - Parish Bridge Replacements -57PARA2101

Activity Status: Under Way Project Title: Allocation to Parishes Projected End Date: 12/31/2020 Completed Activity Actual End Date:

Responsible Organization:

Vermilion Parish Police Jury

Overall	Apr 1 thru Jun 30, 2020	To Date
Total Projected Budget from All Sources	N/A	\$2,092,828.84
Total Budget	\$0.00	\$2,092,828.84
Total Obligated	\$0.00	\$2,092,828.84
Total Funds Drawdown	\$36,096.61	\$2,091,828.84
Program Funds Drawdown	\$36,096.61	\$2,091,828.84
Program Income Drawdown	\$0.00	\$0.00
Program Income Received	\$0.00	\$0.00
Total Funds Expended	\$36,096.61	\$2,091,828.84
Vermilion Parish Police Jury	\$36,096.61	\$2,091,828.84
Most Impacted and Distressed Expended	\$0.00	\$0.00
Match Contributed	\$0.00	\$0.00

Activity Description:

This project proposes to replace the following bridges which are considered weak links in the parish road system: Raoul Road Bridge Oliver Road Bridge Ovey Road Bridge Preston Road Bridge South Airport Road Bridge Semmens Road Bridge Gene Road Bridge

Location Description:

Various Locations

Activity Progress Narrative:

Construction completed.



Accomplishments Performance Measures

No Accomplishments Performance Measures

Beneficiaries Performance Measures

	Benefici	Beneficiaries - Area Benefit Census		
	Low	Mod	Total	Low/Mod
# of Persons	14063	8614	53037	42.76
LMI%:				42.76

Activity Locations

No Activity Locations found.

Other Funding Sources Budgeted - Detail

No Other Match Funding Sources Found

Other Funding Sources

No Other Funding Sources Found Total Other Funding Sources



Grantee Activity Number:

Activity Title:

Activitiy Category:

Construction/reconstruction of water lift stations

Project Number: 3081

Projected Start Date: 05/01/2017

Benefit Type: Area Benefit (Census)

National Objective: Low/Mod

57PARA3401-Victoria Acres Pump Station-Vermilion Vermilion-Victoria Acres Pump Station-57PARA3401

Activity Status: Under Way Project Title: Allocation to Parishes Projected End Date: 12/31/2020 Completed Activity Actual End Date:

Responsible Organization:

Vermilion Parish Police Jury

Overall	Apr 1 thru Jun 30, 2020	To Date
Total Projected Budget from All Sources	N/A	\$84,000.00
Total Budget	\$0.00	\$84,000.00
Total Obligated	\$0.00	\$84,000.00
Total Funds Drawdown	\$8,695.11	\$83,500.00
Program Funds Drawdown	\$8,695.11	\$83,500.00
Program Income Drawdown	\$0.00	\$0.00
Program Income Received	\$0.00	\$0.00
Total Funds Expended	\$8,695.11	\$83,500.00
Vermilion Parish Police Jury	\$8,695.11	\$83,500.00
Most Impacted and Distressed Expended	\$0.00	\$0.00
Match Contributed	\$0.00	\$0.00

Activity Description:

The project proposes to upgrade the existing pump station in order to more quickly and efficiently remove stormwater from within the subdivision. The pump station upgrades will include increasing the capacity of the pump station wet well, larger intake and discharge structures, and a 60 KW diesel driven standby emergency generator to provide continuous pumping in the event of a power outage during a storm. The proposed improvements will significantly reduce future flood damages and increase flood protection for this high risk area of the parish.

Location Description:

7770 Derek Road Maurice, LA

Activity Progress Narrative:



Construction completed.

Accomplishments Performance Measures

No Accomplishments Performance Measures

Beneficiaries Performance Measures No Beneficiaries Performance Measures found.

Activity Locations No Activity Locations found.

Other Funding Sources Budgeted - Detail

No Other Match Funding Sources Found

Other Funding Sources No Other Funding Sources Found Total Other Funding Sources



Grantee Activity Number:

Activity Title:

Activitiy Category:

Rehabilitation/reconstruction of public facilities **Project Number:**

3081

Projected Start Date: 03/01/2012

Benefit Type: Area Benefit (Census)

National Objective:

Urgent Need

59PARA3201-Washington Parish Facility-Washington Washington-Washington Parish Facility-59PARA3201

Activity Status: Completed Project Title: Allocation to Parishes Projected End Date: 08/26/2016 Completed Activity Actual End Date:

Responsible Organization:

Washington Parish

Overall	Apr 1 thru Jun 30, 2020	To Date
Total Projected Budget from All Sources	N/A	\$228,287.00
Total Budget	\$0.00	\$228,287.00
Total Obligated	\$0.00	\$228,287.00
Total Funds Drawdown	\$0.00	\$228,287.00
Program Funds Drawdown	\$0.00	\$228,287.00
Program Income Drawdown	\$0.00	\$0.00
Program Income Received	\$0.00	\$0.00
Total Funds Expended	\$0.00	\$228,287.00
Washington Parish	\$0.00	\$228,287.00
Most Impacted and Distressed Expended	\$0.00	\$0.00
Match Contributed	\$0.00	\$0.00

Activity Description:

The purpose of the project is to expand the current Parish Government Facility in Franklinton, Louisiana. The Building would be expanded to incorporate showers within the restrooms, allowing the building to be utilized as a base for Parish staff during emergencies. The Expansion would also include the construction of new office space in order to accommodate new Parish Positions created in response to Hurricanes Gustav and Ike and the inability of the parish to respond promptly to disaster need s due to lack of staff.

Location Description:

909 Pearl Street, Franklinton, LA 70438

Activity Progress Narrative:

No APA necessary, there were no expenditures in this quarter.



Accomplishments Performance Measures			
	This Report Period	Cumulative Actual Total / Expected	
	Total	Total	
# of public facilities	0	0/1	

	Benefic	Beneficiaries - Area Benefit Census		
	Low	Mod	Total	Low/Mod
# of Persons	11920	8136	42134	47.60
LMI%:				47.6

Activity Locations

No Activity Locations found.

Other Funding Sources Budgeted - Detail

No Other Match Funding Sources Found

Other Funding Sources

No Other Funding Sources Found Total Other Funding Sources



Activity Title:

West Baton Rouge - Lobdell Sewer - 61PARA2302

Activitiy Category:	Activity Status:
Rehabilitation/reconstruction of public facilities	Completed
Project Number:	Project Title:
3081	Allocation to Parishes
Projected Start Date:	Projected End Date:
01/01/2011	11/02/2018
Benefit Type: Area Benefit (Census)	Completed Activity Actual End Date:
National Objective:	Responsible Organization:
Urgent Need	West Baton Rouge Parish

Overall	Apr 1 thru Jun 30, 2020	To Date
Total Projected Budget from All Sources	N/A	\$3,155,861.37
Total Budget	\$0.00	\$3,155,861.37
Total Obligated	\$0.00	\$3,155,861.37
Total Funds Drawdown	\$0.00	\$3,155,861.37
Program Funds Drawdown	\$0.00	\$3,155,861.37
Program Income Drawdown	\$0.00	\$0.00
Program Income Received	\$0.00	\$0.00
Total Funds Expended	\$0.00	\$3,155,861.37
West Baton Rouge Parish	\$0.00	\$3,155,861.37
Most Impacted and Distressed Expended	\$0.00	\$0.00
Match Contributed	\$0.00	\$0.00

Activity Description:

The Parish proposes to install a sewer collection system in the Lobdell area which will benefit low to moderate income residents.

Location Description:

Lobdell Subdivision, Port Allen, LA 70767

Activity Progress Narrative:

No APA necessary, there were no expenditures in this quarter.

Accomplishments Performance Measures

	This Report Period Cumulative Actual Total / Ex	
	Total	Total
# of public facilities	0	0/1



	Benefic	Beneficiaries - Area Benefit Census		
	Low	Mod	Total	Low/Mod
# of Persons	1229	1025	5376	41.93
LMI%:				41.93

Activity Locations

No Activity Locations found.

Other Funding Sources Budgeted - Detail

No Other Match Funding Sources Found

Other Funding Sources

No Other Funding Sources Found Total Other Funding Sources



Activity Title:

West Baton Rouge - Rosedale Drain - 61PARA3401

Activitiy Category:	Activity Status:
Rehabilitation/reconstruction of public facilities	Completed
Project Number:	Project Title:
3081	Allocation to Parishes
Projected Start Date:	Projected End Date:
06/01/2011	10/02/2015
Benefit Type: Area Benefit (Census)	Completed Activity Actual End Date:
National Objective:	Responsible Organization:
Low/Mod	West Baton Rouge Parish

Overall	Apr 1 thru Jun 30, 2020	To Date
Total Projected Budget from All Sources	N/A	\$465,455.25
Total Budget	\$0.00	\$465,455.25
Total Obligated	\$0.00	\$465,455.25
Total Funds Drawdown	\$0.00	\$465,455.25
Program Funds Drawdown	\$0.00	\$465,455.25
Program Income Drawdown	\$0.00	\$0.00
Program Income Received	\$0.00	\$0.00
Total Funds Expended	\$0.00	\$465,455.25
West Baton Rouge Parish	\$0.00	\$465,455.25
Most Impacted and Distressed Expended	\$0.00	\$0.00
Match Contributed	\$0.00	\$0.00

Activity Description:

West Baton Rouge Parish proposes to complete drainage upgrades from Louisiana Avenue to Rosedale Road which will direct future storm waters to three existing diversion canals located along LA Highway 1. In addition to improving drainage, the project will improve evacuees' access to a major north/south evacuation route by preventing roadway flooding. This project also will include an engineering study to determine if additional work needs to be done on Louisiana Avenue west of LA. Hwy. 1 at the intersections of: The North 11th Street right-of-way on the north side of Louisiana Avenue, North 12 Street, Johnson Street, Franklin Street, and Eleanor Street.

Location Description:

Rosedale Road, West Baton Rouge, LA 70767

Activity Progress Narrative:

No APA necessary, there were no expenditures in this quarter.



Accomplishments Performance Measures			
	This Report Period	Cumulative Actual Total / Expected	
	Total	Total	
# of public facilities	0	0/1	

	Benefic	Beneficiaries - Area Benefit Census		
	Low	Mod	Total	Low/Mod
# of Persons	1755	992	5124	53.61
LMI%:				53.61

Activity Locations

No Activity Locations found.

Other Funding Sources Budgeted - Detail

No Other Match Funding Sources Found

Other Funding Sources

No Other Funding Sources Found Total Other Funding Sources



63PAAD1001 - W. Feliciana Admin Alloc to W. Feliciana (PAAD)

Activitiy Category: Administration Project Number: 3081 Projected Start Date: 01/01/2010 Benefit Type: N/A National Objective: N/A

Activity Status: Under Way Project Title: Allocation to Parishes Projected End Date: 06/30/2020 Completed Activity Actual End Date:

Responsible Organization:

West Feliciana Parish Police Jury

Overall	Apr 1 thru Jun 30, 2020	To Date
Total Projected Budget from All Sources	N/A	\$0.00
Total Budget	\$0.00	\$0.00
Total Obligated	\$0.00	\$0.00
Total Funds Drawdown	\$0.00	\$0.00
Program Funds Drawdown	\$0.00	\$0.00
Program Income Drawdown	\$0.00	\$0.00
Program Income Received	\$0.00	\$0.00
Total Funds Expended	\$0.00	\$0.00
West Feliciana Parish Police Jury	\$0.00	\$0.00
Most Impacted and Distressed Expended	\$0.00	\$0.00
Match Contributed	\$0.00	\$0.00

Activity Description:

Administrative activities related to running the parish's grant allocation.

Location Description:

West Feliciana Parish, LA

Activity Progress Narrative:

No APA necessary, there were no expenditures in this quarter.

Accomplishments Performance Measures

No Accomplishments Performance Measures



No Beneficiaries Performance Measures found.

Activity Locations

No Activity Locations found.

Other Funding Sources Budgeted - Detail

No Other Match Funding Sources Found

Other Funding Sources No Other Funding Sources Found Total Other Funding Sources



Grantee Activity Number: Activity Title:

63PARA3201-Generators - West Feliciana
West Feliciana - Generators - 63PARA3201

Activitiy Category:

Rehabilitation/reconstruction of public facilities

Project Number:

3081

Projected Start Date: 12/30/2018

Benefit Type: Area Benefit (Census)

National Objective: Urgent Need

Activity Status: Under Way Project Title: Allocation to Parishes Projected End Date: 09/30/2020 Completed Activity Actual End Date:

Responsible Organization:

West Feliciana Parish Police Jury

Overall	Apr 1 thru Jun 30, 2020	To Date
Total Projected Budget from All Sources	N/A	\$123,018.81
Total Budget	\$9,690.00	\$123,018.81
Total Obligated	\$9,690.00	\$123,018.81
Total Funds Drawdown	\$652.50	\$104,905.00
Program Funds Drawdown	\$652.50	\$104,905.00
Program Income Drawdown	\$0.00	\$0.00
Program Income Received	\$0.00	\$0.00
Total Funds Expended	\$652.50	\$104,905.00
West Feliciana Parish Police Jury	\$652.50	\$104,905.00
Most Impacted and Distressed Expended	\$0.00	\$0.00
Match Contributed	\$0.00	\$0.00

Activity Description:

Purchase and install of a permanent generator for a critical infrastructure facility in an effort to remedy the "failure to function" and the ability to maintain critical services in the event of future power outages.

Location Description:

9681 HWY 66 St. Francisville, LA. 70775

Activity Progress Narrative:

Request for program delivery payments.

Accomplishments Performance Measures

No Accomplishments Performance Measures





No Beneficiaries Performance Measures found.

Activity Locations

No Activity Locations found.

Other Funding Sources Budgeted - Detail

No Other Match Funding Sources Found

Other Funding Sources No Other Funding Sources Found Total Other Funding Sources



63PARA3401-Hardwood Drainage-West Feliciana

Activity Title:

West Feliciana- Hardwood Drainage-63PARA3401

Activitiy Category:

Construction/reconstruction of water/sewer lines or systems

Project Number: 3081

Projected Start Date: 09/19/2011

Benefit Type: Area Benefit (Census)

National Objective: Low/Mod

Activity Status: Completed Project Title: Allocation to Parishes Projected End Date: 12/28/2017

Completed Activity Actual End Date:

Responsible Organization:

West Feliciana Parish Police Jury

Overall	Apr 1 thru Jun 30, 2020	To Date
Total Projected Budget from All Sources	N/A	\$99,989.35
Total Budget	(\$9,700.50)	\$99,989.35
Total Obligated	(\$9,700.50)	\$99,989.35
Total Funds Drawdown	\$0.00	\$99,989.35
Program Funds Drawdown	\$0.00	\$99,989.35
Program Income Drawdown	\$0.00	\$0.00
Program Income Received	\$0.00	\$0.00
Total Funds Expended	\$0.00	\$99,989.35
West Feliciana Parish Police Jury	\$0.00	\$99,989.35
Most Impacted and Distressed Expended	\$0.00	\$0.00
Match Contributed	\$0.00	\$0.00

Activity Description:

The proposed activity will include expanding an open swale ditch by extending and re-routing to avoid discharging local storm waters into the Hardwood Subdivision. These improvements will divert substantial amounts of water towards existing drainage outfall (No Name Creek).

The remaining activity will be to improve existing open drainage and culverts within the Subdivision to accommodate local rains as well as Hurricanes that have flooded this community starting before Storms Katrina and Gustav. As part of this undertaking, approximately Twenty-Five (25) culverts will need to be enlarged to insure adequate flow thus preventing headwaters from inundation of streets, property as well as homes.

Proposed improvements will be accomplished within public right-of-ways and not property will be acquired.

Location Description:

Hardwood Subdivision , LA 70775

Activity Progress Narrative:

Reduced budget/obligated amount from \$109,689.85 to \$99,989.35(moved \$9,700.50).



Accomplishments Performance Measures

	This Report Period	Cumulative Actual Total / Expected
	Total	Total
# of public facilities	0	1/1
# of Linear feet of Public	0	541/541

Beneficiaries Performance Measures

	Beneficiaries - Area Benefit Census			
	Low	Mod	Total	Low/Mod
# of Persons	306	230	1012	52.96
LMI%:				50.66

Activity Locations

No Activity Locations found.

Other Funding Sources Budgeted - Detail

No Other Match Funding Sources Found

Other Funding Sources No Other Funding Sources Found Total Other Funding Sources Amount

Community Development Systems Disaster Recovery Grant Reporting System (DRGR)



Grantee Activity Number:

Activity Title:

Activitiy Category:

Construction/reconstruction of water/sewer lines or systems **Project Number:**

3081

Projected Start Date: 07/23/2013

Benefit Type: Area Benefit (Census)

National Objective: Low/Mod

63PARA3404-Hardwood Solitude Turner-West Feliciana West Feliciana-Hardwood Solitude Turner-63PARA3404

Activity Status: Completed Project Title: Allocation to Parishes Projected End Date: 04/26/2019 Completed Activity Actual End Date:

Responsible Organization:

West Feliciana Parish Police Jury

Overall	Apr 1 thru Jun 30, 2020	To Date
Total Projected Budget from All Sources	N/A	\$754,961.50
Total Budget	\$0.00	\$754,961.50
Total Obligated	\$0.00	\$754,961.50
Total Funds Drawdown	\$0.00	\$754,961.50
Program Funds Drawdown	\$0.00	\$754,961.50
Program Income Drawdown	\$0.00	\$0.00
Program Income Received	\$0.00	\$0.00
Total Funds Expended	\$0.00	\$754,961.50
West Feliciana Parish Police Jury	\$0.00	\$754,961.50
Most Impacted and Distressed Expended	\$0.00	\$0.00
Match Contributed	\$0.00	\$0.00

Activity Description:

Phase Two will use the balance of funds, within the Target area, to further reduce flooding conditions. These improvements will consist of removal of drainage obstructions within the sub water sheds of the area. Engineering budgets indicate that as many as one hundred and eighty seven culverts can be replaced, improvement to internal drainage within Hardwood and Turner Subdivisions as well as re-direction and improvement for some open ditches. These improvements are constant and in support of Phase One national objective as outlined by application.

Location Description:

Hardwood-Solitude-Turner, W.Feliciana, LA 70775

Activity Progress Narrative:

No APA necessary, there were no expenditures in this quarter.



Accomplishments Performance Measures				
	This Report Period	Cumulative Actual Total / Expected		
	Total	Total		
# of Linear feet of Public	0	6287/6287		

	Benefic	ciaries - Area Ben	nefit Census	
	Low	Mod	Total	Low/Mod
# of Persons	847	505	2291	59.01
LMI%:				42.9

Activity Locations

No Activity Locations found.

Other Funding Sources Budgeted - Detail

No Other Match Funding Sources Found

Other Funding Sources

No Other Funding Sources Found Total Other Funding Sources



Grantee Activity Number:

Activity Title:

Activitiy Category:

Planning **Project Number:** 3081 **Projected Start Date:** 08/07/2019 **Benefit Type:** Direct Benefit (Persons) National Objective:

N/A

66PARA6101 - Projects in Review Unobligated

PARA - Projects in Review Unobligated -66PARA6101

Activity Status: Under Way **Project Title:** Allocation to Parishes **Projected End Date:** 08/07/2020 **Completed Activity Actual End Date:**

Responsible Organization:

Office of Community Development (OCD), Disaster

Overall	Apr 1 thru Jun 30, 2020	To Date
Total Projected Budget from All Sources	N/A	\$247,142.67
Total Budget	\$87,883.85	\$247,142.67
Total Obligated	\$247,142.67	\$247,142.67
Total Funds Drawdown	\$0.00	\$0.00
Program Funds Drawdown	\$0.00	\$0.00
Program Income Drawdown	\$0.00	\$0.00
Program Income Received	\$0.00	\$0.00
Total Funds Expended	\$0.00	\$0.00
Office of Community Development (OCD), Disaster	\$0.00	\$0.00
Most Impacted and Distressed Expended	\$0.00	\$0.00
Match Contributed	\$0.00	\$0.00

Activity Description:

Location Description:

Activity Progress Narrative:

Increase budget and obligated amount from \$159,600.66 to \$247,142.67.

Accomplishments Performance Measures

No Accomplishments Performance Measures



	This	This Report Period		Cumulative Actual Total / Expected			
	Low	Mod	Total	Low	Mod	Total	Low/Mod
# of Persons	0	0	0	0/0	0/0	0/0	0

Activity Locations

No Activity Locations found.

Other Funding Sources Budgeted - Detail

No Other Match Funding Sources Found

Other Funding Sources

No Other Funding Sources Found Total Other Funding Sources



Activity Title:

Baker-Gas Sysytem Improvement-67PARA3701

Activitiy Category:	Activity Status:
Rehabilitation/reconstruction of public facilities	Completed
Project Number:	Project Title:
3081	Allocation to Parishes
Projected Start Date:	Projected End Date:
11/01/2011	10/07/2014
Benefit Type: Area Benefit (Census)	Completed Activity Actual End Date:
National Objective:	Responsible Organization:
Low/Mod	City of Baker

Overall	Apr 1 thru Jun 30, 2020	To Date
Total Projected Budget from All Sources	N/A	\$635,319.00
Total Budget	\$0.00	\$635,319.00
Total Obligated	\$0.00	\$635,319.00
Total Funds Drawdown	\$0.00	\$635,319.00
Program Funds Drawdown	\$0.00	\$635,319.00
Program Income Drawdown	\$0.00	\$0.00
Program Income Received	\$0.00	\$0.00
Total Funds Expended	\$0.00	\$635,319.00
City of Baker	\$0.00	\$635,319.00
Most Impacted and Distressed Expended	\$0.00	\$0.00
Match Contributed	\$0.00	\$0.00

Activity Description:

The purpose of this gas improvement project is to replace 22 existing steel gas main lines (extending 32,842 ft) that were broken in different places due to the roots of fallen trees being intertwined in the gas mains during Hurricane Gustav.

Location Description:

3325 Groom Road, Baker, LA 70714

Activity Progress Narrative:

No APA necessary, there were no expenditures in this quarter.

Accomplishments Performance Measures

	This Report Period	Cumulative Actual Total / Expected
	Total	Total
# of public facilities	0	0/1



	Beneficiaries - Area Benefit Census			
	Low	Mod	Total	Low/Mod
# of Persons	936	766	1702	100.00
LMI%:				55.96

Activity Locations

No Activity Locations found.

Other Funding Sources Budgeted - Detail

No Other Match Funding Sources Found

Other Funding Sources

No Other Funding Sources Found Total Other Funding Sources



Grantee Activity Number: Activity Title:

68PARA2602-Fire Truck-Zachary Zachary-Fire Truck-68PARA2602

Activitiy Category:

Rehabilitation/reconstruction of public facilities

Project Number:

3081

Projected Start Date: 08/15/2012 Benefit Type:

Area Benefit (Census)

National Objective: Urgent Need

Activity Status: Completed Project Title: Allocation to Parishes Projected End Date: 06/18/2013 Completed Activity Actual End Date:

Responsible Organization: City of Zachary

Overall	Apr 1 thru Jun 30, 2020	To Date
Total Projected Budget from All Sources	N/A	\$478,562.00
Total Budget	\$0.00	\$478,562.00
Total Obligated	\$0.00	\$478,562.00
Total Funds Drawdown	\$0.00	\$478,562.00
Program Funds Drawdown	\$0.00	\$478,562.00
Program Income Drawdown	\$0.00	\$0.00
Program Income Received	\$0.00	\$0.00
Total Funds Expended	\$0.00	\$478,562.00
City of Zachary	\$0.00	\$478,562.00
Most Impacted and Distressed Expended	\$0.00	\$0.00
Match Contributed	\$0.00	\$0.00

Activity Description:

The purpose of this project is for the acquisition of a Standard Response Fire Truck.

Location Description:

Zachary, La. - City of Zachary

Activity Progress Narrative:

No APA necessary, there were no expenditures in this quarter.

Accomplishments Performance Measures

No Accomplishments Performance Measures





	Benefic	Beneficiaries - Area Benefit Census		
	Low	Mod	Total	Low/Mod
# of Persons	2132	1596	11242	33.16
LMI%:				33.16

Activity Locations

No Activity Locations found.

Other Funding Sources Budgeted - Detail

No Other Match Funding Sources Found

Other Funding Sources

No Other Funding Sources Found Total Other Funding Sources



Activity Title:

Lake Charles - Incent Supp LMI - 69PARA1301

Activitiy Category:	Activity Status:
Housing incentives to encourage resettlement	Completed
Project Number:	Project Title:
3081	Allocation to Parishes
Projected Start Date:	Projected End Date:
10/01/2011	12/27/2018
Benefit Type: N/A	Completed Activity Actual End Date:
National Objective:	Responsible Organization:
Low/Mod	City of Lake Charles

Overall	Apr 1 thru Jun 30, 2020	To Date
Total Projected Budget from All Sources	N/A	\$119,308.92
Total Budget	\$0.00	\$119,308.92
Total Obligated	\$0.00	\$119,308.92
Total Funds Drawdown	\$0.00	\$119,308.92
Program Funds Drawdown	\$0.00	\$119,308.92
Program Income Drawdown	\$0.00	\$0.00
Program Income Received	\$0.00	\$0.00
Total Funds Expended	\$0.00	\$119,679.93
City of Lake Charles	\$0.00	\$119,679.93
Most Impacted and Distressed Expended	\$0.00	\$0.00
Match Contributed	\$0.00	\$0.00

Activity Description:

§ Supplementary Incentive is targeted at homeowners that suffered damages as a result of the storm, but had proper insurance and received a settlement. These homeowners would be eligible to receive an award up to \$60,000 to cover any uncompensated losses.

Location Description:

Throughout Lake Charles, Calcasieu Parish, LA

Activity Progress Narrative:

No APA necessary, there were no expenditures in this quarter.

Accomplishments Performance Measures

No Accomplishments Performance Measures



No Beneficiaries Performance Measures found.

Activity Locations

No Activity Locations found.

Other Funding Sources Budgeted - Detail

No Other Match Funding Sources Found

Other Funding Sources No Other Funding Sources Found Total Other Funding Sources





No APA necessary, there were no expenditures in this quarter.

Accomplishments Performance Measures

No Accomplishments Performance Measures

Activity Description:

§ Supplementary Incentive is targeted at homeowners that suffered damages as a result of the storm, but had proper insurance and received a settlement. These homeowners would be eligible to receive an award up to \$60,000 to cover any uncompensated losses.

Across	ako	Charles	عادعون	اما

Location Description:

Across Lake Charles, Calcasieu Parish, LA

Activity Progress Narrative:

Most Impacted and Distressed Expended

Match Contributed

Total Funds Expended City of Lake Charles

Total Obligated

Total Funds Drawdown

Program Income Received

Program Funds Drawdown

Program Income Drawdown

Total Projected Budget from All Sources Total Budget

Benefit Type: N/A National Objective: **Urgent Need** Overall Apr 1 thru Jun 30, 2020 To Date N/A \$284,645.49

Lake Charles - Incent Supp UN - 69PARA1302

69PARA1302 - Incent Supp UN - Lake Charles

Activity Status: Completed **Project Title:** Allocation to Parishes **Projected End Date:** 12/27/2018

\$284,645.49

\$284,645.49

\$284,645.49

\$284,645.49

\$285,016.50

\$285,016.50

\$0.00

\$0.00

\$0.00

\$0.00

Completed Activity Actual End Date:
Responsible Organization: City of Lake Charles

\$0.00

\$0.00

\$0.00

\$0.00

\$0.00

\$0.00

\$0.00

\$0.00

\$0.00

\$0.00



Grantee Activity Number:

Housing incentives to encourage resettlement

Activity Title:

Activitiy Category:

Project Number:

Projected Start Date:

3081

10/01/2011

No Beneficiaries Performance Measures found.

Activity Locations

No Activity Locations found.

Other Funding Sources Budgeted - Detail

No Other Match Funding Sources Found

Other Funding Sources No Other Funding Sources Found Total Other Funding Sources



Activity Title:

Lake Charles - Incent Stand LMI - 69PARA1303

Activitiy Category:	Activity Status:
Housing incentives to encourage resettlement	Completed
Project Number:	Project Title:
3081	Allocation to Parishes
Projected Start Date:	Projected End Date:
10/01/2011	12/27/2018
Benefit Type: N/A	Completed Activity Actual End Date:
National Objective:	Responsible Organization:
Low/Mod	City of Lake Charles

Overall	Apr 1 thru Jun 30, 2020	To Date
Total Projected Budget from All Sources	N/A	\$187,733.32
Total Budget	\$0.00	\$187,733.32
Total Obligated	\$0.00	\$187,733.32
Total Funds Drawdown	\$0.00	\$187,733.32
Program Funds Drawdown	\$0.00	\$187,733.32
Program Income Drawdown	\$0.00	\$0.00
Program Income Received	\$0.00	\$0.00
Total Funds Expended	\$0.00	\$188,104.33
City of Lake Charles	\$0.00	\$188,104.33
Most Impacted and Distressed Expended	\$0.00	\$0.00
Match Contributed	\$0.00	\$0.00

Activity Description:

§ Standardized Incentive Program is targeted at homeowners that suffered flood damage as a result of the storm, but didn't have flood insurance because they weren't in a flood zone. Awards will be disbursed in a two tier approach:
Applicants willing to receive an upper that received the most damage will be eligible to receive an upper the area that received the most damage will be eligible to receive an upper the area that received the most damage will be eligible to receive an upper the area that received the most damage will be eligible to receive an upper the area that received the most damage will be eligible to receive an upper the area that received the most damage will be eligible to receive an upper the area that received the most damage will be eligible to receive an upper the area that received the most damage will be eligible to receive an upper the area that received the most damage will be eligible to receive an upper the area that received the most damage will be eligible to receive an upper the area that received the most damage will be eligible to receive an upper the area that received the most damage will be eligible to receive an upper the area that received the most damage will be eligible to receive an upper the area.

Applicants willing to reoccupy homes within the area that received the most damage will be eligible to receive an upper tier award in the amount of \$18,000.

• Applicants that choose to reoccupy homes outside the most affected area, but within city limits will be eligible to receive a lower tier award in the amount of \$9,000.

Location Description:

Throughout Lake Charles, Calcasieu Parish, LA

Activity Progress Narrative:

No APA necessary, there were no expenditures in this quarter.



Accomplishments Performance Measures

No Accomplishments Performance Measures

Beneficiaries Performance Measures No Beneficiaries Performance Measures found.

Activity Locations

No Activity Locations found.

Other Funding Sources Budgeted - Detail No Other Match Funding Sources Found

Other Funding Sources No Other Funding Sources Found Total Other Funding Sources



Activity Title:

Lake Charles - Incent Stand UN - 69PARA1304

Activitiy Category:	Activity Status:
Housing incentives to encourage resettlement	Completed
Project Number:	Project Title:
3081	Allocation to Parishes
Projected Start Date:	Projected End Date:
10/01/2011	12/27/2018
Benefit Type: N/A	Completed Activity Actual End Date:
National Objective:	Responsible Organization:
Urgent Need	City of Lake Charles

Overall	Apr 1 thru Jun 30, 2020	To Date
Total Projected Budget from All Sources	N/A	\$358,528.87
Total Budget	\$0.00	\$358,528.87
Total Obligated	\$0.00	\$358,528.87
Total Funds Drawdown	\$0.00	\$358,528.87
Program Funds Drawdown	\$0.00	\$358,528.87
Program Income Drawdown	\$0.00	\$0.00
Program Income Received	\$0.00	\$0.00
Total Funds Expended	\$0.00	\$358,899.89
City of Lake Charles	\$0.00	\$358,899.89
Most Impacted and Distressed Expended	\$0.00	\$0.00
Match Contributed	\$0.00	\$0.00

Activity Description:

§ Standardized Incentive Program is targeted at homeowners that suffered flood damage as a result of the storm, but didn't have flood insurance because they weren't in a flood zone. Awards will be disbursed in a two tier approach:
Applicants willing to record within the area that received the most damage will be eligible to receive an upper

Applicants willing to reoccupy homes within the area that received the most damage will be eligible to receive an upper tier award in the amount of \$18,000.

• Applicants that choose to reoccupy homes outside the most affected area, but within city limits will be eligible to receive a lower tier award in the amount of \$9,000.

Location Description:

Throughout Lake Charles, Calacasieu Parish, LA

Activity Progress Narrative:

No APA necessary, there were no expenditures in this quarter.



Accomplishments Performance Measures

No Accomplishments Performance Measures

Beneficiaries Performance Measures

No Beneficiaries Performance Measures found.

Activity Locations

No Activity Locations found.

Other Funding Sources Budgeted - Detail No Other Match Funding Sources Found

Other Funding Sources No Other Funding Sources Found Total Other Funding Sources Amount

Project # / 3082 / Affordable Rental Housing Program

Grantee Activity Number:	12RHPP1500-Cameron Aff Housing - LMI
Activity Title:	Cameron Aff Housing Alloc (RHPP)

Activitiy Category:	Activity Status:
Affordable Rental Housing	Completed
Project Number:	Project Title:
3082	Affordable Rental Housing Program
Projected Start Date:	Projected End Date:
01/01/2010	01/04/2017
Benefit Type: Direct Benefit (Households)	Completed Activity Actual End Date:
National Objective:	Responsible Organization:
Low/Mod	Cameron Parish Police Jury

Overall Total Projected Budget from All Sources	Apr 1 thru Jun 30, 2020 N/A	To Date \$3,561,972.38
Total Budget	\$0.00	\$3,561,972.38
Total Obligated	\$0.00	\$3,561,972.38
Total Funds Drawdown	\$0.00	\$3,535,262.86
Program Funds Drawdown	\$0.00	\$3,535,262.86
Program Income Drawdown	\$0.00	\$0.00
Program Income Received	\$0.00	\$0.00
Total Funds Expended	\$0.00	\$3,443,813.15



Cameron Parish Police Jury	\$0.00	\$3,443,813.15
Most Impacted and Distressed Expended	\$0.00	\$0.00
Match Contributed	\$0.00	\$0.00

Activity Description:

The state is required to spend at least 10.6 percent (\$46,520,525 of the first allocation) of the entire allocation on affordable rental housing activities. Fifty percent of this dedicated portion shall be allocated to the five most damaged parishes, in proportion to their damages, for eligible programs to be administered by the parish. The remaining 50 percent will be administered by the state for implementation of affordable rental housing projects. The top 5 impacted parishes will have the option of establishing their own affordable rental housing programs or using their portion of the affordable rental housing allocation to participate in the state-implemented program.

Location Description:

Lafourche Arc 109 Westover Drive Thibodaux, La

Activity Progress Narrative:

No APA necessary, there were no expenditures in this quarter.

Accomplishments Performance Measures

	This Report Period	Cumulative Actual Total / Expected
	Total	Total
# of Properties	0	8/32
Activity funds eligible for DREF	0	884766/10000

	This Report Period	Cumulative Actual Total / Expected
	Total	Total
# of Housing Units	0	24/32

Beneficiaries Performance Measures

		This Report Period		Cumula	Cumulative Actual Total / Expected		
	Low	Mod	Total	Low	Mod	Total	Low/Mod
# of Households	0	0	0	0/0	5/18	24/32	20.83
# Renter Households	0	0	0	0/0	5/18	24/32	20.83

Activity Locations

No Activity Locations found.

Other Funding Sources Budgeted - Detail No Other Match Funding Sources Found

Other Funding Sources

No Other Funding Sources Found Total Other Funding Sources



Grantee Activity Number: Activity Title:

17RHPP1501 - GCHP One Stop Top 5 - GCHP One Stop (RHPP)

Activitiy Category:

Affordable Rental Housing **Project Number:**

3082 Projected Start Date:

07/01/2013 Benefit Type:

Direct Benefit (Households) National Objective:

Low/Mod

Activity Status: Completed Project Title: Affordable Rental Housing Program Projected End Date: 07/12/2013 Completed Activity Actual End Date:

Responsible Organization:

East Baton Rouge Parish

Overall	Apr 1 thru Jun 30, 2020	To Date
Total Projected Budget from All Sources	N/A	\$158,900.00
Total Budget	\$0.00	\$158,900.00
Total Obligated	\$0.00	\$158,900.00
Total Funds Drawdown	\$0.00	\$158,900.00
Program Funds Drawdown	\$0.00	\$158,900.00
Program Income Drawdown	\$0.00	\$0.00
Program Income Received	\$0.00	\$0.00
Total Funds Expended	\$0.00	\$158,900.00
East Baton Rouge Parish	\$0.00	\$158,900.00
Most Impacted and Distressed Expended	\$0.00	\$0.00
Match Contributed	\$0.00	\$0.00

Activity Description:

36 unit LMI development in East Baton Rouge Parish, LA. Developed as part of \$3M awarded to parish to develop affordable rental housing.

Location Description:

153 N. 17th St., Baton Rouge, LA 70802

Activity Progress Narrative:

No APA necessary, there were no expenditures in this quarter.

Accomplishments Performance Measures

	This Report Period	Cumulative Actual Total / Expected
	Total	Total
# of Properties	0	0/1
	This Report Period	Cumulative Actual Total / Expected
	Total	Total



# of Housing Units	0	0/36
# of Multifamily Units	0	0/36

		This Report Period		Cumula	Cumulative Actual Total / Expected		
	Low	Mod	Total	Low	Mod	Total	Low/Mod
# of Households	0	0	0	0/0	0/36	0/36	0
# Renter Households	0	0	0	0/0	0/36	0/36	0

Activity Locations

No Activity Locations found.

Other Funding Sources Budgeted - Detail No Other Match Funding Sources Found

Other Funding Sources

No Other Funding Sources Found Total Other Funding Sources



17RHPP1503 - The Elysian Apts Top 5 - The Elysian Mixed-Income Apartments (RHPP)

Activitiy Category:

Affordable Rental Housing **Project Number:** 3082 **Projected Start Date:**

07/01/2013

Benefit Type: Direct Benefit (Households)

National Objective:

Low/Mod

Activity Status: Completed Project Title: Affordable Rental Housing Program Projected End Date: 09/23/2013 Completed Activity Actual End Date:

Responsible Organization:

East Baton Rouge Parish

Overall	Apr 1 thrus Jun 20, 2020	To Date
Overall	Apr 1 thru Jun 30, 2020	To Date
Total Projected Budget from All Sources	N/A	\$841,100.00
Total Budget	\$0.00	\$841,100.00
Total Obligated	\$0.00	\$841,100.00
Total Funds Drawdown	\$0.00	\$841,100.00
Program Funds Drawdown	\$0.00	\$841,100.00
Program Income Drawdown	\$0.00	\$0.00
Program Income Received	\$0.00	\$0.00
Total Funds Expended	\$0.00	\$841,100.00
East Baton Rouge Parish	\$0.00	\$841,100.00
Most Impacted and Distressed Expended	\$0.00	\$0.00
Match Contributed	\$0.00	\$0.00

Activity Description:

100 unit affordable rental development in East Baton Rouge Parish. Developed as part of \$3M affordable rental allocation to East Baton Rouge Parish. Performance metrics recorded under second funding activity, 17RHPS1501.

Location Description:

Spanish Town Road & N. 13th St., Baton Rouge, LA 70807

Activity Progress Narrative:

No APA necessary, there were no expenditures in this quarter.

Accomplishments Performance Measures

	This Report Period	Cumulative Actual Total / Expected
	Total	Total
# of Properties	0	0/100



	This Report Period	Cumulative Actual Total / Expected
	Total	Total
# of Housing Units	0	0/100
# of Multifamily Units	0	0/100

		This Report Pe	riod	Cumula	tive Actual Tota	I / Expected	
	Low	Mod	Total	Low	Mod	Total	Low/Mod
# of Households	0	0	0	0/20	0/49	0/100	0
# Renter Households	0	0	0	0/20	0/49	0/100	0

Activity Locations

No Activity Locations found.

Other Funding Sources Budgeted - Detail

No Other Match Funding Sources Found

Other Funding Sources

No Other Funding Sources Found Total Other Funding Sources



Grantee Activity Number: Activity Title:

17RPGS1502 - Autumn Chase Piggyback - Autumn Chase (RPGS)

Activitiy Category:

Affordable Rental Housing **Project Number:**

3082

Projected Start Date: 01/01/2010

Benefit Type: Direct Benefit (Households)

National Objective: Low/Mod

Activity Status:

Under Way **Project Title:** Affordable Rental Housing Program **Projected End Date:** 06/30/2020 **Completed Activity Actual End Date:**

Responsible Organization:

4321 Associates, LLC

Overall	Apr 1 thru Jun 30, 2020	To Date
Total Projected Budget from All Sources	N/A	\$1,940,000.00
Total Budget	\$0.00	\$1,940,000.00
Total Obligated	\$0.00	\$1,940,000.00
Total Funds Drawdown	\$0.00	\$1,940,000.00
Program Funds Drawdown	\$0.00	\$1,940,000.00
Program Income Drawdown	\$0.00	\$0.00
Program Income Received	\$0.00	\$0.00
Total Funds Expended	\$0.00	\$1,940,000.00
4321 Associates, LLC	\$0.00	\$1,940,000.00
Most Impacted and Distressed Expended	\$0.00	\$0.00
Match Contributed	\$0.00	\$0.00

Activity Description:

Piggyback funding for Autumn Chase Apartments in East Baton Rouge Parish

Location Description:

East Baton Rouge Parish, LA

Activity Progress Narrative:

No APA necessary, there were no expenditures in this quarter.

Accomplishments Performance Measures

	This Report Period	Cumulative Actual Total / Expected
	Total	Total
# of Properties	0	0/1
	This Report Period	Cumulative Actual Total / Expected
	Total	Total



# of Housing Units	0	0/207
# of Multifamily Units	0	0/207

	This Report Period		Cumula	Cumulative Actual Total / Expected			
	Low	Mod	Total	Low	Mod	Total	Low/Mod
# of Households	0	0	0	0/207	0/0	0/207	0
# Renter Households	0	0	0	0/207	0/0	0/207	0

Activity Locations

No Activity Locations found.

Other Funding Sources Budgeted - Detail No Other Match Funding Sources Found

Other Funding Sources

No Other Funding Sources Found Total Other Funding Sources



Grantee Activity Number: Activity Title:

36RHML1601 - Esplanade Esplanade - 36RHML1601

Activitiy Category:

Affordable Rental Housing

Project Number: 3082

Projected Start Date: 01/01/2014

Benefit Type: Direct Benefit (Households)

National Objective: Low/Mod

Activity Status: Completed Project Title: Affordable Rental Housing Program Projected End Date: 10/12/2016 Completed Activity Actual End Date:

Responsible Organization:

GCHP-Esplanade LLC

Overall	Apr 1 thru Jun 30, 2020	To Date
Total Projected Budget from All Sources	N/A	\$1,749,104.03
Total Budget	\$0.00	\$1,749,104.03
Total Obligated	\$0.00	\$1,749,104.03
Total Funds Drawdown	\$0.00	\$1,749,104.03
Program Funds Drawdown	\$0.00	\$1,749,104.03
Program Income Drawdown	\$0.00	\$0.00
Program Income Received	\$0.00	\$0.00
Total Funds Expended	\$0.00	\$1,749,104.03
GCHP-Esplanade LLC	\$0.00	\$1,749,104.03
Most Impacted and Distressed Expended	\$0.00	\$0.00
Match Contributed	\$0.00	\$0.00

Activity Description:

40 unit rehab (100% affordable) in New Orleans with 20 units set-aside for people experiencing homelessness.

Location Description:

3525 Esplanade Ave., New Orleans, LA 70119

Activity Progress Narrative:

No APA necessary, there were no expenditures in this quarter.

	This Report Period	Cumulative Actual Total / Expected
	Total	Total
# of Properties	0	0/1
	This Report Period	Cumulative Actual Total / Expected
	Total	Total



# of Housing Units	0	0/40
# of Multifamily Units	0	0/40

	This Report Period		Cumula	Cumulative Actual Total / Expected			
	Low	Mod	Total	Low	Mod	Total	Low/Mod
# of Households	0	0	0	0/40	0/0	0/40	0
# Renter Households	0	0	0	0/40	0/0	0/40	0

Activity Locations

No Activity Locations found.

Other Funding Sources Budgeted - Detail No Other Match Funding Sources Found

Other Funding Sources

No Other Funding Sources Found Total Other Funding Sources Amount

Community Development Systems Disaster Recovery Grant Reporting System (DRGR)



Activitiy Category:

Affordable Rental Housing Project Number: 3082 Projected Start Date:

03/01/2017

Benefit Type: Direct Benefit (Households)

National Objective: Low/Mod

Activity Status: Under Way Project Title: Affordable Rental Housing Program Projected End Date: 06/30/2020 Completed Activity Actual End Date:

Responsible Organization:

On Iberville Phase V, LLC

Overall	Apr 1 thru Jun 30, 2020	To Date
Total Projected Budget from All Sources	N/A	\$1,000,000.00
Total Budget	\$0.00	\$1,000,000.00
Total Obligated	\$0.00	\$1,000,000.00
Total Funds Drawdown	\$0.00	\$1,000,000.00
Program Funds Drawdown	\$0.00	\$1,000,000.00
Program Income Drawdown	\$0.00	\$0.00
Program Income Received	\$0.00	\$0.00
Total Funds Expended	\$0.00	\$1,000,000.00
On Iberville Phase V, LLC	\$0.00	\$1,000,000.00
Most Impacted and Distressed Expended	\$0.00	\$0.00
Match Contributed	\$0.00	\$0.00

Activity Description:

Developments with Project Based Section 8 for at least 100% of the units or federally funded (such as USDA, HUD, or PHA) rental subsidy for at least 60% of units Developments with Project Based Section 8 for at least 60% of the units or federally funded (such as USDA, HUD, or PHA) rental subsidy for at least 40% of units Developments with Project Based Section 8 for at least 30% of the units or federally funded (such as USDA, HUD, or PHA) rental subsidy for at least 20% of units

Location Description:

302 Marais Street, New Orleans, La 70112

Activity Progress Narrative:

No APA necessary, there were no expenditures in this quarter.



Accomplishments Performance Measures

	This Report Period	Cumulative Actual Total / Expected
	Total	Total
# of Properties	0	0/1
	This Report Period	Cumulative Actual Total / Expected
	Total	Total
# of Housing Units	0	0/80
# of Multifamily Units	0	0/0
# of Singlefamily Units	0	0/80

Beneficiaries Performance Measures

		This Report Period		Cumula	Cumulative Actual Total / Expected		
	Low	Mod	Total	Low	Mod	Total	Low/Mod
# of Households	0	0	0	0/40	0/0	0/80	0
# Renter Households	0	0	0	0/40	0/0	0/80	0

Activity Locations

No Activity Locations found.

Other Funding Sources Budgeted - Detail

No Other Match Funding Sources Found

Other Funding Sources

No Other Funding Sources Found Total Other Funding Sources



Activitiy Category:

Affordable Rental Housing **Project Number:** 3082 **Projected Start Date:**

03/01/2017

Benefit Type: Direct Benefit (Households)

National Objective: Low/Mod

Activity Status: Under Way Project Title: Affordable Rental Housing Program Projected End Date: 06/30/2020 Completed Activity Actual End Date:

Responsible Organization:

On Iberville Phase VI, LLC

Overall	Apr 1 thru Jun 30, 2020	To Date
Total Projected Budget from All Sources	N/A	\$1,000,000.00
Total Budget	\$0.00	\$1,000,000.00
Total Obligated	\$0.00	\$1,000,000.00
Total Funds Drawdown	\$0.00	\$1,000,000.00
Program Funds Drawdown	\$0.00	\$1,000,000.00
Program Income Drawdown	\$0.00	\$0.00
Program Income Received	\$0.00	\$0.00
Total Funds Expended	\$0.00	\$1,000,000.00
On Iberville Phase VI, LLC	\$0.00	\$1,000,000.00
Most Impacted and Distressed Expended	\$0.00	\$0.00
Match Contributed	\$0.00	\$0.00

Activity Description:

Developments with Project Based Section 8 for at least 100% of the units or federally funded (such as USDA, HUD, or PHA) rental subsidy for at least 60% of units Developments with Project Based Section 8 for at least 60% of the units or federally funded (such as USDA, HUD, or PHA) rental subsidy for at least 40% of units Developments with Project Based Section 8 for at least 30% of the units or federally funded (such as USDA, HUD, or PHA) rental subsidy for at least 20% of units

Location Description:

301 Marais Street, New Orleans, La 70112

Activity Progress Narrative:

No APA necessary, there were no expenditures in this quarter.



Accomplishments Performance Measures

	This Report Period	Cumulative Actual Total / Expected
	Total	Total
# of Properties	0	0/3
	This Report Period	Cumulative Actual Total / Expected
	Total	Total
# of Housing Units	0	0/50
# of Multifamily Units	0	0/0
# of Singlefamily Units	0	0/50

Beneficiaries Performance Measures

		This Report Period		Cumula	Cumulative Actual Total / Expected		
	Low	Mod	Total	Low	Mod	Total	Low/Mod
# of Households	0	0	0	0/47	0/0	0/50	0
# Renter Households	0	0	0	0/47	0/0	0/50	0

Activity Locations

No Activity Locations found.

Other Funding Sources Budgeted - Detail

No Other Match Funding Sources Found

Other Funding Sources

No Other Funding Sources Found Total Other Funding Sources



38RHML1602 - Catholic Charities Catholic Charities - 38RHML1602

Activitiy Category:

Affordable Rental Housing

Project Number:

3082

Projected Start Date: 10/01/2012

Benefit Type: Direct Benefit (Households)

National Objective: Low/Mod

Activity Status: Completed Project Title: Affordable Rental Housing Program Projected End Date: 03/07/2013 Completed Activity Actual End Date: 03/07/2013 Responsible Organization: Catholic Charities

Overall	Apr 1 thru Jun 30, 2020	To Date
Total Projected Budget from All Sources	N/A	\$5,375.79
Total Budget	\$0.00	\$5,375.79
Total Obligated	\$0.00	\$5,375.79
Total Funds Drawdown	\$0.00	\$5,375.79
Program Funds Drawdown	\$0.00	\$5,375.79
Program Income Drawdown	\$0.00	\$0.00
Program Income Received	\$0.00	\$0.00
Total Funds Expended	\$0.00	\$5,375.79
Catholic Charities	\$0.00	\$5,375.79
Mir, Fox, & Rodriguez	\$0.00	\$0.00
Most Impacted and Distressed Expended	\$0.00	\$0.00
Match Contributed	\$0.00	\$0.00

Activity Description:

Assisting in homelessness prevention for Hurricane Isaac victimes within Gustav/Ike parishes as approved in APA 18

Location Description:

Mainly Plaquemines Parish

Activity Progress Narrative:

No APA necessary, there were no expenditures in this quarter.

Accomplishments Performance Measures



		This Report Period		Cumula	Cumulative Actual Total / Expected		
	Low	Mod	Total	Low	Mod	Total	Low/Mod
# of Households	0	0	0	24/0	5/40	31/40	93.55
# Renter Households	0	0	0	24/0	5/40	31/40	93.55

Activity Locations

No Activity Locations found.

Other Funding Sources Budgeted - Detail

No Other Match Funding Sources Found

Other Funding Sources No Other Funding Sources Found Total Other Funding Sources



44RPGS1501 - Sacred Heart Sacred Heart - St. Bernard

Activitiy Category:

Affordable Rental Housing

Project Number:

3082

Projected Start Date: 11/01/2016

Benefit Type: Direct Benefit (Households)

National Objective: Low/Mod

Activity Status:

Under Way **Project Title:** Affordable Rental Housing Program **Projected End Date:** 06/30/2020 **Completed Activity Actual End Date:**

Responsible Organization:

Sacred Heart at St. Bernard LLC

Overall	Apr 1 thru Jun 30, 2020	To Date
Total Projected Budget from All Sources	N/A	\$310,000.00
Total Budget	\$0.00	\$310,000.00
Total Obligated	\$0.00	\$310,000.00
Total Funds Drawdown	\$0.00	\$310,000.00
Program Funds Drawdown	\$0.00	\$310,000.00
Program Income Drawdown	\$0.00	\$0.00
Program Income Received	\$0.00	\$0.00
Total Funds Expended	\$0.00	\$310,000.00
Sacred Heart at St. Bernard LLC	\$0.00	\$310,000.00
Most Impacted and Distressed Expended	\$0.00	\$0.00
Match Contributed	\$0.00	\$0.00

Activity Description:

New Construction/ Historic Rehab of 53 units of mixed income housing. 41 units designated for housholds between 50-60% AMI, and 3 units designated for households less than 20% AMI and 9 market rate units.

Location Description:

1720 St. Bernard Avenue New Orleans, LA 70116

Activity Progress Narrative:

No APA necessary, there were no expenditures in this quarter.

	This Report Period	Cumulative Actual Total / Expected
	Total	Total
# of Housing Units	0	0/53
# of Multifamily Units	0	0/0
# of Singlefamily Units	0	0/53



	This Report Period		Cumula	Cumulative Actual Total / Expected			
	Low	Mod	Total	Low	Mod	Total	Low/Mod
# of Households	0	0	0	0/44	0/0	0/53	0
# Renter Households	0	0	0	0/44	0/0	0/53	0

Activity Locations

No Activity Locations found.

Other Funding Sources Budgeted - Detail

No Other Match Funding Sources Found

Other Funding Sources No Other Funding Sources Found

Total Other Funding Sources



47RPGS1501

Activitiy Category:

Affordable Rental Housing

Project Number: 3082

Projected Start Date: 04/13/2018

Benefit Type: Direct Benefit (Households)

National Objective: Low/Mod

Central Crossing Development

Activity Status:

Under Way **Project Title:** Affordable Rental Housing Program **Projected End Date:** 04/13/2022 **Completed Activity Actual End Date:**

Responsible Organization:

St. James Parish

Overall	Apr 1 thru Jun 30, 2020	To Date
Total Projected Budget from All Sources	N/A	\$600,000.00
Total Budget	\$0.00	\$600,000.00
Total Obligated	\$0.00	\$600,000.00
Total Funds Drawdown	\$0.00	\$600,000.00
Program Funds Drawdown	\$0.00	\$600,000.00
Program Income Drawdown	\$0.00	\$0.00
Program Income Received	\$0.00	\$0.00
Total Funds Expended	\$0.00	\$600,000.00
St. James Parish	\$0.00	\$600,000.00
Most Impacted and Distressed Expended	\$0.00	\$0.00
Match Contributed	\$0.00	\$0.00

Activity Description:

St. James Parish Housing Authority subsidy

Location Description:

Lat. 30.072653, Long. -90.886010

Activity Progress Narrative:

No APA necessary, there were no expenditures in this quarter.

	This Report Period	Cumulative Actual Total / Expected
	Total	Total
# of Properties	0	0/36
	This Report Period	Cumulative Actual Total / Expected
	Total	Total



# of Housing Units	0	0/36
# of Multifamily Units	0	0/36

		This Report Period		Cumula	Cumulative Actual Total / Expected		
	Low	Mod	Total	Low	Mod	Total	Low/Mod
# of Households	0	0	0	0/0	0/0	0/36	0
# Renter Households	0	0	0	0/0	0/0	0/36	0

Activity Locations

No Activity Locations found.

Other Funding Sources Budgeted - Detail No Other Match Funding Sources Found

Other Funding Sources

No Other Funding Sources Found Total Other Funding Sources Amount

Community Development Systems Disaster Recovery Grant Reporting System (DRGR)



55RHPP1502 - Disaster Infill Housing Top 5 - Disaster Infill Housing

Activitiy Category:

Affordable Rental Housing

Project Number:

3082

Projected Start Date: 07/15/2013

Benefit Type: Direct Benefit (Households)

National Objective:

Activity Status:

Under Way **Project Title:** Affordable Rental Housing Program **Projected End Date:** 06/30/2020 **Completed Activity Actual End Date:**

Responsible Organization:

Terrebonne Parish

Overall	Apr 1 thru Jun 30, 2020	To Date
Total Projected Budget from All Sources	N/A	\$3,853,460.84
Total Budget	\$0.00	\$3,853,460.84
Total Obligated	\$438,027.62	\$3,853,460.84
Total Funds Drawdown	\$300,773.43	\$3,582,646.05
Program Funds Drawdown	\$300,773.43	\$3,582,646.05
Program Income Drawdown	\$0.00	\$0.00
Program Income Received	\$0.00	\$0.00
Total Funds Expended	\$300,773.43	\$3,582,646.05
Terrebonne Parish	\$300,773.43	\$3,582,646.05
Most Impacted and Distressed Expended	\$0.00	\$0.00
Match Contributed	\$0.00	\$0.00

Activity Description:

The Infill Housing Program in Terrebonne Parish is to revitalize communities damaged by Hurricanes Gustav/Ike, eliminate the blight of vacant properties, and increase the availability of affordable rental housing for low to moderate income persons. This will be accomplished by partnering with the non-profits to construct new housing units on vacant parcels or rehab vacant housing units on scattered sites.

Location Description:

2 Completed To Date: 262 T. Leigh Drive, Houma, LA 303 A Merrill Dr, Houma, LA

Activity Progress Narrative:

Funds were for consultant help for ARP lien releases.

	This Report Period	Cumulative Actual Total / Expected
	Total	Total
# of Properties	0	19/19



75193

895661/79000

	This Report Period	Cumulative Actual Total / Expected
	Total	Total
# of Housing Units	0	49/19
# of Multifamily Units	0	2/0
# of Singlefamily Units	0	47/19

Beneficiaries Performance Measures

		This Report Period		Cumula	Cumulative Actual Total / Expected			
	Low	Mod	Total	Low	Mod	Total	Low/Mod	
# of Households	0	0	0	38/0	0/19	49/19	77.55	
# Renter Households	0	0	0	38/0	0/19	49/19	77.55	

Activity Locations

No Activity Locations found.

Other Funding Sources Budgeted - Detail No Other Match Funding Sources Found

Other Funding Sources

No Other Funding Sources Found Total Other Funding Sources



57RHPS1501 - James A. Herod Apts 2 James A. Herod Apartments 2 (RHPS)

Activitiy Category:

Affordable Rental Housing

Project Number:

3082

Projected Start Date: 07/01/2010

Benefit Type: Direct Benefit (Households)

National Objective: Low/Mod

Activity Status: Completed Project Title: Affordable Rental Housing Program Projected End Date: 12/11/2017 Completed Activity Actual End Date:

Responsible Organization:

James A. Herod Apartments, Inc.

Overall	Apr 1 thru Jun 30, 2020	To Date
Total Projected Budget from All Sources	N/A	\$1,743,040.00
Total Budget	\$0.00	\$1,743,040.00
Total Obligated	\$0.00	\$1,743,040.00
Total Funds Drawdown	\$0.00	\$1,743,040.00
Program Funds Drawdown	\$0.00	\$1,743,040.00
Program Income Drawdown	\$0.00	\$0.00
Program Income Received	\$0.00	\$0.00
Total Funds Expended	\$0.00	\$1,743,040.00
James A. Herod Apartments, Inc.	\$0.00	\$1,743,040.00
Most Impacted and Distressed Expended	\$0.00	\$0.00
Match Contributed	\$0.00	\$0.00

Activity Description:

James A. Herod Apartments 2 housing development in Vermilion Parish

Location Description:

Vermilion Parish

Activity Progress Narrative:

No APA necessary, there were no expenditures in this quarter.

	This Report Period	Cumulative Actual Total / Expected
	Total	Total
# of Properties	0	5/1
Activity funds eligible for DREF	0	435759/44103



	This Report Period	Cumulative Actual Total / Expected
	Total	Total
# of Housing Units	0	10/12
# of Multifamily Units	0	10/12

		This Report Per	riod	Cumula	ative Actual Tota	I / Expected	
	Low	Mod	Total	Low	Mod	Total	Low/Mod
# of Households	0	0	0	6/4	7/8	14/12	92.86
# Renter Households	0	0	0	6/4	7/8	14/12	92.86

Activity Locations

No Activity Locations found.

Other Funding Sources Budgeted - Detail

No Other Match Funding Sources Found

Other Funding Sources

No Other Funding Sources Found Total Other Funding Sources



65RHML1604 - Options Foundation Options Foundation (RHML)

Activitiy Category:	Activity Status:
Affordable Rental Housing	Completed
Project Number:	Project Title:
3082	Affordable Rental Housing Program
Projected Start Date:	Projected End Date:
09/10/2013	08/20/2018
Benefit Type: Direct Benefit (Households)	Completed Activity Actual End Date:
National Objective:	Responsible Organization:
Low/Mod	Options Foundation, Inc.

Overall	Apr 1 thru Jun 30, 2020	To Date
Total Projected Budget from All Sources	N/A	\$500,000.00
Total Budget	\$0.00	\$500,000.00
Total Obligated	\$0.00	\$500,000.00
Total Funds Drawdown	\$0.00	\$500,000.00
Program Funds Drawdown	\$0.00	\$500,000.00
Program Income Drawdown	\$0.00	\$0.00
Program Income Received	\$0.00	\$0.00
Total Funds Expended	\$0.00	\$386,496.75
Options Foundation, Inc.	\$0.00	\$386,496.75
Most Impacted and Distressed Expended	\$0.00	\$0.00
Match Contributed	\$0.00	\$0.00

Activity Description:

Funds will be used for the operational costs incurred by two facilities, Villa Care and Options for Ascension ensuring the facilities will remain open to provide housing and services to disabled homeless and mentally impaired.

Location Description:

Villa Care, 2624 Toulon Ave.BRLA and Options for Ascension, 101 Memorial Dr. Donaldsonville, LA

Activity Progress Narrative:

No APA necessary, there were no expenditures in this quarter.

	This Report Period	Cumulative Actual Total / Expected
	Total	Total
# of Properties	0	0/0



	This	This Report Period		Cumulative Actual Total / Expected			
	Low	Mod	Total	Low	Mod	Total	Low/Mod
# of Households	0	0	0	24/0	24/0	49/0	97.96
# Renter Households	0	0	0	24/0	24/0	49/0	97.96

Activity Locations

No Activity Locations found.

Other Funding Sources Budgeted - Detail

No Other Match Funding Sources Found

Other Funding Sources No Other Funding Sources Found Total Other Funding Sources



65RHPS1502 - Pan American Pan American - 65RHPS1502

Activitiy Category:

Affordable Rental Housing **Project Number:**

3082 Projected Start Date:

05/14/2015 Benefit Type: Direct Benefit (Households)

National Objective: Low/Mod

Activity Status:

Completed **Project Title:** Affordable Rental Housing Program **Projected End Date:** 01/25/2017 **Completed Activity Actual End Date:**

Responsible Organization:

Pan American Engineers Inc

Overall	Apr 1 thru Jun 30, 2020	To Date
Total Projected Budget from All Sources	N/A	\$16,165.00
Total Budget	\$0.00	\$16,165.00
Total Obligated	\$0.00	\$16,165.00
Total Funds Drawdown	\$0.00	\$16,165.00
Program Funds Drawdown	\$0.00	\$16,165.00
Program Income Drawdown	\$0.00	\$0.00
Program Income Received	\$0.00	\$0.00
Total Funds Expended	\$0.00	\$16,165.00
Pan American Engineers Inc	\$0.00	\$16,165.00
Most Impacted and Distressed Expended	\$0.00	\$0.00
Match Contributed	\$0.00	\$0.00

Activity Description:

This is for project delivery costs for the State - Affordable Rental (ARP) program.

Location Description:

Across Louisiana

Activity Progress Narrative:

No APA necessary, there were no expenditures in this quarter.

	This Report Period	Cumulative Actual Total / Expected
	Total	Total
# of Properties	0	0/0
Activity funds eligible for DREF	0	4041/12150



	This Report Period	Cumulative Actual Total / Expected
	Total	Total
# of Housing Units	0	0/0
# of Multifamily Units	0	0/0
# of Singlefamily Units	0	0/0

		This Report Period		Cumula	Cumulative Actual Total / Expected		
	Low	Mod	Total	Low	Mod	Total	Low/Mod
# of Households	0	0	0	0/0	0/0	0/0	0
# Renter Households	0	0	0	0/0	0/0	0/0	0

Activity Locations

No Activity Locations found.

Other Funding Sources Budgeted - Detail

No Other Match Funding Sources Found

Other Funding Sources

No Other Funding Sources Found Total Other Funding Sources



65RHPS1503 - Gordon Arata Gordon Arata - 65RHPS1503

Activitiy Category:

Affordable Rental Housing

Project Number: 3082

Projected Start Date: 09/30/2016

Benefit Type: Direct Benefit (Households)

National Objective: Low/Mod

Activity Status: Completed Project Title: Affordable Rental Housing Program Projected End Date: 12/12/2017 Completed Activity Actual End Date:

Responsible Organization:

Gordon, Arata, Mccollam, Duplantis & Eagan, LLP

Overall	Apr 1 thru Jun 30, 2020	To Date
Total Projected Budget from All Sources	N/A	\$4,356.75
Total Budget	\$0.00	\$4,356.75
Total Obligated	\$0.00	\$4,356.75
Total Funds Drawdown	\$0.00	\$4,356.75
Program Funds Drawdown	\$0.00	\$4,356.75
Program Income Drawdown	\$0.00	\$0.00
Program Income Received	\$0.00	\$0.00
Total Funds Expended	\$0.00	\$10,558.25
Gordon, Arata, Mccollam, Duplantis & Eagan, LLP	\$0.00	\$10,558.25
Most Impacted and Distressed Expended	\$0.00	\$0.00
Match Contributed	\$0.00	\$0.00

Activity Description:

Legal services

Location Description:

Activity Progress Narrative:

No APA necessary, there were no expenditures in this quarter.

	This Report Period	Cumulative Actual Total / Expected
	Total	Total
# of Properties	0	0/0
Activity funds eligible for DREF	0	0/0



	This Report Period			Cumulative Actual Total / Expected				
	Low	Mod	Total	Low	Mod	Total	Low/Mod	
# of Households	0	0	0	0/0	0/0	0/0	0	
Activity Locations								
No Activity Locations found.								

Other Funding Sources Budgeted - Detail No Other Match Funding Sources Found

Other Funding Sources

No Other Funding Sources Found Total Other Funding Sources



65RHSD1201 - Soft Second Mortgage Program

Activity Title:

Soft Second Mortgage Program - 65RHSD1201

Activitiy Category:

Homeownership Assistance to low- and moderate-income **Project Number:**

3082

Projected Start Date: 04/17/2018

Benefit Type: Direct Benefit (Households)

National Objective: Low/Mod

Activity Status: Under Way Project Title: Affordable Rental Housing Program Projected End Date: 06/30/2020

Completed Activity Actual End Date:

Responsible Organization:

Louisiana Housing Corporation

Overall	Apr 1 thru Jun 30, 2020	To Date
Total Projected Budget from All Sources	N/A	\$5,104,455.18
Total Budget	\$0.00	\$5,104,455.18
Total Obligated	\$0.00	\$5,104,455.18
Total Funds Drawdown	\$731,772.38	\$3,532,891.78
Program Funds Drawdown	\$731,772.38	\$3,532,891.78
Program Income Drawdown	\$0.00	\$0.00
Program Income Received	\$0.00	\$0.00
Total Funds Expended	\$731,772.38	\$3,532,891.78
Louisiana Housing Corporation	\$731,772.38	\$3,532,891.78
Most Impacted and Distressed Expended	\$0.00	\$0.00
Match Contributed	\$0.00	\$0.00

Activity Description:

The objective of the Soft Second Mortgage Program is to increase homeownership and foster neighborhood revitalization in Gustav/Ike designated disaster parishes.

Location Description:

Properties located in the 53 designated Gustav-Ike Parishes

Activity Progress Narrative:

Assistance to help families obtain homownership with down-payments and closing costs.

Accomplishments Performance Measures



	Tł	This Report Period		Cumulative	Cumulative Actual Total / Expected		
	Low	Mod	Total	Low	Mod	Total	Low/Mod
# of Households	2	21	23	33/0	45/116	78/116	100.00
# Owner Households	2	21	23	33/0	45/116	78/116	100.00

Activity Locations

No Activity Locations found.

Other Funding Sources Budgeted - Detail

No Other Match Funding Sources Found

Other Funding Sources No Other Funding Sources Found Total Other Funding Sources



Grantee Activity Number: Activity Title:

65RPGS1501 - Compass Group 65RPGS1501 - Compass Group

Activitiy Category:

Affordable Rental Housing **Project Number:**

3082

Projected Start Date: 01/01/2010

Benefit Type: Direct Benefit (Households)

National Objective: Low/Mod

Activity Status:

Under Way **Project Title:** Affordable Rental Housing Program **Projected End Date:** 09/04/2021 **Completed Activity Actual End Date:**

Responsible Organization:

The Compass Group, LLC

Overall	Apr 1 thru Jun 30, 2020	To Date
Total Projected Budget from All Sources	N/A	\$243,451.00
Total Budget	\$0.00	\$243,451.00
Total Obligated	\$0.00	\$243,451.00
Total Funds Drawdown	\$677.50	\$148,840.40
Program Funds Drawdown	\$677.50	\$148,840.40
Program Income Drawdown	\$0.00	\$0.00
Program Income Received	\$0.00	\$0.00
Total Funds Expended	\$677.50	\$148,840.40
The Compass Group, LLC	\$677.50	\$148,840.40
Most Impacted and Distressed Expended	\$0.00	\$0.00
Match Contributed	\$0.00	\$0.00

Activity Description:

This is for program delivery for the Gustav/Ike Piggyback program.

Location Description:

Throughout the state.

Activity Progress Narrative:

Request for program delivery payments.

	This Report Period	Cumulative Actual Total / Expected
	Total	Total
# of Properties	0	0/0
Activity funds eligible for DREF	169	32723/60862



	This Report Period	Cumulative Actual Total / Expected
	Total	Total
# of Housing Units	0	0/0
# of Multifamily Units	0	0/0
# of Singlefamily Units	0	0/0

		This Report Period		Cumula	Cumulative Actual Total / Expected		
	Low	Mod	Total	Low	Mod	Total	Low/Mod
# of Households	0	0	0	0/0	0/0	0/0	0
# Renter Households	0	0	0	0/0	0/0	0/0	0

Activity Locations

No Activity Locations found.

Other Funding Sources Budgeted - Detail

No Other Match Funding Sources Found

Other Funding Sources

No Other Funding Sources Found Total Other Funding Sources



Activity Title:

65RPHS1501 - Pub House - La House Council

La House Council - Pub House - 65RPHS1501

Activitiy Category:	Activity Status:
Affordable Rental Housing	Completed
Project Number:	Project Title:
3082	Affordable Rental Housing Program
Projected Start Date:	Projected End Date:
01/01/2010	12/10/2014
Benefit Type: Direct Benefit (Households)	Completed Activity Actual End Date:
National Objective:	Responsible Organization:
Low/Mod	Louisiana Housing Council

Overall	Apr 1 thru Jun 30, 2020	To Date
Total Projected Budget from All Sources	N/A	\$1,598,235.05
Total Budget	\$0.00	\$1,598,235.05
Total Obligated	\$0.00	\$1,598,235.05
Total Funds Drawdown	\$0.00	\$1,598,235.05
Program Funds Drawdown	\$0.00	\$1,598,235.05
Program Income Drawdown	\$0.00	\$0.00
Program Income Received	\$0.00	\$0.00
Total Funds Expended	\$0.00	\$1,598,235.05
Louisiana Housing Council	\$0.00	\$1,598,235.05
Most Impacted and Distressed Expended	\$0.00	\$0.00
Match Contributed	\$0.00	\$0.00

Activity Description:

To provide compensation for out-of-pocket expenses for 32 public housing authorities in Louisiana

Location Description:

Throughout Louisiana

Activity Progress Narrative:

No APA necessary, there were no expenditures in this quarter.

	This Report Period	Cumulative Actual Total / Expected
	Total	Total
# of Properties	0	0/0



	This Report Period	Cumulative Actual Total / Expected
	Total	Total
# of Housing Units	0	0/0

	This Report Period		Cumula	Cumulative Actual Total / Expected			
	Low	Mod	Total	Low	Mod	Total	Low/Mod
# of Households	0	0	0	0/0	0/0	0/0	0
# Renter Households	0	0	0	0/0	0/0	0/0	0

Activity Locations

No Activity Locations found.

Other Funding Sources Budgeted - Detail

No Other Match Funding Sources Found

Other Funding Sources No Other Funding Sources Found Total Other Funding Sources Amount

Project # / 3083 / Agriculture

Grantee Activity Number:	65AFLG1000 - LMI - Farm Recovery Loan & Grant			
Activity Title:	Farm Recovery Loan & Grant - LMI - 65AFLG1000			
Activitiy Category:	Activity Status:			
Econ. development or recovery activity that cre	ates/retains Completed			
Project Number:	Project Title:			
3083	Agriculture			
Projected Start Date:	Projected End Date:			
03/19/2009	02/14/2017			
Benefit Type: N/A	Completed Activity Actual End Date:			
National Objective:	Responsible Organization:			
Low/Mod	Louisiana Department of Agriculture and Forestry			

Overall	Apr 1 thru Jun 30, 2020	To Date
Total Projected Budget from All Sources	N/A	\$16,737,323.43
Total Budget	\$0.00	\$16,737,323.43
Total Obligated	\$0.00	\$16,737,323.43
Total Funds Drawdown	\$0.00	\$16,737,323.43
Program Funds Drawdown	\$0.00	\$16,737,323.43
Program Income Drawdown	\$0.00	\$0.00



Program Income Received	\$0.00	\$0.00
Total Funds Expended	\$0.00	\$16,737,323.45
Louisiana Department of Agriculture and Forestry	\$0.00	\$16,737,323.45
Most Impacted and Distressed Expended	\$0.00	\$0.00
Match Contributed	\$0.00	\$0.00

Activity Description:

This program, which will be available in all of Louisiana's declared parishes, will use flexible low interest loans to provide capital financial assistance to agri-businesses that meet the program guidelines and criteria as defined by the Authority. With a limited amount of funds available for this program, agribusinesses must be able to demonstrate how they contribute to the local and regional economy in the area where they apply for the program. Agri-businesses must provide jobs not only to their own business, but support, retain and create jobs locally; and, it must be determined to have a viable business operation in a post-storm economy meeting the guidelines shown below. The program will provide loan requests of up to \$250,000 per entity with flexible repayment terms of up to ten years.

Location Description:

Producers in Louisiana that suffered 2008 farm losses due to either Hurricane Gustav or Ike and whose losses have not been fully remediated by other USDA insurance, or other disaster programs.

Activity Progress Narrative:

No APA necessary, there were no expenditures in this quarter.

Accomplishments Performance Measures

	This Report Period	Cumulative Actual Total / Expected
	Total	Total
# of Businesses	0	1025/1029

Beneficiaries Performance Measures

	Th	This Report Period		Cumulative	Cumulative Actual Total / Expected		
	Low	Mod	Total	Low	Mod	Total	Low/Mod%
# of Permanent Jobs Created	0	0	0	435/0	4152/0	4587/0	100.00
# of Permanent Jobs	0	0	0	0/0	0/2058	3865/3865	0.00

Activity Locations

No Activity Locations found.

Other Funding Sources Budgeted - Detail

No Other Match Funding Sources Found

Other Funding Sources

No Other Funding Sources Found Total Other Funding Sources



65AFLG1000 - UN - Farm Recovery Loan & Grant

Activity Title:

Farm Recovery Loan & Grant - UN - 65AFLG1000

Activitiy	Category:
-----------	-----------

Econ. development or recovery activity that creates/retains **Project Number:** 3083 **Projected Start Date:**

03/19/2009 Benefit Type: N/A

National Objective: Urgent Need

Activity Status: Completed Project Title: Agriculture Projected End Date: 02/14/2017 Completed Activity Actual End Date:

Responsible Organization:

Louisiana Department of Agriculture and Forestry

Overall	Apr 1 thru Jun 30, 2020	To Date
Total Projected Budget from All Sources	N/A	\$22,616,924.60
Total Budget	\$0.00	\$22,616,924.60
Total Obligated	\$0.00	\$22,616,924.60
Total Funds Drawdown	\$0.00	\$22,616,924.60
Program Funds Drawdown	\$0.00	\$22,616,924.60
Program Income Drawdown	\$0.00	\$0.00
Program Income Received	\$0.00	\$0.00
Total Funds Expended	\$0.00	\$22,616,924.60
Louisiana Department of Agriculture and Forestry	\$0.00	\$22,616,924.60
Most Impacted and Distressed Expended	\$0.00	\$0.00
Match Contributed	\$0.00	\$0.00

Activity Description:

See Activity Description for Farm Recovery Loan & Grant - LMI (AFLG).

Location Description:

Producers in Louisiana that suffered 2008 farm losses due to either Hurricane Gustav or Ike and whose losses have not been fully remediated by other USDA insurance, or other disaster programs.

Activity Progress Narrative:

No APA necessary, there were no expenditures in this quarter.

	This Report Period	Cumulative Actual Total / Expected
	Total	Total
# of Businesses	0	1769/0



	Th	This Report Period		Cumulative	Cumulative Actual Total / Expected		
	Low	Mod	Total	Low	Mod	Total	Low/Mod%
# of Permanent Jobs Created	0	0	0	0/0	525/0	1628/0	32.25

Activity Locations

No Activity Locations found.

Other Funding Sources Budgeted - Detail

No Other Match Funding Sources Found

Other Funding Sources No Other Funding Sources Found Total Other Funding Sources



Grantee Activity Number:

Activity Title:

65AGBR1000 - LMI - Agri-business Recovery Loans Agri-business Recovery Loans - 65AGBR1000 -LMI

Activitiy Category:	Activity Status:
Econ. development or recovery activity that creates/retains	Completed
Project Number:	Project Title:
3083	Agriculture
Projected Start Date:	Projected End Date:
03/19/2009	07/20/2016
Benefit Type: N/A	Completed Activity Actual End Date:
National Objective:	Responsible Organization:
Low/Mod	Louisiana Department of Agriculture and Forestry

Overall	Apr 1 thru Jun 30, 2020	To Date
Total Projected Budget from All Sources	N/A	\$5,392,139.60
Total Budget	\$0.00	\$5,392,139.60
Total Obligated	\$0.00	\$5,392,139.60
Total Funds Drawdown	\$0.00	\$5,392,139.60
Program Funds Drawdown	\$0.00	\$5,392,139.60
Program Income Drawdown	\$0.00	\$0.00
Program Income Received	\$0.00	\$0.00
Total Funds Expended	\$0.00	\$5,392,139.60
Louisiana Department of Agriculture and Forestry	\$0.00	\$5,392,139.60
Most Impacted and Distressed Expended	\$0.00	\$0.00
Match Contributed	\$0.00	\$0.00

Activity Description:

This program will use flexible low interest loans to provide capital financial assistance to agri-businesses that meet the program guidelines and criteria as defined by the Louisiana Office of Community Development, Disaster Recovery Unit and Louisiana Recovery Authority. Agri-businesses must be able to demonstrate how they contribute to the local and regional economy in the area where they apply for the program. Agri-businesses must provide jobs not only to their own business, but support, retain and create jobs locally; and it must be determined to have a viable business operation in a post-storm economy. The program will provide loan requests of up to \$250,000 per entity with flexible repayment terms of up to ten years. Parishes will be grouped into eight geographical regions with \$10 million made available to the regions based on each region's proportional share of agriculture losses. Agri-businesses, some of which include aerial applicators, licensed commercial crop storage facilities and elevators, cotton gins, ground chemical applicators, custom harvesters, farm supplies merchant wholesalers, agriculture management consultants, rice dryers, Restricted Use Pesticide dealers, and veterinarians engaged in large animal or farm related veterinary activities, are defined as individuals or organizations that provide support activities, products, or services directly to agriculture producers.

Location Description:

Agri-businesses in all Louisiana Parishes.



Activity Progress Narrative:

No APA necessary, there were no expenditures in this quarter.

Accomplishments Performance Measures

	This Report Period	Cumulative Actual Total / Expected
	Total	Total
# of Businesses	0	58/59

Beneficiaries Performance Measures

	Th	is Report Period	l .	Cumulative	e Actual Total / I	Expected	
	Low	Mod	Total	Low	Mod	Total	Low/Mod%
# of Permanent Jobs Created	0	0	0	0/0	734/0	734/0	100.00
# of Permanent Jobs	0	0	0	0/468	0/0	468/468	0.00

Activity Locations


No Activity Locations found.

Other Funding Sources Budgeted - Detail No Other Match Funding Sources Found

Other Funding Sources

No Other Funding Sources Found Total Other Funding Sources





Agri-business Recovery Loans - 65AGBR1000 - UN

65AGBR1000 - UN - Agri-business Recovery Loans

Activitiy	Category:
-----------	-----------

National Objective:

Urgent Need

N/A

Activity Title:

Econ. development or recovery activity that creates/retains
Project Number:
3083
Projected Start Date:
03/19/2009
Benefit Type:

Activity Status: Completed Project Title: Agriculture Projected End Date: 07/20/2016 Completed Activity Actual End Date:

Responsible Organization:

Louisiana Department of Agriculture and Forestry

Overall	Apr 1 thru Jun 30, 2020	To Date
Total Projected Budget from All Sources	N/A	\$3,909,500.46
Total Budget	\$0.00	\$3,909,500.46
Total Obligated	\$0.00	\$3,909,500.46
Total Funds Drawdown	\$0.00	\$3,909,500.46
Program Funds Drawdown	\$0.00	\$3,909,500.46
Program Income Drawdown	\$0.00	\$0.00
Program Income Received	\$0.00	\$0.00
Total Funds Expended	\$0.00	\$3,909,500.46
Louisiana Department of Agriculture and Forestry	\$0.00	\$3,909,500.46
Most Impacted and Distressed Expended	\$0.00	\$0.00
Match Contributed	\$0.00	\$0.00

Activity Description:

See Activity Description for Agri-business Recovery Loans - LMI (AGBR).

Location Description:

Agri-businesses in all Louisiana Parishes.

Activity Progress Narrative:

No APA necessary, there were no expenditures in this quarter.

	This Report Period	Cumulative Actual Total / Expected
	Total	Total
# of Businesses	0	39/0



	Th	is Report Period	l	Cumulative	e Actual Total / E	Expected	
	Low	Mod	Total	Low	Mod	Total	Low/Mod%
# of Permanent Jobs Created	0	0	0	0/0	212/0	384/0	55.21
# of Permanent Jobs	0	0	0	0/0	0/0	212/212	0.00

Activity Locations

No Activity Locations found.

Other Funding Sources Budgeted - Detail

No Other Match Funding Sources Found

Other Funding Sources No Other Funding Sources Found Total Other Funding Sources Amount

Project # / 3084 / Fishery Recovery and Fishery Infrastructure Program

Grantee Activity Number:	12FSCC3501 - Commercial Fishing Facility
Activity Title:	Cameron Commercial Fishing Facility (FSCC)

Activitiy Category:	Activity Status:
Rehabilitation/reconstruction of public facilities	Under Way
Project Number:	Project Title:
3084	Fishery Recovery and Fishery Infrastructure Program
Projected Start Date:	Projected End Date:
06/30/2010	12/30/2020
Benefit Type: Area Benefit (Census)	Completed Activity Actual End Date:
National Objective:	Responsible Organization:
Slums and Blight	Cameron Parish Police Jury

Overall Total Projected Budget from All Sources	Apr 1 thru Jun 30, 2020 N/A	To Date \$1,250,000.00
Total Budget	\$0.00	\$1,250,000.00
Total Obligated	\$0.00	\$1,250,000.00
Total Funds Drawdown	\$0.00	\$1,250,000.00
Program Funds Drawdown	\$0.00	\$1,250,000.00



Program Income Drawdown	\$0.00	\$0.00
Program Income Received	\$0.00	\$0.00
Total Funds Expended	\$0.00	\$1,250,000.00
Cameron Parish Police Jury	\$0.00	\$1,250,000.00
Office of Community Development (OCD), Disaster	\$0.00	\$0.00
Most Impacted and Distressed Expended	\$0.00	\$0.00
Match Contributed	\$0.00	\$0.00

Activity Description:

Cameron Commercial Fishing Facility

Location Description:

Cameron Parish

Activity Progress Narrative:

No APA necessary, there were no expenditures in this quarter.

Accomplishments Performance Measures

	This Report Period	Cumulative Actual Total / Expected
	Total	Total
# of public facilities	0	0/0
# of Non-business	0	0/0

Beneficiaries Performance Measures

	Benefici	Beneficiaries - Area Benefit Census		
	Low	Mod	Total	Low/Mod
# of Persons	2316	2081	9926	44.30
LMI%:				44.3

Activity Locations

No Activity Locations found.

Other Funding Sources Budgeted - Detail No Other Match Funding Sources Found

Other Funding Sources

No Other Funding Sources Found Total Other Funding Sources



Grantee Activity Number:

23FSCC3501 - Delcambre Fishery Recovery

Activity Title:

Activitiy Category:

Rehabilitation/reconstruction of public facilities

Project Number: 3084 **Projected Start Date:** 06/30/2010

Benefit Type: Area Benefit (Census)

National Objective: Urgent Need

Delcambre Fishery Recovery (FSCC)

Activity Status: Completed **Project Title:** Fishery Recovery and Fishery Infrastructure Program **Projected End Date:** 02/03/2015 **Completed Activity Actual End Date:**

Responsible Organization: Iberia Parish

Overall	Apr 1 thru Jun 30, 2020	To Date
Total Projected Budget from All Sources	N/A	\$400,000.00
Total Budget	\$0.00	\$400,000.00
Total Obligated	\$0.00	\$400,000.00
Total Funds Drawdown	\$0.00	\$400,000.00
Program Funds Drawdown	\$0.00	\$400,000.00
Program Income Drawdown	\$0.00	\$0.00
Program Income Received	\$0.00	\$0.00
Total Funds Expended	\$0.00	\$400,000.00
Iberia Parish	\$0.00	\$374,925.00
Office of Community Development (OCD), Disaster	\$0.00	\$25,075.00
Most Impacted and Distressed Expended	\$0.00	\$0.00
Match Contributed	\$0.00	\$0.00

Activity Description:

The primary goal of the Delcambre Fishery Recovery Project is to create/maintain employment in the commercial fishing industry and preserve the commercial commercial fishing culture of coastal Louisiana by providing the commercial fishermen with a means to sell thier catch at higher than wholesale market prices. This venue, which does not exist anywhere else in the area, will increase retail business within the community and create an attractive incentive for the commercial fishermen.

Location Description:

Iberia Parish

Activity Progress Narrative:

No APA necessary, there were no expenditures in this quarter.

This Report Period	Cumulative Actual Total / Expected
Total	Total



# of public facilities	0	0/0
# of Non-business	0	0/0

	Benefi	Beneficiaries - Area Benefit Census		
	Low	/ Mod	Total	Low/Mod
# of Persons	599	369	2145	45.13
LMI%:				34.26

Activity Locations

No Activity Locations found.

Other Funding Sources Budgeted - Detail

No Other Match Funding Sources Found

Other Funding Sources

No Other Funding Sources Found Total Other Funding Sources



26FSCC3502 - Fish Market LaFitte Fish Market (FSCC)

Activitiy Category:

Rehabilitation/reconstruction of public facilities

Project Number:

3084

Projected Start Date: 06/30/2010

Benefit Type: Area Benefit (Census)

National Objective: Urgent Need

Activity Status:

Completed

Project Title:

Fishery Recovery and Fishery Infrastructure Program **Projected End Date:**

10/06/2015

Completed Activity Actual End Date:

Responsible Organization:

Town of Jean Lafitte

Overall	Apr 1 thru Jun 30, 2020	To Date
Total Projected Budget from All Sources	N/A	\$300,000.00
Total Budget	\$0.00	\$300,000.00
Total Obligated	\$0.00	\$300,000.00
Total Funds Drawdown	\$0.00	\$300,000.00
Program Funds Drawdown	\$0.00	\$300,000.00
Program Income Drawdown	\$0.00	\$0.00
Program Income Received	\$0.00	\$0.00
Total Funds Expended	\$0.00	\$300,000.00
Jefferson Parish	\$0.00	\$300,000.00
Office of Community Development (OCD), Disaster	\$0.00	\$0.00
Town of Jean Lafitte	\$0.00	\$0.00
Most Impacted and Distressed Expended	\$0.00	\$0.00
Match Contributed	\$0.00	\$0.00

Activity Description:

Fish Market

Location Description:

LaFitte

Activity Progress Narrative:

No APA necessary, there were no expenditures in this quarter.

Accomplishments Performance Measures



	Beneficiari	Beneficiaries - Area Benefit Census		
	Low	Mod	Total	Low/Mod
# of Persons	96707	74423	171130	100.00
LMI%:				41.05

Activity Locations

No Activity Locations found.

Other Funding Sources Budgeted - Detail

No Other Match Funding Sources Found

Other Funding Sources

No Other Funding Sources Found Total Other Funding Sources



26FSCC3503 - Bucktown Harbor Bucktown Harbor (FSCC)

Activitiy Category:

Rehabilitation/reconstruction of public facilities

Project Number:

3084

Projected Start Date: 06/29/2010

Benefit Type: Area Benefit (Census)

National Objective: Slums and Blight

Activity Status:

Under Way

Project Title:

Fishery Recovery and Fishery Infrastructure Program **Projected End Date:**

09/29/2020

Completed Activity Actual End Date:

Responsible Organization:

Jefferson Parish

Overall	Apr 1 thru Jun 30, 2020	To Date
Total Projected Budget from All Sources	N/A	\$200,000.00
Total Budget	\$0.00	\$200,000.00
Total Obligated	\$0.00	\$200,000.00
Total Funds Drawdown	\$0.00	\$200,000.00
Program Funds Drawdown	\$0.00	\$200,000.00
Program Income Drawdown	\$0.00	\$0.00
Program Income Received	\$0.00	\$0.00
Total Funds Expended	\$0.00	\$200,000.00
Jefferson Parish	\$0.00	\$200,000.00
Office of Community Development (OCD), Disaster	\$0.00	\$0.00
Most Impacted and Distressed Expended	\$0.00	\$0.00
Match Contributed	\$0.00	\$0.00

Activity Description:

Rebuild piers at Bucktown Harbor

Location Description:

Jefferson Parish

Activity Progress Narrative:

No APA necessary, there were no expenditures in this quarter.

	This Report Period	Cumulative Actual Total / Expected
	Total	Total
# of public facilities	0	0/1
# of Non-business	0	0/0



	Beneficiaries - Area Benefit Census	
	Low Mod Total	Low/Mod
# of Persons	96707 74423 451104	37.94
LMI%:		37.94

Activity Locations

No Activity Locations found.

Other Funding Sources Budgeted - Detail

No Other Match Funding Sources Found

Other Funding Sources

No Other Funding Sources Found Total Other Funding Sources



Grantee Activity Number:

Activity Title:

Activitiy Category:

Rehabilitation/reconstruction of public facilities **Project Number:**

3084

Projected Start Date: 10/09/2012

Benefit Type: Area Benefit (Census)

National Objective: Urgent Need

38FSCC3501-Buras Boat Harbor-Plaquemines Fisheries Plaquemines Fisheries-Buras Boat Harbor-38FSCC3501

Activity Status: Completed Project Title: Fishery Recovery and Fishery Infrastructure Program Projected End Date: 04/25/2016 Completed Activity Actual End Date:

Responsible Organization:

Plaquemines Parish Government

Overall	Apr 1 thru Jun 30, 2020	To Date
Total Projected Budget from All Sources	N/A	\$1,350,000.00
Total Budget	\$0.00	\$1,350,000.00
Total Obligated	\$0.00	\$1,350,000.00
Total Funds Drawdown	\$0.00	\$1,350,000.00
Program Funds Drawdown	\$0.00	\$1,350,000.00
Program Income Drawdown	\$0.00	\$0.00
Program Income Received	\$0.00	\$0.00
Total Funds Expended	\$0.00	\$1,350,000.00
Office of Community Development (OCD), Disaster	\$0.00	\$0.00
Plaquemines Parish Government	\$0.00	\$1,350,000.00
Most Impacted and Distressed Expended	\$0.00	\$0.00
Match Contributed	\$0.00	\$0.00

Activity Description:

Plaquemines Parish proposes to use its Gustav/Ike Sustainable Fisheries Grant Allocation of \$900,000 to mitigate the Buras Boat Harbor Site in order to provide permanent site improvements that will create capacity for current and future fisheries programs. Site improvements will consist of the following:

• Four hundred (400) linear feet of bulkhead and concrete dock

• Access to electricity and water will be set up on the dock so any vessels or equipment needing these services can have access quickly and be used to its highest efficiency

Grading will be performed on the property to level the ground

· Limestone will be added to create a better road and working surface

• An eight foot (8) tall, two hundred and sixty two (262) linear feet, chain-linked fence will be erected to make sure security measures are in place.

Location Description:

Buras Boat Harbor Road, Buras, LA 70041

Plaquemines Parish



Activity Progress Narrative:

No APA necessary, there were no expenditures in this quarter.

Accomplishments Performance Measures

	This Report Period	Cumulative Actual Total / Expected
	Total	Total
# of public facilities	0	0/1
# of Non-business	0	0/0

Beneficiaries Performance Measures

	Benefic	ciaries - Area Ber	nefit Census	
	Low	Mod	Total	Low/Mod
# of Persons	2013	1475	22710	15.36
LMI%:				41.37

Activity Locations

No Activity Locations found.

Other Funding Sources Budgeted - Detail

No Other Match Funding Sources Found

Other Funding Sources No Other Funding Sources Found Total Other Funding Sources



44FSCC3501 - Harbor of Refuge St. Bernard Harbor of Refuge (FSCC)

Activitiy Category:

Rehabilitation/reconstruction of public facilities

Project Number:

3084

Projected Start Date: 06/29/2010

Benefit Type: Area Benefit (Survey)

National Objective: Low/Mod

Activity Status:

Cancelled

Project Title:

Fishery Recovery and Fishery Infrastructure Program **Projected End Date:**

06/29/2020

Completed Activity Actual End Date:

Responsible Organization:

St. Bernard Parish Government

Overall	Apr 1 thru Jun 30, 2020	To Date
Total Projected Budget from All Sources	N/A	\$0.00
Total Budget	\$0.00	\$0.00
Total Obligated	\$0.00	\$0.00
Total Funds Drawdown	\$0.00	\$0.00
Program Funds Drawdown	\$0.00	\$0.00
Program Income Drawdown	\$0.00	\$0.00
Program Income Received	\$0.00	\$0.00
Total Funds Expended	\$0.00	\$0.00
Office of Community Development (OCD), Disaster	\$0.00	\$0.00
St. Bernard Parish Government	\$0.00	\$0.00
Most Impacted and Distressed Expended	\$0.00	\$0.00
Match Contributed	\$0.00	\$0.00

Activity Description:

Harbor of Refuge

Activity Status changed to "cancelled" as per Jimmy Dunphy.

Location Description:

St. Bernard Parish

Activity Progress Narrative:

No APA necessary, there were no expenditures in this quarter.

Accomplishments Performance Measures

This Report Period Total Cumulative Actual Total / Expected Total





# of public facilities	0	0/0
# of Non-business	0	0/0

	Beneficiaries - Area Benefit Survey			
	Low	Mod	Total	Low/Mod
# of Persons	14577	12650	66442	40.98
Activity Locations				

No Activity Locations found.

Other Funding Sources Budgeted - Detail

No Other Match Funding Sources Found

Other Funding Sources

No Other Funding Sources Found Total Other Funding Sources



65FBGL1000 - LMI Wholesale Dealer Broker G&L - LMI (FBGL)

Activitiy Category:

Econ. development or recovery activity that creates/retains

Project Number:

3084

Projected Start Date: 03/19/2010

Benefit Type: Direct Benefit (Persons)

National Objective:

Low/Mod

Activity Status: Completed

Project Title:

Fishery Recovery and Fishery Infrastructure Program

Projected End Date:

05/25/2016

Completed Activity Actual End Date:

Responsible Organization:

Louisiana Department of Agriculture and Forestry

Overall	Apr 1 thru Jun 30, 2020	To Date
Total Projected Budget from All Sources	N/A	\$7,291,309.19
Total Budget	\$0.00	\$7,291,309.19
Total Obligated	\$0.00	\$7,291,309.19
Total Funds Drawdown	\$0.00	\$7,291,309.19
Program Funds Drawdown	\$0.00	\$7,291,309.19
Program Income Drawdown	\$0.00	\$0.00
Program Income Received	\$0.00	\$0.00
Total Funds Expended	\$0.00	\$7,291,309.19
Louisiana Department of Agriculture and Forestry	\$0.00	\$7,291,309.19
Most Impacted and Distressed Expended	\$0.00	\$0.00
Match Contributed	\$0.00	\$0.00

Activity Description:

Wholesale Dealer Broker Grant & Loan program provides direct financial assistance in the form of grants or low-interest loans to seafood wholesalers.

Location Description:

Accross State

Activity Progress Narrative:

No APA necessary, there were no expenditures in this quarter.

	This Report Period	Cumulative Actual Total / Expected
	Total	Total
# of buildings (non-residential)	0	0/0
# of Businesses	0	89/89



	Th	is Report Period		Cumulative	e Actual Total / E	xpected	
	Low	Mod	Total	Low	Mod	Total	Low/Mod%
# of Permanent Jobs	0	0	0	1787/1787	0/0	1787/1787	100.00
	This	Report Period		Cumulative /	Actual Total / Exp	ected	
	Low	Mod	Total	Low	Mod	Total Lov	//Mod
# of Persons	0	0	0	0/1787	3004/0 30	004/1787 1	00.00

Activity Locations

No Activity Locations found.

Other Funding Sources Budgeted - Detail

No Other Match Funding Sources Found

Other Funding Sources

No Other Funding Sources Found Total Other Funding Sources



65FBGL1000 - UN	
Wholesale Dealer Broker G&L - UN (FBGL)	

Activitiy Category:

Econ. development or recovery activity that creates/retains

Project Number:

3084

Projected Start Date: 03/19/2010

Benefit Type: Direct Benefit (Persons)

National Objective:

Urgent Need

Activity Status:

Completed

Project Title:

Fishery Recovery and Fishery Infrastructure Program **Projected End Date:**

05/25/2016

Completed Activity Actual End Date:

Responsible Organization:

Louisiana Department of Agriculture and Forestry

Overall	Apr 1 thru Jun 30, 2020	To Date
Total Projected Budget from All Sources	N/A	\$1,120,945.56
Total Budget	\$0.00	\$1,120,945.56
Total Obligated	\$0.00	\$1,120,945.56
Total Funds Drawdown	\$0.00	\$1,120,945.56
Program Funds Drawdown	\$0.00	\$1,120,945.56
Program Income Drawdown	\$0.00	\$0.00
Program Income Received	\$0.00	\$0.00
Total Funds Expended	\$0.00	\$1,120,945.56
Louisiana Department of Agriculture and Forestry	\$0.00	\$1,120,945.56
Most Impacted and Distressed Expended	\$0.00	\$0.00
Match Contributed	\$0.00	\$0.00

Activity Description:

Wholesale Dealer Broker Grant & Loan program provides direct financial assistance in the form of grants or low-interest loans to seafood wholesalers.

Location Description:

Gustav/Ike Affected Parishes

Activity Progress Narrative:

No APA necessary, there were no expenditures in this quarter.

	This Report Period	Cumulative Actual Total / Expected
	Total	Total
# of buildings (non-residential)	0	0/0
# of Businesses	0	14/14



	т	This Report Period			Cumulative Actual Total / Expected					
	Low	Мо	d T	otal	Low	Mod	-	Fotal Lo	w/Mod%	
# of Permanent Jobs	C)	0 0		0/0	0/0 33		1/331	0.00	
	Thi	This Report Period			Cumulative Actual Total / Expected					
	Low	Mod	Total		Low	Mod	Total	Low/Mod		
# of Persons	0	0	0		0/0	0/0	147/331	0.00		

Activity Locations

No Activity Locations found.

Other Funding Sources Budgeted - Detail

No Other Match Funding Sources Found

Other Funding Sources

No Other Funding Sources Found Total Other Funding Sources



65FCGL1000 - LMI

Commercial Fishermen G&L - LMI (FCGL)

Activitiy Category:

Econ. development or recovery activity that creates/retains

Project Number:

3084

Projected Start Date: 03/19/2009

Benefit Type: Direct Benefit (Persons)

National Objective:

Low/Mod

Activity Status:

Completed

Project Title:

Fishery Recovery and Fishery Infrastructure Program **Projected End Date:**

05/25/2016

Completed Activity Actual End Date:

Responsible Organization:

Louisiana Department of Agriculture and Forestry

Overall	Apr 1 thru Jun 30, 2020	To Date
Total Projected Budget from All Sources	N/A	\$5,089,249.99
Total Budget	\$0.00	\$5,089,249.99
Total Obligated	\$0.00	\$5,089,249.99
Total Funds Drawdown	\$0.00	\$5,089,249.99
Program Funds Drawdown	\$0.00	\$5,089,249.99
Program Income Drawdown	\$0.00	\$0.00
Program Income Received	\$0.00	\$0.00
Total Funds Expended	\$0.00	\$5,089,269.06
Louisiana Department of Agriculture and Forestry	\$0.00	\$5,089,269.06
Most Impacted and Distressed Expended	\$0.00	\$0.00
Match Contributed	\$0.00	\$0.00

Activity Description:

The Commercial Fishermen Grant & Loan program provides direct financial assistance in the form of grants or low-interest loans to commercial fishermen.

Location Description:

Across Louisiana

Activity Progress Narrative:

No APA necessary, there were no expenditures in this quarter.

	This Report Period	Cumulative Actual Total / Expected
	Total	Total
# of buildings (non-residential)	0	0/0
# of Businesses	0	340/340





	This Report Period			Cumulative Actual Total / Expected					
	Low	Mod	Total	Low	Mod	т	otal Lo	w/Mod%	
# of Permanent Jobs Created	0	0	0	0/0	1007/0	10	07/0	100.00	
	This Report Period			Cumulative Actual Total / Expected					
	Low	Mod	Total	Low	Mod	Total	Low/Mod		
# of Persons	0	0	0	41/0	2089/0	2130/340	100.00		

Activity Locations

No Activity Locations found.

Other Funding Sources Budgeted - Detail

No Other Match Funding Sources Found

Other Funding Sources

No Other Funding Sources Found Total Other Funding Sources



Grantee Activity Number:

65FCGL1000 - UN **Commercial Fishermen G&L - UN (FCGL)**

Activitiy Category:

Activity Title:

Econ. development or recovery activity that creates/retains

Project Number:

3084

Projected Start Date: 03/19/2009

Benefit Type: Direct Benefit (Persons)

National Objective:

Urgent Need

Activity Status:

Completed

Project Title:

Fishery Recovery and Fishery Infrastructure Program **Projected End Date:**

05/25/2016

Completed Activity Actual End Date:

Responsible Organization:

Louisiana Department of Agriculture and Forestry

Overall	Apr 1 thru Jun 30, 2020	To Date
Total Projected Budget from All Sources	N/A	\$10,122,618.32
Total Budget	\$0.00	\$10,122,618.32
Total Obligated	\$0.00	\$10,122,618.32
Total Funds Drawdown	\$0.00	\$10,122,618.32
Program Funds Drawdown	\$0.00	\$10,122,618.32
Program Income Drawdown	\$0.00	\$0.00
Program Income Received	\$0.00	\$0.00
Total Funds Expended	\$0.00	\$10,124,632.85
Louisiana Department of Agriculture and Forestry	\$0.00	\$10,124,632.85
Most Impacted and Distressed Expended	\$0.00	\$0.00
Match Contributed	\$0.00	\$0.00

Activity Description:

The Commercial Fishermen Grant & Loan program provides direct financial assistance in the form of grants or low-interest loans to commercial fishermen.

Location Description:

Across Louisiana

Activity Progress Narrative:

No APA necessary, there were no expenditures in this quarter.

Accomplishments Performance Measures

	This Report Period	Cumulative Actual Total / Expected
	Total	Total
# of Businesses	0	685/685

(.**b**).

	Thi	This Report Period		Cumulative			
	Low	Mod	Total	Low	Mod	Total	Low/Mod%
# of Permanent Jobs Created	0	0	0	0/0	0/0	1657/0	0.00
# of Permanent Jobs	0	0	0	0/0	0/0	685/685	0.00

	This Report Period			Cumulative				
	Low	Mod	Total	Low	Mod	Total	Low/Mod	
# of Persons	0	0	0	0/0	0/0	3861/0	0.00	

Activity Locations

No Activity Locations found.

Other Funding Sources Budgeted - Detail

No Other Match Funding Sources Found

Other Funding Sources No Other Funding Sources Found Total Other Funding Sources



65FCGL1002 - LSU-PD-UN
Program Delivery - LSU-UN (FCGL)

Activitiy Category:

Econ. development or recovery activity that creates/retains

Project Number:

3084

Projected Start Date: 03/19/2010

Benefit Type: Direct Benefit (Persons)

National Objective:

Urgent Need

Activity Status:

Completed

Project Title:

Fishery Recovery and Fishery Infrastructure Program

Projected End Date: 12/17/2012

Completed Activity Actual End Date:

Responsible Organization:

Louisiana State University

Overall	Apr 1 thru Jun 30, 2020	To Date
Total Projected Budget from All Sources	N/A	\$94,446.99
Total Budget	\$0.00	\$94,446.99
Total Obligated	\$0.00	\$94,446.99
Total Funds Drawdown	\$0.00	\$94,446.99
Program Funds Drawdown	\$0.00	\$94,446.99
Program Income Drawdown	\$0.00	\$0.00
Program Income Received	\$0.00	\$0.00
Total Funds Expended	\$0.00	\$94,446.99
Louisiana State University	\$0.00	\$94,446.99
Most Impacted and Distressed Expended	\$0.00	\$0.00
Match Contributed	\$0.00	\$0.00

Activity Description:

Louisiana State University (LSU) assisted LAFA in program delivery for the Commercial Fishermen Grant & Loan (FCGL) program.

Location Description:

Accross State

Activity Progress Narrative:

No APA necessary, there were no expenditures in this quarter.

	This Report Period	Cumulative Actual Total / Expected
	Total	Total
# of buildings (non-residential)	0	0/0
# of Businesses	0	0/0



	This Report Period				Cumulative Actual Total / Expected				
	Low	Mo	d Te	otal	Low	Mod	1	Fotal Lo	w/Mod%
# of Permanent Jobs	C)	0	0	0/0	0/0		0/0	0
	Thi	This Report Period			Cumulative Actual Total / Expected				
	Low	Mod	Total		Low	Mod	Total	Low/Mod	
# of Persons	0	0	0		0/0	0/0	0/0	0	

Activity Locations

No Activity Locations found.

Other Funding Sources Budgeted - Detail

No Other Match Funding Sources Found

Other Funding Sources

No Other Funding Sources Found Total Other Funding Sources



65FIAD1000 - LAFA Admin Alloc to LAFA (FIAD)

Activitiy Category:	Activity Status:
Administration	Completed
Project Number:	Project Title:
3084	Fishery Recovery and Fishery Infrastructure Program
Projected Start Date:	Projected End Date:
03/19/2009	05/25/2016
Benefit Type: N/A	Completed Activity Actual End Date:
National Objective:	Responsible Organization:
N/A	Louisiana Department of Agriculture and Forestry

Overall	Apr 1 thru Jun 30, 2020	To Date
Total Projected Budget from All Sources	N/A	\$0.02
Total Budget	\$0.00	\$0.02
Total Obligated	\$0.00	\$0.02
Total Funds Drawdown	\$0.00	\$0.02
Program Funds Drawdown	\$0.00	\$0.02
Program Income Drawdown	\$0.00	\$0.00
Program Income Received	\$0.00	\$0.00
Total Funds Expended	\$0.00	\$301,190.44
Louisiana Department of Agriculture and Forestry	\$0.00	\$301,190.44
Most Impacted and Distressed Expended	\$0.00	\$0.00
Match Contributed	\$0.00	\$0.00

Activity Description:

To provide for funds for administrative purposes to the Louisiana Department of Agriculture and Forestry for the support of the devestated fisheries industry.

Location Description:

Baton Rouge, LA

Activity Progress Narrative:

No APA necessary, there were no expenditures in this quarter.

Accomplishments Performance Measures



No Beneficiaries Performance Measures found.

Activity Locations

No Activity Locations found.

Other Funding Sources Budgeted - Detail

No Other Match Funding Sources Found

Other Funding Sources No Other Funding Sources Found Total Other Funding Sources



65FITA1000 - LSU Market Maker Market Maker Program (FITA)

Activitiy Category: Public services Project Number: 3084 Projected Start Date:

03/19/2010 Benefit Type:

Area Benefit (Census)
National Objective:

Urgent Need

Activity Status:

Completed

Project Title:

Fishery Recovery and Fishery Infrastructure Program **Projected End Date:**

12/07/2015

Completed Activity Actual End Date:

Responsible Organization:

Louisiana State University

Overall	Apr 1 thru Jun 30, 2020	To Date
Total Projected Budget from All Sources	N/A	\$124,787.56
Total Budget	\$0.00	\$124,787.56
Total Obligated	\$0.00	\$124,787.56
Total Funds Drawdown	\$0.00	\$124,787.56
Program Funds Drawdown	\$0.00	\$124,787.56
Program Income Drawdown	\$0.00	\$0.00
Program Income Received	\$0.00	\$0.00
Total Funds Expended	\$0.00	\$124,787.56
Louisiana State University	\$0.00	\$124,787.56
Most Impacted and Distressed Expended	\$0.00	\$0.00
Match Contributed	\$0.00	\$0.00

Activity Description:

The Market Maker program allows fishermen to find buyers for thier catch via an online auction clearinghouse.

Location Description:

Accross State

Activity Progress Narrative:

No APA necessary, there were no expenditures in this quarter.

Accomplishments Performance Measures



	Benefici	Beneficiaries - Area Benefit Census		
	Low	Mod	Total	Low/Mod
# of Persons	1177322	713210	4332884	43.63
LMI%:				43.63

Activity Locations

No Activity Locations found.

Other Funding Sources Budgeted - Detail

No Other Match Funding Sources Found

Other Funding Sources

No Other Funding Sources Found Total Other Funding Sources



65FMOD1002 - LSU-PD-UN Program Delivery - LSU-UN (FMOD)

Activitiy Category: Public services Project Number:

3084 Projected Start Date: 03/19/2010 Benefit Type:

Direct Benefit (Persons)
National Objective:

Urgent Need

Activity Status:

Completed

Project Title:

Fishery Recovery and Fishery Infrastructure Program

Projected End Date: 11/13/2012

Completed Activity Actual End Date:

Responsible Organization:

Louisiana State University

Overall	Apr 1 thru Jun 30, 2020	To Date
Total Projected Budget from All Sources	N/A	\$94,163.62
Total Budget	\$0.00	\$94,163.62
Total Obligated	\$0.00	\$94,163.62
Total Funds Drawdown	\$0.00	\$94,163.62
Program Funds Drawdown	\$0.00	\$94,163.62
Program Income Drawdown	\$0.00	\$0.00
Program Income Received	\$0.00	\$0.00
Total Funds Expended	\$0.00	\$94,163.62
Louisiana State University	\$0.00	\$94,163.62
Most Impacted and Distressed Expended	\$0.00	\$0.00
Match Contributed	\$0.00	\$0.00

Activity Description:

Louisiana State University (LSU) assisted LAFA in program deilivery for the Fishing Industry Modernization (FMOD) program.

Location Description:

Across State

Activity Progress Narrative:

No APA necessary, there were no expenditures in this quarter.

	This Report Period	Cumulative Actual Total / Expected
	Total	Total
# of Businesses	0	0/0



	This Report Period		Cumulative Actual Total / Expected				
	Low	Mod	Total	Low	Mod	Total	Low/Mod
# of Persons	0	0	0	0/0	0/0	0/0	0

Activity Locations

No Activity Locations found.

Other Funding Sources Budgeted - Detail

No Other Match Funding Sources Found

Other Funding Sources No Other Funding Sources Found Total Other Funding Sources Amount

Project # / 3085 / Coastal Communities Recovery Program

Grantee Activity Number:	26CPFI3301 - Lafitte Area Levee Repairs
Activity Title:	Lafitte Area Levee Repairs (CPFI)

Activitiy Category:	Activity Status:
Planning	Completed
Project Number:	Project Title:
3085	Coastal Communities Recovery Program
Projected Start Date:	Projected End Date:
07/01/2011	04/16/2019
Benefit Type: Area Benefit (Census)	Completed Activity Actual End Date:
National Objective:	Responsible Organization:
N/A	Louisiana Office of Coastal Protection & Restoration

Overall	Apr 1 thru Jun 30, 2020	To Date
Total Projected Budget from All Sources	N/A	\$417,835.01
Total Budget	\$0.00	\$417,835.01
Total Obligated	\$0.00	\$417,835.01
Total Funds Drawdown	\$0.00	\$417,835.01
Program Funds Drawdown	\$0.00	\$417,835.01
Program Income Drawdown	\$0.00	\$0.00
Program Income Received	\$0.00	\$0.00
Total Funds Expended	\$0.00	\$417,835.01
Louisiana Office of Coastal Protection & Restoration	\$0.00	\$417,835.01
Most Impacted and Distressed Expended	\$0.00	\$0.00



Activity Description:

Lafitte Area Levee Repairs

Location Description:

Lafitte Area

Activity Progress Narrative:

No APA necessary, there were no expenditures in this quarter.

Accomplishments Performance Measures

No Accomplishments Performance Measures

Beneficiaries Performance Measures

	Benefic	Beneficiaries - Area Benefit Census		
	Low	Mod	Total	Low/Mod
# of Persons	0	0	0	0
LMI%:				37.94

Activity Locations

No Activity Locations found.

Other Funding Sources Budgeted - Detail No Other Match Funding Sources Found

Other Funding Sources

No Other Funding Sources Found Total Other Funding Sources



Activity Title:

Cut-Off / Point Aux Chein Levee (CPFI)

Activitiy Category:

Dike/dam/stream-river bank repairs **Project Number:** 3085

Projected Start Date: 06/30/2011

Benefit Type: Area Benefit (Census)

National Objective: Urgent Need

Activity Status: Under Way Project Title: Coastal Communities Recovery Program

Projected End Date: 12/30/2020

Completed Activity Actual End Date:

Responsible Organization:

Louisiana Office of Coastal Protection & Restoration

Overall	Apr 1 thru Jun 30, 2020	To Date
Total Projected Budget from All Sources	N/A	\$7,492,794.56
Total Budget	\$22,667.50	\$7,492,794.56
Total Obligated	\$22,667.50	\$7,492,794.56
Total Funds Drawdown	\$1,530,855.03	\$6,919,457.35
Program Funds Drawdown	\$1,530,855.03	\$6,919,457.35
Program Income Drawdown	\$0.00	\$0.00
Program Income Received	\$0.00	\$0.00
Total Funds Expended	\$1,530,855.03	\$6,917,747.35
Louisiana Office of Coastal Protection & Restoration	\$1,530,855.03	\$6,917,747.35
Most Impacted and Distressed Expended	\$0.00	\$0.00
Match Contributed	\$0.00	\$0.00

Activity Description:

Cut-Off / Point Aux Chein Levee

Location Description:

Lafourche Parish

Activity Progress Narrative:

This request includes CPRA staff time, professional services and contractor pay request numbers 10, 11, 12 and 13 for Phylway Construction for this period.

	This Report Period	Cumulative Actual Total / Expected
	Total	Total
# of Linear feet of Public	0	0/6600



	Beneficiaries - Area Benefit Census			
	Low	Mod	Total	Low/Mod
# of Persons	21304	14191	88250	40.22
LMI%:				40.22

Activity Locations

No Activity Locations found.

Other Funding Sources Budgeted - Detail

No Other Match Funding Sources Found

Other Funding Sources

No Other Funding Sources Found Total Other Funding Sources



55CPFI3301 - St. Mary Levee St. Mary Levee (CPFI)

Activitiy Category:

Dike/dam/stream-river bank repairs

Project Number:

3085

Projected Start Date: 03/19/2009

Benefit Type: Area Benefit (Census)

National Objective:

Activity Status: Completed Project Title: Coastal Communities Recovery Program Projected End Date: 12/28/2017 Completed Activity Actual End Date:

Responsible Organization:

Louisiana Office of Coastal Protection & Restoration

Overall	Apr 1 thru Jun 30, 2020	To Date
Total Projected Budget from All Sources	N/A	\$5,834,168.37
Total Budget	\$0.00	\$5,834,168.37
Total Obligated	\$0.00	\$5,834,168.37
Total Funds Drawdown	\$0.00	\$5,834,168.37
Program Funds Drawdown	\$0.00	\$5,834,168.37
Program Income Drawdown	\$0.00	\$0.00
Program Income Received	\$0.00	\$0.00
Total Funds Expended	\$0.00	\$5,834,168.37
Louisiana Office of Coastal Protection & Restoration	\$0.00	\$5,834,168.37
Most Impacted and Distressed Expended	\$0.00	\$0.00
Match Contributed	\$0.00	\$0.00

Activity Description:

The Franklin Canal floods with every surge event. The hurricane related storm surge travels up the Franklin Canal and floods approximately 300 homes and U.S. Highway 90, a major evacuation route. The Franklin Floodgate Sinkable Barge and Pump Station will not only block the surge from traveling up the Franklin Canal, but the pump station will also prevent storm water from inundating the closed system. The proposed improvements are installing a sinkable barge as a floodgate, additional levees, and a pump station. The drainage area affected is approximately 600 acres. The proposed levee would tie into the USACE Franklin and vicinity levee. The proposed pump station and sinkable barge are both new construction.

Location Description:

Franklin, St. Mary Parish, Louisiana

Activity Progress Narrative:

No APA necessary, there were no expenditures in this quarter.

Accomplishments Performance Measures

This Report Period Total Cumulative Actual Total / Expected Total





# of public facilities	0	0/1
# of Linear feet of Public	0	0/680

	Benefic	Beneficiaries - Area Benefit Census		
	Low	Mod	Total	Low/Mod
# of Persons	1583	437	2440	82.79
LMI%:				41.67

Activity Locations

No Activity Locations found.

Other Funding Sources Budgeted - Detail

No Other Match Funding Sources Found

Other Funding Sources

No Other Funding Sources Found Total Other Funding Sources



55CPFI3302 - Falgout Canal **Falgout Canal (CPFI)**

Activitiy Category:

Rehabilitation/reconstruction of public facilities

Project Number:

3085

Projected Start Date: 05/31/2011

Benefit Type: Area Benefit (Census)

National Objective:

Low/Mod

Activity Status:

Under Way

Project Title:

Coastal Communities Recovery Program

Projected End Date:

09/29/2020

Completed Activity Actual End Date:

Responsible Organization:

Louisiana Office of Coastal Protection & Restoration

Overall	Apr 1 thru Jun 30, 2020	To Date
Total Projected Budget from All Sources	N/A	\$5,422,356.25
Total Budget	(\$22,667.50)	\$5,422,356.25
Total Obligated	(\$22,667.50)	\$5,422,356.25
Total Funds Drawdown	\$0.00	\$5,422,356.25
Program Funds Drawdown	\$0.00	\$5,422,356.25
Program Income Drawdown	\$0.00	\$0.00
Program Income Received	\$0.00	\$0.00
Total Funds Expended	\$0.00	\$5,422,356.25
Louisiana Office of Coastal Protection & Restoration	\$0.00	\$5,422,356.25
Most Impacted and Distressed Expended	\$0.00	\$0.00
Match Contributed	\$0.00	\$0.00

Activity Description:

The proposed project will include building a levee between an existing (8-1) forced drainage levee, located in Ward 10, Terrebonne Parish, Louisiana. The earthen levee will have a 10 crown levee using haled in material, initially construction to an elevation of +9.0 Geoid 3 NAVD 88 with two flow control structures. The flow control structures would be equipped with 9 each 6 ft. x 6 ft. flap gates, with 5 foot walkway on top of the structure for access to the gates.

Location Description:

Theriot, La. - Terrebonne

Activity Progress Narrative:

Decrease the budget and obligated amount from \$5,445,023.75 to \$5,422,356.25.

	This Report Period	Cumulative Actual Total / Expected
	Total	Total
# of public facilities	0	0/1



	Beneficiaries - Area Benefit Census			
	Low	/ Mod	Total	Low/Mod
# of Persons	670) 417	2921	37.21
LMI%:				52.9

Activity Locations

No Activity Locations found.

Other Funding Sources Budgeted - Detail

No Other Match Funding Sources Found

Other Funding Sources

No Other Funding Sources Found Total Other Funding Sources



99CRAD1001 - Coastal Affairs Admin Office of Coastal Affairs Admin (CRAD)

Activitiy Category:	Activity Status:
Administration	Under Way
Project Number:	Project Title:
3085	Coastal Communities Recovery Program
Projected Start Date:	Projected End Date:
03/18/2009	12/30/2020
Benefit Type: N/A	Completed Activity Actual End Date:
National Objective:	Responsible Organization:
N/A	Louisiana Office of Coastal Protection & Restoration

Overall	Apr 1 thru Jun 30, 2020	To Date
Total Projected Budget from All Sources	N/A	\$222,423.03
Total Budget	\$0.00	\$222,423.03
Total Obligated	\$0.00	\$222,423.03
Total Funds Drawdown	\$2,400.00	\$87,457.96
Program Funds Drawdown	\$2,400.00	\$87,457.96
Program Income Drawdown	\$0.00	\$0.00
Program Income Received	\$0.00	\$0.00
Total Funds Expended	\$2,400.00	\$84,857.96
Louisiana Office of Coastal Protection & Restoration	\$2,400.00	\$84,857.96
Most Impacted and Distressed Expended	\$0.00	\$0.00
Match Contributed	\$0.00	\$0.00

Activity Description:

The purpose of this program is to provide a range of projects that will assist communities to recover from Hurricanes Gustav and lke in a manner that protects them and makes them more resilient to future storms. This program includes coastal restoration and protection projects that allow coastal communities to recover and exist safely and sustainably, as well as planning and implementation projects that make the long-term transition to sustainable coastal communities possible. All projects involving construction within this program shall be managed and implemented by the State of Louisiana Office of Coastal Protection and Restoration (OCPR).

Location Description:

Across Louisiana

Activity Progress Narrative:

This request is related to CPRA staff time for overall administration of their G/I CDBG-DRU allocation.



Accomplishments Performance Measures

No Accomplishments Performance Measures

Beneficiaries Performance Measures

No Beneficiaries Performance Measures found.

Activity Locations

No Activity Locations found.

Other Funding Sources Budgeted - Detail No Other Match Funding Sources Found

Other Funding Sources No Other Funding Sources Found **Total Other Funding Sources**

Amount

Project # / 3086 / Municipalities Infrastructure Program

Grantee Activity Number:

Activity Title:

Mermentau-Drainage/Street Improv-01MIPS2101

01MIPS2101-Drainage/Street Improv-Mermentau

Activitiy Category: Rehabilitation/reconstruction of public facilities **Project Number:** 3086 **Projected Start Date:** 05/01/2011 **Benefit Type:** Area Benefit (Census) National Objective: Low/Mod

Activity Status: Completed **Project Title:** Municipalities Infrastructure Program **Projected End Date:** 12/21/2015 **Completed Activity Actual End Date:**

Responsible Organization: Village of Mermentau

Overall	Apr 1 thru Jun 30, 2020	To Date
Total Projected Budget from All Sources	N/A	\$256,256.81
Total Budget	\$0.00	\$256,256.81
Total Obligated	\$0.00	\$256,256.81
Total Funds Drawdown	\$0.00	\$256,256.81
Program Funds Drawdown	\$0.00	\$256,256.81
Program Income Drawdown	\$0.00	\$0.00
Program Income Received	\$0.00	\$0.00





Total Funds Expended	\$0.00	\$256,256.81
Village of Mermentau Most Impacted and Distressed Expended	\$0.00 \$0.00	\$256,256.81 \$0.00
Match Contributed	\$0.00	\$0.00

Activity Description:

The proposed project consists of the creation of a storm water detention area, the replacing of inadequately sized culverts, the installation of erosion control measures and street repairs at the cross drains.

Location Description:

Mermentau, La.

Activity Progress Narrative:

No APA necessary, there were no expenditures in this quarter.

Accomplishments Performance Measures

	This Report Period	Cumulative Actual Total / Expected
	Total	Total
# of public facilities	0	0/1

Beneficiaries Performance Measures

	Beneficiaries - Area Benefit Census			
	Low	Mod	Total	Low/Mod
# of Persons	263	99	709	51.06
LMI%:				51.06

Activity Locations

No Activity Locations found.

Other Funding Sources Budgeted - Detail

No Other Match Funding Sources Found

Other Funding Sources

No Other Funding Sources Found Total Other Funding Sources



Elizabeth-Drainage Improvements-02MIPS3401

Activity Status:

02MIPS3401-Drainage Improvements-Elizabeth

Activitiy Category:

Activity Title:

Construction/reconstruction of water/sewer lines or systems

Project Number: 3086

Projected Start Date: 10/01/2016

Benefit Type: Area Benefit (Census)

National Objective: Urgent Need

Completed **Project Title:** Municipalities Infrastructure Program **Projected End Date:** 11/13/2019

Completed Activity Actual End Date:

Responsible Organization: Village of Elizabeth

Overall	Apr 1 thru Jun 30, 2020	To Date
Total Projected Budget from All Sources	N/A	\$598,510.76
Total Budget	\$0.00	\$598,510.76
Total Obligated	\$0.00	\$598,510.76
Total Funds Drawdown	\$0.00	\$598,510.76
Program Funds Drawdown	\$0.00	\$598,510.76
Program Income Drawdown	\$0.00	\$0.00
Program Income Received	\$0.00	\$0.00
Total Funds Expended	\$0.00	\$598,510.76
Village of Elizabeth	\$0.00	\$598,510.76
Most Impacted and Distressed Expended	\$0.00	\$0.00
Match Contributed	\$0.00	\$0.00

Activity Description:

This project will consist of grinding vegetation, removal of debris, and stabilization of the side slopes to increase the carrying capacity and reduce the flooding potential within the Town.

Location Description:

Elizabeth, La

Activity Progress Narrative:

No APA necessary, there were no expenditures in this quarter.

	This Report Period Cumulative Actual Total	
	Total	Total
# of Linear feet of Public	0	0/5700



	Benefic	Beneficiaries - Area Benefit Census		
	Low	Mod	Total	Low/Mod
# of Persons	138	101	533	44.84
LMI%:				41.05

Activity Locations

No Activity Locations found.

Other Funding Sources Budgeted - Detail

No Other Match Funding Sources Found

Other Funding Sources

No Other Funding Sources Found Total Other Funding Sources



Plaucheville-Stabilization Water Main-05MIPS2301

05MIPS2301-Stabilization Water Main-Plaucheville

Activitiy Category:

Activity Title:

Construction/reconstruction of water/sewer lines or systems **Project Number:**

3086 Projected Start Date:

04/30/2016 Benefit Type:

Area Benefit (Census)
National Objective:

Urgent Need

Activity Status: Under Way Project Title: Municipalities Infrastructure Program Projected End Date: 09/29/2020

Completed Activity Actual End Date:

Responsible Organization: Village of Plaucheville

Overall	Apr 1 thru Jun 30, 2020	To Date
Total Projected Budget from All Sources	N/A	\$248,377.43
Total Budget	\$0.00	\$248,377.43
Total Obligated	\$0.00	\$248,377.43
Total Funds Drawdown	\$0.00	\$248,377.43
Program Funds Drawdown	\$0.00	\$248,377.43
Program Income Drawdown	\$0.00	\$0.00
Program Income Received	\$0.00	\$0.00
Total Funds Expended	\$0.00	\$248,377.43
Village of Plaucheville	\$0.00	\$248,377.43
Most Impacted and Distressed Expended	\$0.00	\$0.00
Match Contributed	\$0.00	\$0.00

Activity Description:

Plaucheville-Stabilization Water Main-05MIPS2301

Location Description:

Plaucheville, La

Activity Progress Narrative:

No APA necessary, there were no expenditures in this quarter.

Accomplishments Performance Measures

No Beneficiaries Performance Measures found.

Activity Locations

No Activity Locations found.

Other Funding Sources Budgeted - Detail

No Other Match Funding Sources Found

Other Funding Sources No Other Funding Sources Found Total Other Funding Sources





Grantee Activity Number: Activity Title:

19MIPL2301-Sewer Rehab-Clinton Clinton-Sewer Rehab-19MIPL2301

Activitiy Category:

Rehabilitation/reconstruction of public facilities

Project Number:

3086

Projected Start Date: 03/31/2011

Benefit Type: Area Benefit (Census)

National Objective: Low/Mod

Activity Status:

Under Way **Project Title:** Municipalities Infrastructure Program **Projected End Date:** 12/30/2020 **Completed Activity Actual End Date:**

Responsible Organization:

Town of Clinton

Overall	Apr 1 thru Jun 30, 2020	To Date
Total Projected Budget from All Sources	N/A	\$1,996,635.30
Total Budget	\$0.00	\$1,996,635.30
Total Obligated	\$0.00	\$1,996,635.30
Total Funds Drawdown	\$0.00	\$1,818,857.63
Program Funds Drawdown	\$0.00	\$1,818,857.63
Program Income Drawdown	\$0.00	\$0.00
Program Income Received	\$0.00	\$0.00
Total Funds Expended	\$0.00	\$1,818,857.63
Town of Clinton	\$0.00	\$1,818,857.63
Most Impacted and Distressed Expended	\$0.00	\$0.00
Match Contributed	\$0.00	\$0.00

Activity Description:

The proposed project would bring the system back up to fully operable condition by replacing unrepairable system components or making repairs to equipment that is salvageable at the damaged lift station. They will also replace the damaged pumps. Additionally, they will strengthen the stations so that they are unlikely to experience damage from falling trees or flying debris.

Location Description:

Clinton, La.

Activity Progress Narrative:

No APA necessary, there were no expenditures in this quarter.

	This Report Period	Cumulative Actual Total / Expected
	Total	Total
# of public facilities	0	0/1



	Beneficiaries - Area Benefit Census		
	Low Mod	Total	Low/Mod
# of Persons	575 282	1431	59.89
LMI%:			59.89

Activity Locations

No Activity Locations found.

Other Funding Sources Budgeted - Detail

No Other Match Funding Sources Found

Other Funding Sources

No Other Funding Sources Found Total Other Funding Sources



26MIPC2101-Grand Isle State Roads-Jefferson

Activity Title:

Jefferson-Grand Isle State Roads-26MIPC2101

Activitiy Category:	Activity Status:
Construction/reconstruction of streets	Completed
Project Number:	Project Title:
3086	Municipalities Infrastructure Program
Projected Start Date:	Projected End Date:
01/31/2012	05/09/2014
Benefit Type: Area Benefit (Census)	Completed Activity Actual End Date:
National Objective:	Responsible Organization:
Urgent Need	Louisiana Department of Transportation and

Overall	Apr 1 thru Jun 30, 2020	To Date
Total Projected Budget from All Sources	N/A	\$63,623.88
Total Budget	\$0.00	\$63,623.88
Total Obligated	\$0.00	\$63,623.88
Total Funds Drawdown	\$0.00	\$63,623.88
Program Funds Drawdown	\$0.00	\$63,623.88
Program Income Drawdown	\$0.00	\$0.00
Program Income Received	\$0.00	\$0.00
Total Funds Expended	\$0.00	\$63,623.88
Louisiana Department of Transportation and	\$0.00	\$63,623.88
Most Impacted and Distressed Expended	\$0.00	\$0.00
Match Contributed	\$0.00	\$0.00

Activity Description:

The purpose of this project is to restore the eight state-owned routes damaged in Grand Isle to their predisaster design, function and capacity. The project is to overlay the roads with 2.0" of superpave asphaltic concrete, striping and related work.

Location Description:

Grand Isle, La. - Jefferson

Activity Progress Narrative:

No APA necessary, there were no expenditures in this quarter.

	This Report Period	Cumulative Actual Total / Expected
	Total	Total
# of Linear feet of Public	0	14308/14308



	Benefici	Beneficiaries - Area Benefit Census		
	Low	Mod	Total	Low/Mod
# of Persons	339	321	1529	43.17
LMI%:				43.17

Activity Locations

No Activity Locations found.

Other Funding Sources Budgeted - Detail

No Other Match Funding Sources Found

Other Funding Sources No Other Funding Sources Found Total Other Funding Sources





Grantee Activity Number: Activity Title:

26MIPL2501- Police Operations-Gretna
Gretna-Police Operations-26MIPL2501

Activitiy Category:

Rehabilitation/reconstruction of public facilities

Project Number:

3086 Projected Start Date:

01/01/2012

Benefit Type: Area Benefit (Census)

National Objective:

Low/Mod

Activity Status: Completed Project Title: Municipalities Infrastructure Program Projected End Date: 02/22/2016 Completed Activity Actual End Date: 02/22/2016 Responsible Organization: City of Gretna

Overall Total Projected Budget from All Sources	Apr 1 thru Jun 30, 2020 N/A	To Date \$1,800,000.00
Total Budget	\$0.00	\$1,800,000.00
Total Obligated	\$0.00	\$1,800,000.00
Total Funds Drawdown	\$0.00	\$1,800,000.00
Program Funds Drawdown	\$0.00	\$1,800,000.00
Program Income Drawdown	\$0.00	\$0.00
Program Income Received	\$0.00	\$0.00
Total Funds Expended	\$0.00	\$1,800,000.00
City of Gretna	\$0.00	\$1,800,000.00
Most Impacted and Distressed Expended	\$0.00	\$0.00
Match Contributed	\$0.00	\$0.00

Activity Description:

The purpose of this project is for hardening to protect its critical infrastructure, from a technology component aspect as well as a human component aspect.

Location Description:

Gretna, La.

Activity Progress Narrative:

No APA necessary, there were no expenditures in this quarter.

	This Report Period	Cumulative Actual Total / Expected
	Total	Total
# of public facilities	0	0/1



Beneficiaries - Area Benefit Census				
	Low	Mod	Total	Low/Mod
# of Persons	5854	4065	17710	56.01
LMI%:				55.91

Activity Locations

No Activity Locations found.

Other Funding Sources Budgeted - Detail

No Other Match Funding Sources Found

Other Funding Sources

No Other Funding Sources Found Total Other Funding Sources Amount

Community Development Systems Disaster Recovery Grant Reporting System (DRGR)



Grantee Activity Number:

Activity Title:

Activitiy Category:

Rehabilitation/reconstruction of public facilities **Project Number:**

3086

Projected Start Date: 04/30/2012

Benefit Type: Area Benefit (Census)

National Objective: Low/Mod

29MIPC2301-Sewerage Improvements-Golden Meadow Golden Meadow-Sewerage Improvements-29MIPC2301

Activity Status: Under Way Project Title: Municipalities Infrastructure Program Projected End Date: 09/29/2020 Completed Activity Actual End Date:

Responsible Organization:

Town of Golden Meadow

Apr 1 thru Jun 30, 2020	To Date
N/A	\$1,959,400.00
\$0.00	\$1,959,400.00
\$0.00	\$1,959,400.00
\$88,193.17	\$1,959,400.00
\$88,193.17	\$1,959,400.00
\$0.00	\$0.00
\$0.00	\$0.00
\$88,193.17	\$1,959,550.81
\$88,193.17	\$1,959,550.81
\$0.00	\$0.00
\$0.00	\$0.00
	N/A \$0.00 \$0.00 \$88,193.17 \$88,193.17 \$0.00 \$0.00 \$88,193.17 \$88,193.17 \$88,193.17 \$0.00

Activity Description:

This project consist of the extension of the existing sewer collectionand treatment systems serving the northern section of the Town of Golden Meadow.

Location Description:

Golden Meadow, LA 70357

Activity Progress Narrative:

Project completed and preparing for closeout.

	This Report Period	Cumulative Actual Total / Expected
	Total	Total
# of public facilities	0	0/1



	Benefi	Beneficiaries - Area Benefit Census				
	Low	Mod	Total	Low/Mod		
# of Persons	1085	631	3386	50.68		
LMI%:				50.68		

Activity Locations

No Activity Locations found.

Other Funding Sources Budgeted - Detail

No Other Match Funding Sources Found

Other Funding Sources

No Other Funding Sources Found Total Other Funding Sources



Grantee Activity Number: Activity Title:

30MIPS2302-Emergency Generators-Tullos	
Tullos-Emergency Generators-30MIPS2302	

Activitiy Category:

Rehabilitation/reconstruction of public facilities

Project Number:

3086

Projected Start Date: 03/01/2015

Benefit Type: Direct Benefit (Persons)

National Objective: Urgent Need Activity Status: Completed Project Title: Municipalities Infrastructure Program Projected End Date: 05/23/2019

Completed Activity Actual End Date:

Responsible Organization: Town of Tullos

Overall	Apr 1 thru Jun 30, 2020	To Date
Total Projected Budget from All Sources	N/A	\$250,000.00
Total Budget	\$0.00	\$250,000.00
Total Obligated	\$0.00	\$250,000.00
Total Funds Drawdown	\$0.00	\$250,000.00
Program Funds Drawdown	\$0.00	\$250,000.00
Program Income Drawdown	\$0.00	\$0.00
Program Income Received	\$0.00	\$0.00
Total Funds Expended	\$0.00	\$250,000.00
Town of Tullos	\$0.00	\$250,000.00
Most Impacted and Distressed Expended	\$0.00	\$0.00
Match Contributed	\$0.00	\$0.00

Activity Description:

The installation of auxiliary power generators, with automatic switch gear, serving the Town's four (4) primary sewage pump stations, would allow the sewer system to remain in operation eliminating a serious and immediate threat to the health and welfare of the community by keeping the key wastewater collection system operational during extended periods of loss of electrical power.

Location Description:

9887 South Main Street, Tullos, LA

Activity Progress Narrative:

No APA necessary, there were no expenditures in this quarter.

Accomplishments Performance Measures



	This Report Period		Cumulative Actual Total / Expected		kpected		
	Low	Mod	Total	Low	Mod	Total	Low/Mod
# of Persons	0	0	0	0/188	0/0	0/443	0

Activity Locations

No Activity Locations found.

Other Funding Sources Budgeted - Detail

No Other Match Funding Sources Found

Other Funding Sources

No Other Funding Sources Found Total Other Funding Sources



Activity Title:

Springfield-Sewer Collection System-32MIPS2302

Activitiy Category:

Construction/reconstruction of water/sewer lines or systems

Project Number: 3086

Projected Start Date: 11/29/2017

Benefit Type: Area Benefit (Census)

National Objective: Low/Mod

Activity Status: Under Way Project Title: Municipalities Infrastructure Program Projected End Date: 06/29/2021 Completed Activity Actual End Date:

Responsible Organization: Town of Springfield

Overall	Apr 1 thru Jun 30, 2020	To Date
Total Projected Budget from All Sources	N/A	\$662,000.00
Total Budget	\$0.00	\$662,000.00
Total Obligated	\$0.00	\$662,000.00
Total Funds Drawdown	\$0.00	\$53,946.50
Program Funds Drawdown	\$0.00	\$53,946.50
Program Income Drawdown	\$0.00	\$0.00
Program Income Received	\$0.00	\$0.00
Total Funds Expended	\$0.00	\$53,946.50
Town of Springfield	\$0.00	\$53,946.50
Most Impacted and Distressed Expended	\$0.00	\$0.00
Match Contributed	\$0.00	\$0.00

Activity Description:

The Town has a critical need for a sewer system expansion in the project area. The project will include construction of newer collection lines to serve unsewered low to moderate income areas within the Town.

Location Description:

Cullom Road and Pitcher Road, Springfield, La

Activity Progress Narrative:

No APA necessary, there were no expenditures in this quarter.

Accomplishments Performance Measures



No Beneficiaries Performance Measures found.

Activity Locations

No Activity Locations found.

Other Funding Sources Budgeted - Detail

No Other Match Funding Sources Found

Other Funding Sources No Other Funding Sources Found Total Other Funding Sources



37MIPL3401-Comm. Ctr Drainage-West Monroe

Activity Title:

West Monroe-Comm. Ctr Drainage-37MIPL3401

Activitiy Category:	Activity Status:
Rehabilitation/reconstruction of public facilities	Under Way
Project Number:	Project Title:
3086	Municipalities Infrastructure Program
Projected Start Date:	Projected End Date:
07/14/2011	09/29/2020
Benefit Type: Area Benefit (Census)	Completed Activity Actual End Date:
National Objective:	Responsible Organization:
Low/Mod	City of West Monroe

Overall	Apr 1 thru Jun 30, 2020	To Date
Total Projected Budget from All Sources	N/A	\$564,713.00
Total Budget	\$0.00	\$564,713.00
Total Obligated	\$0.00	\$564,713.00
Total Funds Drawdown	\$0.00	\$289,671.49
Program Funds Drawdown	\$0.00	\$289,671.49
Program Income Drawdown	\$0.00	\$0.00
Program Income Received	\$0.00	\$0.00
Total Funds Expended	\$0.00	\$289,671.49
City of West Monroe	\$0.00	\$289,671.49
Most Impacted and Distressed Expended	\$0.00	\$0.00
Match Contributed	\$0.00	\$0.00

Activity Description:

The purpose of the project is for drainage improvements to alleviate the problems at the 5th St/Linderman intersection by installing an additional 30" reinforced concrete pipe underneath S. 8th Street along the southside of Linderman.

Location Description:

West Monroe, La.

Activity Progress Narrative:

No APA necessary, there were no expenditures in this quarter.

	This Report Period	Cumulative Actual Total / Expected
	Total	Total
# of public facilities	0	0/1



	Beneficiaries - Area Benefit Census			
	Low	Mod	Total	Low/Mod
# of Persons	1420	632	3225	63.63
LMI%:				63.63

Activity Locations

No Activity Locations found.

Other Funding Sources Budgeted - Detail

No Other Match Funding Sources Found

Other Funding Sources

No Other Funding Sources Found Total Other Funding Sources



Grantee Activity Number: Activity Title:

40MIPL3401-Chatlin Lake-Alexandria Alexandria-Chatlin Lake-40MIPL3401

Activitiy Category:

Rehabilitation/reconstruction of public facilities

Project Number:

3086

Projected Start Date: 07/01/2011

Benefit Type: Area Benefit (Census)

National Objective:

Low/Mod

Activity Status: Completed **Project Title:** Municipalities Infrastructure Program **Projected End Date:** 10/02/2019 **Completed Activity Actual End Date:**

Responsible Organization:

City of Alexandria

Overall	Apr 1 thru Jun 30, 2020	To Date
Total Projected Budget from All Sources	N/A	\$1,872,355.00
Total Budget	\$0.00	\$1,872,355.00
Total Obligated	\$0.00	\$1,872,355.00
Total Funds Drawdown	\$0.00	\$1,872,355.00
Program Funds Drawdown	\$0.00	\$1,872,355.00
Program Income Drawdown	\$0.00	\$0.00
Program Income Received	\$0.00	\$0.00
Total Funds Expended	\$0.00	\$1,872,355.00
City of Alexandria	\$0.00	\$1,872,355.00
Most Impacted and Distressed Expended	\$0.00	\$0.00
Match Contributed	\$0.00	\$0.00

Activity Description:

The proposed project is to construct 1,250 linear feet of 5-inch thick reinforced concrete slope paving (26 ft. bottom with 3:1 side slopes) in the existing earthen channel between the Willow Glen River Road Bridge and just beyond the the Sandy Bayou pumping station.

Location Description:

Alexandria, La.

Activity Progress Narrative:

No APA necessary, there were no expenditures in this quarter.

	This Report Period	Cumulative Actual Total / Expected
	Total	Total
# of public facilities	0	0/1



	Beneficiaries - Area Benefit Census			
	Low	Mod	Total	Low/Mod
# of Persons	2578	1046	5882	61.61
LMI%:				61.61

Activity Locations

No Activity Locations found.

Other Funding Sources Budgeted - Detail

No Other Match Funding Sources Found

Other Funding Sources

No Other Funding Sources Found Total Other Funding Sources



Grantee Activity Number: Activity Title:

49MIPS3202-Generator Project-Palmetto Palmetto-Generator Project-49MIPS3202

Activitiy Category:

Rehabilitation/reconstruction of public facilities

Project Number:

3086

Projected Start Date: 05/01/2016

Benefit Type: Area Benefit (Census)

National Objective: Urgent Need

Activity Status: Under Way Project Title: Municipalities Infrastructure Program Projected End Date: 12/31/2020 Completed Activity Actual End Date:

Responsible Organization:

Village of Palmetto

Overall	Apr 1 thru Jun 30, 2020	To Date
Total Projected Budget from All Sources	N/A	\$71,846.00
Total Budget	\$0.00	\$71,846.00
Total Obligated	\$0.00	\$71,846.00
Total Funds Drawdown	\$0.00	\$71,846.00
Program Funds Drawdown	\$0.00	\$71,846.00
Program Income Drawdown	\$0.00	\$0.00
Program Income Received	\$0.00	\$0.00
Total Funds Expended	\$0.00	\$71,846.00
St. Landry Parish	\$0.00	\$0.00
Village of Palmetto	\$0.00	\$71,846.00
Most Impacted and Distressed Expended	\$0.00	\$0.00
Match Contributed	\$0.00	\$0.00

Activity Description:

This project consists of the design and installation of a natural gas generator which will provide emergency power to the Palmetto Municipal Building.

Location Description:

224 Railroad Ave, Palmetto, La 71358

Activity Progress Narrative:

No APA necessary, there were no expenditures in this quarter.

	This Report Period	Cumulative Actual Total / Expected
	Total	Total
# of public facilities	0	0/1



No Beneficiaries Performance Measures found.

Activity Locations

No Activity Locations found.

Other Funding Sources Budgeted - Detail No Other Match Funding Sources Found

Other Funding Sources No Other Funding Sources Found Total Other Funding Sources



Grantee Activity Number: Activity Title:

51MIPC3401 - Levee - Baldwin Baldwin - Levee - 51MIPC3401

Activitiy Category:

Rehabilitation/reconstruction of public facilities

Project Number:

3086

Projected Start Date: 07/01/2011

Benefit Type: Area Benefit (Census)

National Objective: Low/Mod

Activity Status:

Under Way **Project Title:** Municipalities Infrastructure Program **Projected End Date:** 12/31/2020 **Completed Activity Actual End Date:**

Responsible Organization: Town of Baldwin

Overall	Apr 1 thru Jun 30, 2020	To Date
Total Projected Budget from All Sources	N/A	\$1,000,000.00
Total Budget	\$0.00	\$1,000,000.00
Total Obligated	\$0.00	\$1,000,000.00
Total Funds Drawdown	\$75,303.18	\$934,551.30
Program Funds Drawdown	\$75,303.18	\$934,551.30
Program Income Drawdown	\$0.00	\$0.00
Program Income Received	\$0.00	\$0.00
Total Funds Expended	\$75,303.18	\$934,551.30
Town of Baldwin	\$75,303.18	\$934,551.30
Most Impacted and Distressed Expended	\$0.00	\$0.00
Match Contributed	\$0.00	\$0.00

Activity Description:

To add a levee protection system around neighborhoods in the west side of Baldwin.

Location Description:

Baldwin, St. Mary Parish, LA

Activity Progress Narrative:

Invoice for Levee District. Project completed.

	This Report Period	Cumulative Actual Total / Expected
	Total	Total
# of public facilities	0	0/1



	Beneficiaries - Area Benefit Census			
	Low	Mod	Total	Low/Mod
# of Persons	825	440	2395	52.82
LMI%:				52.82

Activity Locations

No Activity Locations found.

Other Funding Sources Budgeted - Detail

No Other Match Funding Sources Found

Other Funding Sources

No Other Funding Sources Found Total Other Funding Sources Amount

Community Development Systems Disaster Recovery Grant Reporting System (DRGR)



Activity Title:

Calvin-Wastewater Power Upgrades-64MIPS2301

Activitiy	Category:
-----------	-----------

Construction/reconstruction of water/sewer lines or systems

Project Number:

3086

Projected Start Date: 09/29/2015

Benefit Type: Area Benefit (Survey)

National Objective: Urgent Need

Activity Status: Completed Project Title: Municipalities Infrastructure Program Projected End Date: 10/09/2017 Completed Activity Actual End Date: 10/10/2017 Responsible Organization: Village of Calvin

Overall	Apr 1 thru Jun 30, 2020	To Date
Total Projected Budget from All Sources	N/A	\$167,779.89
Total Budget	\$0.00	\$167,779.89
Total Obligated	\$0.00	\$167,779.89
Total Funds Drawdown	\$0.00	\$167,779.89
Program Funds Drawdown	\$0.00	\$167,779.89
Program Income Drawdown	\$0.00	\$0.00
Program Income Received	\$0.00	\$0.00
Total Funds Expended	\$0.00	\$167,779.89
Village of Calvin	\$0.00	\$167,779.89
Most Impacted and Distressed Expended	\$0.00	\$0.00
Match Contributed	\$0.00	\$0.00

Activity Description:

The proposed project involves the installation of four (4) permanent generators at the primary stations within the denoted target area. The proposed emergeny power installations shall provide for uninterrupted service and shall eliminate the referenced back-up and septic conditions within the collection system.

Location Description:

455 Elliott Avenue, Calvin, LA 71410

Activity Progress Narrative:

No APA necessary, there were no expenditures in this quarter.

	This Report Period	Cumulative Actual Total / Expected
	Total	Total
# of public facilities	0	0/1



No Beneficiaries Performance Measures found.

Activity Locations

No Activity Locations found.

Other Funding Sources Budgeted - Detail No Other Match Funding Sources Found

Other Funding Sources No Other Funding Sources Found

Total Other Funding Sources

Amount

Project # / 3087 / Economic Revitalization

Grantee Activity Number: Activity Title:

10DRLG2901 - SOWELA SOWELA - 10DRLG2901

Activitiy Category: Construction of buildings for the general conduct of Project Number: 3087 Projected Start Date: 04/01/2013 Benefit Type: Area Benefit (Census)

National Objective: Urgent Need

Activity Status: Under Way Project Title: Economic Revitalization Projected End Date: 06/30/2020 Completed Activity Actual End Date:

Responsible Organization: LCTCS Facilities Corporation

Overall	Apr 1 thru Jun 30, 2020	To Date
Total Projected Budget from All Sources	N/A	\$4,848,511.00
Total Budget	\$0.00	\$4,848,511.00
Total Obligated	\$0.00	\$4,848,511.00
Total Funds Drawdown	\$0.00	\$4,848,511.00
Program Funds Drawdown	\$0.00	\$4,848,511.00
Program Income Drawdown	\$0.00	\$0.00
Program Income Received	\$0.00	\$0.00
Total Funds Expended	\$0.00	\$4,848,511.00



LCTCS Facilities Corporation	\$0.00	\$4,848,511.00
Most Impacted and Distressed Expended	\$0.00	\$0.00
Match Contributed	\$0.00	\$0.00

Activity Description:

To provide for construction of the Workforce Training facility at SOWELA Technical Community College - partially funded by this activity and funds within the Katrina/Rita grants

Location Description:

Lake Charles, LA

Activity Progress Narrative:

No APA necessary, there were no expenditures in this quarter.

Accomplishments Performance Measures

No Accomplishments Performance Measures

Beneficiaries Performance Measures

	Beneficia	Beneficiaries - Area Benefit Census			
	Low	Mod	Total	Low/Mod	
# of Persons	112204	69657	417641	43.54	
LMI%:				43.54	

Activity Locations

No Activity Locations found.

Other Funding Sources Budgeted - Detail

No Other Match Funding Sources Found

Other Funding Sources

No Other Funding Sources Found Total Other Funding Sources



17DRLG7001-Mary Bird Perkins-EBR EBR-Mary Bird Perkins-17DRLG7001

Activitiy Category: Public services

Project Number: 3087 Projected Start Date: 12/09/2014 Benefit Type: Area Benefit (Census)

National Objective: Low/Mod

Activity Status: Completed Project Title: Economic Revitalization Projected End Date: 12/09/2014 Completed Activity Actual End Date:

Responsible Organization:

Mary Bird Perkins Cancer Center

Overall	Apr 1 thru Jun 30, 2020	To Date
Total Projected Budget from All Sources	N/A	\$250,000.00
Total Budget	\$0.00	\$250,000.00
Total Obligated	\$0.00	\$250,000.00
Total Funds Drawdown	\$0.00	\$250,000.00
Program Funds Drawdown	\$0.00	\$250,000.00
Program Income Drawdown	\$0.00	\$0.00
Program Income Received	\$0.00	\$0.00
Total Funds Expended	\$0.00	\$250,000.00
East Baton Rouge Parish	\$0.00	\$0.00
Mary Bird Perkins Cancer Center	\$0.00	\$250,000.00
Most Impacted and Distressed Expended	\$0.00	\$0.00
Match Contributed	\$0.00	\$448,433.63

Activity Description:

The goal of the project is to reduce Louisiana's high cancer mortality rate, especially among low-income and under-resourced adults in 18 southeast Louisiana parishes.

Location Description:

Baton Rouge, La. - EBR

Activity Progress Narrative:

No APA necessary, there were no expenditures in this quarter.

	This Report Period	Cumulative Actual Total / Expected
	Total	Total
# of Non-business	0	0/0



	Beneficia	Beneficiaries - Area Benefit Census			
	Low	Mod	Total	Low/Mod	
# of Persons	0	0	0	0	
LMI%:					

Activity Locations

No Activity Locations found.

Other Funding Sources Budgeted - Detail

No Other Match Funding Sources Found

Other Funding Sources

No Other Funding Sources Found Total Other Funding Sources



17DRLG9201 - SU AgCenter SU AgCenter - 17DRLG9201

Activitiy Category:

Public services **Project Number:** 3087 **Projected Start Date:** 05/01/2016 **Benefit Type:** Area Benefit (Census)

National Objective: Low/Mod

Activity Status: Under Way

Project Title: Economic Revitalization Projected End Date: 12/31/2020 Completed Activity Actual End Date:

Responsible Organization:

Southern University at New Orleans

Overall	Apr 1 thru Jun 30, 2020	To Date
Total Projected Budget from All Sources	N/A	\$1,500,000.00
Total Budget	\$0.00	\$1,500,000.00
Total Obligated	\$0.00	\$1,500,000.00
Total Funds Drawdown	\$201,207.60	\$1,094,389.41
Program Funds Drawdown	\$201,207.60	\$1,094,389.41
Program Income Drawdown	\$0.00	\$0.00
Program Income Received	\$0.00	\$0.00
Total Funds Expended	\$201,207.60	\$1,094,389.41
Southern University at New Orleans	\$0.00	\$893,181.81
Southern University Baton Rouge	\$201,207.60	\$201,207.60
Most Impacted and Distressed Expended	\$0.00	\$0.00
Match Contributed	\$0.00	\$0.00

Activity Description:

The SUAREC will use all of its available resources to recruit participants into the planned programs being offered with this opportunity. These resources include, but are not limited to using data bases, working with extension agents currently employed with Cooperative Extension Services, referrals from other local/state agencies.

Location Description:

Baton Rouge, La

Activity Progress Narrative:

Request for invoices for monthly expenditures for project.

Accomplishments Performance Measures



	Beneficiarie	Beneficiaries - Area Benefit Census		
	Low	Mod	Total	Low/Mod
# of Persons	0	0	3500	0.00
LMI%:				41.05

Activity Locations

No Activity Locations found.

Other Funding Sources Budgeted - Detail

No Other Match Funding Sources Found

Other Funding Sources

No Other Funding Sources Found Total Other Funding Sources



18DINW7001 - LA CAP LA Center Against Poverty (DINW)

Activitiy Category:

Public services **Project Number:** 3087 **Projected Start Date:** 10/01/2011 **Benefit Type:** Direct Benefit (Persons)

National Objective: Low/Mod

Activity Status: Completed Project Title: Economic Revitalization Projected End Date: 07/15/2014 Completed Activity Actual End Date:

Responsible Organization:

Louisiana Center Against Poverty, Inc

Overall	Apr 1 thru Jun 30, 2020	To Date
Total Projected Budget from All Sources	N/A	\$200,000.00
Total Budget	\$0.00	\$200,000.00
Total Obligated	\$0.00	\$200,000.00
Total Funds Drawdown	\$0.00	\$200,000.00
Program Funds Drawdown	\$0.00	\$200,000.00
Program Income Drawdown	\$0.00	\$0.00
Program Income Received	\$0.00	\$0.00
Total Funds Expended	\$0.00	\$200,000.00
Louisiana Center Against Poverty, Inc	\$0.00	\$200,000.00
Most Impacted and Distressed Expended	\$0.00	\$0.00
Match Contributed	\$0.00	\$0.00

Activity Description:

Workforce training targeting the following industries: Cultural Economy, General Office, Retail Service, Food Industry, and Technology Training (computers, etc)

Location Description:

Louisiana Center Against Poverty, Inc. LACAP Facilities in East Carroll, Madison, Richland, and Ouachita Parishes will offer training.

Activity Progress Narrative:

No APA necessary, there were no expenditures in this quarter.

	This Report Period	Cumulative Actual Total / Expected
	Total	Total
# of Businesses	0	0/0



	This Report Period			Cumulative			
	Low	Mod	Total	Low	Mod	Total	Low/Mod
# of Persons	0	146	199	0/0	300/140	444/140	67.57

Activity Locations

No Activity Locations found.

Other Funding Sources Budgeted - Detail No Other Match Funding Sources Found

Other Funding Sources

No Other Funding Sources Found Total Other Funding Sources



Grantee Activity Number:

31DINW7001 - La Tech Louisiana Tech (DINW)

Activitiy Category:

Activity Title:

Econ. development or recovery activity that creates/retains

Project Number:

3087

Projected Start Date: 10/01/2011

Benefit Type: Direct Benefit (Persons)

National Objective: Low/Mod

Activity Status:

Completed **Project Title: Economic Revitalization Projected End Date:** 09/15/2014

Completed Activity Actual End Date:

Responsible Organization:

Louisiana Tech University

Overall	Apr 1 thru Jun 30, 2020	To Date
Total Projected Budget from All Sources	N/A	\$945,939.17
Total Budget	\$0.00	\$945,939.17
Total Obligated	\$0.00	\$945,939.17
Total Funds Drawdown	\$0.00	\$945,939.17
Program Funds Drawdown	\$0.00	\$945,939.17
Program Income Drawdown	\$0.00	\$0.00
Program Income Received	\$0.00	\$0.00
Total Funds Expended	\$0.00	\$945,939.17
Louisiana Tech University	\$0.00	\$945,939.17
Most Impacted and Distressed Expended	\$0.00	\$0.00
Match Contributed	\$0.00	\$0.00

Activity Description:

Workforce training in the following Information Sectors: Cyber Security, Geospatial Data & GIS, Information Technology, Telecommunications, Computer-aided Design, and Innovative Ventures.

Location Description:

Louisiana Tech Campus, Ruston, LA

Activity Progress Narrative:

No APA necessary, there were no expenditures in this quarter.

	This Report Period	Cumulative Actual Total / Expected
	Total	Total
# of buildings (non-residential)	0	0/0
# of Businesses	0	0/0



	This Report Period			Cumulative Actual Total / Expected				
	Low	Mod	Total	Low	Mod	т	otal Low/Mod%	
# of Permanent Jobs Created	0	36	55	0/0	72/120	110/	65.45	
	This	This Report Period			Cumulative Actual Total / Expected			
	Low	Mod	Total	Low	Mod	Total	Low/Mod	
# of Persons	0	146	199	0/0	292/300	398/300	73.37	

Activity Locations

No Activity Locations found.

Other Funding Sources Budgeted - Detail

No Other Match Funding Sources Found

Other Funding Sources

No Other Funding Sources Found Total Other Funding Sources



Grantee Activity Number: Activity Title:

31DRLG7001 - LA [·]	Tech Business	Expansion
LA Tech Business	Expansion - 31	DRLG7001

Activitiy Category:

Rehabilitation/reconstruction of public facilities

Project Number:

3087

Projected Start Date: 01/01/2015

Benefit Type: Area Benefit (Census)

National Objective:

Urgent Need

Activity Status: Completed Project Title: Economic Revitalization Projected End Date: 03/31/2019 Completed Activity Actual End Date:

Responsible Organization:

Division of Administration Facility Planning

Overall	Apr 1 thru Jun 30, 2020	To Date
Total Projected Budget from All Sources	N/A	\$2,200,000.00
Total Budget	\$0.00	\$2,200,000.00
Total Obligated	\$0.00	\$2,200,000.00
Total Funds Drawdown	\$0.00	\$2,200,000.00
Program Funds Drawdown	\$0.00	\$2,200,000.00
Program Income Drawdown	\$0.00	\$0.00
Program Income Received	\$0.00	\$0.00
Total Funds Expended	\$0.00	\$2,200,000.00
Division of Administration Facility Planning	\$0.00	\$764,314.87
Louisiana Tech University	\$0.00	\$1,435,685.13
Most Impacted and Distressed Expended	\$0.00	\$0.00
Match Contributed	\$0.00	\$0.00

Activity Description:

The addition to the Louisiana Tech University College of Business will enable the College and the University as a whole to expand our efforts to meet urgent workforce needs in key occupational and industry sectors in the coming years by increasing education attainment and skill levels of our regionsl workforce serving those key sectors. Meeting these urgent needs will create significant employment opportunities for a wide variety of jobs at varying skill levels helping to reduce out-migration, raise regional wage and earnings levels, relieve poverty and reduce unemployment.

Location Description:

Louisiana Tech University in Ruston, LA

Activity Progress Narrative:

No APA necessary, there were no expenditures in this quarter.

Accomplishments Performance Measures

This Report Period

Cumulative Actual Total / Expected Total



	Benefici	Beneficiaries - Area Benefit Census			
	Low	Mod	Total	Low/Mod	
# of Persons	0	0	1	0.00	
LMI%:				44.63	

Activity Locations

No Activity Locations found.

Other Funding Sources Budgeted - Detail

No Other Match Funding Sources Found

Other Funding Sources No Other Funding Sources Found Total Other Funding Sources





36DINW7002 - Urban Strategies Urban Strategies (DINW)

Activitiy Category:	Activity Status:
Public services	Completed
Project Number:	Project Title:
3087	Economic Revitalization
Projected Start Date:	Projected End Date:
01/01/2012	12/15/2015
Benefit Type: Direct Benefit (Persons)	Completed Activity Actual End Date:
National Objective:	Responsible Organization:
Low/Mod	Urban Strategies

Overall	Apr 1 thru Jun 30, 2020	To Date
Total Projected Budget from All Sources	N/A	\$981,576.71
Total Budget	\$0.00	\$981,576.71
Total Obligated	\$0.00	\$981,576.71
Total Funds Drawdown	\$0.00	\$981,576.71
Program Funds Drawdown	\$0.00	\$981,576.71
Program Income Drawdown	\$0.00	\$0.00
Program Income Received	\$0.00	\$0.00
Total Funds Expended	\$0.00	\$981,576.71
Urban Strategies	\$0.00	\$981,576.71
Most Impacted and Distressed Expended	\$0.00	\$0.00
Match Contributed	\$0.00	\$0.00

Activity Description:

Training classes offered to individuals in the areas of construction, healthcare, food industry, and customer service.

Location Description:

Courses to be offered at various training locations depending on the training provider. All training to take place in Orleans Parish.

Activity Progress Narrative:

No APA necessary, there were no expenditures in this quarter.

Accomplishments Performance Measures



	This Report Period		Cumulative Actual Total / Expected				
	Low	Mod	Total	Low	Mod	Total	Low/Mod
# of Persons	0	124	128	0/131	248/0	256/141	96.88

Activity Locations

No Activity Locations found.

Other Funding Sources Budgeted - Detail

No Other Match Funding Sources Found

Other Funding Sources

No Other Funding Sources Found Total Other Funding Sources



36DINW7301 - District 2 District 2 Workforce Training (DINW)

Activitiy Category: Public services Project Number:

3087 Projected Start Date: 10/31/2010 Benefit Type:

Direct Benefit (Persons) National Objective:

Low/Mod

Activity Status: Completed Project Title: Economic Revitalization Projected End Date: 11/03/2012 Completed Activity Actual End Date:

Responsible Organization:

District 2 Community Enhancement Corporation

Overall	Apr 1 thru Jun 30, 2020	To Date
Total Projected Budget from All Sources	N/A	\$349,220.55
Total Budget	\$0.00	\$349,220.55
Total Obligated	\$0.00	\$349,220.55
Total Funds Drawdown	\$0.00	\$349,220.55
Program Funds Drawdown	\$0.00	\$349,220.55
Program Income Drawdown	\$0.00	\$0.00
Program Income Received	\$0.00	\$0.00
Total Funds Expended	\$0.00	\$349,220.55
District 2 Community Enhancement Corporation	\$0.00	\$349,220.55
Most Impacted and Distressed Expended	\$0.00	\$0.00
Match Contributed	\$0.00	\$0.00

Activity Description:

Training classes offered to high school students in the areas of fashion, music, and other arts.

Location Description:

Classes to be offered at various schools in the Recovery School District (RSD) in New Olreans, LA

Activity Progress Narrative:

No APA necessary, there were no expenditures in this quarter.

Accomplishments Performance Measures



	This Report Period			Cumulative Actual Total / Expected			
	Low	Mod	Total	Low	Mod	Total	Low/Mod
# of Persons	94	0	307	188/77	0/0	614/150	30.62

Activity Locations

No Activity Locations found.

Other Funding Sources Budgeted - Detail

No Other Match Funding Sources Found

Other Funding Sources

No Other Funding Sources Found Total Other Funding Sources



Grantee Activity Number: Activity Title:

65DINU7301 - Fast Forward Restart Fast Forward Restart (DINU)

Activitiy Category: Public services

Project Number: 3087 Projected Start Date: 01/01/2012 Benefit Type:

Direct Benefit (Persons)
National Objective:

Urgent Need

Activity Status: Completed Project Title: Economic Revitalization Projected End Date: 03/21/2014 Completed Activity Actual End Date:

Responsible Organization:

Fast Forward Restart

Overall	Apr 1 thru Jun 30, 2020	To Date
Total Projected Budget from All Sources	N/A	\$229,010.66
Total Budget	\$0.00	\$229,010.66
Total Obligated	\$0.00	\$229,010.66
Total Funds Drawdown	\$0.00	\$229,010.66
Program Funds Drawdown	\$0.00	\$229,010.66
Program Income Drawdown	\$0.00	\$0.00
Program Income Received	\$0.00	\$0.00
Total Funds Expended	\$0.00	\$229,010.66
Fast Forward Restart	\$0.00	\$229,010.66
Most Impacted and Distressed Expended	\$0.00	\$0.00
Match Contributed	\$0.00	\$0.00

Activity Description:

Technical Assistance to small businesses and entrepreneurs.

Location Description:

Orleans Parish

Activity Progress Narrative:

No APA necessary, there were no expenditures in this quarter.

Accomplishments Performance Measures



	This Report Period			Cumula	Cumulative Actual Total / Expected		
	Low	Mod	Total	Low	Mod	Total	Low/Mod
# of Persons	0	39	98	0/0	78/0	196/410	39.80

Activity Locations

No Activity Locations found.

Other Funding Sources Budgeted - Detail

No Other Match Funding Sources Found

Other Funding Sources

No Other Funding Sources Found Total Other Funding Sources



Grantee Activity Number: Activity Title:

65DINU7302 - SLEC SLEC (DINU)

Activitiy Category: Public services

Project Number: 3087 Projected Start Date: 01/01/2012 Benefit Type:

Direct Benefit (Persons)
National Objective:

Urgent Need

Activity Status: Completed Project Title: Economic Revitalization Projected End Date: 03/26/2014 Completed Activity Actual End Date:

Responsible Organization:

South Louisiana Economic Council

Overall	Apr 1 thru Jun 30, 2020	To Date
Total Projected Budget from All Sources	N/A	\$250,704.96
Total Budget	\$0.00	\$250,704.96
Total Obligated	\$0.00	\$250,704.96
Total Funds Drawdown	\$0.00	\$250,704.96
Program Funds Drawdown	\$0.00	\$250,704.96
Program Income Drawdown	\$0.00	\$0.00
Program Income Received	\$0.00	\$0.00
Total Funds Expended	\$0.00	\$250,704.96
South Louisiana Economic Council	\$0.00	\$250,704.96
Most Impacted and Distressed Expended	\$0.00	\$0.00
Match Contributed	\$0.00	\$0.00

Activity Description:

Technical Assistance to small businesses and entrepreneurs.

Location Description:

Terrebonne Parish

Activity Progress Narrative:

No APA necessary, there were no expenditures in this quarter.

Accomplishments Performance Measures



	This Report Period		Cumulative Actual Total / Expected				
	Low	Mod	Total	Low	Mod	Total	Low/Mod
# of Persons	0	3	10	0/0	6/0	20/765	30.00

Activity Locations

No Activity Locations found.

Other Funding Sources Budgeted - Detail

No Other Match Funding Sources Found

Other Funding Sources

No Other Funding Sources Found Total Other Funding Sources



65DINU7303 - LSBDC LSBDC (DINU)

Activitiy Category:

Public services **Project Number:** 3087 **Projected Start Date:** 02/01/2014 **Benefit Type:** Direct Benefit (Persons)

National Objective:

Urgent Need

Activity Status:

Completed **Project Title:** Economic Revitalization **Projected End Date:** 05/20/2016 **Completed Activity Actual End Date:**

Responsible Organization:

Loyola University New Orleans

Overall	Apr 1 thru Jun 30, 2020	To Date
Total Projected Budget from All Sources	N/A	\$31,335.59
Total Budget	\$0.00	\$31,335.59
Total Obligated	\$0.00	\$31,335.59
Total Funds Drawdown	\$0.00	\$31,335.59
Program Funds Drawdown	\$0.00	\$31,335.59
Program Income Drawdown	\$0.00	\$0.00
Program Income Received	\$0.00	\$0.00
Total Funds Expended	\$0.00	\$31,335.59
Loyola University New Orleans	\$0.00	\$31,335.59
Most Impacted and Distressed Expended	\$0.00	\$0.00
Match Contributed	\$0.00	\$0.00

Activity Description:

Technical Assistance to small businesses and entrepreneurs.

Location Description:

Orleans Parish

Activity Progress Narrative:

No APA necessary, there were no expenditures in this quarter.

Accomplishments Performance Measures

No Accomplishments Performance Measures

Beneficiaries Performance Measures

This Report	Period		Cumulative Actual T	otal / Expected		
Low	Mod	Total	Low	Mod	Total	Low/Mod%



# of Cases opened	0	0	138	0/0	0/0	276/138	0.00
# of Cases closed	0	0	138	0/0	0/0	276/138	0.00

	Thi	This Report Period		Cumulative	Cumulative Actual Total / Expected		
	Low	Mod	Total	Low	Mod	Total	Low/Mod
# of Persons	0	32	81	0/0	64/0	162/138	39.51

Activity Locations

No Activity Locations found.

Other Funding Sources Budgeted - Detail

No Other Match Funding Sources Found

Other Funding Sources No Other Funding Sources Found Total Other Funding Sources



65DINV7305 - ACCION TA - LMI ACCION Technical Assistance - LMI (DINV)

Activitiy Category:

Public services **Project Number:** 3087 **Projected Start Date:** 01/01/2011 **Benefit Type:** Direct Benefit (Persons)

National Objective:

Low/Mod

Activity Status: Completed Project Title: Economic Revitalization Projected End Date: 04/19/2013 Completed Activity Actual End Date:

Responsible Organization:

ACCION Texas, Inc., DBA ACCION Texas-Louisiana

Overall	Apr 1 thru Jun 30, 2020	To Date
Total Projected Budget from All Sources	N/A	\$24,732.63
Total Budget	\$0.00	\$24,732.63
Total Obligated	\$0.00	\$24,732.63
Total Funds Drawdown	\$0.00	\$24,732.63
Program Funds Drawdown	\$0.00	\$24,732.63
Program Income Drawdown	\$0.00	\$0.00
Program Income Received	\$0.00	\$0.00
Total Funds Expended	\$0.00	\$24,732.63
ACCION Texas, Inc., DBA ACCION Texas-Louisiana	\$0.00	\$24,732.63
Most Impacted and Distressed Expended	\$0.00	\$0.00
Match Contributed	\$0.00	\$0.00

Activity Description:

See 65DINV7304 - ACCION Loan - LMI

Location Description:

See 65DINV7304 - ACCION Loan - LMI

Activity Progress Narrative:

No APA necessary, there were no expenditures in this quarter.

	This Report Period	Cumulative Actual Total / Expected
	Total	Total
# of Businesses	0	0/0



	This	This Report Period		Cumulative Actual Total / Expected			
	Low	Mod	Total	Low	Mod	Total	Low/Mod
# of Persons	0	0	0	10/0	0/0	14/0	71.43

Activity Locations

No Activity Locations found.

Other Funding Sources Budgeted - Detail

No Other Match Funding Sources Found

Other Funding Sources

No Other Funding Sources Found Total Other Funding Sources



65DINV7305 - ACCION TA - UN ACCION Technical Assistance - UN

Activitiy Category:

Public services **Project Number:** 3087 **Projected Start Date:** 01/01/2011 **Benefit Type:** Direct Benefit (Persons)

National Objective:

Urgent Need

Activity Status: Completed Project Title: Economic Revitalization Projected End Date: 04/19/2013 Completed Activity Actual End Date:

Responsible Organization:

ACCION Texas, Inc., DBA ACCION Texas-Louisiana

Overall	Apr 1 thru Jun 30, 2020	To Date
Total Projected Budget from All Sources	N/A	\$53,565.52
Total Budget	\$0.00	\$53,565.52
Total Obligated	\$0.00	\$53,565.52
Total Funds Drawdown	\$0.00	\$53,565.52
Program Funds Drawdown	\$0.00	\$53,565.52
Program Income Drawdown	\$0.00	\$0.00
Program Income Received	\$0.00	\$0.00
Total Funds Expended	\$0.00	\$53,565.52
ACCION Texas, Inc., DBA ACCION Texas-Louisiana	\$0.00	\$53,565.52
Most Impacted and Distressed Expended	\$0.00	\$0.00
Match Contributed	\$0.00	\$0.00

Activity Description:

See 65DINV7304 - ACCION Loan - LMI

Location Description:

See 65DINV7304 - ACCION Loan - LMI

Activity Progress Narrative:

No APA necessary, there were no expenditures in this quarter.

	This Report Period	Cumulative Actual Total / Expected
	Total	Total
# of Businesses	0	0/0



	This Report Period		Cumulative Actual Total / Expected				
	Low	Mod	Total	Low	Mod	Total	Low/Mod
# of Persons	0	0	0	0/0	0/0	0/0	0

Activity Locations

No Activity Locations found.

Other Funding Sources Budgeted - Detail

No Other Match Funding Sources Found

Other Funding Sources

No Other Funding Sources Found Total Other Funding Sources



65DINV7308 - Capital Access Proj. TA - LMI Capital Access Project TA - LMI (DINV)

Activitiy Category:	Activity Status:
Public services	Completed
Project Number:	Project Title:
3087	Economic Revitalization
Projected Start Date:	Projected End Date:
12/31/2010	03/29/2012
Benefit Type:	Completed Activity Actual End Date:
Direct Benefit (Persons)	
National Objective:	Responsible Organization:
Low/Mod	Capital Access Project Inc.

Overall	Apr 1 thru Jun 30, 2020	To Date
Total Projected Budget from All Sources	N/A	\$22,946.57
Total Budget	\$0.00	\$22,946.57
Total Obligated	\$0.00	\$22,946.57
Total Funds Drawdown	\$0.00	\$22,946.57
Program Funds Drawdown	\$0.00	\$22,946.57
Program Income Drawdown	\$0.00	\$0.00
Program Income Received	\$0.00	\$0.00
Total Funds Expended	\$0.00	\$22,946.57
Capital Access Project Inc.	\$0.00	\$22,946.57
Most Impacted and Distressed Expended	\$0.00	\$0.00
Match Contributed	\$0.00	\$0.00

Activity Description:

Capital Access Project is dedicated to supporting the creation of competitively viable small, disadvantaged, minority-, and women-owned firms through business development assistance by identifying, qualifying, and matching those firms with public and private sector capital and resources to start or expand their businesses, create jobs, and create an economic impact that would otherwise not exist without our efforts.

Location Description:

New Orleans MSA

Activity Progress Narrative:

No APA necessary, there were no expenditures in this quarter.

	This Report Period	Cumulative Actual Total / Expected
	Total	Total
# of Businesses	0	200/200



	This Report Period			Cumulative Actual Total / Expected				
	Low	Mod	Total	Low	Mod	Total	Low/Mod	
# of Persons	0	0	0	0/0	0/0	0/0	0	
Activity Locations								
No Activity Locations found.								

Other Funding Sources Budgeted - Detail No Other Match Funding Sources Found

Other Funding Sources

No Other Funding Sources Found Total Other Funding Sources



Grantee Activity Number: Activity Title:

Activitiy Category:

Public services **Project Number:** 3087 **Projected Start Date:** 01/01/2011 **Benefit Type:** Direct Benefit (Persons)

National Objective: Urgent Need

65DINV7308 - Capital Access Proj. TA - UN Capital Access Project TA - UN (DINV)

Activity Status: Completed Project Title: Economic Revitalization Projected End Date: 03/29/2012 Completed Activity Actual End Date:

Responsible Organization:

Capital Access Project Inc.

Overall	Apr 1 thru Jun 30, 2020	To Date
Total Projected Budget from All Sources	N/A	\$8,791.29
Total Budget	\$0.00	\$8,791.29
Total Obligated	\$0.00	\$8,791.29
Total Funds Drawdown	\$0.00	\$8,791.29
Program Funds Drawdown	\$0.00	\$8,791.29
Program Income Drawdown	\$0.00	\$0.00
Program Income Received	\$0.00	\$0.00
Total Funds Expended	\$0.00	\$8,791.29
Capital Access Project Inc.	\$0.00	\$8,791.29
Most Impacted and Distressed Expended	\$0.00	\$0.00
Match Contributed	\$0.00	\$0.00

Activity Description:

See 65DINV7308 - Capital Access Proj. TA - LMI

Location Description:

See 65DINV7308 - Capital Access Proj. TA - LMI

Activity Progress Narrative:

No APA necessary, there were no expenditures in this quarter.

Accomplishments Performance Measures



	This Report Period			Cumulative Actual Total / Expected			
	Low	Mod	Total	Low	Mod	Total	Low/Mod
# of Persons	0	0	0	0/0	0/0	2/0	0.00

Activity Locations

No Activity Locations found.

Other Funding Sources Budgeted - Detail

No Other Match Funding Sources Found

Other Funding Sources

No Other Funding Sources Found Total Other Funding Sources



65DINV7311 - CENLA TA - LMI CENLA Technical Assistance - LMI (DINV)

Activitiy Category:

Public services **Project Number:** 3087 **Projected Start Date:** 12/31/2010 **Benefit Type:** Direct Benefit (Persons)

National Objective:

Low/Mod

Activity Status: Completed Project Title: Economic Revitalization Projected End Date: 07/03/2015 Completed Activity Actual End Date:

Responsible Organization:

Cenla Advantage Partnership

Overall	Apr 1 thru Jun 30, 2020	To Date
Total Projected Budget from All Sources	N/A	\$132,177.72
Total Budget	\$0.00	\$132,177.72
Total Obligated	\$0.00	\$132,177.72
Total Funds Drawdown	\$0.00	\$132,177.72
Program Funds Drawdown	\$0.00	\$132,177.72
Program Income Drawdown	\$0.00	\$0.00
Program Income Received	\$0.00	\$0.00
Total Funds Expended	\$0.00	\$136,884.49
Cenla Advantage Partnership	\$0.00	\$136,884.49
Most Impacted and Distressed Expended	\$0.00	\$0.00
Match Contributed	\$0.00	\$0.00

Activity Description:

Technical Assistance to entrepreneurs in Rapides Parish

Location Description:

Rapides Parish

Activity Progress Narrative:

No APA necessary, there were no expenditures in this quarter.

Accomplishments Performance Measures



	This Report Period			Cumula	tive Actual Tota	I / Expected	
	Low	Mod	Total	Low	Mod	Total	Low/Mod
# of Persons	0	0	0	0/0	86/464	86/464	100.00

Activity Locations

No Activity Locations found.

Other Funding Sources Budgeted - Detail

No Other Match Funding Sources Found

Other Funding Sources

No Other Funding Sources Found Total Other Funding Sources



65DINV7318 - IDEA TA - UN IDEA TA - UN (DINV)

Activitiy Category:

Public services **Project Number:** 3087 **Projected Start Date:** 02/01/2011 **Benefit Type:** Direct Benefit (Persons)

National Objective:

Urgent Need

Activity Status: Completed Project Title: Economic Revitalization Projected End Date: 06/16/2014 Completed Activity Actual End Date:

Responsible Organization: The Idea Village

Overall	Apr 1 thru Jun 30, 2020	To Date
Total Projected Budget from All Sources	N/A	\$500,000.00
Total Budget	\$0.00	\$500,000.00
Total Obligated	\$0.00	\$500,000.00
Total Funds Drawdown	\$0.00	\$500,000.00
Program Funds Drawdown	\$0.00	\$500,000.00
Program Income Drawdown	\$0.00	\$0.00
Program Income Received	\$0.00	\$0.00
Total Funds Expended	\$0.00	\$500,000.00
The Idea Village	\$0.00	\$500,000.00
Most Impacted and Distressed Expended	\$0.00	\$0.00
Match Contributed	\$0.00	\$0.00

Activity Description:

Technical Assistance to small businesses and entrepreneurs.

Location Description:

The Idea Village proposes to service the following parishes: Acadia, Allen, Beauregard, Calcasieu, Cameron, Iberia, Jefferson, Jefferson Davis, Lafourche, Orleans, Plaquemines, St. Bernard, St. Charles, St. John, St. Mary, St. Tammany, Tangipahoa, Terrebonne, Vermilion or Washington.

Activity Progress Narrative:

No APA necessary, there were no expenditures in this quarter.

Accomplishments Performance Measures



	This Report Period			Cumulative Actual Total / Expected			
	Low	Mod	Total	Low	Mod	Total	Low/Mod
# of Persons	0	0	0	0/0	0/526	0/1052	0

Activity Locations

No Activity Locations found.

Other Funding Sources Budgeted - Detail

No Other Match Funding Sources Found

Other Funding Sources

No Other Funding Sources Found Total Other Funding Sources



65DRLG7003-Boys and Girls Club-Multi Parish

Activity Title:

Multi Parish-Boys and Girls Club-65DRLG7003

Activitiy Category:	Activity Status:
Public services	Completed
Project Number:	Project Title:
3087	Economic Revitalization
Projected Start Date:	Projected End Date:
12/31/2013	06/18/2014
Benefit Type: Area Benefit (Census)	Completed Activity Actual End Date:
National Objective:	Responsible Organization:
Low/Mod	Jefferson Parish

Overall	Apr 1 thru Jun 30, 2020	To Date	
Total Projected Budget from All Sources	N/A	\$186,286.39	
Total Budget	\$0.00	\$186,286.39	
Total Obligated	\$0.00	\$186,286.39	
Total Funds Drawdown	\$0.00	\$186,286.39	
Program Funds Drawdown	\$0.00	\$186,286.39	
Program Income Drawdown	\$0.00	\$0.00	
Program Income Received	\$0.00	\$0.00	
Total Funds Expended	\$0.00	\$186,286.39	
East Baton Rouge Parish	\$0.00	\$0.00	
Iberia Parish	\$0.00	\$0.00	
Jefferson Parish	\$0.00	\$186,286.39	
Most Impacted and Distressed Expended	\$0.00	\$0.00	
Match Contributed	\$0.00	\$0.00	

Activity Description:

The Louisiana Alliance will expand programs to more youth as well as maintain existing programs struggling to provide services because of loss of funding.

Location Description:

Multi-Parish

Activity Progress Narrative:

No APA necessary, there were no expenditures in this quarter.



Accomplishments Performance Measures

No Accomplishments Performance Measures

Beneficiaries Performance Measures

	Beneficiaries - Area Benefit Censu	us	
	Low Mod 1	Total	Low/Mod
# of Persons	550 0	550	100.00
LMI%:			

Activity Locations

No Activity Locations found.

Other Funding Sources Budgeted - Detail

No Other Match Funding Sources Found

Other Funding Sources

No Other Funding Sources Found Total Other Funding Sources



65DRLG9201-PEIP-18th Judicial District 18th Judicial District-PEIP-65DRLG9201

Activitiy	Category:
Public ser	vices

Project Number: 3087 Projected Start Date: 09/11/2012 Benefit Type: Area Benefit (Census)

National Objective: Low/Mod Activity Status: Completed Project Title: Economic Revitalization Projected End Date: 02/19/2016 Completed Activity Actual End Date:

Responsible Organization:

18th Judicial District

Overall	Apr 1 thru Jun 30, 2020	To Date
Total Projected Budget from All Sources	N/A	\$299,838.91
Total Budget	\$0.00	\$299,838.91
Total Obligated	\$0.00	\$299,838.91
Total Funds Drawdown	\$0.00	\$299,838.91
Program Funds Drawdown	\$0.00	\$299,838.91
Program Income Drawdown	\$0.00	\$0.00
Program Income Received	\$0.00	\$0.00
Total Funds Expended	\$0.00	\$299,838.91
18th Judicial District	\$0.00	\$299,838.91
Most Impacted and Distressed Expended	\$0.00	\$0.00
Match Contributed	\$0.00	\$0.00

Activity Description:

The Prosecutor's Early Intervention program targets children who are at risk for delinquency, violent crimes, and substances abuse.

Location Description:

West Baton Rouge, Pointe Coupee, and Iberville Parishes

Activity Progress Narrative:

No APA necessary, there were no expenditures in this quarter.

Accomplishments Performance Measures



	Beneficiaries	Beneficiaries - Area Benefit Census		
	Low	Mod	Total	Low/Mod
# of Persons	21534	12736	73415	46.68
LMI%:				46.68

Activity Locations

No Activity Locations found.

Other Funding Sources Budgeted - Detail

No Other Match Funding Sources Found

Other Funding Sources

No Other Funding Sources Found Total Other Funding Sources Amount

Project # / 3088 / Pilot Comprehensive Resiliency Program

Grantee Activity Number:	36PCPL1041 - Comp Resil - NORA
Activity Title:	NORA - Comp Resil - 36PCPL1041
Activitiy Category:	Activity Status:
Planning	Completed
Project Number:	Project Title:
3088	Pilot Comprehensive Resiliency Program
Projected Start Date:	Projected End Date:
12/31/2013	09/07/2017
Benefit Type: Area Benefit (Census)	Completed Activity Actual End Date:
National Objective:	Responsible Organization:
N/A	New Orleans Redevelopment Authority

Overall	Apr 1 thru Jun 30, 2020	To Date
Total Projected Budget from All Sources	N/A	\$404,397.23
Total Budget	\$0.00	\$404,397.23
Total Obligated	\$0.00	\$404,397.23
Total Funds Drawdown	\$0.00	\$404,363.52
Program Funds Drawdown	\$0.00	\$404,363.52
Program Income Drawdown	\$0.00	\$0.00
Program Income Received	\$0.00	\$0.00
Total Funds Expended	\$0.00	\$404,363.52



New Orleans Redevelopment Authority	\$0.00	\$404,363.52
Most Impacted and Distressed Expended	\$0.00	\$0.00
Match Contributed	\$0.00	\$0.00

Activity Description:

The activities of the Program are expected to assist in the execution of the Resiliency Program, which is designed to provide comprehensive non-structural recovery to Louisiana's most at-risk communities.

Location Description:

Orleans Parish

Activity Progress Narrative:

No APA necessary, there were no expenditures in this quarter.

Accomplishments Performance Measures

	This Report Period	Cumulative Actual Total / Expected		
	Total	Total		
# of Plans or Planning Products	0	0/1		

Beneficiaries Performance Measures

	Denenciaries - Area Denent Census			
	Low	Mod	Total	Low/Mod
# of Persons	175621	79523	467013	54.63
LMI%:				54.63

Activity Locations

No Activity Locations found.

Other Funding Sources Budgeted - Detail

No Other Match Funding Sources Found

Other Funding Sources

No Other Funding Sources Found Total Other Funding Sources

Project # / 3090 / Interoperable Communications

Grantee Activity Number:	65INOP2501 - LWIN Capacity Upgrade
Activity Title:	LWIN Capacity Upgrade (INOP)

Activitiy Category: Rehabilitation/reconstruction of public facilities Project Number: 3090 Projected Start Date: 04/01/2011 Benefit Type:

Activity Status: Completed Project Title: Interoperable Communications Projected End Date: 10/04/2013 Completed Activity Actual End Date:

Repeticiaries - Area Repetit Consus



Area Benefit (Census)

National Objective:

Urgent Need

Responsible Organization:

Louisiana Governor's Office of Homeland Security

Overall	Apr 1 thru Jun 30, 2020	To Date
Total Projected Budget from All Sources	N/A	\$13,662,251.14
Total Budget	\$0.00	\$13,662,251.14
Total Obligated	\$0.00	\$13,662,251.14
Total Funds Drawdown	\$0.00	\$13,662,251.14
Program Funds Drawdown	\$0.00	\$13,662,251.14
Program Income Drawdown	\$0.00	\$0.00
Program Income Received	\$0.00	\$0.00
Total Funds Expended	\$0.00	\$13,662,251.14
Louisiana Governor's Office of Homeland Security and	\$0.00	\$13,662,251.14
Most Impacted and Distressed Expended	\$0.00	\$0.00
Match Contributed	\$0.00	\$0.00

Activity Description:

Repairing first responder communications infrastructure damaged by Hurricanes Gustav and Ike. LWIN, a complex two-way radio interoperable communications network, provides mission critical communications to more than 59,000 first responders accross the state. These improvements will greatly enhance the public welfare and the citizens of Louisiana will be better protected in the event of future floods or hurricanes.

Location Description:

Gustav Ike affected parishes

Activity Progress Narrative:

No APA necessary, there were no expenditures in this quarter.

Accomplishments Performance Measures

No Accomplishments Performance Measures

Beneficiaries Performance Measures

	Beneficiari	Beneficiaries - Area Benefit Census		
	Low	Mod	Total	Low/Mod
# of Persons	1177322	713210	4332884	43.63
LMI%:				43.63

Activity Locations

No Activity Locations found.



Other Funding Sources Budgeted - Detail No Other Match Funding Sources Found

Other Funding Sources No Other Funding Sources Found Total Other Funding Sources





Grantee Activity Number: Activity Title:

Activitiy Category:

Rehabilitation/reconstruction of public facilities

Project Number:

3090

Projected Start Date: 07/01/2011

Benefit Type: Direct Benefit (Persons)

National Objective: **Urgent Need**

Activity Status: Completed **Project Title:** Interoperable Communications **Projected End Date:** 03/25/2013 **Completed Activity Actual End Date:**

Responsible Organization:

Louisiana Governor's Office of Homeland Security

Overall	Apr 1 thru Jun 30, 2020	To Date
Total Projected Budget from All Sources	N/A	\$3,412,406.00
Total Budget	\$0.00	\$3,412,406.00
Total Obligated	\$0.00	\$3,412,406.00
Total Funds Drawdown	\$0.00	\$3,412,406.00
Program Funds Drawdown	\$0.00	\$3,412,406.00
Program Income Drawdown	\$0.00	\$0.00
Program Income Received	\$0.00	\$0.00
Total Funds Expended	\$0.00	\$3,412,406.00
Louisiana Governor's Office of Homeland Security and	\$0.00	\$3,412,406.00
Most Impacted and Distressed Expended	\$0.00	\$0.00
Match Contributed	\$0.00	\$0.00

Activity Description:

To acquire and install a 4th Master Site to enhance system level redundancy and effectively provide a secondary communication path between the tower sites and an alternate Master Site.

Location Description:

7667 Independence Avenue, Baton Rouge, LA 70806

Activity Progress Narrative:

No APA necessary, there were no expenditures in this quarter.

	This Report Period	Cumulative Actual Total / Expected
	Total	Total
# of public facilities	0	0/0



	This Report Period		Cumulative Actual Total / Expected				
	Low	Mod	Total	Low	Mod	Total	Low/Mod
# of Persons	0	0	0	0/0	0/0	0/0	0

Activity Locations

No Activity Locations found.

Other Funding Sources Budgeted - Detail

No Other Match Funding Sources Found

Other Funding Sources No Other Funding Sources Found Total Other Funding Sources Amount

Project # / 3091 / Recovery Public Services Program

Grantee Activity Number: Activity Title:

Activitiy Category: Public services Project Number: 3091 Projected Start Date: 11/15/2012 Benefit Type:

Direct Benefit (Persons)

National Objective: Low/Mod

65YLAF9201 - Cecil J. Picard LA 4 Cecil J. Picard LA 4 - 65YLAF9201

Activity Status: Completed Project Title: Recovery Public Services Program Projected End Date: 02/19/2014 Completed Activity Actual End Date:

Responsible Organization:

Louisiana Division of Administration DBA The

Overall	Apr 1 thru Jun 30, 2020	To Date
Total Projected Budget from All Sources	N/A	\$19,845,472.07
Total Budget	\$0.00	\$19,845,472.07
Total Obligated	\$0.00	\$19,845,472.07
Total Funds Drawdown	\$0.00	\$19,845,472.07
Program Funds Drawdown	\$0.00	\$19,845,472.07
Program Income Drawdown	\$0.00	\$0.00
Program Income Received	\$0.00	\$0.00
Total Funds Expended	\$0.00	\$19,845,472.07
Louisiana Division of Administration DBA The	\$0.00	\$19,845,472.07
Most Impacted and Distressed Expended	\$0.00	\$0.00



Activity Description:

Cecil J. Picard LA 4 Program will provide high-quality early childhood education to children not enrolled in any other publically funded prekindergarten program and who are eligible to attend kindergarten the following year. The targeted population in these programs is children considered to be "at-risk" of achieving later academic success and children who are from low to moderate income families. The program utilizes research-based curricula and assessments to prepare children to enter kindergarten and to ensure they are ready for academic success.

Location Description:

The program will be located statewide and in all Gustav/Ike eligible parishes.

Activity Progress Narrative:

No APA necessary, there were no expenditures in this quarter.

Accomplishments Performance Measures

No Accomplishments Performance Measures

Beneficiaries Performance Measures

	This	This Report Period			Cumulative Actual Total / Expected		
	Low	Mod	Total	Low	Mod	Total	Low/Mod
# of Persons	0	6979	6979	0/0	13958/6979	13958/6979	100.00

Activity Locations

No Activity Locations found.

Other Funding Sources Budgeted - Detail

No Other Match Funding Sources Found

Other Funding Sources No Other Funding Sources Found Total Other Funding Sources Amount

Project # / 3092 / Economic Development and Growth Infrastructure

Grantee Activity Number:	10BEDI2901 - SOWELA - PD
Activity Title:	SOWELA - PD - 10BEDI2901

Activitiy Category:	Activity Status:
Rehabilitation/reconstruction of public facilities	Under Way
Project Number:	Project Title:
3092	Economic Development and Growth Infrastructure
Projected Start Date:	Projected End Date:
07/01/2011	06/30/2020
Benefit Type: Area Benefit (Census)	Completed Activity Actual End Date:
National Objective:	Responsible Organization:
Urgent Need	Pan American Engineers Inc



Overall	Apr 1 thru Jun 30, 2020	To Date
Total Projected Budget from All Sources	N/A	\$1,147,606.00
Total Budget	(\$1,558.75)	\$1,147,606.00
Total Obligated	(\$1,558.75)	\$1,147,606.00
Total Funds Drawdown	\$160.00	\$1,147,606.00
Program Funds Drawdown	\$160.00	\$1,147,606.00
Program Income Drawdown	\$0.00	\$0.00
Program Income Received	\$0.00	\$0.00
Total Funds Expended	\$160.00	\$1,149,718.50
Louisiana Solutions, LLC	\$0.00	\$772,639.75
Pan American Engineers Inc	\$160.00	\$377,078.75
Most Impacted and Distressed Expended	\$0.00	\$0.00
Match Contributed	\$0.00	\$0.00

Activity Description:

This activity is for project delivery to Louisiana Solutions for the SOWELA project funded under 29DRLG2901 and 29WDRG2901.

Location Description:

Calcasieu Parish, LA

Activity Progress Narrative:

Request for program delivery expenses payments.

Accomplishments Performance Measures

	This Report Period	Cumulative Actual Total / Expected
	Total	Total
# of public facilities	0	0/0
	This Report Period	Cumulative Actual Total / Expected
	Total	Total
# of Housing Units	0	0/0
# of Multifamily Units	0	0/0
# of Singlefamily Units	0	0/0

Beneficiaries Performance Measures

	Benefici	Beneficiaries - Area Benefit Census			
	Low	Mod	Total	Low/Mod	
# of Persons	44528	29366	179026	41.28	
LMI%:				41.28	

Activity Locations

No Activity Locations found.



Other Funding Sources Budgeted - Detail No Other Match Funding Sources Found

Other Funding Sources No Other Funding Sources Found Total Other Funding Sources





10BEDI7301 - Chennault

Grantee Activity Number: Activity Title:

Chennault Airport (BEDI)

Activitiy Category:

Rehabilitation/reconstruction of public facilities

Project Number:

3092

Projected Start Date: 01/01/2012

Benefit Type: Area Benefit (Census)

National Objective: Urgent Need

Activity Status:

Completed

Project Title:

Economic Development and Growth Infrastructure

Projected End Date: 11/01/2018

Completed Activity Actual End Date:

Responsible Organization:

Chennault International Airport Authority

Overall	Apr 1 thru Jun 30, 2020	To Date
Total Projected Budget from All Sources	N/A	\$14,216,516.75
Total Budget	\$0.00	\$14,216,516.75
Total Obligated	\$0.00	\$14,216,516.75
Total Funds Drawdown	\$0.00	\$14,216,516.75
Program Funds Drawdown	\$0.00	\$14,216,516.75
Program Income Drawdown	\$0.00	\$0.00
Program Income Received	\$0.00	\$0.00
Total Funds Expended	\$0.00	\$14,216,516.75
Chennault International Airport Authority	\$0.00	\$14,099,677.75
Louisiana Solutions, LLC	\$0.00	\$116,839.00
Office of Community Development (OCD), Disaster	\$0.00	\$0.00
Most Impacted and Distressed Expended	\$0.00	\$0.00
Match Contributed	\$0.00	\$0.00

Activity Description:

Rennovation of Hangar 3 at Chennault International Airport

Location Description:

Chennault International Airport

Activity Progress Narrative:

No APA necessary, there were no expenditures in this quarter.

	This Report Period	Cumulative Actual Total / Expected
	Total	Total
# of public facilities	0	0/1





	Beneficiaries - Area Benefit Census			
	Low	Mod	Total	Low/Mod
# of Persons	11775	9383	55195	38.33
LMI%:				38.33

Activity Locations

No Activity Locations found.

Other Funding Sources Budgeted - Detail

No Other Match Funding Sources Found

Other Funding Sources

No Other Funding Sources Found Total Other Funding Sources



17BEDI7101 - SU Computer Science SU Computer Science - 17BEDI7101

Activitiy Category:

Econ. development or recovery activity that creates/retains **Project Number:** 3092

Projected Start Date:

04/04/2016

Benefit Type: N/A

National Objective:

Low/Mod

Activity Status:

Under Way

Project Title:

Economic Development and Growth Infrastructure **Projected End Date:**

06/30/2020

Completed Activity Actual End Date:

Responsible Organization:

Southern University Baton Rouge

Overall	Apr 1 thru Jun 30, 2020	To Date
Total Projected Budget from All Sources	N/A	\$720,000.00
Total Budget	\$0.00	\$720,000.00
Total Obligated	\$0.00	\$720,000.00
Total Funds Drawdown	\$11,705.76	\$560,879.53
Program Funds Drawdown	\$11,705.76	\$560,879.53
Program Income Drawdown	\$0.00	\$0.00
Program Income Received	\$0.00	\$0.00
Total Funds Expended	\$11,705.76	\$492,834.99
Southern University Baton Rouge	\$11,705.76	\$492,834.99
Most Impacted and Distressed Expended	\$0.00	\$0.00
Match Contributed	\$0.00	\$0.00

Activity Description:

The program details a set of academic, career advancement/preparation, and outreach initiatives aimed to increasing the number of Computer Science graduates to meet the hiring needs of IT companies in the State of Louisiana, by Working with IBM to align Computer Science degree program with their emerging IT needs and enhancing our degree program via the adition of specialized concentrations, IBM has committed to create at least 800 jobs at its Baton Rouge facility by 2017 and maintain that number through 2025.

Location Description:

Southern University - Baton Rouge, La

Activity Progress Narrative:

In process of identifying incoming freshmen LMI students who will be qualified for the book stipend. Finalizing the students advising for the Spring 2019 class schedule and working on increasing retention rate.

Accomplishments Performance Measures



No Beneficiaries Performance Measures found.

Activity Locations

No Activity Locations found.

Other Funding Sources Budgeted - Detail

No Other Match Funding Sources Found

Other Funding Sources No Other Funding Sources Found Total Other Funding Sources



17BEDI9201 - LSU Computer Science LSU Computer Science - 17BEDI9201

Activitiy Category:	Activity Status:
Public services	Completed
Project Number:	Project Title:
3092	Economic Development and Growth Infrastructure
Projected Start Date:	Projected End Date:
01/01/2015	07/23/2018
Benefit Type:	Completed Activity Actual End Date:
Area Benefit (Census)	07/23/2018
National Objective:	Responsible Organization:
Low/Mod	Louisiana State University

Overall	Apr 1 thru Jun 30, 2020	To Date
Total Projected Budget from All Sources	N/A	\$758,360.13
Total Budget	\$0.00	\$758,360.13
Total Obligated	\$0.00	\$758,360.13
Total Funds Drawdown	\$0.00	\$758,360.13
Program Funds Drawdown	\$0.00	\$758,360.13
Program Income Drawdown	\$0.00	\$0.00
Program Income Received	\$0.00	\$0.00
Total Funds Expended	\$0.00	\$758,360.13
Louisiana State University	\$0.00	\$758,360.13
Most Impacted and Distressed Expended	\$0.00	\$0.00
Match Contributed	\$0.00	\$0.00

Activity Description:

To meet the projected enrollment increases in Computer Science, over the course of this project, LSU will hire four new faculty, four teaching assistants and three staff members to maintain and enhance the quality standards of the Computer Science program.

Location Description:

Louisiana State University, College of Engineering, Baton Rouge, LA, East Baton Rouge Parish

Activity Progress Narrative:

No APA necessary, there were no expenditures in this quarter.

	This Report Period	Cumulative Actual Total / Expected
	Total	Total
# of public facilities	0	0/1



	Benefic	Beneficiaries - Area Benefit Census		
	Low	Mod	Total	Low/Mod
# of Persons	285	0	285	100.00
LMI%:				41.05

Activity Locations

No Activity Locations found.

Other Funding Sources Budgeted - Detail

No Other Match Funding Sources Found

Other Funding Sources

No Other Funding Sources Found Total Other Funding Sources



17BEDI9202 - LSU Computer Science LSU Computer Science - 17BEDI9202

Activitiy Category:	Activity Status:
Public services	Completed
Project Number:	Project Title:
3092	Economic Developm
Projected Start Date:	Projected End Da
07/01/2013	09/11/2019
Benefit Type:	Completed Activi
Area Benefit (Census)	09/11/2019
National Objective:	Responsible Orga
Urgent Need	Louisiana State Univ

Addring Olarus.
Completed
Project Title:
Economic Development and Growth Infrastructure
Projected End Date:
09/11/2019
Completed Activity Actual End Date:
09/11/2019
Responsible Organization:
Louisiana State University

Overall	Apr 1 thru Jun 30, 2020	To Date
Total Projected Budget from All Sources	N/A	\$1,812,352.11
Total Budget	\$0.00	\$1,812,352.11
Total Obligated	\$0.00	\$1,812,352.11
Total Funds Drawdown	\$0.00	\$1,812,352.11
Program Funds Drawdown	\$0.00	\$1,812,352.11
Program Income Drawdown	\$0.00	\$0.00
Program Income Received	\$0.00	\$0.00
Total Funds Expended	\$0.00	\$1,812,352.11
Louisiana State University	\$0.00	\$1,812,352.11
Most Impacted and Distressed Expended	\$0.00	\$0.00
Match Contributed	\$0.00	\$0.00

Activity Description:

The purpose of the program is to enhance the State's Information Technology workforce and career opportunities by engaging in activities reasonably aimed at expanding enrollment, program completion, and number of paticipants placed into employment.

Location Description:

Louisiana State University, Baton Rouge Louisiana.

Activity Progress Narrative:

No APA necessary, there were no expenditures in this quarter.

	This Report Period	Cumulative Actual Total / Expected
	Total	Total
# of public facilities	0	0/1



	Benefic	Beneficiaries - Area Benefit Census			
	Low	Mod	Total	Low/Mod	
# of Persons	0	0	680	0.00	
LMI%:				41.05	

Activity Locations

No Activity Locations found.

Other Funding Sources Budgeted - Detail

No Other Match Funding Sources Found

Other Funding Sources

No Other Funding Sources Found Total Other Funding Sources



Southeastern Computer Science-53BEDI9201

Activitiy Category:

Activity Title:

Econ. development or recovery activity that creates/retains **Project Number:**

3092

Projected Start Date: 03/17/2017

Benefit Type: Area Benefit (Census)

National Objective: Low/Mod

Activity Status: Under Way Project Title: Economic Development and Growth Infrastructure Projected End Date: 03/31/2020 Completed Activity Actual End Date:

Responsible Organization: Southeastern University

Overall	Apr 1 thru Jun 30, 2020	To Date
Total Projected Budget from All Sources	N/A	\$720,000.00
Total Budget	\$0.00	\$720,000.00
Total Obligated	\$0.00	\$720,000.00
Total Funds Drawdown	\$0.00	\$718,499.85
Program Funds Drawdown	\$0.00	\$718,499.85
Program Income Drawdown	\$0.00	\$0.00
Program Income Received	\$0.00	\$0.00
Total Funds Expended	\$0.00	\$718,499.85
Southeastern University	\$0.00	\$718,499.85
Most Impacted and Distressed Expended	\$0.00	\$0.00
Match Contributed	\$0.00	\$0.00

Activity Description:

Funding received through this program will help Southeastern increase its number of yearly graduates in its Computer Science and Information Technology

program. A recent Baton Rouge Area Chamber (BRAC) report predicts there to be an annual workforce shortfall of approximately 32 individuals in the

technology sector and BRAC expects there to be approximately 150 annual openings in the technology sector in the Baton Rouge area. Southeastern was

selected by LED as a university partner to help Louisiana meet its commitments under the agreement. Southeastern's main campus is located in

Tangipahoa parish. As a regional institution, Southeastern's feeder parishes are Ascension, East Baton Rouge, Jefferson,

Livingston, St. Charles, St. James, St. James, St. Tammany, Tangipahoa, and Washington Parishes. According to a report issued by the US Department of Housing and Urban Development

Southeastern's feeder parishes received damage due to Hurricane Gustav.

Location Description:

548 Ned McGehee Drive, Hammond, LA, 70402

Activity Progress Narrative:

53BEDI9201-Southeastern Computer Science

Accomplishments Performance Measures

No Accomplishments Performance Measures

Beneficiaries Performance Measures

	This Report Period		Cumulative	Cumulative Actual Total / Expected			
	Low	Mod	Total	Low	Mod	Total	Low/Mod%
# of Cases opened	0	0	0	0/99	0/0	0/99	100.00

Activity Locations

No Activity Locations found.

Other Funding Sources Budgeted - Detail No Other Match Funding Sources Found

Other Funding Sources

No Other Funding Sources Found Total Other Funding Sources



58BEDI7201 - Fort Polk - Vernon Vernon - Fort Polk - 58BEDI7201

Activitiy Category:

Econ. development or recovery activity that creates/retains

Project Number:

3092

Projected Start Date: 10/01/2012

Benefit Type: Area Benefit (Census)

National Objective:

Urgent Need

Activity Status:

Under Way

Project Title:

Economic Development and Growth Infrastructure **Projected End Date:**

09/30/2020

Completed Activity Actual End Date:

Responsible Organization:

Vernon Parish Police Jury

Overall	Apr 1 thru Jun 30, 2020	To Date
Total Projected Budget from All Sources	N/A	\$13,604,633.20
Total Budget	\$0.00	\$13,604,633.20
Total Obligated	\$0.00	\$13,604,633.20
Total Funds Drawdown	\$1,546,474.07	\$10,580,353.02
Program Funds Drawdown	\$1,546,474.07	\$10,580,353.02
Program Income Drawdown	\$0.00	\$0.00
Program Income Received	\$0.00	\$0.00
Total Funds Expended	\$1,546,474.07	\$10,164,461.77
Louisiana Solutions, LLC	\$0.00	\$374,685.20
Vernon Parish Police Jury	\$1,546,474.07	\$9,789,776.57
Most Impacted and Distressed Expended	\$0.00	\$0.00
Match Contributed	\$0.00	\$0.00

Activity Description:

This CDBG project is to provide infrastructure in Vernon Parish to incentivize and stimulate private development of housing and commercial activity between the City of Leesvilleand FortPolk. It is CDBG-eligible as a public facilities project according to §24 CFR 570.201(c) and is classified as HUD Matrix Codes 03J, Water/Sewer Improvements and 03K, Street Improvements.

Location Description:

Fort Polk, near Leesville, LA in Vernon Parish

Activity Progress Narrative:

Phase 1A, phase 1B, phase 1B.2 (North) & phase 1b.3 (Abandon ECV water lines) - complete, Sub-Regional Parkway phase 1 - under construction, Sub-Regional Parkway phase 2 - plans and specs under review and Sub-Regional Parkway Generators phase 1 - plans & specs complete - awarding.

This Report Period	Cumulative Actual Total / Expected
Total	Total



	This Report Period			Cumulative Actual Total / Expected				
	Low	Mod	Total	Low	Mod	То	tal Lo	w/Mod%
# of Permanent Jobs Created	0	0	0	0/0	0/0	(0/0	0
# of Permanent Jobs	0	0	0	0/0	0/0		0/0	0
				Beneficiaries - A	Area Benefit Ce	ensus		
				Low	Mod	Total I	Low/Mod	
# of Persons				1912	1026	6282	46.77	
LMI%:							46.77	

Activity Locations

No Activity Locations found.

Other Funding Sources Budgeted - Detail

No Other Match Funding Sources Found

Other Funding Sources No Other Funding Sources Found Total Other Funding Sources



65BEDI9102-Louisiana Job Connection-LED LED-Louisiana Job Connection-65BEDI9102

Activitiy Category:	Activity Status:
Public services	Under Way
Project Number:	Project Title:
3092	Economic Development and Growth Infrastructure
Projected Start Date:	Projected End Date:
03/31/2015	06/30/2020
Benefit Type: N/A	Completed Activity Actual End Date:
National Objective:	Responsible Organization:
Urgent Need	Louisiana Department of Economic Development

Overall	Apr 1 thru Jun 30, 2020	To Date
Total Projected Budget from All Sources	N/A	\$5,200,000.00
Total Budget	\$0.00	\$5,200,000.00
Total Obligated	\$0.00	\$5,200,000.00
Total Funds Drawdown	\$0.00	\$5,200,000.00
Program Funds Drawdown	\$0.00	\$5,200,000.00
Program Income Drawdown	\$0.00	\$0.00
Program Income Received	\$0.00	\$0.00
Total Funds Expended	\$0.00	\$5,200,000.00
Louisiana Department of Economic Development	\$0.00	\$5,200,000.00
Most Impacted and Distressed Expended	\$0.00	\$0.00
Match Contributed	\$0.00	\$0.00

Activity Description:

Louisiana Economic Development (LED), in partnership with the Louisiana Workforce Commission (LWC), is developing a website designed to meet the talent recruitment needs of Louisiana employers. Louisiana Job Connection has been created to match companies with qualified job seekers using a unique matching algorithm. The site is also intended to create a favorable image of the state as a place to live and work amongst prospective job seekers. Louisiana Job Connection will help match the needs of large industrial projects with skilled workers, creating more high-paying job opportunities for employees while also accelerating economic recovery of those parishes impacted by the hurricanes.

Location Description:

Statewide

Activity Progress Narrative:

No APA necessary, there were no expenditures in this quarter.



Accomplishments Performance Measures

No Accomplishments Performance Measures

Beneficiaries Performance Measures

No Beneficiaries Performance Measures found.

Activity Locations

No Activity Locations found.

Other Funding Sources Budgeted - Detail No Other Match Funding Sources Found

Other Funding Sources No Other Funding Sources Found

Total Other Funding Sources

Amount

Project # / S383-Ag / Program Income-Agriculture

Grantee Activity Number:10WBDI2901 - SOWELA AcquisitionActivity Title:SOWELA Acquisition - 10WBDI2901

Activitiy Category:

Acquisition, construction, reconstruction of public facilities **Project Number:** S383-Ag **Projected Start Date:** 04/01/2013

Benefit Type: Area Benefit (Census)

National Objective: Urgent Need

Program Income Account: La G/I Agriculture Program Income Account

Activity Status: Under Way Project Title: Program Income-Agriculture Projected End Date: 06/30/2020 Completed Activity Actual End Date:

Responsible Organization:

LCTCS Facilities Corporation

Overall	Apr 1 thru Jun 30, 2020	To Date
Total Projected Budget from All Sources	N/A	\$16,982.92
Total Budget	\$0.00	\$16,982.92
Total Obligated	\$0.00	\$16,982.92
Total Funds Drawdown	\$0.00	\$16,982.92
Program Funds Drawdown	\$0.00	\$0.00
Program Income Drawdown	\$0.00	\$16,982.92
Program Income Received	\$0.00	\$0.00
Total Funds Expended	\$0.00	\$663,371.79



LCTCS Facilities Corporation	\$0.00	\$663,371.79
Louisiana Department of Agriculture and Forestry	\$0.00	\$0.00
Most Impacted and Distressed Expended	\$0.00	\$0.00
Match Contributed	\$0.00	\$0.00

Activity Description:

To provide for acquisition of the land for the new Workforce Training facility at SOWELA Technical Community College

Location Description:

Lake Charles, LA

Activity Progress Narrative:

No APA necessary, there were no expenditures in this quarter.

Accomplishments Performance Measures

	This Report Period	Cumulative Actual Total / Expected
	Total	Total
# of Properties	0	0/0

Beneficiaries Performance Measures

	Benefic	Beneficiaries - Area Benefit Census				
	Low	Mod	Total	Low/Mod		
# of Persons	112204	69657	417641	43.54		
LMI%:				43.54		

Activity Locations

No Activity Locations found.

Other Funding Sources Budgeted - Detail

No Other Match Funding Sources Found

Other Funding Sources

No Other Funding Sources Found Total Other Funding Sources



10WBDI2902 - SOWELA URA SOWELA URA - 10WBDI2902

Activitiy Category:	Activity Status:	
Relocation payments and assistance	Under Way	
Project Number:	Project Title:	
S383-Ag	Program Income-Agriculture	
Projected Start Date:	Projected End Date:	
04/01/2013	06/30/2020	
Benefit Type: Direct Benefit (Households)	Completed Activity Actual I	End Date:
National Objective:	Responsible Organization:	
Low/Mod	LCTCS Facilities Corporation	
Program Income Account: La G/I Agriculture Program Income Account		
Overall	Apr 1 thru Jun 30, 2020	To Date
Total Projected Budget from All Sources	N/A	\$930,053.02
Total Budget	\$0.00	\$930,053.02
Total Obligated	\$0.00	\$930,053.02
Total Funds Drawdown	\$0.00	\$930,053.02
Program Funds Drawdown	\$0.00	\$0.00
Program Income Drawdown	\$0.00	\$930,053.02
Program Income Received	\$0.00	\$0.00
Total Funds Expended	\$0.00	\$930,053.02
LCTCS Facilities Corporation	\$0.00	\$930,053.02
Louisiana Department of Agriculture and Forestry		

Most Impacted and Distressed Expended Match Contributed

Activity Description:

To provide for relocation expenses as part of the land acquistion for the SOWELA Technical Community College workforce training facility

\$0.00

\$0.00

Location Description:

Lake Charles, LA

Activity Progress Narrative:

No APA necessary, there were no expenditures in this quarter.

Accomplishments Performance Measures

No Accomplishments Performance Measures

\$0.00

\$0.00



	This	s Report Period		Cumulative	Actual Total / E	xpected	
	Low	Mod	Total	Low	Mod	Total	Low/Mod
# of Households	0	0	0	0/0	0/0	0/0	0
# Owner Households	0	0	0	0/0	0/0	0/0	0
# Renter Households	0	0	0	0/0	0/0	0/0	0

Activity Locations

No Activity Locations found.

Other Funding Sources Budgeted - Detail

No Other Match Funding Sources Found

Other Funding Sources

No Other Funding Sources Found Total Other Funding Sources



Activity Title:

SOWELA Regional Training Facility-10WBDI2903

Activitiy Category: Construction of buildings for the general conduct of Project Number: S383-Ag	Activity Status: Under Way Project Title: Program Income-Agriculture
Projected Start Date: 10/01/2014 Benefit Type: Area Benefit (Census)	Projected End Date: 06/30/2020 Completed Activity Actual End Date:
National Objective: Urgent Need Program Income Account: La G/I Agriculture Program Income Account	Responsible Organization: LCTCS Facilities Corporation

Overall	Apr 1 thru Jun 30, 2020	To Date
Total Projected Budget from All Sources	N/A	\$317,718.79
Total Budget	\$0.00	\$317,718.79
Total Obligated	\$0.00	\$317,718.79
Total Funds Drawdown	\$0.00	\$317,718.79
Program Funds Drawdown	\$0.00	\$0.00
Program Income Drawdown	\$0.00	\$317,718.79
Program Income Received	\$0.00	\$0.00
Total Funds Expended	\$0.00	\$317,718.79
LCTCS Facilities Corporation	\$0.00	\$317,718.79
Louisiana Department of Agriculture and Forestry	\$0.00	\$0.00
Most Impacted and Distressed Expended	\$0.00	\$0.00
Match Contributed	\$0.00	\$0.00

Activity Description:

To provide for construction of the Workforce Training facility at SOWELA Technical Community College - partially funded by this activity and funds within the Katrina/Rita grants.

Location Description:

3749 Senator J. Bennett Johnston Ave, Lake Charles, La, 70605

Activity Progress Narrative:

No APA necessary, there were no expenditures in this quarter.

Accomplishments Performance Measures



Beneficiaries - A			Area Benefit Census		
	Low	Mod	Total	Low/Mod	
# of Persons	112204	69657	417641	43.54	
LMI%:				41.05	

Activity Locations

No Activity Locations found.

Other Funding Sources Budgeted - Detail

No Other Match Funding Sources Found

Other Funding Sources

No Other Funding Sources Found Total Other Funding Sources



10WLAI7202 - Farmers Rice Mill-PD Farmers Rice Mill-PD - 10WLAI7202

Activitiy Category:

Rehabilitation/reconstruction of other non-residential

Project Number:

S383-Ag

Projected Start Date:

07/01/2013

Benefit Type:

N/A

National Objective: Urgent Need

Program Income Account:

La G/I Agriculture Program Income Account

Activity Status: Completed Project Title: Program Income-Agriculture

Projected End Date:

12/15/2016

Completed Activity Actual End Date:

Responsible Organization:

Louisiana Department of Agriculture and Forestry

Overall	Apr 1 thru Jun 30, 2020	To Date
Total Projected Budget from All Sources	N/A	\$2,950.31
Total Budget	\$0.00	\$2,950.31
Total Obligated	\$0.00	\$2,950.31
Total Funds Drawdown	\$0.00	\$2,950.31
Program Funds Drawdown	\$0.00	\$0.00
Program Income Drawdown	\$0.00	\$2,950.31
Program Income Received	\$0.00	\$0.00
Total Funds Expended	\$0.00	\$2,950.31
Louisiana Department of Agriculture and Forestry	\$0.00	\$2,950.31
Most Impacted and Distressed Expended	\$0.00	\$0.00
Match Contributed	\$0.00	\$0.00

Activity Description:

Farmers Rice Mill Program Delivery

Location Description:

Activity Progress Narrative:

No APA necessary, there were no expenditures in this quarter.

	This Report Period	Cumulative Actual Total / Expected
	Total	Total
# of buildings (non-residential)	0	0/1



No Beneficiaries Performance Measures found.

Activity Locations

No Activity Locations found.

Other Funding Sources Budgeted - Detail

No Other Match Funding Sources Found

Other Funding Sources

No Other Funding Sources Found Total Other Funding Sources



17WEDU7001 - LSU AgCenter LSU AgCenter - 17WEDU7001

Activity Status:

Under Way

12/31/2020

Project Title:

Program Income-Agriculture

Responsible Organization:

Louisiana State University

Completed Activity Actual End Date:

Projected End Date:

Activitiy Category:

Public services **Project Number:** S383-Ag **Projected Start Date:**

01/01/2015

Benefit Type: Direct Benefit (Persons)

National Objective:

Low/Mod

Program Income Account: La G/I Agriculture Program Income Account

Overall	Apr 1 thru Jun 30, 2020	To Date
Total Projected Budget from All Sources	N/A	\$2,500,000.00
Total Budget	\$0.00	\$2,500,000.00
Total Obligated	\$0.00	\$2,500,000.00
Total Funds Drawdown	\$0.00	\$2,487,708.06
Program Funds Drawdown	\$0.00	\$0.00
Program Income Drawdown	\$0.00	\$2,487,708.06
Program Income Received	\$0.00	\$0.00
Total Funds Expended	\$0.00	\$2,487,708.06
Louisiana State University	\$0.00	\$2,487,708.06
Most Impacted and Distressed Expended	\$0.00	\$0.00
Match Contributed	\$0.00	\$0.00

Activity Description:

Provide technical training, services, jobs training and resourses in a turn-key food incubator that can educate new food entrepreneurs, emerging food companies and students in Louisiana. Such effort will improve economic risiliency in disasterimpacted areas by creating business opportunities and providing strategic training and networking opportunities that are accessible to citizens of all incomes in Louisiana.

Location Description:

LSU Agricultural Center, Louisiana State University, Baton Rouge, LA, East Baton Rouge Parish

Activity Progress Narrative:

No APA necessary, there were no expenditures in this quarter.

Accomplishments Performance Measures



	TI	his Report Perio	d	Cumula	tive Actual Tota	I / Expected	
	Low	Mod	Total	Low	Mod	Total	Low/Mod
# of Persons	0	0	0	0/0	27/145	73/145	36.99

Activity Locations

No Activity Locations found.

Other Funding Sources Budgeted - Detail

No Other Match Funding Sources Found

Other Funding Sources

No Other Funding Sources Found Total Other Funding Sources



17WEDU7003 - LSU AgCenter-PD LSU AgCenter-PD - 17WEDU7003

Activitiy Category:

Public services **Project Number:** S383-Ag **Projected Start Date:** 01/01/2015 **Benefit Type:** N/A **National Objective:** Low/Mod

Program Income Account: La G/I Agriculture Program Income Account

Activity Status:
Completed
Project Title:
Program Income-Agriculture
Projected End Date:
02/05/2016
Completed Activity Actual End Date:

Responsible Organization:

Louisiana Department of Agriculture and Forestry

Overall	Apr 1 thru Jun 30, 2020	To Date
Total Projected Budget from All Sources	N/A	\$3,519.86
Total Budget	\$0.00	\$3,519.86
Total Obligated	\$0.00	\$3,519.86
Total Funds Drawdown	\$0.00	\$3,519.86
Program Funds Drawdown	\$0.00	\$0.00
Program Income Drawdown	\$0.00	\$3,519.86
Program Income Received	\$0.00	\$0.00
Total Funds Expended	\$0.00	\$3,519.86
Louisiana Department of Agriculture and Forestry	\$0.00	\$3,519.86
Most Impacted and Distressed Expended	\$0.00	\$0.00
Match Contributed	\$0.00	\$0.00

Activity Description:

Program Delivery for the LSU AgCenter activity.

Location Description:

LSU Agricultural Center, Louisiana State University, Baton Rouge, LA, East Baton Rouge Parish

Activity Progress Narrative:

No APA necessary, there were no expenditures in this quarter.

Accomplishments Performance Measures



No Beneficiaries Performance Measures found.

Activity Locations

No Activity Locations found.

Other Funding Sources Budgeted - Detail

No Other Match Funding Sources Found

Other Funding Sources No Other Funding Sources Found Total Other Funding Sources



Activitiy Category: Activity Status: Affordable Rental Housing Completed **Project Number: Project Title:** S383-Ag Program Income-Agriculture **Projected Start Date: Projected End Date:** 08/01/2014 04/23/2019 **Completed Activity Actual End Date: Benefit Type:** Direct Benefit (Households) **National Objective: Responsible Organization:** Low/Mod Choctaw Lodge GP, LLC

Program Income Account: La G/I Agriculture Program Income Account

Overall	Apr 1 thru Jun 30, 2020	To Date
Total Projected Budget from All Sources	N/A	\$1,528,329.64
Total Budget	\$0.00	\$1,528,329.64
Total Obligated	\$0.00	\$1,528,329.64
Total Funds Drawdown	\$0.00	\$1,528,329.64
Program Funds Drawdown	\$0.00	\$0.00
Program Income Drawdown	\$0.00	\$1,528,329.64
Program Income Received	\$0.00	\$0.00
Total Funds Expended	\$0.00	\$1,528,329.64
Choctaw Lodge GP, LLC	\$0.00	\$1,528,329.64
Louisiana Department of Agriculture and Forestry	\$0.00	\$0.00
Most Impacted and Distressed Expended	\$0.00	\$0.00
Match Contributed	\$0.00	\$0.00

Activity Description:

Acquisition/rehab of 92 units of affordable housing. All 92 units designated for households between 50-60% AMI. The funds for this project is split between two activiites, this one and Piggyback-Choctaw Lodge (PG12) under K/R Grant 2.

Location Description:

4115, 4150, and 4202 Mohican-Presscot Crossover, Baton Rouge, LA 70802

Activity Progress Narrative:

No APA necessary, there were no expenditures in this quarter.

	This Report Period	Cumulative Actual Total / Expected
	Total	Total
# of Properties	0	0/0



0

293710/0

	This Report Period	Cumulative Actual Total / Expected
	Total	Total
# of Housing Units	0	0/29
# of Multifamily Units	0	0/29

Beneficiaries Performance Measures

	Т	This Report Peri	od	Cumula	tive Actual Tota	I / Expected	
	Low	Mod	Total	Low	Mod	Total	Low/Mod
# of Households	0	0	0	1/0	0/29	29/29	3.45
# Renter Households	0	0	0	1/0	0/29	29/29	3.45

Activity Locations

No Activity Locations found.

Other Funding Sources Budgeted - Detail

No Other Match Funding Sources Found

Other Funding Sources

No Other Funding Sources Found Total Other Funding Sources



52WPAE7201 - St. Tammany Fairgrounds St. Tammany Fairgrounds - 52WPAE7201

Activitiy Category:

Rehabilitation/reconstruction of public facilities

Project Number:

S383-Ag

Projected Start Date:

02/25/2014

Benefit Type: Area Benefit (Census)

National Objective:

Urgent Need

Program Income Account: La G/I Agriculture Program Income Account

Activity Status: Completed Project Title: Program Income-Agriculture Projected End Date: 02/06/2015 Completed Activity Actual End Date:

Responsible Organization:

St. Tammany Parish Government

Overall	Apr 1 thru Jun 30, 2020	To Date
Total Projected Budget from All Sources	N/A	\$83,456.00
Total Budget	\$0.00	\$83,456.00
Total Obligated	\$0.00	\$83,456.00
Total Funds Drawdown	\$0.00	\$83,456.00
Program Funds Drawdown	\$0.00	\$0.00
Program Income Drawdown	\$0.00	\$83,456.00
Program Income Received	\$0.00	\$0.00
Total Funds Expended	\$0.00	\$83,456.00
Louisiana Department of Agriculture and Forestry	\$0.00	\$0.00
St. Tammany Parish Government	\$0.00	\$83,456.00
Most Impacted and Distressed Expended	\$0.00	\$0.00
Match Contributed	\$0.00	\$0.00

Activity Description:

Revitalization of St. Tammany Parish Fairgrounds

This activity is linked to K/R activity E52S-0001.

Location Description:

St. Tammany Parish

Activity Progress Narrative:

No APA necessary, there were no expenditures in this quarter.

	This Report Period	Cumulative Actual Total / Expected
	Total	Total
# of public facilities	0	1/1



	Benefic	ciaries - Area Ben	efit Census	
	Low	Mod	Total	Low/Mod
# of Persons	30440	26063	188926	29.91
LMI%:				29.91

Activity Locations

No Activity Locations found.

Other Funding Sources Budgeted - Detail

No Other Match Funding Sources Found

Other Funding Sources

No Other Funding Sources Found Total Other Funding Sources



52WPAE7202 - St. Tammany Fairgrounds-PD

Activity Title:

St. Tammany Fairgrounds-PD - 52WPAE7202

Activitiy Category:	Activity Status:
Rehabilitation/reconstruction of public facilities	Completed
Project Number:	Project Title:
S383-Ag	Program Income-Agriculture
Projected Start Date:	Projected End Date:
09/22/2014	03/16/2017
Benefit Type: N/A	Completed Activity Actual End Date:
National Objective:	Responsible Organization:
Urgent Need	Louisiana Department of Agriculture and Forestry
Program Income Account:	

Program Income Account: La G/I Agriculture Program Income Account

Louisiana Department of Agricu	ture and Fores
Apr 1 thru Jun 30, 2020	To Date

Overall	Apr 1 thru Jun 30, 2020	To Date
Total Projected Budget from All Sources	N/A	\$1,676.48
Total Budget	\$0.00	\$1,676.48
Total Obligated	\$0.00	\$1,676.48
Total Funds Drawdown	\$0.00	\$1,676.48
Program Funds Drawdown	\$0.00	\$0.00
Program Income Drawdown	\$0.00	\$1,676.48
Program Income Received	\$0.00	\$0.00
Total Funds Expended	\$0.00	\$1,676.48
Louisiana Department of Agriculture and Forestry	\$0.00	\$1,676.48
Most Impacted and Distressed Expended	\$0.00	\$0.00
Match Contributed	\$0.00	\$0.00

Activity Description:

St. Tammany Parish Fairgrounds

Location Description:

St. Tammany Parish Fairgrounds

Activity Progress Narrative:

No APA necessary, there were no expenditures in this quarter.

	This Report Period	Cumulative Actual Total / Expected
	Total	Total
# of public facilities	0	0/1



No Beneficiaries Performance Measures found.

Activity Locations

No Activity Locations found.

Other Funding Sources Budgeted - Detail No Other Match Funding Sources Found

Other Funding Sources No Other Funding Sources Found Total Other Funding Sources



65DOTD9201-Amite River Basin-DOTD DOTD-Amite River Basin-65DOTD9201

	-
Activitiv	Category:
ACTIVITY	Caleyory.

Planning **Project Number:** S383-Ag **Projected Start Date:** 03/27/2017 **Benefit Type:** Area Benefit (Census)

National Objective: N/A

Program Income Account: La G/I Agriculture Program Income Account

Activity Status: Under Way Project Title: Program Income-Agriculture Projected End Date: 08/01/2020 Completed Activity Actual End Date:

Responsible Organization:

Louisiana Department of Transportation and

Overall	Apr 1 thru Jun 30, 2020	To Date
Total Projected Budget from All Sources	N/A	\$2,679,039.00
Total Budget	\$0.00	\$2,679,039.00
Total Obligated	\$0.00	\$2,679,039.00
Total Funds Drawdown	\$0.00	\$2,635,306.22
Program Funds Drawdown	\$0.00	\$0.00
Program Income Drawdown	\$0.00	\$2,635,306.22
Program Income Received	\$0.00	\$0.00
Total Funds Expended	\$0.00	\$2,635,306.22
Louisiana Department of Transportation and	\$0.00	\$2,635,306.22
Most Impacted and Distressed Expended	\$0.00	\$0.00
Match Contributed	\$0.00	\$0.00

Activity Description:

Lidar study of terrain

Location Description:

Amite River

Activity Progress Narrative:

No APA necessary, there were no expenditures in this quarter.

	This Report Period	Cumulative Actual Total / Expected
	Total	Total
# of Plans or Planning Products	0	0/1



No Beneficiaries Performance Measures found.

Activity Locations

No Activity Locations found.

Other Funding Sources Budgeted - Detail

No Other Match Funding Sources Found

Other Funding Sources

No Other Funding Sources Found Total Other Funding Sources



65WCIT7101 - Citrus Disease Cirtus Disease - 65WCIT7101

Activitiy Category:

Econ. development or recovery activity that creates/retains

Project Number:

S383-Ag

Projected Start Date:

01/01/2014 Benefit Type:

Direct Benefit (Persons)

National Objective: Low/Mod

Program Income Account: La G/I Agriculture Program Income Account

Activity Status:

Completed **Project Title:** Program Income-Agriculture **Projected End Date:** 01/13/2015 **Completed Activity Actual End Date:**

Responsible Organization:

Louisiana Department of Agriculture and Forestry

Overall	Apr 1 thru Jun 30, 2020	To Date
Total Projected Budget from All Sources	N/A	\$2,000,000.00
Total Budget	\$0.00	\$2,000,000.00
Total Obligated	\$0.00	\$2,000,000.00
Total Funds Drawdown	\$0.00	\$2,000,000.00
Program Funds Drawdown	\$0.00	\$0.00
Program Income Drawdown	\$0.00	\$2,000,000.00
Program Income Received	\$0.00	\$0.00
Total Funds Expended	\$0.00	\$2,000,000.00
Louisiana Department of Agriculture and Forestry	\$0.00	\$2,000,000.00
Most Impacted and Distressed Expended	\$0.00	\$0.00
Match Contributed	\$0.00	\$0.00

Activity Description:

Location Description:

Activity Progress Narrative:

No APA necessary, there were no expenditures in this quarter.

	This Report Period	Cumulative Actual Total / Expected
	Total	Total
# of Businesses	0	4/4



	Thi	This Report Period			Cumulative Actual Total / Expected		
	Low	Mod	Total	Low	Mod	Total	Low/Mod%
# of Permanent Jobs Created	0	0	0	0/0	52/0	59/0	88.14
# of Permanent Jobs	0	0	0	0/52	0/0	59/59	0.00

	This Report Period			Cumulative Actual Total / Expected				
	Low	Mod	Total	Low	Mod	Total	Low/Mod	
# of Persons	0	0	0	0/52	52/0	59/59	88.14	

Activity Locations

No Activity Locations found.

Other Funding Sources Budgeted - Detail

No Other Match Funding Sources Found

Other Funding Sources No Other Funding Sources Found Total Other Funding Sources



65WCIT7102 - Citrus Disease-PD Citrus Disease-PD - 65WCIT7102

Activitiy Category:

Econ. development or recovery activity that creates/retains

Project Number:

S383-Ag

Projected Start Date:

07/01/2012 Benefit Type:

Direct Benefit (Persons)

National Objective: Low/Mod

Program Income Account: La G/I Agriculture Program Income Account

Activity Status: Completed Project Title: Program Income-Agriculture Projected End Date: 01/15/2016

Completed Activity Actual End Date:

Responsible Organization:

Louisiana Department of Agriculture and Forestry

Overall	Apr 1 thru Jun 30, 2020	To Date
Total Projected Budget from All Sources	N/A	\$30,929.86
Total Budget	\$0.00	\$30,929.86
Total Obligated	\$0.00	\$30,929.86
Total Funds Drawdown	\$0.00	\$30,929.86
Program Funds Drawdown	\$0.00	\$0.00
Program Income Drawdown	\$0.00	\$30,929.86
Program Income Received	\$0.00	\$0.00
Total Funds Expended	\$0.00	\$30,929.86
Louisiana Department of Agriculture and Forestry	\$0.00	\$30,929.86
Most Impacted and Distressed Expended	\$0.00	\$0.00
Match Contributed	\$0.00	\$0.00

Activity Description:

Citrus Disease Program Delivery

Location Description:

Activity Progress Narrative:

No APA necessary, there were no expenditures in this quarter.

Accomplishments Performance Measures

No Accomplishments Performance Measures

Beneficiaries Performance Measures

	This Report Period			umulative Actual T			
L	.ow	Mod	Total	Low	Mod	Total	Low/Mod%



# of Permanent Jobs Created	0	0	0	0/0	0/11	0/20	

	This Report Period			Cumulative Actual Total / Expected			
	Low	Mod	Total	Low	Mod	Total	Low/Mod
# of Persons	0	0	0	0/0	0/11	0/20	0

Activity Locations

No Activity Locations found.

Other Funding Sources Budgeted - Detail

No Other Match Funding Sources Found

Other Funding Sources No Other Funding Sources Found Total Other Funding Sources Amount

0



65WEDU7004 - SU AgCenter-PD SU AgCenter-PD - 65WEDU7004

Activitiy Category:

Public services Project Number: S383-Ag Projected Start Date: 01/01/2017 Benefit Type: N/A National Objective: Low/Mod

Program Income Account: La G/I Agriculture Program Income Account

Activity Status:
Completed
Project Title:
Program Income-Agriculture
Projected End Date:
10/09/2017

Completed Activity Actual End Date:

Responsible Organization:

Louisiana Department of Agriculture and Forestry

Overall	Apr 1 thru Jun 30, 2020	To Date
Total Projected Budget from All Sources	N/A	\$1,752.19
Total Budget	\$0.00	\$1,752.19
Total Obligated	\$0.00	\$1,752.19
Total Funds Drawdown	\$0.00	\$1,752.19
Program Funds Drawdown	\$0.00	\$0.00
Program Income Drawdown	\$0.00	\$1,752.19
Program Income Received	\$0.00	\$0.00
Total Funds Expended	\$0.00	\$1,752.19
Louisiana Department of Agriculture and Forestry	\$0.00	\$1,752.19
Most Impacted and Distressed Expended	\$0.00	\$0.00
Match Contributed	\$0.00	\$0.00

Activity Description:

Program Delivery for the SU AgCenter activity.

Location Description:

SU Agricultural Center, Southern University, Baton Rouge, LA, East Baton Rouge Parish

Activity Progress Narrative:

No APA necessary, there were no expenditures in this quarter.

Accomplishments Performance Measures

No Accomplishments Performance Measures



No Beneficiaries Performance Measures found.

Activity Locations

No Activity Locations found.

Other Funding Sources Budgeted - Detail

No Other Match Funding Sources Found

Other Funding Sources No Other Funding Sources Found Total Other Funding Sources



65WHFD7001 - Healthy Food Retail Initiative

Activity Title:

Healthy Food Retail Initiative - 65WHFD7001

Activitiy Category:

Econ. development or recovery activity that creates/retains

Project Number:

S383-Ag

Projected Start Date: 03/01/2018

Benefit Type: Area Benefit (Census)

National Objective: Low/Mod

Program Income Account:

La G/I Agriculture Program Income Account

Activity Status: Under Way Project Title: Program Income-Agriculture Projected End Date: 02/26/2021 Completed Activity Actual End Date:

Responsible Organization:

Louisiana Department of Agriculture and Forestry

Overall	Apr 1 thru Jun 30, 2020	To Date
Total Projected Budget from All Sources	N/A	\$1,000,000.00
Total Budget	\$0.00	\$1,000,000.00
Total Obligated	\$0.00	\$1,000,000.00
Total Funds Drawdown	\$10,707.41	\$40,999.03
Program Funds Drawdown	\$0.00	\$0.00
Program Income Drawdown	\$10,707.41	\$40,999.03
Program Income Received	\$0.00	\$0.00
Total Funds Expended	\$10,707.41	\$40,999.03
Louisiana Department of Agriculture and Forestry	\$10,707.41	\$40,999.03
Most Impacted and Distressed Expended	\$0.00	\$0.00
Match Contributed	\$0.00	\$0.00

Activity Description:

The grantee shall provide financing to healthy food retailers that are operating in or will operate in underserved communities in both urban and rural areas in parishes affected by Hurricanes Gustav and Ike, enabling operators to: open, renovate, or expand retail outlets that sell fresh fruit and vegetables; to increases access to affordable healthy foods so as to improve diets and health; to promote the sale and consumption of fresh fruits and vegetables, particularly those that are Louisiana grown; and to support expanded economic opportunities in low-income and rural communities. The program will directly benefit low and moderate income residents in parishes affected by Hurricanes Gustav and Ike by providing the availability of fresh fruits and vegetables, creating jobs and revitalizing neighborhoods.

In addition to meeting the requirements set out in the program guidelines, in order to meet the national objective of benefitting Low-to-Moderate Income (LMI) Area Benefit, the grantee shall ensure that at least 51 percent of the residents in the census tract or service area of each project are low to moderate income persons. The Grantee is responsible for monitoring the program to ensure compliance with all program requirements and CDBG regulations. The Grantee shall capture and report quarterly data on all projects on a form provided or approved by OCD-DRU.

The Grantee shall ensure each application includes census tract and block group number(s) of the area or a current survey of the residents in the service area showing the percentage of LMI persons that reside in the service area and the description and number of jobs to be created.

Location Description:



Multi Parhies

Activity Progress Narrative:

Changed end date as per analyst.

Accomplishments Performance Measures No Accomplishments Performance Measures

Beneficiaries Performance Measures

No Beneficiaries Performance Measures found.

Activity Locations No Activity Locations found.

Other Funding Sources Budgeted - Detail No Other Match Funding Sources Found

Other Funding Sources No Other Funding Sources Found Total Other Funding Sources



Activity Title:

LSBR - Workforce Innovation - 65WISE9201

Activitiy Category:	Activity Status:
Public services	Under Way
Project Number:	Project Title:
S383-Ag	Program Income-Agriculture
Projected Start Date:	Projected End Date:
05/17/2015	06/30/2020
Benefit Type: N/A	Completed Activity Actual End Date:
National Objective:	Responsible Organization:
Low/Mod	Louisiana State Board of Regents

Program Income Account:

La G/I Agriculture Program Income Account

Overall	Apr 1 thru Jun 30, 2020	To Date
Total Projected Budget from All Sources	N/A	\$12,150,000.00
Total Budget	\$0.00	\$12,150,000.00
Total Obligated	\$0.00	\$12,150,000.00
Total Funds Drawdown	\$306,093.49	\$6,169,134.77
Program Funds Drawdown	\$0.00	\$0.00
Program Income Drawdown	\$306,093.49	\$6,169,134.77
Program Income Received	\$0.00	\$0.00
Total Funds Expended	\$306,093.49	\$6,169,134.77
Louisiana State Board of Regents	\$306,093.49	\$6,169,134.77
Most Impacted and Distressed Expended	\$0.00	\$0.00
Match Contributed	\$0.00	\$0.00

Activity Description:

The primary goals of the WISE Fund program are to help the State and citizens of Louisiana recover from the long term economic impact of hurricanes Gustav and Ike by providing aid to Louisiana public postsecondary education institutions to increase degree and certificate production in high demand fields through the Workforce Incentive Program and to spur additional research and innovation in alignment with the industry needs through the Innovation Incentive Program.

Location Description:

Multi-parish

Activity Progress Narrative:

Expenditures this quarter were program income.



Accomplishments Performance Measures

No Accomplishments Performance Measures

Beneficiaries Performance Measures No Beneficiaries Performance Measures found.

Activity Locations

No Activity Locations found.

Other Funding Sources Budgeted - Detail No Other Match Funding Sources Found

Other Funding Sources No Other Funding Sources Found Total Other Funding Sources



65WLAD1000 - Agriculture PI Admin Agriculture PI Admin - 65WLAD1000

Activitiy	Category:

Administration **Project Number:** S383-Ag **Projected Start Date:** 09/22/2014 **Benefit Type:** N/A **National Objective:** N/A

Program Income Account: La G/I Agriculture Program Income Account

Activity Status: Completed Project Title: Program Income-Agriculture Projected End Date: 03/13/2015 Completed Activity Actual End Date:

Responsible Organization:

Louisiana Department of Agriculture and Forestry

Overall	Apr 1 thru Jun 30, 2020	To Date
Total Projected Budget from All Sources	N/A	\$1,830.80
Total Budget	\$0.00	\$1,830.80
Total Obligated	\$0.00	\$1,830.80
Total Funds Drawdown	\$0.00	\$1,830.80
Program Funds Drawdown	\$0.00	\$0.00
Program Income Drawdown	\$0.00	\$1,830.80
Program Income Received	\$0.00	\$0.00
Total Funds Expended	\$0.00	\$1,830.80
Louisiana Department of Agriculture and Forestry	\$0.00	\$1,830.80
Most Impacted and Distressed Expended	\$0.00	\$0.00
Match Contributed	\$0.00	\$0.00

Activity Description:

Agriculture Program Income administration

Location Description:

Agriculture Program Income administration

Activity Progress Narrative:

No APA necessary, there were no expenditures in this quarter.

Accomplishments Performance Measures

No Accomplishments Performance Measures



No Beneficiaries Performance Measures found.

Activity Locations

No Activity Locations found.

Other Funding Sources Budgeted - Detail

No Other Match Funding Sources Found

Other Funding Sources No Other Funding Sources Found Total Other Funding Sources



Grantee Activity Number: Activity Title: Agriculture PI Agriculture PI

Activitiy Category:

Econ. development or recovery activity that creates/retains

Project Number:

S383-Ag

Projected Start Date:

01/01/2011

Benefit Type: N/A

National Objective: Urgent Need

Program Income Account: La G/I Agriculture Program Income Account

Activity Status:

Under Way **Project Title:** Program Income-Agriculture **Projected End Date:** 06/30/2020

Completed Activity Actual End Date:

Responsible Organization:

Louisiana Department of Agriculture and Forestry

Overall	Apr 1 thru Jun 30, 2020	To Date
Total Projected Budget from All Sources	N/A	\$7,615,125.00
Total Budget	\$0.00	\$7,615,125.00
Total Obligated	\$0.00	\$0.00
Total Funds Drawdown	\$0.00	\$0.00
Program Funds Drawdown	\$0.00	\$0.00
Program Income Drawdown	\$0.00	\$0.00
Program Income Received	\$272,511.52	\$32,322,125.08
Total Funds Expended	\$0.00	\$0.00
Louisiana Department of Agriculture and Forestry	\$0.00	\$0.00
Most Impacted and Distressed Expended	\$0.00	\$0.00
Match Contributed	\$0.00	\$0.00

Activity Description:

Program income received for Agriculture loan and grant program.

Location Description:

Across Louisiana

Activity Progress Narrative:

No APA necessary, there were no expenditures in this quarter.

Accomplishments Performance Measures

	This Report Period	Cumulative Actual Total / Expected
	Total	Total
# of buildings (non-residential)	0	0/0



	This R	This Report Period		Cumulative Actual Total / Expected			
	Low	Mod	Total	Low	Mod	Total	Low/Mod%
# of Permanent Jobs Created	0	0	0	0/0	0/0	0/0	0
# of Permanent Jobs	0	0	0	0/0	0/0	0/0	0

Activity Locations

No Activity Locations found.

Other Funding Sources Budgeted - Detail

No Other Match Funding Sources Found

Other Funding Sources

No Other Funding Sources Found Total Other Funding Sources



Port of New Orleans Pl

Port of New Orleans PI

Activitiy Category:

Rehabilitation/reconstruction of public facilities

Project Number:

S383-Ag

Projected Start Date: 06/01/2014

Benefit Type:

Area Benefit (Census)

National Objective: Urgent Need

Program Income Account: Port of New Orleans PIA

Activity Status:

Under Way **Project Title:** Program Income-Agriculture **Projected End Date:** 06/30/2020 **Completed Activity Actual End Date:**

Responsible Organization:

Port of New Orleans

Overall	Apr 1 thru Jun 30, 2020	To Date
Total Projected Budget from All Sources	N/A	\$37,247.00
Total Budget	\$0.00	\$37,247.00
Total Obligated	\$0.00	\$0.00
Total Funds Drawdown	\$0.00	\$0.00
Program Funds Drawdown	\$0.00	\$0.00
Program Income Drawdown	\$0.00	\$0.00
Program Income Received	\$0.00	\$37,247.00
Total Funds Expended	\$0.00	\$0.00
Louisiana Department of Agriculture and Forestry	\$0.00	\$0.00
Port of New Orleans	\$0.00	\$0.00
Most Impacted and Distressed Expended	\$0.00	\$0.00
Match Contributed	\$0.00	\$0.00

Activity Description:

Pogram Income generated from the Port of New Orleans project.

Location Description:

New Orleans, LA

Activity Progress Narrative:

No APA necessary, there were no expenditures in this quarter.

Accomplishments Performance Measures

	This Report Period	Cumulative Actual Total / Expected
	Total	Total
# of public facilities	0	0/0



	Beneficiaries - Area Benefit Census	
	Low Mod Total	Low/Mod
# of Persons	175621 79523 467013	54.63
LMI%:		54.63

Activity Locations

No Activity Locations found.

Other Funding Sources Budgeted - Detail

No Other Match Funding Sources Found

Other Funding Sources No Other Funding Sources Found Total Other Funding Sources

Amount

Project # / S383-Piggyback / Program Income-Piggyback

Grantee Activity Number:	17WPGY1502 - Mallard Crossing
Activity Title:	Mallard Crossing - 17WPGY1502 (Piggyback)

Activitiy Category:	Activity Status:
Affordable Rental Housing	Completed
Project Number:	Project Title:
S383-Piggyback	Program Income-Piggyback
Projected Start Date:	Projected End Date:
01/01/2010	03/15/2017
Benefit Type: Direct Benefit (Households)	Completed Activity Actual End Date:
National Objective:	Responsible Organization:
Low/Mod	LDG Mallard Crossing, LLC

Program Income Account: Piggyback PIA (GIPB)

Overall

Overall	Apr 1 thru Jun 30, 2020	To Date
Total Projected Budget from All Sources	N/A	\$163,977.00
Total Budget	\$0.00	\$163,977.00
Total Obligated	\$0.00	\$163,977.00
Total Funds Drawdown	\$0.00	\$163,977.00
Program Funds Drawdown	\$0.00	\$0.00
Program Income Drawdown	\$0.00	\$163,977.00



Program Income Received	\$0.00	\$0.00
Total Funds Expended	\$0.00	\$163,977.00
LDG Mallard Crossing, LLC	\$0.00	\$163,977.00
Office of Community Development (OCD), Disaster	\$0.00	\$0.00
Most Impacted and Distressed Expended	\$0.00	\$0.00
Match Contributed	\$0.00	\$0.00

Ancillary Activities

Responsible Organization	Activity Type	Project #	Grantee Activity #	Activity Title	Program Income Account
LDG Mallard Crossing, LLC	Affordable Rental Housing	3082	17RPGS1504 - Mallard Crossing	Piggyback - Mallard Crossing (RPGS)	General Account

Association Description:

Performance measures are reported on activity # 17RPGS1504.

Activity Description:

Piggyback funding for Mallard Crossing housing in East Baton Rouge Parish This activity is associated with activity # 17RPGS1504, perfermance measures are reported in 17RPGS1504.

Location Description:

East Baton Rouge Parish, LA

Activity Progress Narrative:

No APA necessary, there were no expenditures in this quarter.

Accomplishments Performance Measures

	This Report Period	Cumulative Actual Total / Expected
	Total	Total
# of Properties	0	0/0
	This Report Period	Cumulative Actual Total / Expected
	Total	Total
# of Housing Units	0	0/0
# of Multifamily Units	0	0/0

0

Beneficiaries Performance Measures

		This Report Period		Cumula	Cumulative Actual Total / Expected		
	Low	Mod	Total	Low	Mod	Total	Low/Mod
# of Households	0	0	0	0/0	0/0	0/0	0
# Renter Households	0	0	0	0/0	0/0	0/0	0

Activity Locations

of Singlefamily Units

No Activity Locations found.

Other Funding Sources Budgeted - Detail

No Other Match Funding Sources Found

0/0



No Other Funding Sources Found Total Other Funding Sources





44WPGY1501- Sared Heart Sacred Heart - St. Bernard (WPGY)

Activitiy Category:	Activity Status:	
Affordable Rental Housing	Under Way	
Project Number:	Project Title:	
S383-Piggyback	Program Income-Piggyback	
Projected Start Date:	Projected End Date:	
11/01/2016	06/30/2020	
Benefit Type: Direct Benefit (Households)	Completed Activity Actual I	End Date:
National Objective:	Responsible Organization:	
Low/Mod	Office of Community Developme	nt (OCD), Disaster
Program Income Account: Piggyback PIA (GIPB)		
Overall	Apr 1 thru Jun 30, 2020	To Date
Total Projected Budget from All Sources	N/A	\$90,000.00
Total Budget	\$0.00	\$90,000.00
Total Obligated	\$0.00	\$90,000.00
Total Funds Drawdown	\$0.00	\$90,000.00
Program Funds Drawdown	\$0.00	\$0.00
Program Income Drawdown	\$0.00	\$90,000.00
Program Income Received	\$0.00	\$0.00
Total Funds Expended	\$0.00	\$90,000.00
Office of Community Development (OCD), Disaster	\$0.00	\$90,000.00
Most Impacted and Distressed Expended	\$0.00	\$0.00
Match Contributed	\$0.00	\$0.00

Activity Description:

New Construction/ Historic Rehab of 53 units of mixed income housing. 41 units designated for housholds between 50-60% AMI, and 3 units designated for households less than 20% AMI and 9 market rate units.

Location Description:

Orleans Parishes

Activity Progress Narrative:

No APA necessary, there were no expenditures in this quarter.

Accomplishments Performance Measures

	This Report Period	Cumulative Actual Total / Expected
	Total	Total
# of Housing Units	0	0/53
# of Multifamily Units	0	0/0
# of Singlefamily Units	0	0/53



	This Report Period		Cumula	Cumulative Actual Total / Expected			
	Low	Mod	Total	Low	Mod	Total	Low/Mod
# of Households	0	0	0	0/44	0/0	0/53	0
# Renter Households	0	0	0	0/44	0/0	0/53	0

Activity Locations

No Activity Locations found.

Other Funding Sources Budgeted - Detail

No Other Match Funding Sources Found

Other Funding Sources No Other Funding Sources Found

Total Other Funding Sources



Grantee Activity Number: Activity Title:

GI Piggyback PIA (GIPB) GI Piggyback PIA (GIPB)

Activitiy	Category:
-----------	-----------

Affordable Rental Housing

Project Number:

S383-Piggyback

Projected Start Date: 01/01/2013

Benefit Type: Direct Benefit (Households)

National Objective:

Low/Mod

Program Income Account: Piggyback PIA (GIPB) Activity Status: Planned Project Title: Program Income-Piggyback Projected End Date: 12/31/2040

Completed Activity Actual End Date:

Responsible Organization:

Office of Community Development (OCD), Disaster

Overall	Apr 1 thru Jun 30, 2020	To Date
Total Projected Budget from All Sources	N/A	\$88,506.85
Total Budget	\$0.00	\$88,506.85
Total Obligated	\$0.00	\$88,056.85
Total Funds Drawdown	\$16,315.00	\$74,652.50
Program Funds Drawdown	\$0.00	\$0.00
Program Income Drawdown	\$16,315.00	\$74,652.50
Program Income Received	\$0.00	\$951,908.09
Total Funds Expended	\$16,315.00	\$74,652.50
Gold Seal Lofts, LLC	\$0.00	\$0.00
Gulf Coast Housing Partnership Inc.	\$0.00	\$0.00
Historic Restoration Inc., Properties	\$0.00	\$0.00
Office of Community Development (OCD), Disaster	\$16,315.00	\$74,652.50
Most Impacted and Distressed Expended	\$0.00	\$0.00
Match Contributed	\$0.00	\$0.00

Activity Description:

Program Income received from G/I Piggyback projects

Location Description:

Throughout Louisiana

Activity Progress Narrative:

Expenditures this quarter were program income.

Accomplishments Performance Measures

This Report Period Total Cumulative Actual Total / Expected Total



0

0/0

	This Report Period	Cumulative Actual Total / Expected			
	Total	Total			
# of Housing Units	0	0/0			
# of Multifamily Units	0	0/0			
# of Singlefamily Units	0	0/0			

Beneficiaries Performance Measures

		This Report Period		Cumula	Cumulative Actual Total / Expected		
	Low	Mod	Total	Low	Mod	Total	Low/Mod
# of Households	0	0	0	0/0	0/0	0/0	0
# Renter Households	0	0	0	0/0	0/0	0/0	0

Activity Locations

No Activity Locations found.

Other Funding Sources Budgeted - Detail

No Other Match Funding Sources Found

Other Funding Sources

No Other Funding Sources Found Total Other Funding Sources Amount

Monitoring, Audit, and Technical Assistance

Event Type	This Report Period	To Date
Monitoring, Audits, and Technical Assistance	19	3162
Monitoring Visits	0	2
Audit Visits	0	0
Technical Assistance Visits	19	3160
Monitoring/Technical Assistance Visits	0	0
Report/Letter Issued	0	12

