Grantee: Louisiana

Grant: B-08-DI-22-0001

October 1, 2015 thru December 31, 2015 Performance



Grant Number: B-08-DI-22-0001

Grantee Name: Louisiana

Grant Award Amount: \$1,093,212,571.00

LOCCS Authorized Amount: \$1,093,212,571.00

Total Budget: \$1,120,897,047.30

Disasters:

Declaration Number

FEMA-1792-DR-LA

Narratives

Disaster Damage:

Hurricane Gustav caused major wind and flood damage throughout the state, from the southern coastal parishes through central and north Louisiana. Two weeks later Hurricane Ike hit sending tidal surges across the States southern coastal communities. Ike exceeded storm surge caused by hurricanes Rita and Katrina. More than 1.9 million Louisiana residents were forced to evacuate for hurricanes Gustav and Ike. Many of these residents were unable to return to their homes and jobs for a number of days and a large number of residents whose homes remain unlivable continue to need short-term shelter and longer-term transitional housing. The State was forced to evacuate 30,000 critical transportation-need residents, including 10,400 medical evacuations, which is the largest medical evacuation in U.S. history. The State was also left with 1.5 million cubic yards of debris from Hurricane Gustav along federal and state highways. Approximately 150,000 to 300,000 homes experienced some level of damage in the storm; more than 12,000 homes were flooded. Preliminary estimates show that approximately \$2 to 7 billion in residential property loss was incurred. Even homes built to the Federal Emergency Management Agencies Advisory Base Flood Elevations flooded as a result of this storm. The state also estimates more than \$1 billion in public infrastructure damage. The state has spent more than \$400 million in emergency response and immediate recovery activities. Fifty-three of the States 64 parishes were included in the Presidents disaster declaration for individual assistance; all 64 were declared for public assistance. The two storms caused tremendous damage, which, in turn, left most communities without electricity for days, and many for weeks. More than 120,000 homes received some damage.

Obligation Date:

Contract End Date:

Estimated PI/RL Funds:

04/27/2009

Grant Status:

\$27,684,476.30

Active

Recovery Needs:

A large percentage of the States educational facilities received damage from the storm. Preliminary estimates indicate that there was at least \$100 to \$150 million in damages to the primary (including pre-K) and secondary education facilities. While most of these repairs will be covered through FEMAs public assistance program, certain repairs or necessary rebuilds may be deemed ineligible through FEMAs program. Hurricanes Gustav and Ike impacted many of the States port facilities resulting in large economic losses to the State and exposing the nation to large and significant economic impacts if long term disruptions were to occur from hurricane impacts as much of the Nations oil and gas, commodity and cargo traffic flows through south Louisiana facilities. While oil and gas enter the Nation through facilities in south Louisiana, many more commodities that are vital to the upper Midwest, and north and central Louisiana flow down the Mississippi River and are maintained at specific temperatures at port warehouse facilities along the Mississippi River before becoming exports. These raw products in turn employ thousands of Louisianans and create millions of dollars in economic value.

While the majority of public infrastructure repairs will be covered by FEMA programs, it is known from experience with the 2005

Award Date: 04/27/2009

Review by HUD: Original - In Progress

QPR Contact: No QPR Contact Found



storms that there are certain costs of repair including improvements or rebuilding will be deemed ineligible for FEMA funding. Preliminary cost estimates for the repair of Federal Highway Administration (FHWA) eligible roads and bridges sustained as a result of Hurricane Gustav total \$127 million. Federal-aid highway damage estimates are about \$119 million. While funding to address these damages is authorized under current law, the backlog associated with these needs may prevent the restoration or threaten the integrity of this critical law, the backlog associated with these needs may prevent the restoration or threaten the integrity of this critical law, the backlog associated with these needed for Louisiana (Gustav - \$53 million; Ike - \$66 million) through the Federal Highway Administrations Emergency Relief program.

Preliminary estimates indicate approximately \$1.7 billion in uninsured housing losses, with over half of that amount likely being homeowners. Hurricanes Katrina and Rita have taught us that repair costs generally outstrip insurance proceeds. Initial damage models based on flood and wind damage vary widely, but have a midpoint between \$3 and 4 billion dollars. Half of this damage may be uninsured losses due to uninsured and underinsured properties.

With losses of housing stock concentrated in certain communities, Louisiana could have up to \$1.5 billion in uncompensated housing losses. Of this, the State will need to design programs in concert with local communities to rebuild and make up this loss. The State will develop the programs in concert with local communities to rebuild and make up this loss.

Based of the 2007 Summary of Agriculture and Natural Resources by the LSU Agriculture Center and NMFS Revenue Data, the seafood industries experienced nearly \$250 million in revenue loss as a result of the two storms. Even prior to hurricanes Gustav and Ike, Louisianas fisheries were struggling to recover from more than \$528 million in losses resulting from hurricanes Katrina and Rita in 2005. Hurricanes Gustav and Ike moved across the central Gulf of Mexico through some of the Nations most valuable and productive fishing grounds at the start of the States most valuable shrimp season.

Overall Total Projected Budget from All Sources	This Report Period N/A	To Date \$1,108,357,194.80 \$1,108,357,194.80
Total Budget Total Obligated Total Funds Drawdown	(\$1,159,862.61) (\$1,078,863.01) \$27,740,964.46	\$1,084,927,101.34 \$802,976,055.36
Program Funds Drawdown Program Income Drawdown	\$27,740,964.46 \$0.00	\$798,591,972.92 \$4,384,082,44
Program Income Received Total Funds Expended	\$193,395.15 \$27,740,964.46	\$28,112,234.14 \$798,757,171.16
Match Contributed	\$0.00	\$454,782.02

Progress Toward Required Numeric Targets

Requirement	Required	To Date
Overall Benefit Percentage (Projected)		52.52%
Overall Benefit Percentage (Actual)		52.48%
Minimum Non-Federal Match	\$0.00	\$454,782.02
Limit on Public Services	\$163,981,885.65	\$30,753,054.45
Limit on Admin/Planning	\$54,660,628.55	\$52,479,871.11
Limit on State Admin	\$0.00	\$30,835,835.59

Progress Toward Activity Type Targets

Activity Type	Target	Actual
Affordable Rental Housing	\$122,439,807.95	\$119,230,051.46

Progress Toward National Objective Targets

National Objective

Low/Mod

Target \$546,606,285.50 \$540

Actual \$540,236,092.22



Overall Progress Narrative:

Quarter 4: October 1, 2015 – December 31, 2015

In quarter four, the LouisianaOffice of Community Development, Disaster Recovery Unit continued to make significant progress in moving projects to completion. Total expenditures topped 73% during the quarter. Over \$18 million was expended in the parish run programs, with a total of over \$26 million expended overall. Close out of completed projects is a major focus, with over 300 close out reports received to date that are being routed through the internal process. State staff also have continued to process draw requests at a rapid pace, assuring that expenditures match project completion percentages as closely as possible. As projects and programs are closed out, management will continue to assess needs and reallocate remaining funds to existing programs or new initiatives. The Outreach representatives, along with project managers, continue to maintain an aggressive technical assistance and pre-monitoring schedule. OCD-DRU has also increased the level of CDBG and related training to increase the capacity of both internal and grantee staff. OCD-DRU has also implemented a quarterly project review process and instituted a "Tiger Team" in order to better track and troubleshoot individual projects.

State Programs

State-run programs continue to expend funds at a steady rate, with several programs nearing completion. Two programs expended over \$2 million this quarter - the \$35 million Municipal Infrastructure Program and the \$7.9 million Sustainable Coastal Communities Program. A number of other programs expended over \$500,000 this quarter, including the \$80 million Economic Development Growth and Infrastructure Program, the \$55.6 million Economic Revitalization Program, and the \$9.8 million Innovation Loan and Grant Program. The Recovery Public Service Program is complete and is expected to be closed out by mid-year. The Interop Program is complete and has been closed out.

Parish, Municipal and Non-Profit Assistance

There has been an increase in the number of parish amendments to move projects from alternate to priority status due to other projects being complete with funds remaining. As a result, there are now 439 active parish infrastructure projects, representing \$561,804,189 with \$358,947,588 expended.

Management and closeout staff have implemented a weekly report which provides departments within the agency an overview of each activity listed in the DRGR. Management and staff use this weekly report to identify any potential issues as well as a tool to ensure that projects are completed within a reasonable timeframe. This report is also used by OCD-DRU staff to assist grantees in reconciling their budget expenditure reports at the local level.

The Outreach Team, which provides technical assistance in the field, conducts pre-monitoring site visits and troubleshoots project issues with appropriate OCD-DRU staff in order to assist grantees in resolving project implementation impediments. This quarter, the team was able to (1) successfully collect 100% of all 85 Duplication of Benefit Policies from grantees and (2) conduct 98 on-site technical assistance visits and 52 pre-monitoring visits for a total of 150 field visits with grantees. In addition, it was identified that some grantees need guidance and tools to oversee and manage some of its consultants and service vendors. After several planning meetings to develop a format and template, OCD-DRU's Reporting, Finance, Infrastructure and Outreach Teams, along with housing project managers from the Louisiana Housing Corporation, held its first workshop October 22, 2015 with St. John the Baptist Parish.

Over the past year, OCD-DRU has focused heavily on providing training to staff and grantees to expand the inhouse capacity in managing disaster recovery funds and monitoring projects and sub-recipient implementation. HUD staff, at the request of OCD-DRU, conducted a one-day Labor Compliance Training on September 22, 2015 with 107 registered grant and state staff in attendance. In addition, Week One of the four, one-week training sessions leading to a certification in economic development finance was held October 5-9, 2015 with 50 participants, including state and grantee staff. A COSCDA CDBG Basic Boot Camp was held November 16-19, 2016 for 55 OCD-DRU staff members.





Project Summary

Project #, Project Title	This Report Period	To Dat	e
	Program Funds Drawdown	Project Funds Budgeted	Program Funds Drawdown
3080, Planning and Grant Administration	\$1,361,073.32	\$55,636,234.00	\$30,687,083.45
3081, Allocation to Parishes	\$18,621,536.23	\$562,526,122.00	\$358,924,751.70
3082, Affordable Rental Housing Program	\$327,269.11	\$118,573,215.00	\$112,065,690.55
3083, Agriculture	\$0.00	\$58,808,336.94	\$58,615,482.19
3084, Fishery Recovery and Fishery Infrastructure Program	\$2,088,161.96	\$33,816,799.05	\$31,036,496.19
3085, Coastal Communities Recovery Program	\$0.00	\$30,398,297.00	\$11,585,281.80
3086, Municipalities Infrastructure Program	\$2,041,650.64	\$35,000,000.00	\$27,882,397.61
3087, Economic Revitalization	\$2,352,328.36	\$67,263,620.01	\$59,725,532.29
3088, Pilot Comprehensive Resiliency Program	\$297,986.85	\$13,300,000.00	\$11,216,569.65
3089, Nonprofit Homeowner Rehab Program	\$0.00	\$0.00	\$0.00
3090, Interoperable Communications	\$0.00	\$17,099,040.00	\$17,074,657.14
3091, Recovery Public Services Program	\$0.00	\$20,000,000.00	\$19,845,472.07
3092, Economic Development and Growth Infrastructure	\$650,957.99	\$80,000,000.00	\$59,932,558.28
9998, Allocation Pending HUD Approval	\$0.00	\$0.00	\$0.00
9999, Restricted Balance	\$0.00	\$0.00	\$0.00
S383-Ag, Program Income-Agriculture	\$0.00	\$27,595,969.45	\$0.00
S383-Piggyback, Program Income-Piggyback	\$0.00	\$88,506.85	\$0.00



Activities

Project # / Title: 3080 / Planning and Grant Administration

Grantee Activity Number:17GIPL9101 - Planning - East Baton RougeActivity Title:East Baton Rouge - Planning - 17GIPL9101

Activitiy Category:	Activity Status:
Planning	Under Way
Project Number:	Project Title:
3080	Planning and Grant Administration
Projected Start Date:	Projected End Date:
06/30/2014	12/31/2016
Benefit Type: Area Benefit (Census)	Completed Activity Actual End Date:
National Objective:	Responsible Organization:
N/A	East Baton Rouge Redevelopment Authority

Overall	Oct 1 thru Dec 31, 2015	To Date
Total Projected Budget from All Sources	N/A	\$284,050.00
Total Budget	\$0.00	\$284,050.00
Total Obligated	\$0.00	\$284,050.00
Total Funds Drawdown	\$24,116.46	\$188,937.82
Program Funds Drawdown	\$24,116.46	\$188,937.82
Program Income Drawdown	\$0.00	\$0.00
Program Income Received	\$0.00	\$0.00
Total Funds Expended	\$24,116.46	\$188,937.82
East Baton Rouge Parish	\$0.00	\$0.00
East Baton Rouge Redevelopment Authority	\$24,116.46	\$188,937.82
Match Contributed	\$0.00	\$0.00

Activity Description:

Location Description:

East Baton Rouge Parish

Activity Progress Narrative:

Expenses related to the master planning of the old Entergy site on Government Street and surrounding areas of Mid-City. As of May 31, 2015, approximately 80 percent of the master planning has been completed. A design charrette was held the week of December 8-12, 2014. A final presentation was conducted to the public on March 2, 2015. The final plan is due to the RDA by mid-June, 2015.



Accomplishments Performance Measures

No Accomplishments Performance Measures

Beneficiaries Performance Measures No Beneficiaries Performance Measures found.

Activity Locations No Activity Locations found.

Other Funding Sources Budgeted - Detail No Other Match Funding Sources Found

Other Funding Sources

No Other Funding Sources Found Total Other Funding Sources





36GIPL9101 - Planning - New Orleans New Orleans - Planning - 36GIPL9101

Activitiy Category:	Activity Status:
Planning	Under Way
Project Number:	Project Title:
3080	Planning and Grant Administration
Projected Start Date:	Projected End Date:
06/01/2010	12/31/2016
Benefit Type: Area Benefit (Census)	Completed Activity Actual End Date:
National Objective:	Responsible Organization:
N/A	City of New Orleans - K/R

Overall	Oct 1 thru Dec 31, 2015	To Date
Total Projected Budget from All Sources	N/A	\$750,000.00
Total Budget	\$0.00	\$750,000.00
Total Obligated	\$0.00	\$750,000.00
Total Funds Drawdown	\$61,770.00	\$745,271.31
Program Funds Drawdown	\$61,770.00	\$745,271.31
Program Income Drawdown	\$0.00	\$0.00
Program Income Received	\$0.00	\$0.00
Total Funds Expended	\$61,770.00	\$745,271.31
City of New Orleans - K/R	\$61,770.00	\$745,271.31
Match Contributed	\$0.00	\$0.00

Activity Description:

These funds are to be used for:

1. Activities associated with refining zone base maps

2. Activities associated with soliciting community input on zoning ordinace drafts

3. Drafting and distribution of a final zoning ordinance document

4. Required amendments to the zoning ordinance document

Location Description:

New Orleans, LA

Activity Progress Narrative:

Coordination of meetings and participation in review discussions relating to preparation of the final CZO ordinance document.

Accomplishments Performance Measures

This Report Period Total Cumulative Actual Total / Expected Total



61772

Beneficiaries Performance Measures

Beneficiaries - /	Area Benefit Ce	nsus Method	1
Low	Mod	Total	Low/Mod
175621	79523	467013	54.63
			54.63
	Low	Low Mod	

Activity Locations

No Activity Locations found.

Other Funding Sources Budgeted - Detail

No Other Match Funding Sources Found

Other Funding Sources

No Other Funding Sources Found Total Other Funding Sources



55GIAD1001 - Admin - Terrebonne Terrebonne - Admin - 55GIAD1001

Activitiy Category:	Activity Status:
Administration	Under Way
Project Number:	Project Title:
3080	Planning and Grant Administration
Projected Start Date:	Projected End Date:
03/19/2009	04/04/2049
Benefit Type: N/A	Completed Activity Actual End Date:
National Objective:	Responsible Organization:
N/A	Terrebonne Parish

Overall	Oct 1 thru Dec 31, 2015	To Date
Total Projected Budget from All Sources	N/A	\$50,000.00
Total Budget	\$0.00	\$50,000.00
Total Obligated	\$0.00	\$50,000.00
Total Funds Drawdown	\$2,368.47	\$2,368.47
Program Funds Drawdown	\$2,368.47	\$2,368.47
Program Income Drawdown	\$0.00	\$0.00
Program Income Received	\$0.00	\$0.00
Total Funds Expended	\$2,368.47	\$2,368.47
Terrebonne Parish	\$2,368.47	\$2,368.47
Match Contributed	\$0.00	\$0.00

Activity Description:

Parish Admin

Location Description:

Terrebonne Parish

Activity Progress Narrative:

This is for Accounting Payroll costs and Legal Fees associated with the project.

Accomplishments Performance Measures



No Beneficiaries Performance Measures found.

Activity Locations

No Activity Locations found.

Other Funding Sources Budgeted - Detail

No Other Match Funding Sources Found

Other Funding Sources No Other Funding Sources Found Total Other Funding Sources



65GIAD9106 - NDRC - GCR GCR - NDRC - 65GIAD9106

Activitiy Category:	Activity Status:
Administration	Under Way
Project Number:	Project Title:
3080	Planning and Grant Administration
Projected Start Date:	Projected End Date:
04/06/2015	12/31/2016
Benefit Type: N/A	Completed Activity Actual End Date:
National Objective:	Responsible Organization:
N/A	Gregory C. Rigamer & Assoc. Inc.

Overall	Oct 1 thru Dec 31, 2015	To Date
Total Projected Budget from All Sources	N/A	\$49,999.00
Total Budget	\$0.00	\$49,999.00
Total Obligated	\$0.00	\$49,999.00
Total Funds Drawdown	\$27,272.25	\$27,272.25
Program Funds Drawdown	\$27,272.25	\$27,272.25
Program Income Drawdown	\$0.00	\$0.00
Program Income Received	\$0.00	\$0.00
Total Funds Expended	\$27,272.25	\$27,272.25
Gregory C. Rigamer & Assoc. Inc.	\$27,272.25	\$27,272.25
Match Contributed	\$0.00	\$0.00

Activity Description:

OCD/DRU is an administrative unit of the State of Louisiana responsible for development and oversight of disaster recovery programs funded with Community Development Block Grant (CDBG-DR) awards made to the state following hurricanes Katrina, Rita, Gustav, Ike and Isaac. In September 2014, the federal Department of Housing and Urban Development (HUD) made available approximately \$1 billion in CDBG-DR funds to disaster-affected units of government in conjunction with Public Law 113-2, which enabled Louisiana's approximately \$64M award following Hurricane Isaac in 2012. HUD has made the \$1 billion opportunity available through the National Disaster Resilience Competition (NDRC), which will be awarded to recipients following a two-phase application process. OCD/DRU has been appointed to lead the state's initiative to apply for funding through the NDRC, and in furtherance of this goal, OCD/DRU seeks assistance in developing its application and completing all tasks in conjunction with this effort.

Location Description:

State of Louisiana

Activity Progress Narrative:

Support of the States efforts related to Phase I of the NDRC.



Accomplishments Performance Measures

No Accomplishments Performance Measures

Beneficiaries Performance Measures No Beneficiaries Performance Measures found.

Activity Locations No Activity Locations found.

Other Funding Sources Budgeted - Detail

No Other Match Funding Sources Found

Other Funding Sources

No Other Funding Sources Found Total Other Funding Sources



65GIPL9102 - Zachary Taylor Parkway Zachary Taylor Parkway - 65GIPL9102

Activitiy Category:	Activity Status:
Planning	Under Way
Project Number:	Project Title:
3080	Planning and Grant Administration
Projected Start Date:	Projected End Date:
10/01/2011	12/31/2016
Benefit Type: Area Benefit (Census)	Completed Activity Actual End Date:
National Objective:	Responsible Organization:
N/A	Zachary Taylor Parkway Commission

Overall Total Projected Budget from All Sources	Oct 1 thru Dec 31, 2015 N/A	To Date \$300,000.00
Total Budget	\$0.00	\$300,000.00
Total Obligated Total Funds Drawdown	\$0.00 \$108,153.39	\$300,000.00 \$276,592.99
Program Funds Drawdown	\$108,153.39	\$276,592.99
Program Income Drawdown Program Income Received	\$0.00 \$0.00	\$0.00 \$0.00
Total Funds Expended	\$108,153.39	\$276,592.99
Zachary Taylor Parkway Commission	\$108,153.39	\$276,592.99
Match Contributed	\$0.00	\$0.00

Activity Description:

The project will have 6 specific items regarding the Zachary Taylor Parkway - designating the parkway as a hurricane evacuation route, preparing to meet future regional needs, indentifying safety issues, improving and updating existing communications, growing support among populations, and management of the grant award.

Location Description:

Across Ayoyelles, East Feliciana, Pointe Coupee, Rapides, St. Helena, Tangipahoa, Washington, and West Feliciana Parishes

Activity Progress Narrative:

As of October 1, Roughly 88 percent of this project is complete. There are 4 major Tasks outlined: I: Reviewing Revising Existing Data: 100 percent complete II: Incorporating New Elements to Existing Plan: 90.5 percent complete III: Stakeholder and Public Outreach: 82.2 percent complete IV: Reports: 54 percent complete

Accomplishments Performance Measures



No Beneficiaries Performance Measures found.

Activity Locations

No Activity Locations found.

Other Funding Sources Budgeted - Detail

No Other Match Funding Sources Found

Other Funding Sources No Other Funding Sources Found Total Other Funding Sources



65GIPL9103 - Resil Assist - LSU LSU - Resil Assist - 65GIPL9103

Activitiy Category:	Activity Status:
Planning	Under Way
Project Number:	Project Title:
3080	Planning and Grant Administration
Projected Start Date:	Projected End Date:
09/01/2011	12/31/2016
Benefit Type: Area Benefit (Census)	Completed Activity Actual End Date:
National Objective:	Responsible Organization:
N/A	Louisiana State University

Overall	Oct 1 thru Dec 31, 2015	To Date
Total Projected Budget from All Sources	N/A	\$534,788.95
Total Budget	\$0.00	\$534,788.95
Total Obligated	\$0.00	\$534,788.95
Total Funds Drawdown	\$0.00	\$534,788.95
Program Funds Drawdown	\$0.00	\$534,788.95
Program Income Drawdown	\$0.00	\$0.00
Program Income Received	\$0.00	\$0.00
Total Funds Expended	\$0.00	\$534,788.95
Louisiana State University	\$0.00	\$534,788.95
Match Contributed	\$0.00	\$0.00

Activity Description:

LSU is conducting a Resiliency Assistance Program that includes development of a website, webinars, and live workshops to assist Louisiana communities who are developing plans to reduce risk

Location Description:

Across the State of Louisiana

Activity Progress Narrative:

In QPR to report Performance Measures only. No expenditures this quarter.

	This Report Period	Cumulative Actual Total / Expected
	Total	Total
Activity funds eligible for DREF	26643	534788/53478
# of Plans or Planning Products	0	0/1



No Beneficiaries Performance Measures found.

Activity Locations

No Activity Locations found.

Other Funding Sources Budgeted - Detail

No Other Match Funding Sources Found

Other Funding Sources

No Other Funding Sources Found Total Other Funding Sources





66GIAD1001 - State Level Admin State Level Admin - 66GIAD1001

Activitiy Category:	Activity Status:
Administration	Under Way
Project Number:	Project Title:
3080	Planning and Grant Administration
Projected Start Date:	Projected End Date:
03/19/2009	12/31/2019
Benefit Type: N/A	Completed Activity Actual End Date:
National Objective:	Responsible Organization:
N/A	Office of Community Development (OCD), Disaster

Overall	Oct 1 thru Dec 31, 2015	To Date
Total Projected Budget from All Sources	N/A	\$49,960,104.00
Total Budget	\$0.00	\$49,960,104.00
Total Obligated	\$0.00	\$49,960,104.00
Total Funds Drawdown	\$1,137,392.75	\$27,627,776.25
Program Funds Drawdown	\$1,137,392.75	\$27,627,776.25
Program Income Drawdown	\$0.00	\$0.00
Program Income Received	\$0.00	\$0.00
Total Funds Expended	\$1,137,392.75	\$27,535,109.32
Louisiana Recovery Authority	\$0.00	\$4,241,828.99
Office of Community Development (OCD), Disaster	\$1,137,392.75	\$23,293,280.33
Match Contributed	\$0.00	\$0.00

Activity Description:

Supports the administrative work conducted to implement disaster recovery projects funded with these resources. This includes technical assistance as well as general administrative costs.

Location Description:

Baton Rouge, Louisiana

Activity Progress Narrative:

In quarter four, the LouisianaOffice of Community Development, Disaster Recovery Unit continued to make significant progress in moving projects to completion. Total expenditures topped 73% during the quarter. Over \$18 million was expended in the parish run programs, with a total of over \$26 million expended overall. Close out of completed projects is a major focus, with over 300 close out reports received to date that are being routed through the internal process. State staff also have continued to process draw requests at a rapid pace, assuring that expenditures match project completion percentages as closely as possible. As projects and programs are closed out, management will continue to assess needs and reallocate remaining funds to existing programs or new initiatives. The Outreach representatives, along with project managers, continue to maintain an aggressive technical assistance and pre-monitoring schedule. OCD-DRU has also increased the level of CDBG and related training to increase the capacity of both internal and grantee staff. OCD-DRU has also implemented a quarterly project review process and instituted a "Tiger Team" in order to better track and troubleshoot individual projects.



Accomplishments Performance Measures

No Accomplishments Performance Measures

Beneficiaries Performance Measures

No Beneficiaries Performance Measures found.

Activity Locations No Activity Locations found.

Other Funding Sources Budgeted - Detail No Other Match Funding Sources Found

Other Funding Sources No Other Funding Sources Found **Total Other Funding Sources**

Amount

Project # / Title: 3081 / Allocation to Parishes

Grantee Activity Number:	01PAAD1001 - Acadia Parish
Activity Title:	Admin Alloc to Acadia Parish (PAAD)
Activitiy Category:	Activity Status:

.

Administration **Project Number:** 3081 **Projected Start Date:** 03/01/2009 **Benefit Type:** N/A National Objective: N/A

Activity Status:

Under Way **Project Title:** Allocation to Parishes **Projected End Date:** 03/28/2016 **Completed Activity Actual End Date:**

Responsible Organization:

Acadia Parish Police Jury

Overall Total Projected Budget from All Sources	Oct 1 thru Dec 31, 2015 N/A	To Date \$12,568.00
Total Budget	\$0.00	\$12,568.00
Total Obligated	\$0.00	\$12,568.00



Total Funds Drawdown	\$42.77	\$12,568.00
Program Funds Drawdown	\$42.77	\$12,568.00
Program Income Drawdown	\$0.00	\$0.00
Program Income Received	\$0.00	\$0.00
Total Funds Expended	\$42.77	\$12,568.00
Acadia Parish Police Jury	\$42.77	\$12,568.00
Match Contributed	\$0.00	\$0.00

Activity Description:

These funds will be used to pay reasonable administration costs from the parishes related to the execution of disaster recovery community development activities. Program administration costs will include staff and related costs required for overall program management, coordination, monitoring, reporting and evaluation.

Location Description:

Acadia Parish

Activity Progress Narrative:

Grant administrative services for the period of June 29, 2015 through August 2, 2015 consisting of review of financials and budget.

Accomplishments Performance Measures

No Accomplishments Performance Measures

Beneficiaries Performance Measures

No Beneficiaries Performance Measures found.

Activity Locations

No Activity Locations found.

Other Funding Sources Budgeted - Detail

No Other Match Funding Sources Found

Other Funding Sources

No Other Funding Sources Found Total Other Funding Sources



Grantee Activity Number: Activity Title:

01PARA2301 - Iowa Water - Acadia Acadia - Iowa Water - 01PARA2301

Activitiy Category:	Activity Status:
Rehabilitation/reconstruction of public facilities	Under Way
Project Number:	Project Title:
3081	Allocation to Parishes
Projected Start Date:	Projected End Date:
03/08/2011	03/28/2016
Benefit Type: Area Benefit (Census)	Completed Activity Actual End Date:
National Objective:	Responsible Organization:
Low/Mod	Acadia Parish Police Jury

Overall	Oct 1 thru Dec 31, 2015	To Date
Total Projected Budget from All Sources	N/A	\$148,190.00
Total Budget	\$0.00	\$148,190.00
Total Obligated	\$0.00	\$149,670.00
Total Funds Drawdown	\$2,513.50	\$148,190.00
Program Funds Drawdown	\$2,513.50	\$148,190.00
Program Income Drawdown	\$0.00	\$0.00
Program Income Received	\$0.00	\$0.00
Total Funds Expended	\$2,513.50	\$148,190.00
Acadia Parish Police Jury	\$2,513.50	\$148,190.00
Match Contributed	\$0.00	\$0.00

Activity Description:

The proposed project consists of the installation of a permanent generator at the Town's water treatment plant. This will allow the Town's water treatment plant, which provides potable water to the citizens of lota only, to continuously function during prolonged power outages to serve the citizens of lota.

Location Description:

lota, La. - Acadia

Activity Progress Narrative:

Grant Consulting Services for all work completed from the period of February 23, 2015 through August 30, 2015.

	This Report Period	Cumulative Actual Total / Expected
	Total	Total
# of Public Facilities	0	1/1



	Beneficiaries - Area Benefit Census Method		d	
	Low	/ Mod	Total	Low/Mod
# of Persons	445	5 247	1348	51.34
LMI%:				51.34

Activity Locations

No Activity Locations found.

Other Funding Sources Budgeted - Detail

No Other Match Funding Sources Found

Other Funding Sources

No Other Funding Sources Found Total Other Funding Sources



Grantee Activity Number: Activity Title:

01PARA2302 - Crowley Sewer 1 - Acadia Acadia - Crowley Sewer 1 - 01PARA2302

Activitiy Category:	Activity Status:
Rehabilitation/reconstruction of public facilities	Under Way
Project Number:	Project Title:
3081	Allocation to Parishes
Projected Start Date:	Projected End Date:
03/08/2011	03/28/2016
Benefit Type: Area Benefit (Census)	Completed Activity Actual End Date:
National Objective:	Responsible Organization:
Urgent Need	Acadia Parish Police Jury

Overall	Oct 1 thru Dec 31, 2015	To Date
Total Projected Budget from All Sources	N/A	\$118,631.97
Total Budget	\$0.00	\$118,631.97
Total Obligated	\$0.00	\$120,235.00
Total Funds Drawdown	\$2,398.00	\$118,631.97
Program Funds Drawdown	\$2,398.00	\$118,631.97
Program Income Drawdown	\$0.00	\$0.00
Program Income Received	\$0.00	\$0.00
Total Funds Expended	\$2,398.00	\$133,216.25
Acadia Parish Police Jury	\$2,398.00	\$133,216.25
Match Contributed	\$0.00	\$0.00

Activity Description:

The proposed project consists of the installation of a permanent generator at the Village's main pump station. This will allow the Village's sewerage collection system to continuously function during prolonged power outages.

Location Description:

Estherwood, La. - Acadia

Activity Progress Narrative:

Grant Consulting Services for all work completed from July 1, 2014 through September 27, 2015.

	This Report Period	Cumulative Actual Total / Expected
	Total	Total
# of Public Facilities	0	0/1



	Beneficiaries - Area Benefit Census Method		d	
	Low	Mod	Total	Low/Mod
# of Persons	255	104	830	43.25
LMI%:				43.25

Activity Locations

No Activity Locations found.

Other Funding Sources Budgeted - Detail

No Other Match Funding Sources Found

Other Funding Sources

No Other Funding Sources Found Total Other Funding Sources



Grantee Activity Number: Activity Title:

01PARA2305 - Crowley Sewer - Acadia Acadia - Crowley Sewer - 01PARA2305

Activitiy Category:	Activity Status:
Rehabilitation/reconstruction of public facilities	Under Way
Project Number:	Project Title:
3081	Allocation to Parishes
Projected Start Date:	Projected End Date:
03/08/2011	03/28/2016
Benefit Type: Area Benefit (Census)	Completed Activity Actual End Date:
National Objective:	Responsible Organization:
Low/Mod	Acadia Parish Police Jury

Overall	Oct 1 thru Dec 31, 2015	To Date
Total Projected Budget from All Sources	N/A	\$107,843.94
Total Budget	\$0.00	\$107,843.94
Total Obligated	\$0.00	\$109,249.00
Total Funds Drawdown	\$2,489.50	\$107,843.94
Program Funds Drawdown	\$2,489.50	\$107,843.94
Program Income Drawdown	\$0.00	\$0.00
Program Income Received	\$0.00	\$0.00
Total Funds Expended	\$2,489.50	\$107,843.94
Acadia Parish Police Jury	\$2,489.50	\$107,843.94
Match Contributed	\$0.00	\$0.00

Activity Description:

The proposed project consists of the installation of a permanent generator at the City's Eighth Street Pump Station.

Location Description:

Crowley, La. - Acadia

Activity Progress Narrative:

Grant Consulting Services for all work completed from February 23, 2015 through September 27, 2015.

	This Report Period	Cumulative Actual Total / Expected
	Total	Total
# of Public Facilities	0	1/1



	Beneficiaries - Area Benefit Census Method		ł	
	Low	Mod	Total	Low/Mod
# of Persons	3542	1780	9532	55.83
LMI%:				55.83

Activity Locations

No Activity Locations found.

Other Funding Sources Budgeted - Detail

No Other Match Funding Sources Found

Other Funding Sources

No Other Funding Sources Found Total Other Funding Sources



Grantee Activity Number: Activity Title:

01PARA3201 - Iota City Hall - Acadia Acadia - Iota City Hall - 01PARA3201

Activitiy Category:	Activity Status:
Rehabilitation/reconstruction of public facilities	Under Way
Project Number:	Project Title:
3081	Allocation to Parishes
Projected Start Date:	Projected End Date:
01/01/2011	03/28/2016
Benefit Type: Area Benefit (Census)	Completed Activity Actual End Date:
National Objective:	Responsible Organization:
Low/Mod	Acadia Parish Police Jury

Overall	Oct 1 thru Dec 31, 2015	To Date
Total Projected Budget from All Sources	N/A	\$123,843.10
Total Budget	\$0.00	\$123,843.10
Total Obligated	\$0.00	\$125,922.00
Total Funds Drawdown	\$2,703.50	\$123,843.10
Program Funds Drawdown	\$2,703.50	\$123,843.10
Program Income Drawdown	\$0.00	\$0.00
Program Income Received	\$0.00	\$0.00
Total Funds Expended	\$2,703.50	\$123,843.10
Acadia Parish Police Jury	\$2,703.50	\$123,843.10
Match Contributed	\$0.00	\$0.00

Activity Description:

The proposed project shall serve to install a permanent generator at Village Hall.

Location Description:

Iota, La. - Acadia

Activity Progress Narrative:

Grant Consulting Services for all work completed from February 23, 2015 through September 27, 2015.

	This Report Period	Cumulative Actual Total / Expected
	Total	Total
# of Public Facilities	0	1/1



	Beneficiaries - Area Benefit Census Method		d	
	Low	/ Mod	Total	Low/Mod
# of Persons	445	5 247	1348	51.34
LMI%:				51.34

Activity Locations

No Activity Locations found.

Other Funding Sources Budgeted - Detail

No Other Match Funding Sources Found

Other Funding Sources

No Other Funding Sources Found Total Other Funding Sources



Grantee Activity Number: Activity Title:

01PARA3202 - Morse Hall - Acadia Acadia - Morse Hall - 01PARA3202

Activitiy Category:	Activity Status:
Rehabilitation/reconstruction of public facilities	Under Way
Project Number:	Project Title:
3081	Allocation to Parishes
Projected Start Date:	Projected End Date:
05/24/2011	05/29/2017
Benefit Type: Area Benefit (Census)	Completed Activity Actual End Date:
National Objective:	Responsible Organization:
Low/Mod	Acadia Parish Police Jury

Overall	Oct 1 thru Dec 31, 2015	To Date
Total Projected Budget from All Sources	N/A	\$503,188.30
Total Budget	\$0.00	\$503,188.30
Total Obligated	\$0.00	\$503,188.30
Total Funds Drawdown	\$1,445.00	\$52,572.00
Program Funds Drawdown	\$1,445.00	\$52,572.00
Program Income Drawdown	\$0.00	\$0.00
Program Income Received	\$0.00	\$0.00
Total Funds Expended	\$1,445.00	\$52,572.00
Acadia Parish Police Jury	\$1,445.00	\$52,572.00
Match Contributed	\$0.00	\$0.00

Activity Description:

The purpose of this project is to construct a new Village Hall in Morse, La.

Location Description:

Morse, La. - Acadia

Activity Progress Narrative:

Grant Consulting Services for all work completed from January 26, 2015 through August 30, 2015.

	This Report Period	Cumulative Actual Total / Expected
	Total	Total
# of Public Facilities	0	0/1



	Beneficiaries - Area Benefit Census Me	Beneficiaries - Area Benefit Census Method	
	Low Mod T	otal	Low/Mod
# of Persons	240 173	763	54.13
LMI%:			54.13

Activity Locations

No Activity Locations found.

Other Funding Sources Budgeted - Detail

No Other Match Funding Sources Found

Other Funding Sources

No Other Funding Sources Found Total Other Funding Sources



Grantee Activity Number:

01PARA3203 - Church Point City Hall - Acadia

Activity Title:

Acadia - Church Point City Hall - 01PARA3203

Activitiy Category:	Activity Status:
Rehabilitation/reconstruction of public facilities	Under Way
Project Number:	Project Title:
3081	Allocation to Parishes
Projected Start Date:	Projected End Date:
02/14/2011	03/28/2016
Benefit Type: Area Benefit (Census)	Completed Activity Actual End Date:
National Objective:	Responsible Organization:
Low/Mod	Acadia Parish Police Jury

Overall Total Projected Budget from All Sources	Oct 1 thru Dec 31, 2015 N/A	To Date \$86,704.00
Total Budget	\$0.00	\$86,704.00
Total Obligated	\$0.00	\$86,704.00
Total Funds Drawdown	\$2,763.48 \$2,763.48	\$86,704.00 \$86,704.00
Program Funds Drawdown Program Income Drawdown	\$2,763.48	\$00,704.00 \$0.00
Program Income Received	\$0.00	\$0.00
Total Funds Expended	\$2,763.48	\$86,704.00
Acadia Parish Police Jury	\$2,763.48	\$86,704.00
Match Contributed	\$0.00	\$0.00

Activity Description:

The proposed project shall serve to install a permanent generator at Town Hall.

Location Description:

Church Point, La. - Acadia

Activity Progress Narrative:

Grant Consulting Services for all work completed for the period of February 23, 2015 through September 27, 2015.

	This Report Period	Cumulative Actual Total / Expected
	Total	Total
# of Public Facilities	0	1/1



	Beneficiaries	Beneficiaries - Area Benefit Census Method		
	Low	Mod	Total	Low/Mod
# of Persons	1810	791	4469	58.20
LMI%:				58.2

Activity Locations

No Activity Locations found.

Other Funding Sources Budgeted - Detail

No Other Match Funding Sources Found

Other Funding Sources

No Other Funding Sources Found Total Other Funding Sources



Grantee Activity Number: Activity Title:

01PARA3204 - Mermentau Hall - Acadia Acadia - Mermentau Hall - 01PARA3204

Activitiy Category:	Activity Status:
Rehabilitation/reconstruction of public facilities	Under Way
Project Number:	Project Title:
3081	Allocation to Parishes
Projected Start Date:	Projected End Date:
03/08/2011	03/28/2016
Benefit Type: Area Benefit (Census)	Completed Activity Actual End Date:
National Objective:	Responsible Organization:
Low/Mod	Acadia Parish Police Jury

Overall	Oct 1 thru Dec 31, 2015	To Date
Total Projected Budget from All Sources	N/A	\$78,492.00
Total Budget	\$0.00	\$78,492.00
Total Obligated	\$0.00	\$78,492.00
Total Funds Drawdown	\$3,085.04	\$78,492.00
Program Funds Drawdown	\$3,085.04	\$78,492.00
Program Income Drawdown	\$0.00	\$0.00
Program Income Received	\$0.00	\$0.00
Total Funds Expended	\$3,085.04	\$78,492.00
Acadia Parish Police Jury	\$3,085.04	\$78,492.00
Match Contributed	\$0.00	\$0.00

Activity Description:

The proposed project shall serve to install a permanent generator at Town Hall.

Location Description:

Mermentau, La. - Acadia

Activity Progress Narrative:

Grant Consulting Services for all work completed during the Period of February 23, 2015 through August 2, 2015.

	This Report Period Cumulative Actual Tot	
	Total	Total
# of Public Facilities	0	1/1



	Beneficiaries - Area Benefit Census Method	
	Low Mod Total	Low/Mod
# of Persons	263 99 709	51.06
LMI%:		51.06

Activity Locations

No Activity Locations found.

Other Funding Sources Budgeted - Detail

No Other Match Funding Sources Found

Other Funding Sources

No Other Funding Sources Found Total Other Funding Sources



01PARA3206-Church Pt Comm Ctr-Acadia Acadia-Church Pt Comm Ctr-01PARA3206

Activitiy Category:	Activity Status:	
Rehabilitation/reconstruction of public facilities	Under Way	
Project Number:	Project Title:	
3081	Allocation to Parishes	
Projected Start Date:	Projected End Date:	
07/01/2013	03/31/2016	
Benefit Type: Area Benefit (Census)	Completed Activity Actual End Date:	
National Objective:	Responsible Organization:	
Low/Mod	Acadia Parish Police Jury	

Overall	Oct 1 thru Dec 31, 2015	To Date
Total Projected Budget from All Sources	N/A	\$125,344.00
Total Budget	\$0.00	\$125,344.00
Total Obligated	\$0.00	\$127,321.00
Total Funds Drawdown	\$1,091.00	\$125,344.00
Program Funds Drawdown	\$1,091.00	\$125,344.00
Program Income Drawdown	\$0.00	\$0.00
Program Income Received	\$0.00	\$0.00
Total Funds Expended	\$1,091.00	\$125,344.00
Acadia Parish Police Jury	\$1,091.00	\$125,344.00
Match Contributed	\$0.00	\$0.00

Activity Description:

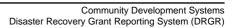
The proposed project consists of the installation of a permanent diesel or natural gas powered generator which will be placed on a concrete slab and will be equipped with a 200 gallon fuel tank. The generator will also be equipped with an automatic transfer switch that will monitor power at the Community Center and will start the generator automatically should power be lost. Demolition or structural modifications will be required to facilitate the connection of the automatic transfer switch to the Church Point Community Center's existing control panel. The proposed improvements shall serve to prevent such an occurrence during future hurricanes. Topographic surveys will be required to accurately locate the existing structures, equipment, utilities, and site elevations to properly design the proposed project.

Location Description:

104 E. Darbonne Street, Church Point, LA 70525

Activity Progress Narrative:

Grant Consulting Services for all work completed from May 4, 2015 through September 15, 2015.





Accomplishments Performance Measures

	This Report Period	Cumulative Actual Total / Expected
	Total	Total
# of Public Facilities	0	0/1

Beneficiaries Performance Measures

	Beneficiaries	- Area Benefit Cer	nsus Method	ł
	Low	Mod	Total	Low/Mod
# of Persons	1810	791	4469	58.20

Activity	Locations

LMI%:

No Activity Locations found.

Other Funding Sources Budgeted - Detail

No Other Match Funding Sources Found

Other Funding Sources

No Other Funding Sources Found Total Other Funding Sources Amount

58.2



Grantee Activity Number:

Activity Title:

02PARA2502-Oakdale Comm and Emerg Power-Allen Allen-Oakdale Comm and Emerg Power-02PARA2502

Activitiy Category:	Activity Status:
Rehabilitation/reconstruction of public facilities	Under Way
Project Number:	Project Title:
3081	Allocation to Parishes
Projected Start Date:	Projected End Date:
12/02/2013	07/01/2016
Benefit Type: Area Benefit (Census)	Completed Activity Actual End Date:
National Objective:	Responsible Organization:
Urgent Need	Allen Parish Police Jury

Overall	Oct 1 thru Dec 31, 2015	To Date
Total Projected Budget from All Sources	N/A	\$254,497.00
Total Budget	\$0.00	\$254,497.00
Total Obligated	\$0.00	\$254,497.00
Total Funds Drawdown	\$1,346.50	\$254,497.00
Program Funds Drawdown	\$1,346.50	\$254,497.00
Program Income Drawdown	\$0.00	\$0.00
Program Income Received	\$0.00	\$0.00
Total Funds Expended	\$1,346.50	\$254,497.00
Allen Parish Police Jury	\$1,346.50	\$254,497.00
Match Contributed	\$0.00	\$0.00

Activity Description:

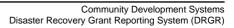
The Allen Parish Police Jury intends to install two generators in Oakdale, LA. The generators will be used to counteract the effects of widespread power outages caused during severe storm events. Both generators will be pad mounted standby generators, equipped with automatic transfer switches.

Location Description:

Oakdale, LA 71463

Activity Progress Narrative:

Grant consulting services for the period of June 29, 2015 through September 14, 2015 consisting of financials (preparing/processing request for payments, updating invoice tracker, management control cards, reconciling bank statements), as well as, closing out project files.





Accomplishments Performance Measures

No Accomplishments Performance Measures

Beneficiaries Performance Measures

Beneficiaries - Area Benefit Census Method		d d	
Low	Mod	Total	Low/Mod
1813	1044	5649	50.58
			50.58
	Low	Low Mod	Low Mod Total

Activity Locations

No Activity Locations found.

Other Funding Sources Budgeted - Detail

No Other Match Funding Sources Found

Other Funding Sources

No Other Funding Sources Found Total Other Funding Sources



Grantee Activity Number: Activity Title:

03PARA2301-Parish Sewer-Ascension Ascension-Parish Sewer-03PARA2301

Activitiy Category:	Activity Status:
Rehabilitation/reconstruction of public facilities	Under Way
Project Number:	Project Title:
3081	Allocation to Parishes
Projected Start Date:	Projected End Date:
12/31/2011	10/02/2016
Benefit Type: Area Benefit (Census)	Completed Activity Actual End Date:
National Objective:	Responsible Organization:
Low/Mod	Ascension Parish Government

Overall	Oct 1 thru Dec 31, 2015	To Date
Total Projected Budget from All Sources	N/A	\$5,494,500.00
Total Budget	(\$10,000.00)	\$5,494,500.00
Total Obligated	(\$10,000.00)	\$5,494,500.00
Total Funds Drawdown	\$0.00	\$424,981.26
Program Funds Drawdown	\$0.00	\$424,981.26
Program Income Drawdown	\$0.00	\$0.00
Program Income Received	\$0.00	\$0.00
Total Funds Expended	\$0.00	\$424,981.26
Ascension Parish Government	\$0.00	\$424,981.26
Match Contributed	\$0.00	\$0.00

Activity Description:

The purpose of the project is to connect of all of the outlying communities into one comprehensive regional sewer treatment facility.

Location Description:

Hillaryville, Darrow, Astroland, St Elmo - Ascension

Activity Progress Narrative:

Activity in the QPR as a result of obligation/deobligation of funds. No expenditures in the quarter.

	This Report Period	Cumulative Actual Total / Expected
	Total	Total
# of Public Facilities	0	0/1



	Beneficiarie	Beneficiaries - Area Benefit Census Method		
	Low	Mod	Total	Low/Mod
# of Persons	450	239	1523	45.24
LMI%:				45.24

Activity Locations

No Activity Locations found.

Other Funding Sources Budgeted - Detail

No Other Match Funding Sources Found

Other Funding Sources

No Other Funding Sources Found Total Other Funding Sources



Grantee Activity Number:

03PARA3201-Lamar Dixon Hardening-Ascension

Activity Title:

Ascension-Lamar Dixon Hardening-03PARA3201

Activitiy Category:	Activity Status:
Rehabilitation/reconstruction of public facilities	Under Way
Project Number:	Project Title:
3081	Allocation to Parishes
Projected Start Date:	Projected End Date:
07/01/2013	02/25/2017
Benefit Type: Area Benefit (Census)	Completed Activity Actual End Date:
National Objective:	Responsible Organization:
Urgent Need	Ascension Parish Government

Overall	Oct 1 thru Dec 31, 2015	To Date
Total Projected Budget from All Sources	N/A	\$4,507,976.50
Total Budget	\$9,999.95	\$4,507,976.50
Total Obligated	\$9,999.95	\$4,507,976.50
Total Funds Drawdown	\$1,180,366.27	\$1,986,437.58
Program Funds Drawdown	\$1,180,366.27	\$1,986,437.58
Program Income Drawdown	\$0.00	\$0.00
Program Income Received	\$0.00	\$0.00
Total Funds Expended	\$1,180,366.27	\$1,986,437.58
Ascension Parish Government	\$1,180,366.27	\$1,986,437.58
Match Contributed	\$0.00	\$0.00

Activity Description:

The Lamar Dixon Expo Center is a 247.5 Acre property with existing multi-use facilities located just off interstate 10 near Gonzales, LA. The purpose of the Expo Center is to provide the community with a multi-use events facility. This project focuses on the 4-H Building specifically – enclosing the facility, installing insulation, energy efficient light fixture, light sensors, upgrading the restrooms and the addition of HVAC systems in order to expand and diversify the number, type and frequency of events as a publicly owned facility.

Location Description:

9039 South Saint Landry Avenue, Gonzales , LA 70737-8044

Activity Progress Narrative:

The project is currently 55 percent complete. This is for construction contract payments to J. Reed Constructors, Inc., for Construction Administration payments to Grace Hebert Architecture and Lab Testing payments to Gulf South Engineering & Testing.



Accomplishments Performance Measures

	This Report Period	Cumulative Actual Total / Expected
	Total	Total
# of Public Facilities	0	0/1

Beneficiaries Performance Measures

Bene		eneficiaries - Area Benefit Census Method			
	Low	Mod	Total	Low/Mod	
# of Persons	10390	9856	59429	34.07	
LMI%:				34.07	

Activity Locations

No Activity Locations found.

Other Funding Sources Budgeted - Detail

No Other Match Funding Sources Found

Other Funding Sources

No Other Funding Sources Found Total Other Funding Sources



Grantee Activity Number: Activity Title:

03PARA3205-Sorrento Comm Ctr-Ascension Ascension-Sorrento Comm Ctr-03PARA3205

Activitiy Category:	Activity Status:
Rehabilitation/reconstruction of public facilities	Under Way
Project Number:	Project Title:
3081	Allocation to Parishes
Projected Start Date:	Projected End Date:
08/01/2011	06/30/2016
Benefit Type: Area Benefit (Census)	Completed Activity Actual End Date:
National Objective:	Responsible Organization:
Low/Mod	Ascension Parish Government

Overall	Oct 1 thru Dec 31, 2015	To Date
Total Projected Budget from All Sources	N/A	\$654,792.08
Total Budget	\$0.00	\$654,792.08
Total Obligated	\$0.00	\$654,792.08
Total Funds Drawdown	\$86,208.75	\$650,409.61
Program Funds Drawdown	\$86,208.75	\$650,409.61
Program Income Drawdown	\$0.00	\$0.00
Program Income Received	\$0.00	\$0.00
Total Funds Expended	\$86,208.75	\$650,409.61
Ascension Parish Government	\$86,208.75	\$650,409.61
Match Contributed	\$0.00	\$0.00

Activity Description:

The purpose of the project is to build, maintain and operate a new and appropriate facility in the town of Sorrento that the town can use.

Location Description:

Sorrento, La. - Ascension

Activity Progress Narrative:

This project is currently 88 percent complete. This is for Construction payments to Blount General Contractors, LLC, payments to WHLC for advertising, and for Lab Testing payments to Gulf South Engineering.

Accomplishments Performance Measures

	This Report Period	Cumulative Actual Total / Expected
	Total	Total
# of Public Facilities	0	0/1

43



	Beneficiari	Beneficiaries - Area Benefit Census Method		
	Low	Mod	Total	Low/Mod
# of Persons	240	77	539	58.81
LMI%:				58.81

Activity Locations

No Activity Locations found.

Other Funding Sources Budgeted - Detail

No Other Match Funding Sources Found

Other Funding Sources

No Other Funding Sources Found Total Other Funding Sources



03PARA9201 - WB Drain Study - Ascension Ascension WB Drain Study - 03PARA9201

Activitiy Category:	Activity Status:
Planning	Completed
Project Number:	Project Title:
3081	Allocation to Parishes
Projected Start Date:	Projected End Date:
06/01/2010	05/09/2013
Benefit Type: Area Benefit (Census)	Completed Activity Actual End Date:
National Objective:	Responsible Organization:
N/A	Ascension Parish Government

Overall	Oct 1 thru Dec 31, 2015	To Date
Total Projected Budget from All Sources	N/A	\$277,489.05
Total Budget	\$0.00	\$277,489.05
Total Obligated	\$0.00	\$277,489.05
Total Funds Drawdown	\$0.00	\$277,489.03
Program Funds Drawdown	\$0.00	\$277,489.03
Program Income Drawdown	\$0.00	\$0.00
Program Income Received	\$0.00	\$0.00
Total Funds Expended	\$0.00	\$277,489.03
Ascension Parish Government	\$0.00	\$277,489.03
Match Contributed	\$0.00	\$5,987.94

Activity Description:

To perform a comprehensive study on the West Bank of the parish to make improvments to improve the quality of drainage and flood control.

Location Description:

Ascension Parish, LA

Activity Progress Narrative:

In QPR to report performance measures only. No expenditures during the quarter.

	This Report Period	Cumulative Actual Total / Expected
	Total	Total
Activity funds eligible for DREF	2	277489/27748



	Beneficiari	Beneficiaries - Area Benefit Census Method		
	Low	Mod	Total	Low/Mod
# of Persons	16536	12319	75982	37.98
LMI%:				37.98

Activity Locations

No Activity Locations found.

Other Funding Sources Budgeted - Detail

No Other Match Funding Sources Found

Other Funding Sources

No Other Funding Sources Found Total Other Funding Sources



04PAAD1001 - Assumption Admin Alloc to Assumption (PAAD)

Activitiy Category:	Activity Status:
Administration	Under Way
Project Number:	Project Title:
3081	Allocation to Parishes
Projected Start Date:	Projected End Date:
03/19/2009	03/19/2019
Benefit Type: N/A	Completed Activity Actual End Date:
National Objective:	Responsible Organization:
N/A	Assumption Parish

Overall	Oct 1 thru Dec 31, 2015	To Date
Total Projected Budget from All Sources	N/A	\$134,397.00
Total Budget	\$0.00	\$134,397.00
Total Obligated	\$0.00	\$134,397.00
Total Funds Drawdown	\$8,239.76	\$77,389.21
Program Funds Drawdown	\$8,239.76	\$77,389.21
Program Income Drawdown	\$0.00	\$0.00
Program Income Received	\$0.00	\$0.00
Total Funds Expended	\$8,239.76	\$77,389.21
Assumption Parish	\$8,239.76	\$77,389.21
Match Contributed	\$0.00	\$0.00

Activity Description:

Administrative activities to adminster parish grant allocation

Location Description:

Assumption Parish LA

Activity Progress Narrative:

This is for Audit of Disaster Recovery Funds completed by Postlethwaite and Netterville.

Accomplishments Performance Measures





No Beneficiaries Performance Measures found.

Activity Locations

No Activity Locations found.

Other Funding Sources Budgeted - Detail

No Other Match Funding Sources Found

Other Funding Sources No Other Funding Sources Found Total Other Funding Sources



Grantee Activity Number:

Activity Title:

04PARA2304-Water Line Improvements-Assumption Assumption-Water Line Improvements-04PARA2304

Activitiy Category:	Activity Status:
Rehabilitation/reconstruction of public facilities	Under Way
Project Number:	Project Title:
3081	Allocation to Parishes
Projected Start Date:	Projected End Date:
12/31/2013	03/10/2016
Benefit Type: Area Benefit (Survey)	Completed Activity Actual End Date:
National Objective:	Responsible Organization:
Low/Mod	Assumption Parish

Overall	Oct 1 thru Dec 31, 2015	To Date
Total Projected Budget from All Sources	N/A	\$1,012,000.00
Total Budget	\$0.00	\$1,012,000.00
Total Obligated	\$0.00	\$1,012,000.00
Total Funds Drawdown	\$105,882.49	\$634,109.80
Program Funds Drawdown	\$105,882.49	\$634,109.80
Program Income Drawdown	\$0.00	\$0.00
Program Income Received	\$0.00	\$0.00
Total Funds Expended	\$105,882.49	\$634,109.80
Assumption Parish	\$105,882.49	\$634,109.80
Match Contributed	\$0.00	\$0.00

Activity Description:

Three target areas have been identified for waterline improvements: Belle River, Belle Rose and Paincourtville. Improvements to the water system will enhance public safety by connecting to fire hydrants, which currently cannot connect to the existing undersized water lines. Broken lines will also be repaired in the target areas resulting in inceased efficiency of delivery, maintenaince of the correct water pressure, and reduced water line leakages. These action will reduce the cost of property insurance for the residents in the trageted areas.

Location Description:

4813 Highway 1Napoleonville, LA 70390

Activity Progress Narrative:

This is for Construction Services from LA Contractors. Project has been given Substantial Completion a few weeks ago and is now under the lien period. As of 11/20/15, the lien period has been met.



Accomplishments Performance Measures

No Accomplishments Performance Measures

Beneficiaries Performance Measures

	Beneficiaries - Area Benefit Survey Method			
	Low	Mod	Total	Low/Mod
# of Persons	136	95	820	28.17
Activity Locations				
No Activity Locations found.				
Other Funding Sources Budgeted - Detail				
No Other Match Funding Sources Found				
Other Funding Sources				Amount
No Other Funding Sources Found				
Total Other Funding Sources				



Activitiy Category:
Construction/reconstruction of water/sewer lines or systems
Project Number:
3081

Projected Start Date: 04/01/2011

Benefit Type: Area Benefit (Census)

National Objective:

Low/Mod

Activity Status: Under Way Project Title: Allocation to Parishes Projected End Date: 04/01/2016 Completed Activity Actual End Date:

Responsible Organization: Assumption Parish

Overall	Oct 1 thru Dec 31, 2015	To Date
Total Projected Budget from All Sources	N/A	\$1,200,000.00
Total Budget	\$0.00	\$1,200,000.00
Total Obligated	\$0.00	\$1,200,000.00
Total Funds Drawdown	\$3,380.00	\$120,281.00
Program Funds Drawdown	\$3,380.00	\$120,281.00
Program Income Drawdown	\$0.00	\$0.00
Program Income Received	\$0.00	\$0.00
Total Funds Expended	\$3,380.00	\$120,281.00
Assumption Parish	\$3,380.00	\$120,281.00
Match Contributed	\$0.00	\$0.00

Activity Description:

During Hurricane Gustav, Assumption Parish's community sewage systems were inoperable as a result of the downed power lines, and subsequent loss of electric service. As a result many community systems experienced an overflow of backed up sewage.

Additionally, the residents of the Peterville and Tyler Lane neighborhood are currently experiencing public health issues related to the improper treatment of wastewater. The Peterville area is in violation of State Public Health Codes as a result of raw sewage emptying into open ditches.

The inadequate disbursement and flow of individual septic systems has resulted in raw sewage flowing into residences and infiltrating local drainage outlets, exasperating an on-going public nuisance. The proposed project includes the emptying of all existing private septic tanks, backfilling and complete abandonment of individual septic systems as homes are tied into a community package plant. Improvements will include an installation of 3,800 linear feet of 8 inch gravity sewer lines, 12 precast manholes, one lift station with pump, and one 30,000 GPD package extended aeration treatment plant. Houses will be connected to the proposed sewer main by 2,000 linear feet of 4 inch service laterals as required.

Location Description:

Peterville, Assumption Parish, LA

Activity Progress Narrative:



Engineering Services and Inspection Service from CJ Savoie. This project has now begun.

Accomplishments Performance Measures

	This Report Period	Cumulative Actual Total / Expected
	Total	Total
# of Public Facilities	0	0/1
# of Linear feet of Public	0	0/3800

Beneficiaries Performance Measures

	Beneficiaries - Area Benefit Census Method
	Low Mod Total Low/Mod
# of Persons	62 10 144 50.00
LMI%:	50

Activity Locations

No Activity Locations found.

Other Funding Sources Budgeted - Detail

No Other Match Funding Sources Found

Other Funding Sources

No Other Funding Sources Found Total Other Funding Sources



04PARA2306-Bertrand Sewer-Assumption Assumption-Bertrand Sewer-04PARA2306

Activitiy Category:	Activity Status:
Rehabilitation/reconstruction of public facilities	Under Way
Project Number:	Project Title:
3081	Allocation to Parishes
Projected Start Date:	Projected End Date:
07/01/2012	07/16/2019
Benefit Type: Area Benefit (Census)	Completed Activity Actual End Date:
National Objective:	Responsible Organization:
Urgent Need	Assumption Parish

Overall	Oct 1 thru Dec 31, 2015	To Date
Total Projected Budget from All Sources	N/A	\$1,655,685.07
Total Budget	\$0.00	\$1,655,685.07
Total Obligated	\$0.00	\$1,655,685.07
Total Funds Drawdown	\$12,000.00	\$241,861.00
Program Funds Drawdown	\$12,000.00	\$241,861.00
Program Income Drawdown	\$0.00	\$0.00
Program Income Received	\$0.00	\$0.00
Total Funds Expended	\$12,000.00	\$241,861.00
Assumption Parish	\$12,000.00	\$241,861.00
Match Contributed	\$0.00	\$0.00

Activity Description:

The purpose of this project is to make improvements to the sewer systems on Bertrand, Jacob, and Charles.

Location Description:

Plattenville, La.

Activity Progress Narrative:

Engineering Services from CJ Savoie. This project is nearing its end and is expected to be operational at the beginning of the upcoming year.

	This Report Period	Cumulative Actual Total / Expected
	Total	Total
# of Public Facilities	0	0/1



	Beneficiaries - Area Benefit Ce	Beneficiaries - Area Benefit Census Method		
	Low Mod	Total	Low/Mod	
# of Persons	387 170	1232	45.21	
LMI%:			45.21	

Activity Locations

No Activity Locations found.

Other Funding Sources Budgeted - Detail

No Other Match Funding Sources Found

Other Funding Sources

No Other Funding Sources Found Total Other Funding Sources



Grantee Activity Number:

04PARA2308-BelleRiver/Hwy1016 waterline-Assumption Assumption-BelleRiver/Hwy1016 waterline-04PARA2308

Activitiy Category:

Activity Title:

Construction/reconstruction of water/sewer lines or systems

Project Number: 3081 Projected Start Date: 12/31/2013

Benefit Type: Area Benefit (Census)

National Objective: Urgent Need Activity Status: Under Way Project Title: Allocation to Parishes Projected End Date: 12/31/2016 Completed Activity Actual End Date:

Responsible Organization: Assumption Parish

Overall	Oct 1 thru Dec 31, 2015	To Date
Total Projected Budget from All Sources	N/A	\$927,000.00
Total Budget	\$0.00	\$927,000.00
Total Obligated	\$0.00	\$927,000.00
Total Funds Drawdown	\$221,619.91	\$285,737.16
Program Funds Drawdown	\$221,619.91	\$285,737.16
Program Income Drawdown	\$0.00	\$0.00
Program Income Received	\$0.00	\$0.00
Total Funds Expended	\$221,619.91	\$285,737.16
Assumption Parish	\$221,619.91	\$285,737.16
Match Contributed	\$0.00	\$0.00

Activity Description:

The construction will include the installation of 11,000 linear feet of new 12 inch water lines, 2 valves, and 14 hydrants, and connections to existing water lines.

Location Description:

Highway 1016-B, Pierre Part, LA 70339

Activity Progress Narrative:

Construction Services from Grady Crawford Construction, Engineering Services from CJ Savioe and Contract filing fees from the Clerk of Court. Project is moving along quickly and will probably be complete in the next few months.

	This Report Period	Cumulative Actual Total / Expected
	Total	Total
# of Linear feet of Public	0	0/14000



	Beneficiaries - Area Benefit Census Method			
	Low	Mod	Total	Low/Mod
# of Persons	214	180	983	40.08
LMI%:				40.08

Activity Locations

No Activity Locations found.

Other Funding Sources Budgeted - Detail

No Other Match Funding Sources Found

Other Funding Sources

No Other Funding Sources Found Total Other Funding Sources



Grantee Activity Number:

04PARA3204-Critical Infrastructure Gen-Assumption Assumption-Critical Infrastructure Gen-04PARA3204

Activitiy Category:

Activity Title:

Rehabilitation/reconstruction of public facilities

Project Number: 3081

Projected Start Date:

11/30/2013

Benefit Type: Area Benefit (Census)

National Objective: Urgent Need Activity Status: Under Way Project Title: Allocation to Parishes Projected End Date: 03/31/2016 Completed Activity Actual End Date:

Responsible Organization: Assumption Parish

Overall	Oct 1 thru Dec 31, 2015	To Date
Total Projected Budget from All Sources	N/A	\$533,600.00
Total Budget	\$0.00	\$533,600.00
Total Obligated	\$0.00	\$533,600.00
Total Funds Drawdown	\$10,039.50	\$487,869.00
Program Funds Drawdown	\$10,039.50	\$487,869.00
Program Income Drawdown	\$0.00	\$0.00
Program Income Received	\$0.00	\$0.00
Total Funds Expended	\$10,039.50	\$487,869.00
Assumption Parish	\$10,039.50	\$487,869.00
Match Contributed	\$0.00	\$0.00

Activity Description:

Generators will be installed at the Parish School Board headquarters, and at 5 Fire Districts, to support emergency recovery and resiliency efforts.

The Critical Infrastructure generator project will not only improve the existing recovery efforts, but it will put the Parish in a much better position in advance of future major storms. The project will enhance and support the Parish's recovery, resiliency and revitalization goals by upgrading its public facilities, improving the health of the neighborhoods and the quality of life for its residents, and advancing economic development. These generators will support and enhance the critical needs of the Fire Departments and Assumption Parish School Board by expediting their emergency services operations and school board operations to resume operations immediately after major disaster events. As a result, the parish's economy can rebound quickly, without an interruption of productivity. Another added benefit is that parish resources will be used to address immediate impacts to specific areas without having to address the public safety and school board operations. The target area will become cleaner and healthier to current and future residents ensuring neighborhood stability.

Location Description:

4801 Hwy 308 (various locations) Napoleonville, LA 70390



Activity Progress Narrative:

Construction Services from Sealevel Construction. Project is in its lean period and being finalized.

Accomplishments Performance Measures

	This Report Period	Cumulative Actual Total / Expected
	Total	Total
# of Public Facilities	0	0/6

Beneficiaries Performance Measures

Beneficiaries - A			Area Benefit Census Method		
	Low	Mod	Total	Low/Mod	
# of Persons	3665	1993	13445	42.08	
LMI%:				42.08	

Activity Locations

No Activity Locations found.

Other Funding Sources Budgeted - Detail

No Other Match Funding Sources Found

Other Funding Sources

No Other Funding Sources Found Total Other Funding Sources



Grantee Activity Number:

05PARA3410 - Marksville Legion Dr - Avoyelles

Activity Title:

Avoyellse - Marksville Legion Dr - 05PARA3410

Activitiy Category:	Activity Status:
Rehabilitation/reconstruction of public facilities	Under Way
Project Number:	Project Title:
3081	Allocation to Parishes
Projected Start Date:	Projected End Date:
09/15/2011	04/18/2016
Benefit Type: Area Benefit (Census)	Completed Activity Actual End Date:
National Objective:	Responsible Organization:
Low/Mod	Avoyelles Parish Police Jury

Overall Total Projected Budget from All Sources	Oct 1 thru Dec 31, 2015 N/A	To Date \$254,625.00
Total Budget	(\$125,375.00)	\$254,625.00
Total Obligated	(\$125,375.00)	\$254,625.00
Total Funds Drawdown	\$2,393.00	\$95,268.00
Program Funds Drawdown	\$2,393.00	\$95,268.00
Program Income Drawdown	\$0.00	\$0.00
Program Income Received	\$0.00	\$0.00
Total Funds Expended	\$2,393.00	\$95,268.00
Avoyelles Parish Police Jury	\$2,393.00	\$95,268.00
Match Contributed	\$0.00	\$0.00

Activity Description:

The purpose of this project is to alleviate flooding along Legion Drive in the City of Marksville. This project will consist of eliminating flow restrictions and reshaping drainage features as well as installing additional drainage features along Legion Drive.

Location Description:

Marksville, La. - Avoyelles

Activity Progress Narrative:

Grant Consulting Services for all work completed from December 29, 2014 through November 2, 2015.

	This Report Period	Cumulative Actual Total / Expected
	Total	Total
# of Public Facilities	0	0/1



	Beneficiarie	Beneficiaries - Area Benefit Census Method		ł
	Low	Mod	Total	Low/Mod
# of Persons	2149	742	5216	55.43
LMI%:				55.43

Activity Locations

No Activity Locations found.

Other Funding Sources Budgeted - Detail

No Other Match Funding Sources Found

Other Funding Sources

No Other Funding Sources Found Total Other Funding Sources



05PARA3429-Luke Martin-Avoyelles Avoyelles-Luke Martin-05PARA3429

Activitiy Category:	Activity Status:
Rehabilitation/reconstruction of public facilities	Under Way
Project Number:	Project Title:
3081	Allocation to Parishes
Projected Start Date:	Projected End Date:
07/01/2012	06/30/2016
Benefit Type: Area Benefit (Census)	Completed Activity Actual End Date:
National Objective:	Responsible Organization:
Low/Mod	Avoyelles Parish Police Jury

Overall	Oct 1 thru Dec 31, 2015	To Date
Total Projected Budget from All Sources	N/A	\$600,319.00
Total Budget	(\$164,577.00)	\$600,319.00
Total Obligated	(\$164,577.00)	\$600,319.00
Total Funds Drawdown	\$42,251.47	\$561,795.28
Program Funds Drawdown	\$42,251.47	\$561,795.28
Program Income Drawdown	\$0.00	\$0.00
Program Income Received	\$0.00	\$0.00
Total Funds Expended	\$42,251.47	\$561,795.28
Avoyelles Parish Police Jury	\$42,251.47	\$561,795.28
Match Contributed	\$0.00	\$0.00

Activity Description:


This project consists of drainage improvements to Turner Canal, beginning at its intersection with La. Hwy. 115, thence extending a distance of approximately 2.8 miles in a southerly direction. The project also includes drainage improvements to an un-named tributary of Turner Canal, beginning at its intersection with Turner Canal, thence extending a distance of approximately 2,600' in an easterly direction to the corporate limits of the City of Bunkie. This project will increase the hydraulic capacity of the Canal. The probability of flooding in the area will be significantly reduced.

Location Description:

Bunkie, La. - Avoyelles Parish

Activity Progress Narrative:

This is for ROW Consulting services for all work provided through July 15, 2015, Grant Consulting Services for all work completed from August 03, 2015 through September 28, 2015, Professional Engineering Services consisting of Real Property Acquisition Negotiation (100 percent Complete), and Contractor's Final Request for Payment for all work completed through October 30, 2015.





Accomplishments Performance Measures

	This Report Period	Cumulative Actual Total / Expected
	Total	Total
# of Public Facilities	0	0/1

Beneficiaries Performance Measures

	Beneficiaries - Area Benefit Census Method			
	Low	Mod	Total	Low/Mod
# of Persons	127	116	1222	19.89

Activity	Locations

LMI%:

No Activity Locations found.

Other Funding Sources Budgeted - Detail

No Other Match Funding Sources Found

Other Funding Sources

No Other Funding Sources Found Total Other Funding Sources Amount

58.21





05PARA3430-Drainage Hwy 114-Avoyelles Avoyelles-Drainage Hwy 114-05PARA3430

Activitiy Category:	Activity Status:
Rehabilitation/reconstruction of public facilities	Under Way
Project Number:	Project Title:
3081	Allocation to Parishes
Projected Start Date:	Projected End Date:
10/01/2012	12/31/2016
Benefit Type: Area Benefit (Census)	Completed Activity Actual End Date:
National Objective:	Responsible Organization:
Urgent Need	Avoyelles Parish Police Jury

Overall	Oct 1 thru Dec 31, 2015	To Date
Total Projected Budget from All Sources	N/A	\$1,263,773.00
Total Budget	\$21,718.00	\$1,263,773.00
Total Obligated	\$21,718.00	\$1,263,773.00
Total Funds Drawdown	\$159,522.32	\$649,226.35
Program Funds Drawdown	\$159,522.32	\$649,226.35
Program Income Drawdown	\$0.00	\$0.00
Program Income Received	\$0.00	\$0.00
Total Funds Expended	\$159,522.32	\$649,226.35
Avoyelles Parish Police Jury	\$159,522.32	\$649,226.35
Match Contributed	\$0.00	\$0.00

Activity Description:

The purpose is this project is to alleviate flooding in the Village of Hessmer and the Town of Mansura.

Location Description:

Hessmer & Mansura, Louisiana-Avoyelles Parish

Activity Progress Narrative:

Professional Engineering Services for the period of August 1, 2015 through August 31, 2015 consisting of Basic Design Services (20 percent Complete) and Project Representation Services, Right of Way Consulting services for all work completed through August 28, 2015, Grant Consulting Services for the period of September 28, 2015 through November 1, 2015, and ROW Consulting Services for all work completed through October 30, 2105.

	This Report Period	Cumulative Actual Total / Expected		
	Total	Total		
# of Public Facilities	0	0/1		



	Beneficiaries - Area Benefi	Beneficiaries - Area Benefit Census Method		
	Low Mod	Total	Low/Mod	
# of Persons	5777 3671	22902	41.25	
LMI%:			41.25	

Activity Locations

No Activity Locations found.

Other Funding Sources Budgeted - Detail

No Other Match Funding Sources Found

Other Funding Sources

No Other Funding Sources Found Total Other Funding Sources



Grantee Activity Number: Activity Title:

05PARA3431 - Bayou Choctaw - Avoyelles Avoyelles - Bayou Choctaw - 05PARA3431

Activitiy Category: Rehabilitation/reconstruction of public facilities Project Number: 3081 Projected Start Date: 11/01/2011 Benefit Type: Area Benefit (Census)

National Objective: Urgent Need Activity Status: Under Way Project Title: Allocation to Parishes Projected End Date: 01/12/2017 Completed Activity Actual End Date:

Responsible Organization: Avoyelles Parish Police Jury

Overall	Oct 1 thru Dec 31, 2015	To Date
Total Projected Budget from All Sources	N/A	\$1,660,145.35
Total Budget	\$160,145.35	\$1,660,145.35
Total Obligated	\$160,145.35	\$1,660,145.35
Total Funds Drawdown	\$82,135.46	\$945,109.81
Program Funds Drawdown	\$82,135.46	\$945,109.81
Program Income Drawdown	\$0.00	\$0.00
Program Income Received	\$0.00	\$0.00
Total Funds Expended	\$82,135.46	\$949,152.81
Avoyelles Parish Police Jury	\$82,135.46	\$949,152.81
Match Contributed	\$0.00	\$0.00

Activity Description:

Bayou Choctaw The purpose of this portion of the project is to alleviate flooding in the communities of Fifth Ward, Hickory Hill, and Moncla.

La. Highway 1191 The purpose of this portion of the project is to alleviate flooding in the community of Hickory Hill.

Little River Road

The purpose of this portion of the project is to improve vehicular access on Little River Road to allow ingress and egress from the Little River Road area during rain events such as that which occurred during Hurricane Gustav.

Location Description:

Marksville, La. - Avoyelles

Activity Progress Narrative:

Professional Engineering Services for the period through August 31, 2015 consisting of Basic Design Services (80 percent Complete) and Reproduction of Plans and Specifications, ROW Consulting services for all work completed through July 15, 2015and Grant Consulting Services for all work completed from February 23, 2015 through September 28, 2015.



Accomplishments Performance Measures

	This Report Period	Cumulative Actual Total / Expected
	Total	Total
# of Public Facilities	0	0/1

Beneficiaries Performance Measures

	Beneficiaries - A	Beneficiaries - Area Benefit Census Method		
	Low	Mod	Total	Low/Mod
# of Persons	3561	2313	14026	41.88
LMI%:				41.88

Activity Locations

No Activity Locations found.

Other Funding Sources Budgeted - Detail

No Other Match Funding Sources Found

Other Funding Sources

No Other Funding Sources Found Total Other Funding Sources





06PARA2901-First St. School-Beauregard Beauregard-First St. School-06PARA2901

Activitiy Category:	Activity Status:
Rehabilitation/reconstruction of public facilities	Under Way
Project Number:	Project Title:
3081	Allocation to Parishes
Projected Start Date:	Projected End Date:
06/01/2011	08/29/2016
Benefit Type: Area Benefit (Census)	Completed Activity Actual End Date:
National Objective:	Responsible Organization:
Urgent Need	Beauregard Parish Police Jury

Overall	Oct 1 thru Dec 31, 2015	To Date
Total Projected Budget from All Sources	N/A	\$200,000.00
Total Budget	\$0.00	\$200,000.00
Total Obligated	\$0.00	\$200,000.00
Total Funds Drawdown	\$23,805.80	\$196,618.00
Program Funds Drawdown	\$23,805.80	\$196,618.00
Program Income Drawdown	\$0.00	\$0.00
Program Income Received	\$0.00	\$0.00
Total Funds Expended	\$23,805.80	\$196,618.00
Beauregard Parish Police Jury	\$23,805.80	\$196,618.00
Match Contributed	\$0.00	\$0.00

Activity Description:

Revitalization of the City of Deridder's historic First St. School will consist of work intended to restore the school's two south wings for use for college/adult education classes and other community related services.

Location Description:

Deridder, La. - Beauregard

Activity Progress Narrative:

This is for project delivery and direct costs associated with the project for GNF Management Company, Inc., Vincent Shows Architects, and Sam Istre Construction, Inc.

	This Report Period	Cumulative Actual Total / Expected
	Total	Total
# of Public Facilities	0	0/1



	Beneficiarie	Beneficiaries - Area Benefit Census Method		
	Low	Mod	Total	Low/Mod
# of Persons	2390	1394	9017	41.97
LMI%:				41.97

Activity Locations

No Activity Locations found.

Other Funding Sources Budgeted - Detail

No Other Match Funding Sources Found

Other Funding Sources

No Other Funding Sources Found Total Other Funding Sources



Grantee Activity Number:

Activity Title:

06PARA3201-Ragley Community Center-Beauregard Beauregard-Ragley Community Center-06PARA3201

Activitiy Category:	Activity Status:
Rehabilitation/reconstruction of public facilities	Under Way
Project Number:	Project Title:
3081	Allocation to Parishes
Projected Start Date:	Projected End Date:
06/01/2011	03/24/2017
Benefit Type: Area Benefit (Census)	Completed Activity Actual End Date:
National Objective:	Responsible Organization:
Urgent Need	Beauregard Parish Police Jury

Overall	Oct 1 thru Dec 31, 2015	To Date
Total Projected Budget from All Sources	N/A	\$205,744.00
Total Budget	\$0.00	\$205,744.00
Total Obligated	\$0.00	\$205,744.00
Total Funds Drawdown	\$3,575.00	\$198,816.04
Program Funds Drawdown	\$3,575.00	\$198,816.04
Program Income Drawdown	\$0.00	\$0.00
Program Income Received	\$0.00	\$0.00
Total Funds Expended	\$3,575.00	\$198,816.04
Beauregard Parish Police Jury	\$3,575.00	\$198,816.04
Match Contributed	\$0.00	\$0.00

Activity Description:

Revitalization of the Ragley area of Beauregard Parish is proposed through the construction of a new community center to service the residents in that area as well as hurricane evacuees travelling north on US Hwy 171.

Location Description:

Ragley, La. - Beauregard

Activity Progress Narrative:

This is for project delivery and direct costs associated with the project for GNF Management Company, Inc.

	This Report Period	Cumulative Actual Total / Expected			
	Total	Total			
# of Public Facilities	0	0/1			



	Beneficiaries - Area Bene	Beneficiaries - Area Benefit Census Method			
	Low Mc	d Total	Low/Mod		
# of Persons	1159 129	6543	37.48		
LMI%:			37.48		

Activity Locations

No Activity Locations found.

Other Funding Sources Budgeted - Detail

No Other Match Funding Sources Found

Other Funding Sources

No Other Funding Sources Found Total Other Funding Sources



10PARA1601 - Homeless - Calcasieu Calcasieu - Homeless - 10PARA1601

Activitiy Category:	Activity Status:
Homeownership Assistance to low- and moderate-income	Completed
Project Number:	Project Title:
3081	Allocation to Parishes
Projected Start Date:	Projected End Date:
01/01/2011	09/27/2012
Benefit Type: Direct Benefit (Households)	Completed Activity Actual End Date:
National Objective:	Responsible Organization:
Low/Mod	Calcasieu Parish Police Jury

Overall	Oct 1 thru Dec 31, 2015	To Date
Total Projected Budget from All Sources	N/A	\$313,678.44
Total Budget	(\$0.56)	\$313,678.44
Total Obligated	(\$0.56)	\$313,678.44
Total Funds Drawdown	\$0.00	\$313,678.44
Program Funds Drawdown	\$0.00	\$313,678.44
Program Income Drawdown	\$0.00	\$0.00
Program Income Received	\$0.00	\$0.00
Total Funds Expended	\$0.00	\$313,678.44
Calcasieu Parish Police Jury	\$0.00	\$313,678.44
Match Contributed	\$0.00	\$0.00

Activity Description:

To provide for assistance to residents in order to keep them from moving to a homeless status

Location Description:

Throughout Calcasieu Parish, LA

Activity Progress Narrative:

Activity in the QPR as a result of obligation/deobligation of funds. No expenditures in the quarter.

	This Report Period	Cumulative Actual Total / Expected		
	Total	Total		
# of Housing Units	0	80/100		
# of Multifamily Units	0	80/100		



	This	This Report Period		Cumulative Actual Total / Expected			
	Low	Mod	Total	Low	Mod	Total	Low/Mod
# of Households	0	0	0	10/100	80/0	90/100	100.00

Activity Locations

No Activity Locations found.

Other Funding Sources Budgeted - Detail

No Other Match Funding Sources Found

Other Funding Sources

No Other Funding Sources Found Total Other Funding Sources





10PARA1602 - Cont Care - Calcasieu Calcasieu - Cont Care - 10PARA1602

Activitiy Category: Homeownership Assistance to low- and moderate-income

Project Number: 3081 Projected Start Date: 01/01/2012 Benefit Type: Direct Benefit (Households)

National Objective:

Low/Mod

Activity Status: Under Way Project Title: Allocation to Parishes Projected End Date: 03/31/2016 Completed Activity Actual End Date:

Responsible Organization: Calcasieu Parish Police Jury

Overall	Oct 1 thru Dec 31, 2015	To Date
Total Projected Budget from All Sources	N/A	\$354,514.37
Total Budget	\$61,593.37	\$354,514.37
Total Obligated	\$61,593.37	\$354,514.37
Total Funds Drawdown	\$33,101.32	\$324,978.11
Program Funds Drawdown	\$33,101.32	\$324,978.11
Program Income Drawdown	\$0.00	\$0.00
Program Income Received	\$0.00	\$0.00
Total Funds Expended	\$33,101.32	\$324,978.11
Calcasieu Parish Police Jury	\$33,101.32	\$324,978.11
Match Contributed	\$0.00	\$0.00

Activity Description:

Provide for a Continuum of Care Program for Calcasieu Parish residents.

Location Description:

Across Calcasieu Parish, LA

Activity Progress Narrative:

Funds to assist the Parish in providing homeless prevention and Continuum of Care Capacity building.

	This Report Period	Cumulative Actual Total / Expected
	Total	Total
# of Housing Units	0	0/50
# of Multifamily Units	0	0/50



	This Report Period		Cumulative Actual Total / Expected				
	Low	Mod	Total	Low	Mod	Total	Low/Mod
# of Households	0	0	0	0/0	0/50	0/50	0

Activity Locations

No Activity Locations found.

Other Funding Sources Budgeted - Detail

No Other Match Funding Sources Found

Other Funding Sources

No Other Funding Sources Found Total Other Funding Sources





Grantee Activity Number:

Activity Title:

Activitiy Category:

Construction/reconstruction of streets

Project Number:

3081

Projected Start Date: 12/03/2013

Benefit Type: Area Benefit (Census)

National Objective:

Urgent Need

10PARA2101-Elevate Lightning St. Bridge-Calcasieu Calcasieu-Elevate Lightning St. Bridge-10PARA2101

> Activity Status: Under Way Project Title: Allocation to Parishes Projected End Date: 06/30/2016 Completed Activity Actual End Date:

Responsible Organization: Calcasieu Parish Police Jury

Overall	Oct 1 thru Dec 31, 2015	To Date
Total Projected Budget from All Sources	N/A	\$538,072.00
Total Budget	\$0.00	\$538,072.00
Total Obligated	\$0.00	\$538,072.00
Total Funds Drawdown	\$1,559.58	\$34,499.80
Program Funds Drawdown	\$1,559.58	\$34,499.80
Program Income Drawdown	\$0.00	\$0.00
Program Income Received	\$0.00	\$0.00
Total Funds Expended	\$1,559.58	\$34,499.80
Calcasieu Parish Police Jury	\$1,559.58	\$34,499.80
Match Contributed	\$0.00	\$0.00

Activity Description:

This project involves the reconstruction of the Lightning Street Bridge to adjust the elevation. The existing bridge spans approximately 76 feet and consists of precast concrete deck panels, precast concrete pile caps with timber pile substructure. The timber piles are in poor condition with substantial physical deterioration. Proposed improvements consists of the demolition of the existing bridge in its entirety and replacement with a new bridge structure consisting of drilled concrete shaft piling with precast concrete caps, deck panels and guardrail. The existing concrete revetment under the bridge will be replaced with new cast in place revetment. An existing water main attached to the existing bridge will be replaced with a new water main to be attached to the new bridge structure. The new bridge superstructure (caps, deck and guardrail) will be located above the 100 year base flood elevation as established by FEMA Flood Studies for the City of Sulphur incorporated area. Street approaches for the bridge will be rebuilt/raised to accommodate the new higher bridge.

Location Description:

Lightning Street, Sulphur, LA

Activity Progress Narrative:

This is for project delivery services for this period.

Accomplishments Performance Measures

	This Report Period	Cumulative Actual Total / Expected
	Total	Total
# of Linear feet of Public	0	0/76

Beneficiaries Performance Measures

	Beneficiaries	Beneficiaries - Area Benefit Census Method		
	Low	Mod	Total	Low/Mod
# of Persons	4204	3221	20118	36.91
LMI%:				36.91

Activity Locations

No Activity Locations found.

Other Funding Sources Budgeted - Detail

No Other Match Funding Sources Found

Other Funding Sources

No Other Funding Sources Found Total Other Funding Sources



10PARA2601-Flood Alert System-Calcasieu Calcasieu-Flood Alert System-10PARA2601

Activitiy Category:	Activity Status:
Rehabilitation/reconstruction of public facilities	Under Way
Project Number:	Project Title:
3081	Allocation to Parishes
Projected Start Date:	Projected End Date:
03/01/2012	12/31/2016
Benefit Type: Area Benefit (Census)	Completed Activity Actual End Date:
National Objective:	Responsible Organization:
Urgent Need	Calcasieu Parish Police Jury

Overall	Oct 1 thru Dec 31, 2015	To Date
Total Projected Budget from All Sources	N/A	\$370,000.00
Total Budget	\$0.00	\$370,000.00
Total Obligated	\$0.00	\$370,000.00
Total Funds Drawdown	\$2,650.00	\$275,820.00
Program Funds Drawdown	\$2,650.00	\$275,820.00
Program Income Drawdown	\$0.00	\$0.00
Program Income Received	\$0.00	\$0.00
Total Funds Expended	\$2,650.00	\$275,820.00
Calcasieu Parish Police Jury	\$2,650.00	\$275,820.00
Match Contributed	\$0.00	\$0.00

Activity Description:

The purpose of the project is for the purchase of a flood alert system to be installed throughout the parish.

Location Description:

1015 Pithon Street, Lake Charles, LA 70602

Activity Progress Narrative:

This is for project delivery services for implementation and closeout.

	This Report Period	Cumulative Actual Total / Expected
	Total	Total
# of Public Facilities	0	0/1



	Beneficiari	Beneficiaries - Area Benefit Census Method		
	Low	Mod	Total	Low/Mod
# of Persons	13829	11113	66291	37.63
LMI%:				37.63

Activity Locations

No Activity Locations found.

Other Funding Sources Budgeted - Detail

No Other Match Funding Sources Found

Other Funding Sources

No Other Funding Sources Found Total Other Funding Sources



10PARA3202 - 901 Lakeshore - Calcasieu Calcasieu - 901 Lakeshore - 10PARA3202

Activitiy Category:	Activity Status:
Rehabilitation/reconstruction of public facilities	Under Way
Project Number:	Project Title:
3081	Allocation to Parishes
Projected Start Date:	Projected End Date:
04/15/2011	06/21/2017
Benefit Type: Area Benefit (Census)	Completed Activity Actual End Date:
National Objective:	Responsible Organization:
Urgent Need	Calcasieu Parish Police Jury

Overall	Oct 1 thru Dec 31, 2015	To Date
Total Projected Budget from All Sources	N/A	\$1,555,177.00
Total Budget	\$0.00	\$1,555,177.00
Total Obligated	\$0.00	\$1,555,177.00
Total Funds Drawdown	\$731,475.00	\$782,925.00
Program Funds Drawdown	\$731,475.00	\$782,925.00
Program Income Drawdown	\$0.00	\$0.00
Program Income Received	\$0.00	\$0.00
Total Funds Expended	\$731,475.00	\$782,925.00
Calcasieu Parish Police Jury	\$731,475.00	\$782,925.00
Match Contributed	\$0.00	\$0.00

Activity Description:

The Parish is requesting \$1,375,000 of CDBG Disaster Recovery funds for the hardening of the eleven (11) story Parish owned office building located at 901 Lakeshore Drive.

Location Description:

Lake Charles, La. - Calcasieu

Activity Progress Narrative:

This is for project delivery services for this period.

	This Report Period	Cumulative Actual Total / Expected
	Total	Total
# of Public Facilities	0	0/1





	Beneficiaries - Area Benefit Census Method			
	Low	Mod	Total	Low/Mod
# of Persons	7252	3956	28630	39.15
LMI%:				39.15

Activity Locations

No Activity Locations found.

Other Funding Sources Budgeted - Detail

No Other Match Funding Sources Found

Other Funding Sources

No Other Funding Sources Found Total Other Funding Sources



10PARA3203-Burton Coliseum-Calcasieu Calcasieu-Burton Coliseum-10PARA3203

Activitiy Category:	Activity Status:
Rehabilitation/reconstruction of public facilities	Under Way
Project Number:	Project Title:
3081	Allocation to Parishes
Projected Start Date:	Projected End Date:
06/15/2011	03/28/2016
Benefit Type: Area Benefit (Census)	Completed Activity Actual End Date:
National Objective:	Responsible Organization:
Urgent Need	Calcasieu Parish Police Jury

Overall	Oct 1 thru Dec 31, 2015	To Date
Total Projected Budget from All Sources	N/A	\$3,845,971.00
Total Budget	\$0.00	\$3,845,971.00
Total Obligated	\$0.00	\$3,845,971.00
Total Funds Drawdown	\$275,930.57	\$3,834,586.00
Program Funds Drawdown	\$275,930.57	\$3,834,586.00
Program Income Drawdown	\$0.00	\$0.00
Program Income Received	\$0.00	\$0.00
Total Funds Expended	\$275,930.57	\$3,834,586.00
Calcasieu Parish Police Jury	\$275,930.57	\$3,834,586.00
Match Contributed	\$0.00	\$0.00

Activity Description:

The purpose of this project is for the repair/refurbishment of Burton Coliseum.

Location Description:

Lake Charles, La. - Calcasieu

Activity Progress Narrative:

This is for project delivery services for this period.

	This Report Period	Cumulative Actual Total / Expected
	Total	Total
# of Public Facilities	0	0/1



	Beneficiari	Beneficiaries - Area Benefit Census Method		
	Low	Mod	Total	Low/Mod
# of Persons	44528	29366	179026	41.28
LMI%:				41.28

Activity Locations

No Activity Locations found.

Other Funding Sources Budgeted - Detail

No Other Match Funding Sources Found

Other Funding Sources

No Other Funding Sources Found Total Other Funding Sources



10PARA3212-Generators CoLC-Calcasieu Calcasieu-Generators CoLC-10PARA3212

Activitiy Category:	Activity Status:
Rehabilitation/reconstruction of public facilities	Under Way
Project Number:	Project Title:
3081	Allocation to Parishes
Projected Start Date:	Projected End Date:
10/31/2012	03/28/2016
Benefit Type: Area Benefit (Census)	Completed Activity Actual End Date:
National Objective:	Responsible Organization:
Urgent Need	Calcasieu Parish Police Jury

Overall	Oct 1 thru Dec 31, 2015	To Date
Total Projected Budget from All Sources	N/A	\$1,800,000.00
Total Budget	\$0.00	\$1,800,000.00
Total Obligated	\$0.00	\$1,800,000.00
Total Funds Drawdown	\$4,072.01	\$1,800,000.00
Program Funds Drawdown	\$4,072.01	\$1,800,000.00
Program Income Drawdown	\$0.00	\$0.00
Program Income Received	\$0.00	\$0.00
Total Funds Expended	\$4,072.01	\$1,800,000.00
Calcasieu Parish Police Jury	\$4,072.01	\$1,800,000.00
Match Contributed	\$0.00	\$0.00

Activity Description:

The proposed generators will provide full power to the wastewater treatment plants allowing them to remain fully functional during future power outages.

Location Description:

Lake Charles, La. - Calcasieu

Activity Progress Narrative:

This is for Affinity Engineering Group for Construction Closeout.

	This Report Period	Cumulative Actual Total / Expected
	Total	Total
# of Public Facilities	0	0/2





	Beneficiarie	Beneficiaries - Area Benefit Census Method		
	Low	Mod	Total	Low/Mod
# of Persons	20832	11160	68210	46.90
LMI%:				46.9

Activity Locations

No Activity Locations found.

Other Funding Sources Budgeted - Detail

No Other Match Funding Sources Found

Other Funding Sources

No Other Funding Sources Found Total Other Funding Sources



Activitiy Category:	Activity Status:
Administration	Under Way
Project Number:	Project Title:
3081	Allocation to Parishes
Projected Start Date:	Projected End Date:
01/01/2010	12/31/2016
Benefit Type: N/A	Completed Activity Actual End Date:
National Objective:	Responsible Organization:
N/A	Cameron Parish Police Jury

Overall	Oct 1 thru Dec 31, 2015	To Date
Total Projected Budget from All Sources	N/A	\$265,741.00
Total Budget	\$0.00	\$265,741.00
Total Obligated	\$0.00	\$265,741.00
Total Funds Drawdown	\$8,702.75	\$145,186.81
Program Funds Drawdown	\$8,702.75	\$145,186.81
Program Income Drawdown	\$0.00	\$0.00
Program Income Received	\$0.00	\$0.00
Total Funds Expended	\$8,702.75	\$119,175.85
Cameron Parish Police Jury	\$8,702.75	\$119,175.85
Match Contributed	\$0.00	\$0.00

Activity Description:

These funds will be used to pay reasonable administration costs from the parishes related to the execution of disaster recovery community development activities. Program administration costs will include staff and related costs required for overall program management, coordination, monitoring, reporting and evaluation.

Location Description:

Cameron Parish

Activity Progress Narrative:

Administrative Services provided by contracted consultant Minvielle & Associates, procured and contracted 4/20/09. Services provided 11/1/04 -10/20/15

Accomplishments Performance Measures



No Beneficiaries Performance Measures found.

Activity Locations

No Activity Locations found.

Other Funding Sources Budgeted - Detail

No Other Match Funding Sources Found

Other Funding Sources No Other Funding Sources Found Total Other Funding Sources



12PARA2103-Road and Bridge Improv III-Cameron

Activity Title:

Cameron-Road and Bridge Improv III-12PARA2103

Activitiy Category:	Activity Status:
Construction/reconstruction of streets	Under Way
Project Number:	Project Title:
3081	Allocation to Parishes
Projected Start Date:	Projected End Date:
10/30/2013	06/30/2016
Benefit Type: Area Benefit (Census)	Completed Activity Actual End Date:
National Objective:	Responsible Organization:
Urgent Need	Cameron Parish Police Jury

Overall	Oct 1 thru Dec 31, 2015	To Date
Total Projected Budget from All Sources	N/A	\$10,923,442.43
Total Budget	\$0.00	\$10,923,442.43
Total Obligated	\$0.00	\$10,923,442.43
Total Funds Drawdown	\$5,000.00	\$10,923,442.43
Program Funds Drawdown	\$5,000.00	\$10,923,442.43
Program Income Drawdown	\$0.00	\$0.00
Program Income Received	\$0.00	\$0.00
Total Funds Expended	\$5,000.00	\$10,923,442.43
Cameron Parish Police Jury	\$5,000.00	\$10,923,442.43
Match Contributed	\$0.00	\$0.00

Activity Description:

Location Description:

Various Parish Roads, Cameron Parish, LA

Activity Progress Narrative:

Phase III Road Improvements - Full application dated 3/21/2013; Application approved 3/27/2013; ERR Exemption Certificate dated 3/28/2013; ERR Cleared on 6/21/13; Lonnie G. Harper & Associates procured as engineer; Road Construction is 100 percent complete; Bridge Construction is 100 percent complete. Closeout documents dated 9/9/13.

Accomplishments Performance Measures

This Report Period

Total

Cumulative Actual Total / Expected Total

87



	Beneficiaries - Area Benefit Census Method			
	Low	Mod	Total	Low/Mod
# of Persons	1400	1402	6357	44.08
LMI%:				44.08

88

Activity Locations

No Activity Locations found.

Other Funding Sources Budgeted - Detail

No Other Match Funding Sources Found

Other Funding Sources

No Other Funding Sources Found Total Other Funding Sources



13PARA3401 - Elm Slough - Catahoula Catahoula - Elm Slough- 13PARA3401

Activitiy Category:	Activity Status:
Rehabilitation/reconstruction of public facilities	Under Way
Project Number:	Project Title:
3081	Allocation to Parishes
Projected Start Date:	Projected End Date:
08/01/2011	01/27/2017
Benefit Type: Area Benefit (Census)	Completed Activity Actual End
National Objective:	Responsible Organization:
Urgent Need	Catahoula Parish Police Jury

Overall	Oct 1 thru Dec 31, 2015	To Date
Total Projected Budget from All Sources	N/A	\$943,093.00
Total Budget	\$0.00	\$943,093.00
Total Obligated	\$0.00	\$943,093.00
Total Funds Drawdown	\$415,865.13	\$583,099.76
Program Funds Drawdown	\$415,865.13	\$583,099.76
Program Income Drawdown	\$0.00	\$0.00
Program Income Received	\$0.00	\$0.00
Total Funds Expended	\$415,865.13	\$583,099.76
Catahoula Parish Police Jury	\$415,865.13	\$583,099.76
Match Contributed	\$0.00	\$0.00

Activity Description:

This project consists of improving inadequate drainage structure, clearing of fallen trees, grubbing of roots and stumps, and removing accumulated storm debris.

Location Description:

Harrisonburg, La. - Catahoula

Activity Progress Narrative:

Grant consulting services for the period of September 29, 2014 through August 30, 2015 consisting of financials (preparing/processing request for payments, updating invoice tracker, management control cards), as well as, project amendments, and providing assistance to engineer with bidding, pre-construction conference, and Professional Engineering Services for the period of August 1, 2015 through September 30, 2015 consisting of Basic Engineering Services (70 percent Complete) and Project Inspection (1 percent Complete).

Accomplishments Performance Measures

	This Report Period	Cumulative Actual Total / Expected
	Total	Total
# of Public Facilities	0	0/1

Date:



	Beneficiari	Beneficiaries - Area Benefit Census Method		
	Low	Mod	Total	Low/Mod
# of Persons	848	850	3525	48.17
LMI%:				48.17

Activity Locations

No Activity Locations found.

Other Funding Sources Budgeted - Detail

No Other Match Funding Sources Found

Other Funding Sources

No Other Funding Sources Found Total Other Funding Sources



13PARA3402 - Sicily Island - Catahoula Catahoula - Sicily Island - 13PARA3402

Activitiy Category:	Activity Status:
Rehabilitation/reconstruction of public facilities	Under Way
Project Number:	Project Title:
3081	Allocation to Parishes
Projected Start Date:	Projected End Date:
08/01/2011	01/12/2017
Benefit Type: Area Benefit (Census)	Completed Activity Actual End Date:
National Objective:	Responsible Organization:
Low/Mod	Catahoula Parish Police Jury

Overall	Oct 1 thru Dec 31, 2015	To Date
Total Projected Budget from All Sources	N/A	\$358,996.39
Total Budget	(\$30,943.61)	\$358,996.39
Total Obligated	(\$30,943.61)	\$358,996.39
Total Funds Drawdown	\$0.00	\$82,226.68
Program Funds Drawdown	\$0.00	\$82,226.68
Program Income Drawdown	\$0.00	\$0.00
Program Income Received	\$0.00	\$0.00
Total Funds Expended	\$0.00	\$82,226.68
Catahoula Parish Police Jury	\$0.00	\$82,226.68
Match Contributed	\$0.00	\$0.00

Activity Description:

This project consists of replacing inadequate drainage structures found within Hooter Bayou. The channel shall be reshaped, smoothed, and improved to provide adequate hydraulic capacity along approximately 20,000 LF of the Hooter Bayou segment and 4,000 LF of an unnamed drainage channel beginning in the South part of town near the Sicily Island School.

Location Description:

Sicily Island, La. - Catahoula

Activity Progress Narrative:

Activity in the QPR as a result of obligation/deobligation of funds. No expenditures in the quarter.

	This Report Period	Cumulative Actual Total / Expected
	Total	Total
# of Public Facilities	0	0/1



	Beneficiari	Beneficiaries - Area Benefit Census Method		
	Low	Mod	Total	Low/Mod
# of Persons	200	79	467	59.74
LMI%:				59.74

Activity Locations

No Activity Locations found.

Other Funding Sources Budgeted - Detail

No Other Match Funding Sources Found

Other Funding Sources

No Other Funding Sources Found Total Other Funding Sources



13PARA3407 - Deville Drive - Catahoula Catahoula - Deville Drive - 13PARA3407

Activitiy Category:	Activity Status:
Rehabilitation/reconstruction of public facilities	Under Way
Project Number:	Project Title:
3081	Allocation to Parishes
Projected Start Date:	Projected End Date:
08/01/2011	07/01/2016
Benefit Type: Area Benefit (Census)	Completed Activity Actual End Date:
National Objective:	Responsible Organization:
Low/Mod	Catahoula Parish Police Jury

Overall	Oct 1 thru Dec 31, 2015	To Date
Total Projected Budget from All Sources	N/A	\$84,789.00
Total Budget	\$0.00	\$84,789.00
Total Obligated	\$0.00	\$84,789.00
Total Funds Drawdown	\$1,612.45	\$84,789.00
Program Funds Drawdown	\$1,612.45	\$84,789.00
Program Income Drawdown	\$0.00	\$0.00
Program Income Received	\$0.00	\$0.00
Total Funds Expended	\$1,612.45	\$84,789.00
Catahoula Parish Police Jury	\$1,612.45	\$84,789.00
Match Contributed	\$0.00	\$0.00

Activity Description:

This project consists of channel reshaping, clearing of fallen trees, grubbing of roots and stumps, removing accumulated storm debris, and installing approximately 150 LF of 24" diameter culverts to allow for drainage. The channel shall be reshaped, smoothed, and improved to provide adequate hydraulic capacity along approximately 4,000 LF (4.6 acres) of waterway.

Location Description:

Jonesville, La. - Catahoula

Activity Progress Narrative:

Grant consulting services for the period of September 29, 2014 through February 23, 2015 consisting of financials (preparing/processing request for payments, invoice tracker, mgmt. control cards) as well as, preparing files for monitoring visit, and reviewing payrolls.

	This Report Period	Cumulative Actual Total / Expected
	Total	Total
# of Public Facilities	0	0/1



	Beneficiari	Beneficiaries - Area Benefit Census Method		
	Low	Mod	Total	Low/Mod
# of Persons	955	367	2358	56.06
LMI%:				56.06

Activity Locations

No Activity Locations found.

Other Funding Sources Budgeted - Detail

No Other Match Funding Sources Found

Other Funding Sources

No Other Funding Sources Found Total Other Funding Sources



Grantee Activity Number:

15PARA2301-New Water Treatment Plant-Concordia Concordia-New Water Treatment Plant-15PARA2301

Activity Title:

Activitiy Category:

Rehabilitation/reconstruction of public facilities

Project Number: 3081

Projected Start Date: 01/24/2012

Benefit Type: Area Benefit (Census)

National Objective: Low/Mod Activity Status: Under Way Project Title: Allocation to Parishes Projected End Date: 06/30/2016 Completed Activity Actual End Date:

Responsible Organization: Concordia Parish Police Jury

Overall	Oct 1 thru Dec 31, 2015	To Date
Total Projected Budget from All Sources	N/A	\$282,933.00
Total Budget	\$0.00	\$282,933.00
Total Obligated	\$0.00	\$282,933.00
Total Funds Drawdown	\$152,101.00	\$250,718.60
Program Funds Drawdown	\$152,101.00	\$250,718.60
Program Income Drawdown	\$0.00	\$0.00
Program Income Received	\$0.00	\$0.00
Total Funds Expended	\$152,101.00	\$250,718.60
Concordia Parish Police Jury	\$152,101.00	\$250,718.60
Match Contributed	\$0.00	\$0.00

Activity Description:

The purpose of the project is to construct a new water treatment plant to use the Mississippi Alluvial Aquifier. This will provide the citizens and businesses with clean water and a steady pressure to provide effective fire protection.

Location Description:

400 Kennedy Drive, Ferriday, LA 71334 - Concordia

Activity Progress Narrative:

Construction ongoing, project is approximately 74 percent complete.

	This Report Period	Cumulative Actual Total / Expected
	Total	Total
# of Public Facilities	0	0/1



	Beneficiar	Beneficiaries - Area Benefit Census Method		
	Low	Mod	Total	Low/Mod
# of Persons	1714	593	3490	66.10
LMI%:				66.1

Activity Locations

No Activity Locations found.

Other Funding Sources Budgeted - Detail

No Other Match Funding Sources Found

Other Funding Sources

No Other Funding Sources Found Total Other Funding Sources



17PARA1701 - Neighborhood Rehab - EBR EBR - Neighborhood Rehab - 17PARA1701

Activitiy Category:	Activity Status:
Acquisition - general	Under Way
Project Number:	Project Title:
3081	Allocation to Parishes
Projected Start Date:	Projected End Date:
07/01/2011	03/31/2017
Benefit Type: Area Benefit (Census)	Completed Activity Actual End Date:
National Objective:	Responsible Organization:
Low/Mod	East Baton Rouge Parish

Overall	Oct 1 thru Dec 31, 2015	To Date
Overall	Oct 1 tillu Dec 51, 2015	TO Date
Total Projected Budget from All Sources	N/A	\$1,118,750.00
Total Budget	\$0.00	\$1,118,750.00
Total Obligated	\$0.00	\$1,118,750.00
Total Funds Drawdown	\$10,948.72	\$401,977.56
Program Funds Drawdown	\$10,948.72	\$401,977.56
Program Income Drawdown	\$0.00	\$0.00
Program Income Received	\$0.00	\$0.00
Total Funds Expended	\$10,948.72	\$401,977.56
East Baton Rouge Parish	\$10,948.72	\$401,977.56
Match Contributed	\$0.00	\$0.00

Activity Description:

The purpose of this activity is to put abandoned properties in disparate neighborhoods back into service to re-establish the communities.

Location Description:

Across East Baton Rouge Parish, LA

Activity Progress Narrative:

Funds expended in the 4th quarter were for project delivery costs.

	This Report Period	Cumulative Actual Total / Expected
	Total	Total
# of Properties	0	40/50



	This Report Period	Cumulative Actual Total / Expected
	Total	Total
# of Housing Units	0	40/50
# of Singlefamily Units	0	40/50

No Beneficiaries Performance Measures found.

Activity Locations

No Activity Locations found.

Other Funding Sources Budgeted - Detail No Other Match Funding Sources Found

Other Funding Sources

No Other Funding Sources Found Total Other Funding Sources





17PARA2102-Amelia Earhart-Sally Ride-EBR EBR-Amelia Earhart-Sally Ride-17PARA2102

Activitiy Category:	Activity Status:
Rehabilitation/reconstruction of public facilities	Under Way
Project Number:	Project Title:
3081	Allocation to Parishes
Projected Start Date:	Projected End Date:
12/29/2012	01/22/2017
Benefit Type: Area Benefit (Census)	Completed Activity Actual End Date:
National Objective:	Responsible Organization:
Low/Mod	East Baton Rouge Parish

Overall	Oct 1 thru Dec 31, 2015	To Date
Total Projected Budget from All Sources	N/A	\$1,522,000.00
Total Budget	\$0.00	\$1,522,000.00
Total Obligated	\$0.00	\$1,522,000.00
Total Funds Drawdown	\$256,733.95	\$1,244,721.66
Program Funds Drawdown	\$256,733.95	\$1,244,721.66
Program Income Drawdown	\$0.00	\$0.00
Program Income Received	\$0.00	\$0.00
Total Funds Expended	\$256,733.95	\$1,244,721.66
East Baton Rouge Parish	\$256,733.95	\$1,244,721.66
Match Contributed	\$0.00	\$0.00

Activity Description:

The purpose of this project is to repair bridges on Amelia Earhart and Sally Ride.

Location Description:

Baton Rouge, La. - East Baton Rouge

Activity Progress Narrative:

This is for bridge construction costs.

	This Report Period	Cumulative Actual Total / Expected
	Total	Total
# of Public Facilities	0	0/1



	Beneficiarie	Beneficiaries - Area Benefit Census Method		
	Low	Mod	Total	Low/Mod
# of Persons	974	126	1316	83.59
LMI%:				83.59

Activity Locations

No Activity Locations found.

Other Funding Sources Budgeted - Detail

No Other Match Funding Sources Found

Other Funding Sources

No Other Funding Sources Found Total Other Funding Sources



17PARA2104-Bridge Repair-EBR EBR-Bridge Repair-17PARA2104

Activitiy Category:	Activity
Rehabilitation/reconstruction of public facilities	Under W
Project Number:	Project
3081	Allocatio
Projected Start Date:	Project
01/03/2012	06/21/20
Benefit Type: Area Benefit (Census)	Comple
National Objective:	Respor

Low/Mod

Activity Status: Jnder Way Project Title: Allocation to Parishes Projected End Date: 06/21/2017 Completed Activity Actual End Date:

Responsible Organization: East Baton Rouge Parish

Overall	Oct 1 thru Dec 31, 2015	To Date
Total Projected Budget from All Sources	N/A	\$736,447.02
Total Budget	\$0.00	\$736,447.02
Total Obligated	\$0.00	\$736,447.02
Total Funds Drawdown	\$625,300.23	\$723,076.23
Program Funds Drawdown	\$625,300.23	\$723,076.23
Program Income Drawdown	\$0.00	\$0.00
Program Income Received	\$0.00	\$0.00
Total Funds Expended	\$625,300.23	\$723,076.23
East Baton Rouge Parish	\$625,300.23	\$723,076.23
Match Contributed	\$0.00	\$0.00

Activity Description:

The purpose of this project is for bridge improvements in East Baton Rouge Parish.

Location Description:

E. Brookstown near Howell Park Baton Rouge, LA 70805

Activity Progress Narrative:

This is for Brookstown Bridge for bridge construction costs.

	This Report Period	Cumulative Actual Total / Expected
	Total	Total
# of Public Facilities	0	0/1



	Beneficiarie	Beneficiaries - Area Benefit Census Method		
	Low	Mod	Total	Low/Mod
# of Persons	1039	332	2395	57.24
LMI%:				57.24

Activity Locations

No Activity Locations found.

Other Funding Sources Budgeted - Detail

No Other Match Funding Sources Found

Other Funding Sources

No Other Funding Sources Found Total Other Funding Sources



17PARA3203-O'Brien House-EBR EBR-O'Brien House-17PARA3203

Activitiy Category:	Activity Status:
Rehabilitation/reconstruction of public facilities	Under Way
Project Number:	Project Title:
3081	Allocation to Parishes
Projected Start Date:	Projected End Date:
08/01/2011	03/28/2016
Benefit Type: Area Benefit (Census)	Completed Activity Actual End Date:
National Objective:	Responsible Organization:
Urgent Need	East Baton Rouge Parish

Overall	Oct 1 thru Dec 31, 2015	To Date
Total Projected Budget from All Sources	N/A	\$458,333.00
Total Budget	\$0.00	\$458,333.00
Total Obligated	\$0.00	\$458,333.00
Total Funds Drawdown	\$1,830.46	\$414,616.16
Program Funds Drawdown	\$1,830.46	\$414,616.16
Program Income Drawdown	\$0.00	\$0.00
Program Income Received	\$0.00	\$0.00
Total Funds Expended	\$1,830.46	\$414,616.16
East Baton Rouge Parish	\$1,830.46	\$414,616.16
Match Contributed	\$0.00	\$0.00

Activity Description:

This project entails the renovation of an existing O'Brien House structure for the purpose of housing homeless individuals in need of shelter whilereceiving substance use disorder services.

Location Description:

Baton Rouge, La. - East Baton Rouge

Activity Progress Narrative:

This is for project delivery for the City of Baton Rouge OCD's staff working on O'Brien project's various duties.

	This Report Period	Cumulative Actual Total / Expected
	Total	Total
# of Public Facilities	0	0/1



	Beneficiaries	Beneficiaries - Area Benefit Census Method		
	Low	Mod	Total	Low/Mod
# of Persons	109813	64652	398290	43.80
LMI%:				43.8

Activity Locations

No Activity Locations found.

Other Funding Sources Budgeted - Detail

No Other Match Funding Sources Found

Other Funding Sources

No Other Funding Sources Found Total Other Funding Sources



17PARA9101 - Comp Plan - EBR EBR - Comp Plan - 17PARA9101

Activitiy Category:	Activity Status:
Planning	Under Way
Project Number:	Project Title:
3081	Allocation to Parishes
Projected Start Date:	Projected End Date:
01/01/2010	03/28/2016
Benefit Type: Area Benefit (Census)	Completed Activity Actual End Date:
National Objective:	Responsible Organization:
N/A	East Baton Rouge Parish

Overall	Oct 1 thru Dec 31, 2015	To Date
Total Projected Budget from All Sources	N/A	\$2,000,000.00
Total Budget	\$0.00	\$2,000,000.00
Total Obligated	\$0.00	\$2,000,000.00
Total Funds Drawdown	\$0.00	\$1,999,994.72
Program Funds Drawdown	\$0.00	\$1,999,994.72
Program Income Drawdown	\$0.00	\$0.00
Program Income Received	\$0.00	\$0.00
Total Funds Expended	\$0.00	\$1,999,994.52
East Baton Rouge Parish	\$0.00	\$1,999,994.52
Match Contributed	\$0.00	\$0.00

Activity Description:

For updating the Comprehensive Plan in the Parish of East Baton Rouge

Location Description:

East Baton Rouge Parish

Activity Progress Narrative:

In QPR to report performance measures only. No expenditures during the quarter.

	This Report Period	Cumulative Actual Total / Expected
	Total	Total
Activity funds eligible for DREF	2	1999995/2000



	Beneficiaries	Beneficiaries - Area Benefit Census Method		
	Low	Mod	Total	Low/Mod
# of Persons	109813	64652	398290	43.80
LMI%:				43.8

Activity Locations

No Activity Locations found.

Other Funding Sources Budgeted - Detail

No Other Match Funding Sources Found

Other Funding Sources

No Other Funding Sources Found Total Other Funding Sources



Activitiy Category:	Activity Status:
Planning	Under Way
Project Number:	Project Title:
3081	Allocation to Parishes
Projected Start Date:	Projected End Date:
01/01/2010	09/22/2011
Benefit Type: Area Benefit (Census)	Completed Activity Actual End Date:
National Objective:	Responsible Organization:
N/A	East Baton Rouge Parish

Overall	Oct 1 thru Dec 31, 2015	To Date
Total Projected Budget from All Sources	N/A	\$258,750.00
Total Budget	\$0.00	\$258,750.00
Total Obligated	\$0.00	\$258,750.00
Total Funds Drawdown	\$0.00	\$258,740.50
Program Funds Drawdown	\$0.00	\$258,740.50
Program Income Drawdown	\$0.00	\$0.00
Program Income Received	\$0.00	\$0.00
Total Funds Expended	\$0.00	\$258,740.50
East Baton Rouge Parish	\$0.00	\$258,740.50
Match Contributed	\$0.00	\$0.00

Activity Description:

This project will user an inclusive, community-driven process to develop neighborhood-scale redevelopment plans for five target areas that have incurred damages from Hurricane Gustav.

Location Description:

East Baton Rouge Parish

Activity Progress Narrative:

In QPR to report performance measures only. No expenditures during the quarter.

	This Report Period	Cumulative Actual Total / Expected
	Total	Total
Activity funds eligible for DREF	2	258741/25875



	Beneficiarie	Beneficiaries - Area Benefit Census Method		
	Low	Mod	Total	Low/Mod
# of Persons	15604	5086	28442	72.74
LMI%:				72.74

Activity Locations

No Activity Locations found.

Other Funding Sources Budgeted - Detail

No Other Match Funding Sources Found

Other Funding Sources

No Other Funding Sources Found Total Other Funding Sources



Grantee Activity Number:

18PARA3401-DOTD Drainage Improvements-East Carroll East Carroll-DOTD Drainage Improvements-18PARA3401

Activity Title:

Activitiy Category:

Construction/reconstruction of water/sewer lines or systems

Project Number: 3081 Projected Start Date: 04/30/2015

Benefit Type: Area Benefit (Survey)

National Objective:

Activity Status: Under Way Project Title: Allocation to Parishes Projected End Date: 06/21/2017 Completed Activity Actual End Date:

Responsible Organization: East Carroll Parish Police Jury

Overall	Oct 1 thru Dec 31, 2015	To Date
Total Projected Budget from All Sources	N/A	\$327,000.00
Total Budget	\$0.00	\$327,000.00
Total Obligated	\$0.00	\$327,000.00
Total Funds Drawdown	\$2,133.50	\$22,088.00
Program Funds Drawdown	\$2,133.50	\$22,088.00
Program Income Drawdown	\$0.00	\$0.00
Program Income Received	\$0.00	\$0.00
Total Funds Expended	\$2,133.50	\$22,088.00
East Carroll Parish Police Jury	\$2,133.50	\$22,088.00
Match Contributed	\$0.00	\$0.00

Activity Description:

The proposed improvements are designed to mitigate flooding around the Town of Lake Providence. The project improvements will ensure increased flow during storm events, relieve the Town of flooding, and help to ensure the health and safety of the residents.

Construction includes clearing, de-snagging, removal of structures and obstructions, channel excavation and widening, and removal and replacement of culverts within L- 25A Canal.

Location Description:

Town of Lake Providence, Lake Providence, LA 71254

Activity Progress Narrative:

ERR is complete. Plan and specs are reported to be in final stages of design. Project is now in the right-of-way verification and/or acquisition phase.



Accomplishments Performance Measures

No Accomplishments Performance Measures

Beneficiaries Performance Measures

No Beneficiaries Performance Measures found.

Activity Locations

No Activity Locations found.

Other Funding Sources Budgeted - Detail

No Other Match Funding Sources Found

Other Funding Sources

No Other Funding Sources Found Total Other Funding Sources



Grantee Activity Number:

18PARA3403-CDBG Drainage Improvements-East Carroll East Carroll-CDBG Drainage Improvements-18PARA3403

Activitiy Category:

Activity Title:

Construction/reconstruction of water/sewer lines or systems

Project Number: 3081 Projected Start Date: 04/30/2015

Benefit Type: Area Benefit (Survey)

National Objective: Low/Mod Activity Status: Under Way Project Title: Allocation to Parishes Projected End Date: 06/21/2017 Completed Activity Actual End Date:

Responsible Organization: East Carroll Parish Police Jury

Overall Total Projected Budget from All Sources	Oct 1 thru Dec 31, 2015 N/A	To Date \$870,290.00
Total Budget	\$870,290.00	\$870,290.00 \$870,290.00
Total Obligated	\$870,290.00	\$870,290.00
Total Funds Drawdown Program Funds Drawdown	\$19,383.31 \$19.383.31	\$19,383.31 \$19.383.31
Program Income Drawdown	\$0.00	\$0.00
Program Income Received	\$0.00	\$0.00
Total Funds Expended	\$19,383.31	\$19,383.31
East Carroll Parish Police Jury	\$19,383.31	\$19,383.31
Match Contributed	\$0.00	\$0.00

Activity Description:

The proposed improvements are designed to mitigate flooding within the Town of Lake Providence. The project improvements will ensure increased flow during rain events, relieve the Town of flooding, and help to ensure the health and safety of the residents.

Construction includes clearing, de-snagging, removal of structures and obstructions, cleaning and replacing culverts, and channel excavation within designated drainageways.

Location Description:

Town of Lake Providence, Lake Providence, LA 71254

Activity Progress Narrative:

ERR is approximately 75 percent complete. Design Phase is expected to commence in October 2015.





Accomplishments Performance Measures

No Accomplishments Performance Measures

Beneficiaries Performance Measures

No Beneficiaries Performance Measures found.

Activity Locations

No Activity Locations found.

Other Funding Sources Budgeted - Detail

No Other Match Funding Sources Found

Other Funding Sources

No Other Funding Sources Found Total Other Funding Sources



20PARA3201 - Gen UN - Evangeline Evangeline - Gen UN - 20PARA3201

Activitiy Category:	Activity Status:
Rehabilitation/reconstruction of public facilities	Under Way
Project Number:	Project Title:
3081	Allocation to Parishes
Projected Start Date:	Projected End Date:
03/31/2012	03/28/2016
Benefit Type: Area Benefit (Census)	Completed Activity Actual End Date:
National Objective:	Responsible Organization:
Urgent Need	Evangeline Parish Police Jury

Overall	Oct 1 thru Dec 31, 2015	To Date
Total Projected Budget from All Sources	N/A	\$220,231.91
Total Budget	\$0.00	\$220,231.91
Total Obligated	(\$0.09)	\$220,231.91
Total Funds Drawdown	\$0.00	\$220,231.91
Program Funds Drawdown	\$0.00	\$220,231.91
Program Income Drawdown	\$0.00	\$0.00
Program Income Received	\$0.00	\$0.00
Total Funds Expended	\$0.00	\$220,231.91
Evangeline Parish Police Jury	\$0.00	\$220,231.91
Match Contributed	\$0.00	\$0.00

Activity Description:

The proposed Urgent Need Generator Project consists of the installation of natural gas powered generators at several locations throughout Evangeline Parish.

Location #1- Pine Prairie Lift Station- permanently installed 60 kW generator at the only sewer lift station located at 305 Holly Street in Pine Prairie to provide backup power in order to pump sewage into the holding pond where it can stay until power is restored. The target area for this project is made up of 866 persons, of which, 434 or 50.1% are of low to moderate income. Location #2- Turkey Creek Well #1- Permanently installed 60 kW generator at the largest well on the Turkey Creek water system located at 7482 Hwy. 167 North in Turkey Creek to allow water to continue flowing through the system following a power outage. The target area for this project is made up of 354 persons, of which, 151 or 42.7% are of low to moderate income.

Location #3- Ward 1 Industrial park Water Well- Permanently installed 30 kW generator to allow water to continue flowing at the largest well on the system in the Parish Industrial Park located at 1074 ½ Industrial Road in Ville Platte. The target area for this project is made up of the seven (7) industries located within the Industrial Park and the employees who work at these industries.

Location Description:

Throughout Evangeline, LA

Activity Progress Narrative:

Activity in the QPR as a result of obligation/deobligation of funds. No expenditures in the quarter.

Accomplishments Performance Measures

	This Report Period	Cumulative Actual Total / Expected
	Total	Total
# of Public Facilities	0	3/3

Beneficiaries Performance Measures

	Beneficiaries - Area Benefit Census Method			
	Low	Mod	Total	Low/Mod
# of Persons	5721	2169	14144	55.78
LMI%:				55.78

Activity Locations

No Activity Locations found.

Other Funding Sources Budgeted - Detail

No Other Match Funding Sources Found

Other Funding Sources

No Other Funding Sources Found Total Other Funding Sources



21PARA3202 - Public Works Ctr - Franklin Franklin - Public Work Ctr - 21PARA3202

Activitiy Category:	Activity Status:
Rehabilitation/reconstruction of public facilities	Under Way
Project Number:	Project Title:
3081	Allocation to Parishes
Projected Start Date:	Projected End Date:
08/01/2011	03/28/2016
Benefit Type: Area Benefit (Census)	Completed Activity Actual End Date:
National Objective:	Responsible Organization:
Urgent Need	Franklin Parish Police Jury

Overall	Oct 1 thru Dec 31, 2015	To Date
Total Projected Budget from All Sources	N/A	\$931,509.51
Total Budget	(\$2,596.70)	\$931,509.51
Total Obligated	(\$2,596.70)	\$931,509.51
Total Funds Drawdown	\$0.00	\$931,074.51
Program Funds Drawdown	\$0.00	\$931,074.51
Program Income Drawdown	\$0.00	\$0.00
Program Income Received	\$0.00	\$0.00
Total Funds Expended	\$0.00	\$931,074.51
Franklin Parish Police Jury	\$0.00	\$931,074.51
Match Contributed	\$0.00	\$0.00

Activity Description:

This project consists of constructing a new 3,000 sf Public Works Center for the Franklin Parish Police Jury. The metal framed building shall house the Parish's Public Works Director staff. Included are site work, drainage, parking, fencing, land acquisition and ancillary work for a functioning Public Works Center.

Location Description:

Winnsboro, La. - Franklin

Activity Progress Narrative:

Activity in the QPR as a result of obligation/deobligation of funds. No expenditures in the quarter.

Accomplishments Performance Measures

	This Report Period	Cumulative Actual Total / Expected
	Total	Total
# of Public Facilities	0	0/1



	Beneficiaries	Beneficiaries - Area Benefit Census Method		
	Low	Mod	Total	Low/Mod
# of Persons	3751	2325	13605	44.66
LMI%:				44.66

Activity Locations

No Activity Locations found.

Other Funding Sources Budgeted - Detail

No Other Match Funding Sources Found

Other Funding Sources

No Other Funding Sources Found Total Other Funding Sources



21PARA3403 - Bayou Macon - Franklin Franklin - Bayou Macon - 21PARA3403

Activitiy Category:	Activity Status:
Rehabilitation/reconstruction of public facilities	Under Way
Project Number:	Project Title:
3081	Allocation to Parishes
Projected Start Date:	Projected End Date:
01/23/2011	04/29/2016
Benefit Type: Area Benefit (Census)	Completed Activity Actual End Date:
National Objective:	Responsible Organization:
Urgent Need	Franklin Parish Police Jury

Overall	Oct 1 thru Dec 31, 2015	To Date
Total Projected Budget from All Sources	N/A	\$823,886.99
Total Budget	(\$348.00)	\$823,886.99
Total Obligated	(\$348.00)	\$823,886.99
Total Funds Drawdown	\$0.00	\$823,058.11
Program Funds Drawdown	\$0.00	\$823,058.11
Program Income Drawdown	\$0.00	\$0.00
Program Income Received	\$0.00	\$0.00
Total Funds Expended	\$0.00	\$823,058.11
Franklin Parish Police Jury	\$0.00	\$823,058.11
Match Contributed	\$0.00	\$0.00

Activity Description:

This project consists of replacing a deficient/damaged major drainage structure and gate, to a restored sound, functional facility. The existing structure was severely damaged and degraded due to approximately 14" of rainfall that fell during the Ike-Gustav event. The objective is to restore and improve the hydraulic and structural capacity of the Bayou Macon Cut Off No.2 drainage structure. The expected results are a restored and improved drainage structure that will adequately drain Bayou Macon Cut Off No.2 which is an oxbow lake, and drain the drainage basin of 22 miles along Hurricane Bayou. An improved access to the structure shall allow better operation and maintenance.

Location Description:

Baou Macon, Franklin Parish, LA

Activity Progress Narrative:

Activity in the QPR as a result of obligation/deobligation of funds. No expenditures in the quarter.

Accomplishments Performance Measures

This Report Period

Cumulative Actual Total / Expected Total



	Beneficiaries	Beneficiaries - Area Benefit Census Method		
	Low	Mod	Total	Low/Mod
# of Persons	2050	1203	7268	44.76
LMI%:				44.76

Activity Locations

No Activity Locations found.

Other Funding Sources Budgeted - Detail

No Other Match Funding Sources Found

Other Funding Sources

No Other Funding Sources Found Total Other Funding Sources





Activitiy Category:	Activity Status:
Administration	Under Way
Project Number:	Project Title:
3081	Allocation to Parishes
Projected Start Date:	Projected End Date:
01/01/2010	12/31/2016
Benefit Type: N/A	Completed Activity Actual End Date:
National Objective:	Responsible Organization:
N/A	Iberia Parish

Overall	Oct 1 thru Dec 31, 2015	To Date
Total Projected Budget from All Sources	N/A	\$55,000.00
Total Budget	\$0.00	\$55,000.00
Total Obligated	\$0.00	\$55,000.00
Total Funds Drawdown	\$2,804.00	\$16,536.60
Program Funds Drawdown	\$2,804.00	\$16,536.60
Program Income Drawdown	\$0.00	\$0.00
Program Income Received	\$0.00	\$0.00
Total Funds Expended	\$2,804.00	\$16,536.60
Iberia Parish	\$2,804.00	\$16,536.60
Match Contributed	\$0.00	\$0.00

These funds will be used to pay reasonable administration costs from the parishes related to the execution of disaster recovery community development activities. Program administration costs will include staff and related costs required for overall program management, coordination, monitoring, reporting and evaluation.

Location Description:

Iberia Parish

Activity Progress Narrative:

The Parish held two citizen participation public hearings, prepared the Recovery Proposal Form for review, adopted the Recovery Proposal Form on September 30, 2009 and submitted it on October 8, 2009 and the LRA approved the Recovery Proposal form on November 23, 2009; provide information to updated timeline templates; Update signature form; Prepare Tier I Budget; Prepared Tier Amendment No. 2, 3 & 4.

Accomplishments Performance Measures

No Accomplishments Performance Measures



No Beneficiaries Performance Measures found.

Activity Locations

No Activity Locations found.

Other Funding Sources Budgeted - Detail

No Other Match Funding Sources Found

Other Funding Sources No Other Funding Sources Found Total Other Funding Sources



Grantee Activity Number: Activity Title:

23PARA1101-Found Repair-Iberia-UN UN-Iberia-Found Repair-23PARA1101

Activitiy Category: Rehabilitation/reconstruction of residential structures Project Number: 3081

Projected Start Date: 01/01/2011

Benefit Type: Direct Benefit (Households)

National Objective: Urgent Need

Activity Status: Under Way Project Title: Allocation to Parishes Projected End Date: 07/01/2016 Completed Activity Actual End Date:

Responsible Organization: Iberia Parish

Overall Total Projected Budget from All Sources	Oct 1 thru Dec 31, 2015 N/A	To Date \$3,948,623.66
Total Budget	\$0.00	\$3,948,623.66
Total Obligated	\$0.00	\$3,948,623.66
Total Funds Drawdown	\$82,036.68	\$3,264,191.99
Program Funds Drawdown	\$82,036.68	\$3,264,191.99
Program Income Drawdown	\$0.00	\$0.00
Program Income Received	\$0.00	\$0.00
Total Funds Expended	\$82,036.68	\$727,805.73
Iberia Parish	\$82,036.68	\$727,805.73
Match Contributed	\$0.00	\$0.00

Activity Description:

Foundation Repair

Location Description:

Throughouot Iberia Parish, LA

Activity Progress Narrative:

Funds expended for project delivery and elevation costs.

Accomplishments Performance Measures

	This Report Period	Cumulative Actual Total / Expected
	Total	Total
# of Housing Units	5	57/100
# of Singlefamily Units	5	57/100



	This Report Period		Cumula	Cumulative Actual Total / Expected			
	Low	Mod	Total	Low	Mod	Total	Low/Mod
# of Households	0	5	5	7/0	23/100	57/100	52.63
# Owner Households	0	5	5	7/0	23/100	57/100	52.63

Activity Locations

No Activity Locations found.

Other Funding Sources Budgeted - Detail No Other Match Funding Sources Found

Other Funding Sources

No Other Funding Sources Found Total Other Funding Sources



Grantee Activity Number: Activity Title:

23PARA1102-Found Repair-Iberia-LM LM-Iberia-Found Repair-23PARA1102

Activitiy Category: Rehabilitation/reconstruction of residential structures Project Number: 3081 Projected Start Date: 01/01/2011 Benefit Type: Direct Benefit (Households) National Objective:

Low/Mod

Activity Status: Under Way Project Title: Allocation to Parishes Projected End Date: 12/31/2016 Completed Activity Actual End Date:

Responsible Organization: Iberia Parish

Overall	Oct 1 thru Dec 31, 2015	To Date
Total Projected Budget from All Sources	N/A	\$1,310,930.00
Total Budget	\$0.00	\$1,310,930.00
Total Obligated	\$0.00	\$1,310,930.00
Total Funds Drawdown	\$21,300.00	\$1,237,358.00
Program Funds Drawdown	\$21,300.00	\$1,237,358.00
Program Income Drawdown	\$0.00	\$0.00
Program Income Received	\$0.00	\$0.00
Total Funds Expended	\$21,300.00	\$135,328.00
Iberia Parish	\$21,300.00	\$135,328.00
Match Contributed	\$0.00	\$0.00

Activity Description:

Foundation Repair

Location Description:

Throughout Iberia Parish

Activity Progress Narrative:

Funds expended for project delivery and elevation costs.

Accomplishments Performance Measures

	This Report Period	Cumulative Actual Total / Expected
	Total	Total
# of Housing Units	1	9/50
# of Singlefamily Units	1	9/50



	This Report Period		Cumula	Cumulative Actual Total / Expected			
	Low	Mod	Total	Low	Mod	Total	Low/Mod
# of Households	1	0	1	3/50	0/0	9/50	33.33
# Owner Households	1	0	1	3/50	0/0	9/50	33.33

Activity Locations

No Activity Locations found.

Other Funding Sources Budgeted - Detail No Other Match Funding Sources Found

Other Funding Sources

No Other Funding Sources Found Total Other Funding Sources



Activitiy Category:	Activity Status:
Compensation for disaster-related losses (Louisiana and	Under Way
Project Number:	Project Title:
3081	Allocation to Parishes
Projected Start Date:	Projected End Date:
01/01/2011	09/30/2013
Benefit Type: N/A	Completed Activity Actual End Date:
National Objective:	Responsible Organization:
Urgent Need	Iberia Parish

Overall	Oct 1 thru Dec 31, 2015	To Date
Total Projected Budget from All Sources	N/A	\$1,102,559.77
Total Budget	\$0.00	\$1,102,559.77
Total Obligated	\$0.00	\$1,102,559.77
Total Funds Drawdown	\$35,840.00	\$1,092,119.77
Program Funds Drawdown	\$35,840.00	\$1,092,119.77
Program Income Drawdown	\$0.00	\$0.00
Program Income Received	\$0.00	\$0.00
Total Funds Expended	\$35,840.00	\$119,340.00
Iberia Parish	\$35,840.00	\$119,340.00
Match Contributed	\$0.00	\$0.00

Provides up to \$40,000 to eligible applicants in order to assist with unmet needs resulting from damages caused by Hurricanes Gustav and/or Ike as an incentive to remain residents of the Parish. Funding recipients will be required to sign a covenant agreeing to occupy the home and maintain proper insurance for 3 years. The award is calculated as the total cost of elevation project less funds received from other sources (intended to compensate individuals for their out of pocket expenses). The program is limited to individuals that have already completed the elevation project or obtained a permit to complete the work by 2/1/11 with priority given to LMI households.

Location Description:

Across Iberia Parish, LA

Activity Progress Narrative:

Funds expended in the 4th quarter were for project delivery costs.

Accomplishments Performance Measures

No Accomplishments Performance Measures



No Beneficiaries Performance Measures found.

Activity Locations

No Activity Locations found.

Other Funding Sources Budgeted - Detail

No Other Match Funding Sources Found

Other Funding Sources No Other Funding Sources Found Total Other Funding Sources



Activitiy Category:	Activity Status:
Compensation for disaster-related losses (Louisiana and	Under Way
Project Number:	Project Title:
3081	Allocation to Parishes
Projected Start Date:	Projected End Date:
01/01/2011	03/31/2016
Benefit Type: N/A	Completed Activity Actual End Date:
National Objective:	Responsible Organization:
Low/Mod	Iberia Parish

Overall	Oct 1 thru Dec 31, 2015	To Date
Total Projected Budget from All Sources	N/A	\$118,388.57
Total Budget	\$0.00	\$118,388.57
Total Obligated	\$0.00	\$118,388.57
Total Funds Drawdown	\$7,025.00	\$113,663.57
Program Funds Drawdown	\$7,025.00	\$113,663.57
Program Income Drawdown	\$0.00	\$0.00
Program Income Received	\$0.00	\$0.00
Total Funds Expended	\$7,025.00	\$7,025.00
Iberia Parish	\$7,025.00	\$7,025.00
Match Contributed	\$0.00	\$0.00

Provides up to \$40,000 to eligible applicants in order to assist with unmet needs resulting from damages caused by Hurricanes Gustav and/or lke as an incentive to remain residents of the Parish. Funding recipients will be required to sign a covenant agreeing to occupy the home and maintain proper insurance for 3 years. The award is calculated as the total cost of elevation project less funds received from other sources (intended to compensate individuals for their out of pocket expenses). The program is limited to individuals that have already completed the elevation project or obtained a permit to complete the work by 2/1/11 with priority given to LMI households.

Location Description:

Across Iberia Parish, LA

Activity Progress Narrative:

Funds expended in the 4th quarter were for project delivery costs.

Accomplishments Performance Measures

No Accomplishments Performance Measures



No Beneficiaries Performance Measures found.

Activity Locations

No Activity Locations found.

Other Funding Sources Budgeted - Detail

No Other Match Funding Sources Found

Other Funding Sources No Other Funding Sources Found Total Other Funding Sources



Activitiy Category:	Activity Status:
Rehabilitation/reconstruction of other non-residential	Under Way
Project Number:	Project Title:
3081	Allocation to Parishes
Projected Start Date:	Projected End Date:
10/01/2012	03/13/2017
Benefit Type: Area Benefit (Census)	Completed Activity Actual End Date:
National Objective:	Responsible Organization:
Urgent Need	Iberia Parish

Overall	Oct 1 thru Dec 31, 2015	To Date
Total Projected Budget from All Sources	N/A	\$1,000,000.00
Total Budget	\$0.00	\$1,000,000.00
Total Obligated	\$0.00	\$1,000,000.00
Total Funds Drawdown	\$45,280.30	\$84,160.80
Program Funds Drawdown	\$45,280.30	\$84,160.80
Program Income Drawdown	\$0.00	\$0.00
Program Income Received	\$0.00	\$0.00
Total Funds Expended	\$45,280.30	\$84,160.80
Iberia Parish	\$45,280.30	\$84,160.80
Match Contributed	\$0.00	\$0.00

The objective of this project is to stimulate economic activity in the Town of Delcambre while also assisting in providing consumer goods and a grocery store to the residents of Delcambre.

Location Description:

Delcambre, La. - Iberia

Activity Progress Narrative:

Delcambre Property Elevation for Economic Development Project - Full application dated 3/3/11; Application approved 4/8/11; Berard, Habetz & Associates procured as engineer, Project Amendment No. 1 approved 1/18/13; Responses received 6/30/13; Shawns Cajun Meats Too selected 8/14/13; Project Amendment No. 2 approved 9/6/13; ERR cleared 12/2/13; plans and specifications for public infrastructure approved 12/11/13; CEA with Shawns Cajun Meats Too dated 2/20/14; bids received for infrastructure improvements; Construction for water system improvements 42 percent complete.



Accomplishments Performance Measures

No Accomplishments Performance Measures

Beneficiaries Performance Measures

	Beneficiaries - Ar	Beneficiaries - Area Benefit Census Method			
	Low	Mod	Total	Low/Mod	
# of Persons	164	116	611	45.83	
LMI%:				45.83	

Activity Locations

No Activity Locations found.

Other Funding Sources Budgeted - Detail

No Other Match Funding Sources Found

Other Funding Sources

No Other Funding Sources Found Total Other Funding Sources



Activitiy Category:	Activity Status:
Rehabilitation/reconstruction of residential structures	Under Way
Project Number:	Project Title:
3081	Allocation to Parishes
Projected Start Date:	Projected End Date:
06/01/2010	03/15/2017
Benefit Type: Direct Benefit (Households)	Completed Activity Actual End Date:
National Objective:	Responsible Organization:
Low/Mod	Iberville Parish

Overall	Oct 1 thru Dec 31, 2015	To Date
Total Projected Budget from All Sources	N/A	\$955,312.00
Total Budget	\$0.00	\$955,312.00
Total Obligated	\$0.00	\$955,312.00
Total Funds Drawdown	\$0.00	\$422,409.00
Program Funds Drawdown	\$0.00	\$422,409.00
Program Income Drawdown	\$0.00	\$0.00
Program Income Received	\$0.00	\$0.00
Total Funds Expended	\$0.00	\$422,409.00
Iberville Parish	\$0.00	\$422,409.00
Match Contributed	\$0.00	\$0.00

Create housing program in Iberville Parish (Unicorporate), LA to assist low/mod residents with house assistance, varying from simple home repairs, homeowner rehabilitation, and possibly replacement housing. Teh assistance will have the objective to return individuals to decent, safe and sanitary conditions.

Iberville Parish is the third most impacted parish in the state, enduring considerable flooding to homes. Pending details on the specific applicants and uses of the program funds, OCD-DRU has estimated the percentage that will be spent on mitigation activities. OCD-DRU utilized data from Katrina and Rita and assumed that the ratio of mitigation activities to total costs would be similar. To date LA has expended over \$8.5 billion for the Road Home program; additionally \$850 million dedicated to mitigation activities (\$750 through HMGP and \$100M through CDBG) for a total of approximately \$9.4 billion. The dollars that have (or will) go towards mitigation activities include the aforementioned \$850 million plus \$879 million that have gone to Road Home elevations plus \$880 million that have gone towards relocating Road Home applicants (this does NOT include the cost of demolition and transference of those properties to local governments) for a total of \$2.6 billion. This amounts to a total of 28% of the total homeowner program costs that have or will go towards mitigation activities. To be conservative, OCD-DRU rounded to 25% for Gustav/lke programs.

Location Description:

Iberville Parish (Unincorporated), LA

Activity Progress Narrative:

In QPR to report performance measures only. No expenditures during the quarter.

Accomplishments Performance Measures

	This Report Period	Cumulative Actual Total / Expected
	Total	Total
# of Properties	0	25/160
Activity funds eligible for DREF	13479	119082/47632
	This Report Period	Cumulative Actual Total / Expected
	Total	Total
# of Housing Units	0	28/160
# of Singlefamily Units	0	28/160

Beneficiaries Performance Measures

		This Report Period		Cumula	Cumulative Actual Total / Expected		
	Low	Mod	Total	Low	Mod	Total	Low/Mod
# of Households	0	0	0	20/0	8/160	28/160	100.00
# Owner Households	0	0	0	20/0	8/160	28/160	100.00

Activity Locations

No Activity Locations found.

Other Funding Sources Budgeted - Detail

No Other Match Funding Sources Found

Other Funding Sources

No Other Funding Sources Found Total Other Funding Sources





Activitiy Category:	Activity Status:
Rehabilitation/reconstruction of residential structures	Under Way
Project Number:	Project Title:
3081	Allocation to Parishes
Projected Start Date:	Projected End Date:
06/01/2010	06/30/2016
Benefit Type: Direct Benefit (Households)	Completed Activity Actual End Date:
National Objective:	Responsible Organization:
Low/Mod	Iberville Parish

Overall	Oct 1 thru Dec 31, 2015	To Date
Total Projected Budget from All Sources	N/A	\$487,200.00
Total Budget	\$0.00	\$487,200.00
Total Obligated	\$0.00	\$487,200.00
Total Funds Drawdown	\$0.00	\$94,827.00
Program Funds Drawdown	\$0.00	\$94,827.00
Program Income Drawdown	\$0.00	\$0.00
Program Income Received	\$0.00	\$0.00
Total Funds Expended	\$0.00	\$94,827.00
Iberville Parish	\$0.00	\$94,827.00
Match Contributed	\$0.00	\$0.00

Create housing program in St. Gabriel, Iberville Parish, LA to assist low/mod residents with house assistance, varying from simple home repairs, homeowner rehabilitation, and possibly replacement housing. Teh assistance will have the objective to return individuals to decent, safe and sanitary conditions. It is estimated that 25% of the costs will go towards indivdual mitigation measures.

Pending details on the specific applicants and uses of the program funds, OCD-DRU has estimated the percentage that will be spent on mitigation activities. OCD-DRU utilized data from Katrina and Rita and assumed that the ratio of mitigation activities to total costs would be similar. To date LA has expended over \$8.5 billion for the Road Home program; additionally \$850 million dedicated to mitigation activities (\$750 through HMGP and \$100M through CDBG) for a total of approximately \$9.4 billion. The dollars that have (or will) go towards mitigation activities include the aforementioned \$850 million plus \$879 million that have gone to Road Home elevations plus \$880 million that have gone towards relocating Road Home applicants (this does NOT include the cost of demolition and transference of those properties to local governments) for a total of \$2.6 billion. This amounts to a total of 28% of the total homeowner program costs that have or will go towards mitigation activities. To be conservative, OCD-DRU rounded to 25% for Gustav/lke programs.

Location Description:

St. Gabriel, Iberville Parish, LA

Activity Progress Narrative:

In QPR to report performance measures only. No expenditures during the quarter.

Accomplishments Performance Measures

	This Report Period	Cumulative Actual Total / Expected
	Total	Total
# of Properties	0	1/215
Activity funds eligible for DREF	374	23707/385143
	This Report Period	Cumulative Actual Total / Expected
	Total	Total
# of Housing Units	0	4/215
# of Singlefamily Units	0	4/215

Beneficiaries Performance Measures

	This Report Period		Cumulative	Cumulative Actual Total / Expected			
	Low	Mod	Total	Low	Mod	Total	Low/Mod
# of Households	0	0	0	4/0	0/215	4/215	100.00
# Owner Households	0	0	0	4/0	0/215	4/215	100.00

Activity Locations

No Activity Locations found.

Other Funding Sources Budgeted - Detail

No Other Match Funding Sources Found

Other Funding Sources

No Other Funding Sources Found Total Other Funding Sources





Activitiy Category:	Activity Status:
Rehabilitation/reconstruction of residential structures	Under Way
Project Number:	Project Title:
3081	Allocation to Parishes
Projected Start Date:	Projected End Date:
06/01/2010	03/15/2017
Benefit Type: Direct Benefit (Households)	Completed Activity Actual End Date:
National Objective:	Responsible Organization:
Low/Mod	Iberville Parish

Overall	Oct 1 thru Dec 31, 2015	To Date
Total Projected Budget from All Sources	N/A	\$436,800.00
Total Budget	\$0.00	\$436,800.00
Total Obligated	\$0.00	\$436,800.00
Total Funds Drawdown	\$17,800.00	\$168,188.00
Program Funds Drawdown	\$17,800.00	\$168,188.00
Program Income Drawdown	\$0.00	\$0.00
Program Income Received	\$0.00	\$0.00
Total Funds Expended	\$17,800.00	\$168,188.00
Iberville Parish	\$17,800.00	\$168,188.00
Match Contributed	\$0.00	\$0.00

Create housing program in White Castle, Iberville Parish, LA to assist low/mod residents with house assistance, varying from simple home repairs, homeowner rehabilitation, and possibly replacement housing. Teh assistance will have the objective to return individuals to decent, safe and sanitary conditions.

At this time we do not have detailed information on the parish housing programs, so to estimate the percentage that will be spent on mitigation activities we utilized data from Katrina and Rita and assumed that the ratio of mitigation activities to total costs would be similar. To date we have expended over \$8.512 billion for the Road Home program; additionally we will spend an additional \$850 million on mitigation activities (\$750 through HMGP and \$100M through CDBG) for a total of approximately \$9.362 billion. The dollars that have (or will) go towards mitigation activities include the aforementioned \$850 million plus \$879 million that have gone to Road Home elevations plus \$880 million that have gone towards relocating Road Home applicants (this does NOT include the cost of demolition and transference of those properties to local governments) for a total of \$2.609 billion. This amounts to a total of 28% of the total homeowner program costs that have or will go towards mitigation activities. We rounded 28% down to an even 25% just to be conservative.

Location Description:

White Castle, Iberville Parish, LA

Activity Progress Narrative:

Funds were expended construction costs in the Minor Repair Program.



Accomplishments Performance Measures

	This Report Period	Cumulative Actual Total / Expected
	Total	Total
# of Properties	2	10/125
Activity funds eligible for DREF	-889	42047/109200
	This Depart Deried	Cumulative Actual Total / Europead

	This Report Period	Cumulative Actual Total / Expected
	Total	Total
# of Housing Units	2	12/125
# of Singlefamily Units	2	12/125

Beneficiaries Performance Measures

	т	his Report Peri	od	Cumula	tive Actual Tota	I / Expected	
	Low	Mod	Total	Low	Mod	Total	Low/Mod
# of Households	2	0	2	10/0	2/125	12/125	100.00
# Owner Households	2	0	2	10/0	2/125	12/125	100.00

Activity Locations

No Activity Locations found.

Other Funding Sources Budgeted - Detail

No Other Match Funding Sources Found

Other Funding Sources

No Other Funding Sources Found Total Other Funding Sources



Activitiy Category:	Activity Status:
Rehabilitation/reconstruction of residential structures	Under Way
Project Number:	Project Title:
3081	Allocation to Parishes
Projected Start Date:	Projected End Date:
06/01/2010	12/31/2016
Benefit Type: Direct Benefit (Households)	Completed Activity Actual End Date:
National Objective:	Responsible Organization:
Low/Mod	Iberville Parish

Overall	Oct 1 thru Dec 31, 2015	To Date
Total Projected Budget from All Sources	N/A	\$523,681.00
Total Budget	\$0.00	\$523,681.00
Total Obligated	\$0.00	\$523,681.00
Total Funds Drawdown	\$8,349.00	\$295,507.00
Program Funds Drawdown	\$8,349.00	\$295,507.00
Program Income Drawdown	\$0.00	\$0.00
Program Income Received	\$0.00	\$0.00
Total Funds Expended	\$8,349.00	\$295,507.00
Iberville Parish	\$8,349.00	\$295,507.00
Match Contributed	\$0.00	\$0.00

Create housing program in Maringouin, Iberville Parish, LA to assist low/mod residents with house assistance, varying from simple home repairs, homeowner rehabilitation, and possibly replacement housing. The assistance will have the objective to return individuals to decent, safe and sanitary conditions.

Pending details on the specific applicants and uses of the program funds, OCD-DRU has estimated the percentage that will be spent on mitigation activities. OCD-DRU utilized data from Katrina and Rita and assumed that the ratio of mitigation activities to total costs would be similar. To date LA has expended over \$8.5 billion for the Road Home program; additionally \$850 million dedicated to mitigation activities (\$750 through HMGP and \$100M through CDBG) for a total of approximately \$9.4 billion. The dollars that have (or will) go towards mitigation activities include the aforementioned \$850 million plus \$879 million that have gone to Road Home elevations plus \$880 million that have gone towards relocating Road Home applicants (this does NOT include the cost of demolition and transference of those properties to local governments) for a total of \$2.6 billion. This amounts to a total of 28% of the total homeowner program costs that have or will go towards mitigation activities. To be conservative, OCD-DRU rounded to 25% for Gustav/lke programs.

Location Description:

Maringouin, Iberville Parish, LA

Activity Progress Narrative:

Funds were expended construction costs in the Minor Repair Program.



Accomplishments Performance Measures

	This Report Period	Cumulative Actual Total / Expected
	Total	Total
# of Properties	2	50/45
Activity funds eligible for DREF	-5808	73877/130921
	This Report Period	Cumulative Actual Total / Expected

	Total	Total
# of Housing Units	2	19/45
•	Z	
# of Singlefamily Units	2	19/45

Beneficiaries Performance Measures

	Th	This Report Period		Cumulative	Cumulative Actual Total / Expected		
	Low	Mod	Total	Low	Mod	Total	Low/Mod
# of Households	1	1	2	15/0	4/45	19/45	100.00
# Owner Households	1	1	2	15/0	4/45	19/45	100.00

Activity Locations

No Activity Locations found.

Other Funding Sources Budgeted - Detail

No Other Match Funding Sources Found

Other Funding Sources

No Other Funding Sources Found Total Other Funding Sources



Activitiy Category:	Activity Status:
Rehabilitation/reconstruction of residential structures	Under Way
Project Number:	Project Title:
3081	Allocation to Parishes
Projected Start Date:	Projected End Date:
06/01/2010	12/31/2016
Benefit Type: Direct Benefit (Households)	Completed Activity Actual End Date:
National Objective:	Responsible Organization:
Low/Mod	Iberville Parish

Overall	Oct 1 thru Dec 31, 2015	To Date
Total Projected Budget from All Sources	N/A	\$157,105.00
Total Budget	\$0.00	\$157,105.00
Total Obligated	\$0.00	\$157,105.00
Total Funds Drawdown	\$0.00	\$12,474.00
Program Funds Drawdown	\$0.00	\$12,474.00
Program Income Drawdown	\$0.00	\$0.00
Program Income Received	\$0.00	\$0.00
Total Funds Expended	\$0.00	\$12,474.00
Iberville Parish	\$0.00	\$12,474.00
Match Contributed	\$0.00	\$0.00

Create housing program in Iberville, Iberville Parish, LA to assist low/mod residents with house assistance, varying from simple home repairs, homeowner rehabilitation, and possibly replacement housing. Teh assistance will have the objective to return individuals to decent, safe and sanitary conditions.

Pending details on the specific applicants and uses of the program funds, OCD-DRU has estimated the percentage that will be spent on mitigation activities. OCD-DRU utilized data from Katrina and Rita and assumed that the ratio of mitigation activities to total costs would be similar. To date LA has expended over \$8.5 billion for the Road Home program; additionally \$850 million dedicated to mitigation activities (\$750 through HMGP and \$100M through CDBG) for a total of approximately \$9.4 billion. The dollars that have (or will) go towards mitigation activities include the aforementioned \$850 million plus \$879 million that have gone to Road Home elevations plus \$880 million that have gone towards relocating Road Home applicants (this does NOT include the cost of demolition and transference of those properties to local governments) for a total of \$2.6 billion. This amounts to a total of 28% of the total homeowner program costs that have or will go towards mitigation activities. To be conservative, OCD-DRU rounded to 25% for Gustav/lke programs.

Location Description:

Rosedale, Iberville Parish, LA

Activity Progress Narrative:

In QPR to report performance measures only. No expenditures during the quarter.



Accomplishments Performance Measures

	This Report Period	Cumulative Actual Total / Expected
	Total	Total
# of Properties	0	1/15
Activity funds eligible for DREF	-1	3119/39276

	This Report Period	Cumulative Actual Total / Expected
	Total	Total
# of Housing Units	0	1/15
# of Singlefamily Units	0	1/15

Beneficiaries Performance Measures

	т	This Report Peri	od	Cumula	tive Actual Tota	I / Expected	
	Low	Mod	Total	Low	Mod	Total	Low/Mod
# of Households	0	0	0	0/0	1/15	1/15	100.00
# Owner Households	0	0	0	0/0	1/15	1/15	100.00

Activity Locations

No Activity Locations found.

Other Funding Sources Budgeted - Detail

No Other Match Funding Sources Found

Other Funding Sources

No Other Funding Sources Found Total Other Funding Sources



24PARA1107 - House Rehab - C/Plaquemine C/Plaquemine - House Rehab - 24PARA1107

Activitiy Category:	Activity Status:
Rehabilitation/reconstruction of residential structures	Under Way
Project Number:	Project Title:
3081	Allocation to Parishes
Projected Start Date:	Projected End Date:
06/01/2010	12/31/2016
Benefit Type: Direct Benefit (Households)	Completed Activity Actual End Date:
National Objective:	Responsible Organization:
Low/Mod	Iberville Parish

Overall	Oct 1 thru Dec 31, 2015	To Date
Total Projected Budget from All Sources	N/A	\$1,047,361.00
Total Budget	\$0.00	\$1,047,361.00
Total Obligated	\$0.00	\$1,047,361.00
Total Funds Drawdown	\$0.00	\$325,635.25
Program Funds Drawdown	\$0.00	\$325,635.25
Program Income Drawdown	\$0.00	\$0.00
Program Income Received	\$0.00	\$0.00
Total Funds Expended	\$0.00	\$325,635.25
Iberville Parish	\$0.00	\$325,635.25
Match Contributed	\$0.00	\$0.00

Activity Description:

Create housing program in City of Plaquemine, Iberville Parish, LA to assist low/mod residents with house assistance, varying from simple home repairs, homeowner rehabilitation, and possibly replacement housing. The assistance will have the objective to return individuals to decent, safe and sanitary conditions.

Pending details on the specific applicants and uses of the program funds, OCD-DRU has estimated the percentage that will be spent on mitigation activities. OCD-DRU utilized data from Katrina and Rita and assumed that the ratio of mitigation activities to total costs would be similar. To date LA has expended over \$8.5 billion for the Road Home program; additionally \$850 million dedicated to mitigation activities (\$750 through HMGP and \$100M through CDBG) for a total of approximately \$9.4 billion. The dollars that have (or will) go towards mitigation activities include the aforementioned \$850 million plus \$879 million that have gone to Road Home elevations plus \$880 million that have gone towards relocating Road Home applicants (this does NOT include the cost of demolition and transference of those properties to local governments) for a total of \$2.6 billion. This amounts to a total of 28% of the total homeowner program costs that have or will go towards mitigation activities. To be conservative, OCD-DRU rounded to 25% for Gustav/lke programs.

Location Description:

City of Plaquemine, Iberville Parish, LA

Activity Progress Narrative:

In QPR to report performance measures only. No expenditures during the quarter.



Accomplishments Performance Measures

	This Report Period	Cumulative Actual Total / Expected
	Total	Total
# of Properties	0	25/90
Activity funds eligible for DREF	2	81409/458221

	This Report Period	Cumulative Actual Total / Expected
	Total	Total
# of Housing Units	0	27/90
# of Singlefamily Units	0	27/90

Beneficiaries Performance Measures

		This Report Per	iod	Cumula	tive Actual Tota	I / Expected	
	Low	Mod	Total	Low	Mod	Total	Low/Mod
# of Households	0	0	0	21/0	6/90	27/90	100.00
# Owner Households	0	0	0	21/0	6/90	27/90	100.00

Activity Locations

No Activity Locations found.

Other Funding Sources Budgeted - Detail

No Other Match Funding Sources Found

Other Funding Sources

No Other Funding Sources Found Total Other Funding Sources





24PARA1501 - Aff House - Iberville Iberville - Aff House - 24PARA1501

Activitiy Category:	Activity Status:
Affordable Rental Housing	Under Way
Project Number:	Project Title:
3081	Allocation to Parishes
Projected Start Date:	Projected End Date:
01/01/2011	04/03/2016
Benefit Type: Direct Benefit (Households)	Completed Activity Actual End Date:
National Objective:	Responsible Organization:
Low/Mod	Iberville Parish

Overall	Oct 1 thru Dec 31, 2015	To Date
Total Projected Budget from All Sources	N/A	\$1,500,000.00
Total Budget	\$0.00	\$1,500,000.00
Total Obligated	\$0.00	\$1,500,000.00
Total Funds Drawdown	\$922,229.90	\$1,468,774.14
Program Funds Drawdown	\$922,229.90	\$1,468,774.14
Program Income Drawdown	\$0.00	\$0.00
Program Income Received	\$0.00	\$0.00
Total Funds Expended	\$922,229.90	\$1,468,774.14
City of Baker	\$0.00	\$0.00
Iberville Parish	\$922,229.90	\$1,468,774.14
Match Contributed	\$0.00	\$0.00

Activity Description:

These are funds going to supplement the Iberville Parish Affordable Housign Set - Aside - DRGR Activity 24RHPP1500

Location Description:

Across Iberville Parish, LA

Activity Progress Narrative:

Funding for 120 units with 118 LIHC units and two common area staff units (CASU), 105&606.

Accomplishments Performance Measures

	This Report Period	Cumulative Actual Total / Expected
	Total	Total
# of Properties	118	118/0
Activity funds eligible for DREF	230559	367194/15000



	This Report Period	Cumulative Actual Total / Expected
	Total	Total
# of Housing Units	118	118/0
# of Multifamily Units	118	118/0

	This Report Period			Cumula	Cumulative Actual Total / Expected		
	Low	Mod	Total	Low	Mod	Total	Low/Mod
# of Households	78	40	118	78/0	40/0	118/0	100.00
# Renter Households	78	40	118	78/0	40/0	118/0	100.00

Activity Locations

No Activity Locations found.

Other Funding Sources Budgeted - Detail

No Other Match Funding Sources Found

Other Funding Sources

No Other Funding Sources Found Total Other Funding Sources



Grantee Activity Number:

24PARA2305-St. Gabriel Sewer Expansion-Iberville

Activity Title:

Iberville-St. Gabriel Sewer Expansion-24PARA2305

Activitiy Category:	Activity Status:
Rehabilitation/reconstruction of public facilities	Under Way
Project Number:	Project Title:
3081	Allocation to Parishes
Projected Start Date:	Projected End Date:
04/05/2013	10/29/2016
Benefit Type: Area Benefit (Census)	Completed Activity Actual End Date:
National Objective:	Responsible Organization:
Urgent Need	Iberville Parish

Overall	Oct 1 thru Dec 31, 2015	To Date
Total Projected Budget from All Sources	N/A	\$1,504,415.00
Total Budget	\$0.00	\$1,504,415.00
Total Obligated	\$0.00	\$1,504,415.00
Total Funds Drawdown	\$40,598.50	\$395,693.36
Program Funds Drawdown	\$40,598.50	\$395,693.36
Program Income Drawdown	\$0.00	\$0.00
Program Income Received	\$0.00	\$0.00
Total Funds Expended	\$40,598.50	\$395,693.36
Iberville Parish	\$40,598.50	\$395,693.36
Match Contributed	\$0.00	\$0.00

Activity Description:

During Hurricanes Gustav and Ike, the Sunshine WWTP became nonoperational, however the plant continued to receive wastewater from those drainage basins that still had electrical service for pump stations or had direct gravity flow connection to the treatment plant. As flow reached the plant on the front end, it continued to be routed through the treatment plant, although much of the equipment was inoperative and still discharged out the backend of the plant into Bayou Paul. The effluent was being discharged into the coulee that was at that time suffering from backwater flooding. The circumstances of continued discharge of sewage combined with backwater flooding resulted in sewage effluent being spread over the flooded topography. The situation did not improve until the swamps drained down thereby allowing Bayou Paul to also drain. The construction of a new pump station and force main to discharge directly into the Mississippi River will provide a solution to the unsanitary situation that existed when flooding of the Bayou Paul basin occurs, by rerouting sewage effluent to the Mississippi River.

Location Description:

1697 Besson Lane St. Gabriel, LA

Activity Progress Narrative:

This is for cost for consulting services performed by Manchac Consulting Group.

Accomplishments Performance Measures

	This Report Period	Cumulative Actual Total / Expected	
	Total	Total	
# of Public Facilities	0	0/1	

Beneficiaries Performance Measures

	Beneficiaries - Area Benefit Census Method			
	Low	Mod	Total	Low/Mod
# of Persons	773	417	2510	47.41
LMI%:				47.41

Activity Locations

No Activity Locations found.

Other Funding Sources Budgeted - Detail

No Other Match Funding Sources Found

Other Funding Sources

No Other Funding Sources Found Total Other Funding Sources



24PARA3202 - White Castle Dist - Iberville Iberville - White Castle Dist - 24PARA3202

Activitiy Category:	Activity Status:
Rehabilitation/reconstruction of public facilities	Under Way
Project Number:	Project Title:
3081	Allocation to Parishes
Projected Start Date:	Projected End Date:
11/15/2012	04/29/2016
Benefit Type: Area Benefit (Census)	Completed Activity Actual End Date:
National Objective:	Responsible Organization:
Low/Mod	Iberville Parish

Overall	Oct 1 thru Dec 31, 2015	To Date
Total Projected Budget from All Sources	N/A	\$2,077,695.00
Total Budget	\$0.00	\$2,077,695.00
Total Obligated	\$0.00	\$2,077,695.00
Total Funds Drawdown	\$102,025.68	\$2,075,475.00
Program Funds Drawdown	\$102,025.68	\$2,075,475.00
Program Income Drawdown	\$0.00	\$0.00
Program Income Received	\$0.00	\$0.00
Total Funds Expended	\$102,025.68	\$2,075,475.00
Iberville Parish	\$102,025.68	\$2,075,475.00
Match Contributed	\$0.00	\$0.00

Activity Description:

The scope of the project proposed at the existing White Castle Community Center will involve the addition of a new Porte-Cochère (covered vehicle drop-off) and vestibule. The exterior of the existing will also be refurbished. Exterior lighting will be replaced where necessary, and new lighting will be added as required. Existing doors and windows will be replaced as needed. Paving at the existing building will be replaced as part of the scope of this project. The flooring in the existing building will be replaced. Gymnasium seating will be replaced. Existing restrooms will be refurbished, and new restrooms with showers will be added. A new kitchen will be installed. A new mechanical system will be installed. Electrical and lighting systems will be replaced as needed. New electrical and lighting systems will be provided in areas requiring such service.

Location Description:

White Castle, Iberville Parish, LA

Activity Progress Narrative:

This is for costs for services rendered on this project by Charles Carter, Pan American Engineers, and Fusion Architeture.





Accomplishments Performance Measures

	This Report Period	Cumulative Actual Total / Expected
	Total	Total
# of Public Facilities	0	0/1

Beneficiaries Performance Measures

	Beneficiaries - Area Benefit Census Method			
	Low	Mod	Total	Low/Mod
# of Persons	715	373	1941	56.05

LMI%:	56.05
-------	-------

Activity Locations

No Activity Locations found.

Other Funding Sources Budgeted - Detail

No Other Match Funding Sources Found

Other Funding Sources

No Other Funding Sources Found Total Other Funding Sources



Grantee Activity Number:

24PARA3406-Alligator Bayou Drainage-Iberville

Activity Title:

Iberville-Alligator Bayou Drainage-24PARA3406

Activitiy Category:	Activity Status:
Rehabilitation/reconstruction of public facilities	Under Way
Project Number:	Project Title:
3081	Allocation to Parishes
Projected Start Date:	Projected End Date:
06/30/2014	09/27/2016
Benefit Type: Area Benefit (Census)	Completed Activity Actual End Date:
National Objective:	Responsible Organization:
Urgent Need	Iberville Parish

Overall	Oct 1 thru Dec 31, 2015	To Date
Total Projected Budget from All Sources	N/A	\$2,533,323.30
Total Budget	\$0.00	\$2,533,323.30
Total Obligated	\$0.00	\$2,533,323.30
Total Funds Drawdown	\$45,028.70	\$215,465.67
Program Funds Drawdown	\$45,028.70	\$215,465.67
Program Income Drawdown	\$0.00	\$0.00
Program Income Received	\$0.00	\$0.00
Total Funds Expended	\$45,028.70	\$215,465.67
Iberville Parish	\$45,028.70	\$215,465.67
Match Contributed	\$0.00	\$0.00

Activity Description:

The proposed improvements would consist of erosion protection where Alligator Bayou discharges into Bayou Manchac, demolition of an undersized 8' x 8' box culvert, installation of a double 8' x 8' reinforced concrete box culvert with automatic controlled flood gates and operators, construction of a water access ramp to Alligator Bayou and Bayou Manchac to allow for access for maintenance and clearing of debris from the improvements, and construction of a control tower and related scada communications equipment and auxiliary power generator for operations of scada and automatic gate closure equipment in times of local power outages. The auxiliary power generator would be sized to handle small horsepower motors that drive the gates for lifting and for control panel and scada operation. The generator would be diesel and have a rating of 10 kW.

Location Description:

St. Gabriel, LA

Activity Progress Narrative:

This is for costs for services rendered on this project by Manhac Consulting and ELOS Environmental.



Accomplishments Performance Measures

No Accomplishments Performance Measures

Beneficiaries Performance Measures

	Beneficiari	Beneficiaries - Area Benefit Census Method		
	Low	Mod	Total	Low/Mod
# of Persons	773	417	2510	47.41
LMI%:				47.41

Activity Locations

No Activity Locations found.

Other Funding Sources Budgeted - Detail

No Other Match Funding Sources Found

Other Funding Sources

No Other Funding Sources Found Total Other Funding Sources



24PARA9101 - Hosp Study - Iberville Iberville - Hosp Study - 24PARA9101

Activitiy Category:	Activity Status:
Planning	Under Way
Project Number:	Project Title:
3081	Allocation to Parishes
Projected Start Date:	Projected End Date:
08/24/2010	04/30/2011
Benefit Type: Area Benefit (Census)	Completed Activity Actual End Date:
National Objective:	Responsible Organization:
N/A	Iberville Parish

Overall	Oct 1 thru Dec 31, 2015	To Date
Total Projected Budget from All Sources	N/A	\$140,790.00
Total Budget	(\$31,050.00)	\$140,790.00
Total Obligated	(\$31,050.00)	\$140,790.00
Total Funds Drawdown	\$0.00	\$140,790.00
Program Funds Drawdown	\$0.00	\$140,790.00
Program Income Drawdown	\$0.00	\$0.00
Program Income Received	\$0.00	\$0.00
Total Funds Expended	\$0.00	\$140,790.00
Iberville Parish	\$0.00	\$140,790.00
Match Contributed	\$0.00	\$0.00

Activity Description:

to complete a study for the need for a potential hospital in Iberville Parish

Location Description:

Iberville Parish, LA

Activity Progress Narrative:

Activity in the QPR as a result of obligation/deobligation of funds. No expenditures in the quarter.

Accomplishments Performance Measures

No Accomplishments Performance Measures



	Beneficiaries - Area Benefit Census Method			
	Low	Mod	Total	Low/Mod
# of Persons	8104	4855	29964	43.25
LMI%:				43.25

Activity Locations

No Activity Locations found.

Other Funding Sources Budgeted - Detail

No Other Match Funding Sources Found

Other Funding Sources

No Other Funding Sources Found Total Other Funding Sources





26PARA2301-Kenner Hanson-Jefferson Jefferson-Kenner Hanson-26PARA2301

Activitiy Category:	Activity Status:
Rehabilitation/reconstruction of public facilities	Under Way
Project Number:	Project Title:
3081	Allocation to Parishes
Projected Start Date:	Projected End Date:
03/30/2012	08/26/2018
Benefit Type: Area Benefit (Census)	Completed Activity Actual End Date:
National Objective:	Responsible Organization:
Low/Mod	Jefferson Parish

Overall	Oct 1 thru Dec 31, 2015	To Date
Total Projected Budget from All Sources	N/A	\$809,634.00
Total Budget	\$0.00	\$809,634.00
Total Obligated	\$0.00	\$809,634.00
Total Funds Drawdown	\$6,799.53	\$135,235.50
Program Funds Drawdown	\$6,799.53	\$135,235.50
Program Income Drawdown	\$0.00	\$0.00
Program Income Received	\$0.00	\$0.00
Total Funds Expended	\$6,799.53	\$135,235.50
Jefferson Parish	\$6,799.53	\$135,235.50
Match Contributed	\$0.00	\$0.00

Activity Description:

The purpose of this project is to install a sewer lift station in Kenner, La.

Location Description:

Kenner, La. - Jefferson

Activity Progress Narrative:

Hartman Engineering for engineering and redesign for change of scope approved in Application Amendment #1 and agency coordination and permitting, and services rendered during 100 percent of the bid phase.

Accomplishments Performance Measures

	This Report Period	Cumulative Actual Total / Expected
	Total	Total
# of Public Facilities	0	0/2



	Beneficiaries - Area Benefit Census Method			d
	Low	Mod	Total	Low/Mod
# of Persons	658	360	1525	66.75
LMI%:				66.75

Activity Locations

No Activity Locations found.

Other Funding Sources Budgeted - Detail

No Other Match Funding Sources Found

Other Funding Sources

No Other Funding Sources Found Total Other Funding Sources



26PARA2303-Eastbank Wastewater-Jefferson Jefferson-Eastbank Wastewater-26PARA2303

Activitiy Category:	Activity Status:
Rehabilitation/reconstruction of public facilities	Under Way
Project Number:	Project Title:
3081	Allocation to Parishes
Projected Start Date:	Projected End Date:
06/01/2011	06/12/2018
Benefit Type: Area Benefit (Census)	Completed Activity Actual End Date:
National Objective:	Responsible Organization:
Urgent Need	Jefferson Parish

Overall	Oct 1 thru Dec 31, 2015	To Date
Total Projected Budget from All Sources	N/A	\$4,047,735.54
Total Budget	\$0.00	\$4,047,735.54
Total Obligated	\$0.00	\$4,047,735.54
Total Funds Drawdown	\$19,553.80	\$407,222.65
Program Funds Drawdown	\$19,553.80	\$407,222.65
Program Income Drawdown	\$0.00	\$0.00
Program Income Received	\$0.00	\$0.00
Total Funds Expended	\$19,553.80	\$407,222.65
Jefferson Parish	\$19,553.80	\$407,222.65
Match Contributed	\$0.00	\$0.00

Activity Description:

The Jefferson Parish Council proposes to purchase and install a back-up power generation system at the East Bank Waste Water Treatment Plant in Jefferson, LA. The purchase and installation of the system will allow for the continued operation of the Plant in the event of a power outage such as that experienced during Hurricane Gustav.

Location Description:

Jefferson, La.

Activity Progress Narrative:

HGA for project delivery services rendered during implementation of the preconstruction phase, and URS Corporation for professional services during the bid phase, assisting with the bid advertisement, revising plans and specifications, issuing addenda, attending pre-bid meeting and addressing contractor questions.

Accomplishments Performance Measures

	This Report Period	Cumulative Actual Total / Expected
	Total	Total
# of Public Facilities	0	0/1



	Beneficiaries - Area Benefit Census Method			d
	Low	Mod	Total	Low/Mod
# of Persons	45868	39327	256746	33.18
LMI%:				33.18

Activity Locations

No Activity Locations found.

Other Funding Sources Budgeted - Detail

No Other Match Funding Sources Found

Other Funding Sources

No Other Funding Sources Found Total Other Funding Sources



Grantee Activity Number:

26PARA2306-Westwego Water Facilities-Jefferson

Activity Title:

Jefferson-Westwego Water Facilities-26PARA2306

Activitiy Category:
Construction/reconstruction of water/sewer lines or systems
Project Number:
3081
Projected Start Date:
07/29/2013
Benefit Type: Area Benefit (Census)
National Objective:

Low/Mod

Activity Status: Under Way Project Title: Allocation to Parishes Projected End Date: 06/01/2016 Completed Activity Actual End Date:

Responsible Organization: Jefferson Parish

Overall	Oct 1 thru Dec 31, 2015	To Date
Total Projected Budget from All Sources	N/A	\$1,825,290.00
Total Budget	\$0.00	\$1,825,290.00
Total Obligated	\$0.00	\$1,825,290.00
Total Funds Drawdown	\$252,912.71	\$524,641.60
Program Funds Drawdown	\$252,912.71	\$524,641.60
Program Income Drawdown	\$0.00	\$0.00
Program Income Received	\$0.00	\$0.00
Total Funds Expended	\$252,912.71	\$524,641.60
Jefferson Parish	\$252,912.71	\$524,641.60
Match Contributed	\$0.00	\$0.00

Activity Description:

This project will provide a citywide benefit, which according to the 2010 U.S. Census, has a population of 8,534 persons, all of which are served by the City's water facilities. The City of Westwego consists of three (3) distinct CDP areas (CDP's 27100, 27200, & 27602). The residential population of Westwego resides in CDP's 27100 & 27200; CDP 27602 has developed as a commercial and industrial area, serving traffic on the Mississippi River. In a comprehensive review of 2010 U.S. Census data, it was found that that the City of Westwego has a low-to-moderate income (LMI) population of 5,474 residents, which constitutes a 64.1% LMI percentage.

Location Description:

419 Avenue A, Westwego, LA 70094

Activity Progress Narrative:

HGA for Grant Management services rendered during the Implementation Phase, Ashley Savarino Unlimited Construction for bonds, insurance, permits, mobilization, fencing and signs, and Meyer Engineers for professional services during contractor selection and award, contract execution and coordination between owner and contractor during construction.



Accomplishments Performance Measures

	This Report Period	Cumulative Actual Total / Expected
	Total	Total
# of Public Facilities	0	0/1

Beneficiaries Performance Measures

	Beneficiaries - Area Benefit Census Method			
	Low	Mod	Total	Low/Mod
# of Persons	5941	4431	26600	38.99

LMI%:	38.99
-------	-------

Activity Locations

No Activity Locations found.

Other Funding Sources Budgeted - Detail

No Other Match Funding Sources Found

Other Funding Sources

No Other Funding Sources Found Total Other Funding Sources



Grantee Activity Number:

26PARA3202-Jean Lafitte Auditorium-Jefferson

Activity Title:

Jefferson-Jean Lafitte Auditorium-26PARA3202

Activitiy Category:	Activity Status:
Rehabilitation/reconstruction of public facilities	Under Way
Project Number:	Project Title:
3081	Allocation to Parishes
Projected Start Date:	Projected End Date:
09/30/2011	06/30/2016
Benefit Type: Area Benefit (Census)	Completed Activity Actual End Date:
National Objective:	Responsible Organization:
Urgent Need	Jefferson Parish

Overall	Oct 1 thru Dec 31, 2015	To Date
Total Projected Budget from All Sources	N/A	\$5,714,661.74
Total Budget	\$0.00	\$5,714,661.74
Total Obligated	\$0.00	\$5,714,661.74
Total Funds Drawdown	\$105,753.17	\$4,647,129.87
Program Funds Drawdown	\$105,753.17	\$4,647,129.87
Program Income Drawdown	\$0.00	\$0.00
Program Income Received	\$0.00	\$0.00
Total Funds Expended	\$105,753.17	\$4,647,129.87
Jefferson Parish	\$105,753.17	\$4,647,129.87
Match Contributed	\$0.00	\$0.00

Activity Description:

The purpose of this project is to reconstruct a new multipurpose Auditorium on the same site.

Location Description:

Jean Lafitte, La. - Jefferson

Activity Progress Narrative:

Pete Vicari General Contractor for construction services including: rough carpentry, plumbing, installing column covers and installing the fire suppression system, and Beta Group for testing and inspection services.

Accomplishments Performance Measures

	This Report Period	Cumulative Actual Total / Expected
	Total	Total
# of Public Facilities	0	0/1



	Beneficiaries - Area Benefit Census Method		d	
	Low	Mod	Total	Low/Mod
# of Persons	541	411	2136	44.57
LMI%:				44.57

Activity Locations

No Activity Locations found.

Other Funding Sources Budgeted - Detail

No Other Match Funding Sources Found

Other Funding Sources

No Other Funding Sources Found Total Other Funding Sources



26PARA3423-Jean Lafitte/Vicinity-Jefferson Jefferson-Jean Lafitte/Vicinity-26PARA342

Activitiy Category:	Activity Status:
Construction/reconstruction of water/sewer lines or systems	Under Way
Project Number:	Project Title:
3081	Allocation to Parishes
Projected Start Date:	Projected End Date:
05/30/2012	11/27/2016
Benefit Type: Area Benefit (Census)	Completed Activity Actual End Date:
National Objective:	Responsible Organization:
Urgent Need	Jefferson Parish

Overall	Oct 1 thru Dec 31, 2015	To Date
Total Projected Budget from All Sources	N/A	\$7,954,449.58
Total Budget	\$0.00	\$7,954,449.58
Total Obligated	\$0.00	\$7,954,449.58
Total Funds Drawdown	\$919,905.45	\$5,250,146.40
Program Funds Drawdown	\$919,905.45	\$5,250,146.40
Program Income Drawdown	\$0.00	\$0.00
Program Income Received	\$0.00	\$0.00
Total Funds Expended	\$919,905.45	\$5,250,146.40
Jefferson Parish	\$919,905.45	\$5,250,146.40
Match Contributed	\$0.00	\$0.00

Activity Description:

The purpose of the project is to provide subsurface and enhanced drainage in the Town of Jean Lafitte, Barataria, and Crown Point. The project will be broken down into six (6) sub-projects. These sub-projects include Crown Point Drainage Improvements, LA45 Phase I Drainage Improvements, LA45 Phase II Drainage Improvements, Lafitte Drainage, Lower Lafitte Drainage Improvements, and Perkins Street Drainage Improvements.

Location Description:

Lafitte, Lower Lafitte, Orleans Way Street, LA 45, Perkins Street Jean Lafitte, La. - Jefferson

Activity Progress Narrative:

Meyer Engineers for project representation and other services rendered during construction and one from Command Construction for pavement patching, installing storm drains and laying asphalt. Also for professional services by Meyer Engineers during closeout, and construction of the Northeast Streets portion of the project. Project is 100 percent complete.

Accomplishments Performance Measures

This Report Period

Total

Cumulative Actual Total / Expected Total



	Beneficiaries - Area Benefit Census Method			
	Low	Mod	Total	Low/Mod
# of Persons	541	411	2136	44.57
LMI%:				44.57

Activity Locations

No Activity Locations found.

Other Funding Sources Budgeted - Detail

No Other Match Funding Sources Found

Other Funding Sources

No Other Funding Sources Found Total Other Funding Sources



27PAAD1001-Jefferson Davis Admin Alloc to Jefferson Davis (PAAD)

Activitiy Category:	Activity Status:
Administration	Under Way
Project Number:	Project Title:
3081	Allocation to Parishes
Projected Start Date:	Projected End Date:
01/01/2010	03/28/2016
Benefit Type: N/A	Completed Activity Actual End Date:
National Objective:	Responsible Organization:
N/A	Jefferson Davis Parish Police Jury

Overall	Oct 1 thru Dec 31, 2015	To Date
Total Projected Budget from All Sources	N/A	\$5,000.00
Total Budget	\$0.00	\$5,000.00
Total Obligated	\$0.00	\$5,000.00
Total Funds Drawdown	\$10.18	\$5,000.00
Program Funds Drawdown	\$10.18	\$5,000.00
Program Income Drawdown	\$0.00	\$0.00
Program Income Received	\$0.00	\$0.00
Total Funds Expended	\$10.18	\$5,000.00
Jefferson Davis Parish Police Jury	\$10.18	\$5,000.00
Match Contributed	\$0.00	\$0.00

Activity Description:

Administrative functions of Jefferson Davis Parish

Location Description:

Jefferson Davis Parish

Activity Progress Narrative:

Grant administrative consulting services for the period of August 3, 2015 through August 30, 2015 consisting of financials (preparing/reviewing invoice tracker, general ledger).

Accomplishments Performance Measures

No Accomplishments Performance Measures



No Beneficiaries Performance Measures found.

Activity Locations

No Activity Locations found.

Other Funding Sources Budgeted - Detail

No Other Match Funding Sources Found

Other Funding Sources No Other Funding Sources Found Total Other Funding Sources



Grantee Activity Number:

27PARA3201-Fenton Generator-Jefferson Davis

Activity Title:

Jefferson Davis-Fenton Generator-27PARA3201

Activitiy Category:	Activity Status:
Rehabilitation/reconstruction of public facilities	Under Way
Project Number:	Project Title:
3081	Allocation to Parishes
Projected Start Date:	Projected End Date:
07/01/2013	01/22/2017
Benefit Type: Area Benefit (Census)	Completed Activity Actual End Date:
National Objective:	Responsible Organization:
Low/Mod	Jefferson Davis Parish Police Jury

Overall	Oct 1 thru Dec 31, 2015	To Date
Total Projected Budget from All Sources	N/A	\$44,856.00
Total Budget	\$0.00	\$44,856.00
Total Obligated	\$0.00	\$44,856.00
Total Funds Drawdown	\$1,709.50	\$41,927.00
Program Funds Drawdown	\$1,709.50	\$41,927.00
Program Income Drawdown	\$0.00	\$0.00
Program Income Received	\$0.00	\$0.00
Total Funds Expended	\$1,709.50	\$41,927.00
Jefferson Davis Parish Police Jury	\$1,709.50	\$41,927.00
Match Contributed	\$0.00	\$0.00

Activity Description:

Construction will involve the placement of a reinforced

concrete pad to support a 10 KW diesel powered generator; electrical wiring and controls to connect generator to the Fenton Maintenance Facility electrical service panel. The 10 KW diesel powered generator is equipped with an attached fuel tank to operate the generator.

Location Description:

920 Third Avenue, Fenton, LA 70640

Activity Progress Narrative:

Grant consulting services for the period of June 1, 2015 through August 30, 2015 consisting of financials (preparing/processing request for payments, invoice tracker, and management control cards) as well as, preparing for monitoring visit scheduled.



Accomplishments Performance Measures

	This Report Period	Cumulative Actual Total / Expected
	Total	Total
# of Public Facilities	0	0/1

Beneficiaries Performance Measures

	Beneficiaries - Area Benefit Census Method			
	Low	Mod	Total	Low/Mod
# of Persons	140	72	385	55.06
LMI%:				55.06

Activity Locations

No Activity Locations found.

Other Funding Sources Budgeted - Detail

No Other Match Funding Sources Found

Other Funding Sources

No Other Funding Sources Found Total Other Funding Sources





Grantee Activity Number:

29PARA3202-Golden Meadow Comm Ctr-Lafourche Lafourche-Golden Meadow Comm Ctr-29PARA3202

Activitiy Category:ActRehabilitation/reconstruction of public facilitiesUndProject Number:Pro3081AllowProjected Start Date:Pro12/31/201304/1Benefit Type:CorArea Benefit (Census)Pro

National Objective: Urgent Need

Activity Title:

Activity Status: Under Way Project Title: Allocation to Parishes Projected End Date: 04/18/2017 Completed Activity Actual End Date:

Responsible Organization: Lafourche Parish Council

Overall	Oct 1 thru Dec 31, 2015	To Date
Total Projected Budget from All Sources	N/A	\$580,000.00
Total Budget	\$0.00	\$580,000.00
Total Obligated	\$0.00	\$580,000.00
Total Funds Drawdown	\$219,806.91	\$418,885.59
Program Funds Drawdown	\$219,806.91	\$418,885.59
Program Income Drawdown	\$0.00	\$0.00
Program Income Received	\$0.00	\$0.00
Total Funds Expended	\$219,806.91	\$418,885.59
Lafourche Parish Council	\$219,806.91	\$418,885.59
Match Contributed	\$0.00	\$0.00

Activity Description:

The Lafourche Parish Government, in collaboration with the Town of Golden Meadow, is requesting \$580,000.00 in CDBG Disaster Recovery funding to cover the design and construction costs to expand emergency vehicle parking and enhance municipal emergency operations at the Golden Meadow Multi-Purpose Town Hall and Community Center. The proposed project will consist of:

Construction of an expanded concrete parking area with emergency outdoor lighting for mobilizing multi-agency and first responder vehicles, and

Construction of an approximately 50' x 80' s. f. building to consolidate on-site storage of emergency operating equipment and disaster recovery supplies including operating equipment, portable pumps, generators, and sand bags.

Prior to Hurricanes Gustav and Ike, the Town of Golden Meadow operated its municipal services from a single 1,200 s. f. building, which was damaged during the storms resulting in a failure to function by local officials to immediately mobilize emergency response operations within the community. In November 2010, a new 6,000 S.F. Town Hall including an "Emergency Operations Center" was completed utilizing \$1.8 million in grant and loan assistance from the U. S. Department of Agriculture. The newly constructed Multi-Purpose Center and Town Hall houses most of the city's offices and serves as a critical link for emergency coordination and communication between the Town of Golden Meadow and both parish and state Offices of Emergency Preparedness and Homeland Security during emergency disaster declarations.

The Multi-Purpose Center currently lacks a concrete parking area capable of accommodating parking for emergency vehicles as well as a centralized facility where emergency operating equipment and supplies can be safely stored in preparation and response to future disaster events.



The design and construction of the improvements will be built in conformity with the Louisiana Uniform Construction Codes, ADA handicapped accessibility, and local ordinances and building codes. Upon completion of the project, the improvements will be owned and operated by the Town of Golden Meadow.

Location Description:

107 Jervis Drive, Golden Meadow, La. 70357

Activity Progress Narrative:

This is from HGA for project delivery tasks during construction, M&H Builders for construction services including excavation, fill and grade; termite control, build concrete forms, reinforce steel and install cast-in-place concrete, and from Duplantis Design Group for construction administration and owners representative services.

Accomplishments Performance Measures

	This Report Period	Cumulative Actual Total / Expected
	Total	Total
# of Public Facilities	0	0/1

Beneficiaries Performance Measures

	Beneficiar	Beneficiaries - Area Benefit Census Method		
	Low	Mod	Total	Low/Mod
# of Persons	644	383	2131	48.19
LMI%:				48.19

Activity Locations

No Activity Locations found.

Other Funding Sources Budgeted - Detail

No Other Match Funding Sources Found

Other Funding Sources

No Other Funding Sources Found Total Other Funding Sources



Grantee Activity Number: Activity Title:

29PARA3404 - Dugas Canal - Lafourche Lafourche - Dugas Canal - 29PARA3404

Activitiy Category: Rehabilitation/reconstruction of public facilities Project Number: 3081 Projected Start Date: 01/01/2011 Benefit Type:

Area Benefit (Census)

National Objective: Urgent Need Activity Status: Under Way Project Title: Allocation to Parishes Projected End Date: 07/01/2016 Completed Activity Actual End Date:

Responsible Organization: Lafourche Parish Council

Overall	Oct 1 thru Dec 31, 2015	To Date
Total Projected Budget from All Sources	N/A	\$4,985,000.00
Total Budget	(\$800,000.00)	\$4,985,000.00
Total Obligated	(\$800,000.00)	\$4,985,000.00
Total Funds Drawdown	\$59,056.39	\$567,728.31
Program Funds Drawdown	\$59,056.39	\$567,728.31
Program Income Drawdown	\$0.00	\$0.00
Program Income Received	\$0.00	\$0.00
Total Funds Expended	\$59,056.39	\$567,728.31
Lafourche Parish Council	\$59,056.39	\$567,728.31
Match Contributed	\$0.00	\$0.00

Activity Description:

The Lafourche Parish Government is requesting \$5,785,000.00 in Hurricanes Gustav/Ike CDBG funding to construct the Dugas Canal Project Pump Station and Drainage Infrastructure Improvements, which is located in the northern area of the Parish, just south of the City of Thibodaux.

Location Description:

Thibodeaux, La. - Lafourche

Activity Progress Narrative:

This is from David Waitz Engineering for continued work on construction documents and completion of wetland delineation services for USCOE, DNR and DOTD permitting.

Accomplishments Performance Measures

	This Report Period	Cumulative Actual Total / Expected
	Total	Total
# of Public Facilities	0	0/1



	Beneficiaries	Beneficiaries - Area Benefit Census Method		
	Low	Mod	Total	Low/Mod
# of Persons	4367	2092	13185	48.99
LMI%:				48.99

Activity Locations

No Activity Locations found.

Other Funding Sources Budgeted - Detail

No Other Match Funding Sources Found

Other Funding Sources

No Other Funding Sources Found Total Other Funding Sources



Grantee Activity Number: Activity Title:

29PARA3405 - Pump Stn - Lafourche Lafourche - Pump Stn - 29PARA3405

Activitiy Category:	Α
Rehabilitation/reconstruction of public facilities	Ur
Project Number:	Pi
3081	AI
Projected Start Date:	Pr
01/01/2011	03
Benefit Type: Area Benefit (Census)	Co
National Objective:	R
Urgent Need	La

Activity Status: Under Way Project Title: Allocation to Parishes Projected End Date: 03/28/2016 Completed Activity Actual End Date:

Responsible Organization: Lafourche Parish Council

Overall	Oct 1 thru Dec 31, 2015	To Date
Total Projected Budget from All Sources	N/A	\$3,330,586.61
Total Budget	(\$28,193.39)	\$3,330,586.61
Total Obligated	(\$28,193.39)	\$3,330,586.61
Total Funds Drawdown	(\$0.20)	\$3,330,586.61
Program Funds Drawdown	(\$0.20)	\$3,330,586.61
Program Income Drawdown	\$0.00	\$0.00
Program Income Received	\$0.00	\$0.00
Total Funds Expended	(\$0.20)	\$3,330,586.61
Lafourche Parish Council	(\$0.20)	\$3,330,586.61
Match Contributed	\$0.00	\$0.00

Activity Description:

The Lafourche Parish Government is requesting \$2,345,000.00 to construct improvements to the District 1 and District 2 of District 12 Pump Stations. The planned improvements include the following:District 1 of District 12 Pump Station.

Location Description:

Raceland, La. - Lafourche

Activity Progress Narrative:

Return of grant funds by parish.

Accomplishments Performance Measures

	This Report Period	Cumulative Actual Total / Expected
	Total	Total
# of Public Facilities	0	0/2



	Beneficiaries - Are	Beneficiaries - Area Benefit Census Method		
	Low	Mod	Total	Low/Mod
# of Persons	2128	1493	9724	37.24
LMI%:				37.24

Activity Locations

No Activity Locations found.

Other Funding Sources Budgeted - Detail

No Other Match Funding Sources Found

Other Funding Sources

No Other Funding Sources Found Total Other Funding Sources



Grantee Activity Number:

29PARA3406-Parr/Larose Pump Stations-Lafourche Lafourche-Parr/Larose Pump Stations-29PARA3406

Activity Title:

Activitiy Category:

Rehabilitation/reconstruction of public facilities

Project Number: 3081

- -

Projected Start Date: 06/01/2011

Benefit Type: Area Benefit (Census)

National Objective: Urgent Need Activity Status: Under Way Project Title: Allocation to Parishes Projected End Date: 06/21/2017 Completed Activity Actual End Date:

Responsible Organization: Lafourche Parish Council

Overall	Oct 1 thru Dec 31, 2015	To Date
Total Projected Budget from All Sources	N/A	\$2,499,632.00
Total Budget	\$1,000,000.00	\$2,499,632.00
Total Obligated	\$1,000,000.00	\$2,499,632.00
Total Funds Drawdown	\$0.00	\$156,744.60
Program Funds Drawdown	\$0.00	\$156,744.60
Program Income Drawdown	\$0.00	\$0.00
Program Income Received	\$0.00	\$0.00
Total Funds Expended	\$0.00	\$156,744.60
Lafourche Parish Council	\$0.00	\$156,744.60
Match Contributed	\$0.00	\$0.00

Activity Description:

The purpose of this project is to undertake the construction of infrastructure improvements to eliminate flooding and improve drainage within the Valentine community.

Location Description:

Valentine, La. - Lafourche

Activity Progress Narrative:

Activity in the QPR as a result of obligation/deobligation of funds. No expenditures in the quarter.

Accomplishments Performance Measures

	This Report Period	Cumulative Actual Total / Expected
	Total	Total
# of Public Facilities	0	0/1



	Beneficiaries - Area Benefit Census Method	Beneficiaries - Area Benefit Census Method		
	Low Mod Total	Low/Mod		
# of Persons	104 68 410	41.95		
LMI%:		41.95		

Activity Locations

No Activity Locations found.

Other Funding Sources Budgeted - Detail

No Other Match Funding Sources Found

Other Funding Sources

No Other Funding Sources Found Total Other Funding Sources



32PAAD1001 - Livingston Admin Alloc to Livingston (PAAD)

Activitiy Category:	Activity Status:
Administration	Under Way
Project Number:	Project Title:
3081	Allocation to Parishes
Projected Start Date:	Projected End Date:
03/19/2009	06/21/2017
Benefit Type: N/A	Completed Activity Actual End Date:
National Objective:	Responsible Organization:
N/A	Livingston Parish Council

Overall	Oct 1 thru Dec 31, 2015	To Date
Total Projected Budget from All Sources	N/A	\$56,324.00
Total Budget	\$0.00	\$56,324.00
Total Obligated	\$0.00	\$56,324.00
Total Funds Drawdown	\$2,999.44	\$22,130.22
Program Funds Drawdown	\$2,999.44	\$22,130.22
Program Income Drawdown	\$0.00	\$0.00
Program Income Received	\$0.00	\$0.00
Total Funds Expended	\$2,999.44	\$22,130.22
Livingston Parish Council	\$2,999.44	\$22,130.22
Match Contributed	\$0.00	\$0.00

Activity Description:

Funds for administration of the parish's grant allocation

Location Description:

Livingston Parish, LA

Activity Progress Narrative:

Grant administration time incurred by the grant coordinator and the grants manager.

Accomplishments Performance Measures

No Accomplishments Performance Measures



No Beneficiaries Performance Measures found.

Activity Locations

No Activity Locations found.

Other Funding Sources Budgeted - Detail

No Other Match Funding Sources Found

Other Funding Sources No Other Funding Sources Found Total Other Funding Sources



Grantee Activity Number: Activity Title:

32PARA2101 - Spring Ranch Rd - Livingston Livingston - Spring Ranch Rd - 32PARA2101

Activitiy Category: Construction/reconstruction of streets Project Number: 3081 Projected Start Date: 01/01/2011 Benefit Type: Area Benefit (Census)

National Objective: Urgent Need Activity Status: Under Way Project Title: Allocation to Parishes Projected End Date: 12/31/2016 Completed Activity Actual End Date:

Responsible Organization: Livingston Parish Council

Overall	Oct 1 thru Dec 31, 2015	To Date
Total Projected Budget from All Sources	N/A	\$2,965,545.36
Total Budget	(\$364,322.64)	\$2,965,545.36
Total Obligated	(\$364,322.64)	\$2,965,545.36
Total Funds Drawdown	\$704,758.03	\$2,648,913.19
Program Funds Drawdown	\$704,758.03	\$2,648,913.19
Program Income Drawdown	\$0.00	\$0.00
Program Income Received	\$0.00	\$0.00
Total Funds Expended	\$704,758.03	\$2,648,913.19
Livingston Parish Council	\$704,758.03	\$2,648,913.19
Match Contributed	\$0.00	\$0.00

Activity Description:

This project consist of the improving and widening of Spring Ranch Rd. in Livingston Parish.

Location Description:

Livingston, La.

Activity Progress Narrative:

This is for engineering costs, project delivery, and construction services.

Accomplishments Performance Measures

	This Report Period	Cumulative Actual Total / Expected
	Total	Total
# of Linear miles of Public	0	0/5



	Beneficiarie	Beneficiaries - Area Benefit Census Method		
	Low	Mod	Total	Low/Mod
# of Persons	1269	1190	6538	37.61
				07.04
LMI%:				37.61

Activity Locations

No Activity Locations found.

Other Funding Sources Budgeted - Detail

No Other Match Funding Sources Found

Other Funding Sources

No Other Funding Sources Found Total Other Funding Sources



32PARA2601 - Comm Tower - Livingston Livingston - Comm Tower - 32PARA2601

Activitiy Category:	Activity Sta
Acquisition, construction, reconstruction of public facilities	Under Way
Project Number:	Project Titl
3081	Allocation to
Projected Start Date:	Projected E
01/01/2011	06/21/2017
Benefit Type: Area Benefit (Census)	Completed
National Objective:	Responsib

Urgent Need

Activity Status: Under Way Project Title: Allocation to Parishes Projected End Date: 06/21/2017 Completed Activity Actual End Date:

Responsible Organization: Livingston Parish Council

Overall	Oct 1 thru Dec 31, 2015	To Date	
Total Projected Budget from All Sources	N/A	\$3,548,429.87	
Total Budget	\$516,267.87	\$3,548,429.87	
Total Obligated	\$516,267.87	\$3,548,429.87	
Total Funds Drawdown	\$259,951.70	\$676,472.93	
Program Funds Drawdown	\$259,951.70	\$676,472.93	
Program Income Drawdown	\$0.00	\$0.00	
Program Income Received	\$0.00	\$0.00	
Total Funds Expended	\$259,951.70	\$676,472.93	
Livingston Parish Council	\$259,951.70	\$676,472.93	
Match Contributed	\$0.00	\$0.00	

Activity Description:

The project/activity is to construct a communications tower for Livingston Parish that will include Parish operations, the sheriff, 12 fire parish operations, 7 municipal governments, 911 and room for the Governor's Office of Homeland Security. Lower tower space between 200 and 350 feet would be available to lease to private interests, such as cell phone companies. The proposed communications tower is expected to be at elevation of 800 feet to 1,000 feet depending on the design and specified area of coverage. It will be constructed on land already owned by the parish adjacent to the sheriff's training facility.

Location Description:

Livingston Parish, Louisiana

Activity Progress Narrative:

This is for appraisal and review appraisal fees for the purchase of land for the communications tower, environmental services, project delivery services, and hte land acquisition of 26.138 acres in connection with the Parish's Emergency Response Communication Tower.

Accomplishments Performance Measures

This Report Period

Total

Cumulative Actual Total / Expected Total



	Beneficiaries - A	Beneficiaries - Area Benefit Census Method		
	Low	Mod	Total	Low/Mod
# of Persons	102	50	386	39.38
LMI%:				39.38

Activity Locations

No Activity Locations found.

Other Funding Sources Budgeted - Detail

No Other Match Funding Sources Found

Other Funding Sources

No Other Funding Sources Found Total Other Funding Sources



Grantee Activity Number: Activity Title:

32PARA3401 - Parish Drain - Livingston Livingston - Parish Drain - 32PARA3401

Activitiy Category:	Activity Status:
Rehabilitation/reconstruction of public facilities	Under Way
Project Number:	Project Title:
3081	Allocation to Parishes
Projected Start Date:	Projected End Date:
03/15/2011	03/14/2016
Benefit Type: Area Benefit (Census)	Completed Activity Actual End Date:
National Objective:	Responsible Organization:
Low/Mod	Livingston Parish Council

Overall	Oct 1 thru Dec 31, 2015	To Date
Total Projected Budget from All Sources	N/A	\$4,446,363.77
Total Budget	(\$151,945.23)	\$4,446,363.77
Total Obligated	(\$151,945.23)	\$4,446,363.77
Total Funds Drawdown	\$282,539.24	\$4,437,076.65
Program Funds Drawdown	\$282,539.24	\$4,437,076.65
Program Income Drawdown	\$0.00	\$0.00
Program Income Received	\$0.00	\$0.00
Total Funds Expended	\$282,539.24	\$4,437,076.65
Livingston Parish Council	\$282,539.24	\$4,437,076.65
Match Contributed	\$0.00	\$0.00

Activity Description:

The projects consist of demolition of old wooden piling bridges at various locations in the parish that are low/moderate income neighborhoods/communities.

Location Description:

Livingston, La. - Livingston

Activity Progress Narrative:

This is for the final pay application for the contractor and project delivery services.

	This Report Period	Cumulative Actual Total / Expected
	Total	Total
# of Public Facilities	0	0/1



	Beneficiaries - Area Benefit Census Method		I	
	Low	Mod	Total	Low/Mod
# of Persons	6078	4348	23671	44.05
LMI%:				44.05

Activity Locations

No Activity Locations found.

Other Funding Sources Budgeted - Detail

No Other Match Funding Sources Found

Other Funding Sources

No Other Funding Sources Found Total Other Funding Sources



Grantee Activity Number:

34PARA3401-Staulkinghead Creek Drainage-Morehouse Morehouse-Staulkinghead Creek Drainage-34PARA3401

Activitiy Category:

Activity Title:

Construction/reconstruction of water/sewer lines or systems

Project Number: 3081 Projected Start Date: 12/01/2013

Benefit Type: Area Benefit (Census)

National Objective:

Urgent Need

Activity Status: Under Way Project Title: Allocation to Parishes Projected End Date: 06/30/2016 Completed Activity Actual End Date:

Responsible Organization: Morehouse Parish Police Jury

Overall	Oct 1 thru Dec 31, 2015	To Date
Total Projected Budget from All Sources	N/A	\$361,753.00
Total Budget	\$0.00	\$361,753.00
Total Obligated	\$0.00	\$361,753.00
Total Funds Drawdown	\$4,197.00	\$37,252.00
Program Funds Drawdown	\$4,197.00	\$37,252.00
Program Income Drawdown	\$0.00	\$0.00
Program Income Received	\$0.00	\$0.00
Total Funds Expended	\$4,197.00	\$37,252.00
Morehouse Parish Police Jury	\$4,197.00	\$37,252.00
Match Contributed	\$0.00	\$0.00

Activity Description:

This shall be a drainage project to facilitate drainage in Bastrop and portions of unincorporated Morehouse Parish. Please see the attached map, for the area to be served. The project is all or selected portions of Staulkinghead Creek, which begins just West of LA 3051 and our area of interest ends about Spyke Road. Lateral W-10 flows into Staulkinghead Creek. Staulkinghead Creek is designated as W-9, which is a major drainage channel for the region. Drainage-access easements may be required for construction of berms, access with heavy equipment and shaping.

Location Description:

9404 Carbon Plant Road, Bastrop, LA 71220

Activity Progress Narrative:

The Project Engineer has completed 53.76 percent of the project survey, grade billing item. The cross sections of the channel for width and depth, gathered pipe size information, surveyed size, materials, height and weight of existing culverts, and set Temporary Bench Marks. Preliminary Design Phase is 100 percent. Final Design Phase is



80 percent complete. Survey work 50 percent complete.

Accomplishments Performance Measures

	This Report Period	Cumulative Actual Total / Expecte	
	Total	Total	
# of Linear feet of Public	0	0/15000	

Beneficiaries Performance Measures

	Beneficiaries - Area Benefit Census Method		I	
	Low	Mod	Total	Low/Mod
# of Persons	5599	2380	15085	52.89
LMI%:				52.89

Activity Locations

No Activity Locations found.

Other Funding Sources Budgeted - Detail

No Other Match Funding Sources Found

Other Funding Sources

No Other Funding Sources Found Total Other Funding Sources



37PARA3401-Ouachita H1 Canal-Ouachita Ouachita-Ouachita H1 Canal-37PARA3401

Activitiy Category:	Activity Status:
Rehabilitation/reconstruction of public facilities	Under Way
Project Number:	Project Title:
3081	Allocation to Parishes
Projected Start Date:	Projected End Date:
06/30/2013	06/30/2016
Benefit Type: Area Benefit (Census)	Completed Activity Actual End Date:
National Objective:	Responsible Organization:
Low/Mod	Ouachita Parish Police Jury

Overall	Oct 1 thru Dec 31, 2015	To Date
Total Projected Budget from All Sources	N/A	\$256,311.69
Total Budget	\$0.00	\$256,311.69
Total Obligated	(\$0.31)	\$256,311.69
Total Funds Drawdown	\$0.00	\$256,311.69
Program Funds Drawdown	\$0.00	\$256,311.69
Program Income Drawdown	\$0.00	\$0.00
Program Income Received	\$0.00	\$0.00
Total Funds Expended	\$0.00	\$256,311.69
Ouachita Parish Police Jury	\$0.00	\$256,311.69
Match Contributed	\$0.00	\$0.00

Activity Description:

The H-1 Canal project consists of improvements to an existing canal and its associated tributaries in an area in the northeast quadrant of the parish.

Location Description:

Monroe, La. - Ouachita

Activity Progress Narrative:

Activity in the QPR as a result of obligation/deobligation of funds. No expenditures in the quarter.

	This Report Period	Cumulative Actual Total / Expected
	Total	Total
# of Public Facilities	0	1/1



	Beneficiari	Beneficiaries - Area Benefit Census Method		
	Low	Mod	Total	Low/Mod
# of Persons	19160	7398	49379	53.78
LMI%:				53.78

Activity Locations

No Activity Locations found.

Other Funding Sources Budgeted - Detail

No Other Match Funding Sources Found

Other Funding Sources

No Other Funding Sources Found Total Other Funding Sources



Grantee Activity Number:

37PARA3404-C/Monroe Pumping Station-Ouachita

Activity Title:

Ouachita-C/Monroe Pumping Station-37PARA3404

Activitiy Category:	Activity Status:
Rehabilitation/reconstruction of public facilities	Under Way
Project Number:	Project Title:
3081	Allocation to Parishes
Projected Start Date:	Projected End Date:
09/01/2011	01/22/2017
Benefit Type: Area Benefit (Census)	Completed Activity Actual End Date:
National Objective:	Responsible Organization:
Low/Mod	Ouachita Parish Police Jury

Overall	Oct 1 thru Dec 31, 2015	To Date
Total Projected Budget from All Sources	N/A	\$1,546,197.00
Total Budget	\$0.00	\$1,546,197.00
Total Obligated	\$0.00	\$1,546,197.00
Total Funds Drawdown	\$96,904.26	\$1,393,212.08
Program Funds Drawdown	\$96,904.26	\$1,393,212.08
Program Income Drawdown	\$0.00	\$0.00
Program Income Received	\$0.00	\$0.00
Total Funds Expended	\$96,904.26	\$1,393,212.08
Ouachita Parish Police Jury	\$96,904.26	\$1,393,212.08
Match Contributed	\$0.00	\$0.00

Activity Description:

This project will assist the City of Monroe in Hurricane Recovery efforts by conducting various upgrades to the existing stormwater pumping stations to assist the city drainage during high volume rain events. These improvements will consist of installing new pumps and motors with control equipment, as well as the installation of SCADA equipment and systems for continuous monitoring along with modifications of existing SCADA server, repair of existing generators which are currently inoperable due to inundation by floodwaters, and the purchase and installation of three generators for backup power during periods of power failure.

Location Description:

Monroe, La. - Ouachita

Activity Progress Narrative:

This is from Womack & Sons Construction Group, Inc., for construction services.



Accomplishments Performance Measures

	This Report Period	Cumulative Actual Total / Expected
	Total	Total
# of Public Facilities	0	0/1

Beneficiaries Performance Measures

	Beneficiaries - Area Benefit Census Method			
	Low	Mod	Total	Low/Mod
# of Persons	19160	7398	49379	53.78

Activity Locations

LMI%:

No Activity Locations found.

Other Funding Sources Budgeted - Detail

No Other Match Funding Sources Found

Other Funding Sources

No Other Funding Sources Found Total Other Funding Sources Amount

53.78



Grantee Activity Number:

39PARA1101 - House Rehab LMI - Pointe Coupee

Activity Title:

Point Coupee - House Rehab LMI - 39PARA1101

Activitiy Category:	Activity Status:
Rehabilitation/reconstruction of residential structures	Under Way
Project Number:	Project Title:
3081	Allocation to Parishes
Projected Start Date:	Projected End Date:
06/01/2010	12/01/2016
Benefit Type: Direct Benefit (Households)	Completed Activity Actual End Date:
National Objective:	Responsible Organization:
Low/Mod	Pointe Coupee Parish Police Jury

Overall	Oct 1 thru Dec 31, 2015	To Date
Total Projected Budget from All Sources	N/A	\$1,780,196.85
Total Budget	\$0.00	\$1,780,196.85
Total Obligated	\$0.00	\$1,780,196.85
Total Funds Drawdown	\$12,000.00	\$881,943.22
Program Funds Drawdown	\$12,000.00	\$881,943.22
Program Income Drawdown	\$0.00	\$0.00
Program Income Received	\$0.00	\$0.00
Total Funds Expended	\$12,000.00	\$881,943.22
Pointe Coupee Parish Police Jury	\$12,000.00	\$881,943.22
Match Contributed	\$0.00	\$0.00

Activity Description:

Create housing program in Pointe Coupee, LA to assist low/mod residents with house assistance, primarily through roof repair and weatherization against future disasters. The assistance will have the objective to return individuals to decent, safe and sanitary conditions. It is estimated that 25% of the costs will go towards indivdual mitigation measures.

Location Description:

Throughout Pointe Coupee Parish, LA

Activity Progress Narrative:

Funds were expended construction costs in the Minor Repair Program.

Accomplishments Performance Measures

This Report Period Total Cumulative Actual Total / Expected Total



# of Properties	1	90/178
Activity funds eligible for DREF	23391	220486/44562

	This Report Period	Cumulative Actual Total / Expected
	Total	Total
# of Housing Units	1	95/178
# of Singlefamily Units	1	95/178

	т	his Report Period	ł	Cumulative	e Actual Total / E	Expected	
	Low	Mod	Total	Low	Mod	Total	Low/Mod
# of Households	1	0	1	71/0	23/178	95/178	98.95
# Owner Households	1	0	1	71/0	23/178	95/178	98.95

Activity Locations

No Activity Locations found.

Other Funding Sources Budgeted - Detail

No Other Match Funding Sources Found

Other Funding Sources

No Other Funding Sources Found Total Other Funding Sources



Grantee Activity Number:

39PARA1102 - House Rehab UN - Pointe Coupee

Activity Title:

Pointe Coupee - House Rehab UN - 39PARA1102

Activitiy Category:	Activity Status:
Rehabilitation/reconstruction of residential structures	Under Way
Project Number:	Project Title:
3081	Allocation to Parishes
Projected Start Date:	Projected End Date:
03/01/2014	03/01/2016
Benefit Type: Direct Benefit (Households)	Completed Activity Actual End Date:
National Objective:	Responsible Organization:
Urgent Need	Pointe Coupee Parish Police Jury

Overall	Oct 1 thru Dec 31, 2015	To Date
Total Projected Budget from All Sources	N/A	\$102,303.15
Total Budget	\$0.00	\$102,303.15
Total Obligated	\$0.00	\$102,303.15
Total Funds Drawdown	\$0.00	\$24,245.85
Program Funds Drawdown	\$0.00	\$24,245.85
Program Income Drawdown	\$0.00	\$0.00
Program Income Received	\$0.00	\$0.00
Total Funds Expended	\$0.00	\$24,245.95
Pointe Coupee Parish Police Jury	\$0.00	\$24,245.95
Match Contributed	\$0.00	\$0.00

Activity Description:

Create housing program in Pointe Coupee, LA to assist urgent need residents with house assistance, primarily through roof repair and weatherization against future disasters. The assistance will have the objective to return individuals to decent, safe and sanitary conditions. It is estimated that 25% of the costs will go towards indivdual mitigation measures.

Location Description:

Pointe Coupee Parish

Activity Progress Narrative:

In QPR to report performance measures only. No expenditures during the quarter.

Accomplishments Performance Measures

This Report Period

Total

Cumulative Actual Total / Expected Total



# of Properties	0	1/10
Activity funds eligible for DREF	-7003	6061/25575

	This Report Period	Cumulative Actual Total / Expected
	Total	Total
# of Housing Units	0	1/10
# of Singlefamily Units	0	1/10

	This Report Period		Cumulat	Cumulative Actual Total / Expected			
	Low	Mod	Total	Low	Mod	Total	Low/Mod
# of Households	0	0	0	0/0	0/0	1/10	0.00
# Owner Households	0	0	0	0/0	0/0	1/10	0.00

Activity Locations

No Activity Locations found.

Other Funding Sources Budgeted - Detail

No Other Match Funding Sources Found

Other Funding Sources

No Other Funding Sources Found Total Other Funding Sources



Grantee Activity Number:

39PARA1103-Minor Repair Program-Pointe Coupee Pointe Coupee-Minor Repair Program

Activity Title:

Activitiy Category:

Rehabilitation/reconstruction of residential structures

Project Number:

3081

Projected Start Date:

03/10/2015

Benefit Type: Direct Benefit (Households)

National Objective:

Low/Mod

Activity Status: Under Way Project Title: Allocation to Parishes Projected End Date: 12/31/2016 Completed Activity Actual End Date:

Responsible Organization: Pointe Coupee Parish Police Jury

Overall Total Projected Budget from All Sources	Oct 1 thru Dec 31, 2015 N/A	To Date \$950,000.00
Total Budget	\$950,000.00	\$950,000.00
Total Obligated	\$950,000.00	\$950,000.00
Total Funds Drawdown	\$0.00	\$0.00
Program Funds Drawdown	\$0.00	\$0.00
Program Income Drawdown	\$0.00	\$0.00
Program Income Received	\$0.00	\$0.00
Total Funds Expended	\$0.00	\$0.00
Pointe Coupee Parish Police Jury	\$0.00	\$0.00
Match Contributed	\$0.00	\$0.00

Activity Description:

The Pointe Coupee Parish Minor Repair Housing Program (Phase II) has been established to provide assistance to single family homeowners of Pointe Coupee Parish who suffered damage to their home as a result of Hurricane Gustav and/or Ike. The program will concentrate its efforts on minor repairs such as roof repair or replacement, the repair of exterior damage to windows and doors and emergency repairs impacting health and safety.

Location Description:

Pointe Coupee Parish

Activity Progress Narrative:

Activity in the QPR as a result of obligation/deobligation of funds. No expenditures in the quarter.

Accomplishments Performance Measures

This Report Period

Total

Cumulative Actual Total / Expected

Total



# of Housing Units	0	0/150
# of Multifamily Units	0	0/50
# of Singlefamily Units	0	0/100

		This Report Pe	riod	Cumula	tive Actual Tota	I / Expected	
	Low	Mod	Total	Low	Mod	Total	Low/Mod
# of Households	0	0	0	0/150	0/0	0/150	0
# Owner Households	0	0	0	0/100	0/0	0/100	0
# Renter Households	0	0	0	0/50	0/0	0/50	0

Activity Locations

No Activity Locations found.

Other Funding Sources Budgeted - Detail

No Other Match Funding Sources Found

Other Funding Sources

No Other Funding Sources Found Total Other Funding Sources



Grantee Activity Number:

39PARA3401 - Parish-wide Drainage - Pointe Coupee Pointe Coupee - Parish-wide Drainage -39PARA3401

Activitiy Category:

Activity Title:

Construction/reconstruction of water/sewer lines or systems

Project Number: 3081 Projected Start Date: 08/31/2013

Benefit Type: Area Benefit (Census)

National Objective: Low/Mod Activity Status: Under Way Project Title: Allocation to Parishes Projected End Date: 02/18/2017 Completed Activity Actual End Date:

Responsible Organization: Pointe Coupee Parish Police Jury

Overall	Oct 1 thru Dec 31, 2015	To Date
Total Projected Budget from All Sources	N/A	\$6,522,292.29
Total Budget	\$0.00	\$6,522,292.29
Total Obligated	\$0.00	\$6,522,292.29
Total Funds Drawdown	\$25,478.51	\$934,265.51
Program Funds Drawdown	\$25,478.51	\$934,265.51
Program Income Drawdown	\$0.00	\$0.00
Program Income Received	\$0.00	\$0.00
Total Funds Expended	\$25,478.51	\$934,265.51
Pointe Coupee Parish Police Jury	\$25,478.51	\$934,265.51
Match Contributed	\$0.00	\$0.00

Activity Description:

The 15 identified and prioritized projects are as follows:

- 1. Fisher Bayou
- 2. Johnson Canal Pumping Station
- 3. Delta Place Drainage
- 4. Stumpy Bayou
- 5. 7970 & 8854 Island Road
- 6. Lighthouse Canal Bulkhead
- 7. Pecan Acres Subdivision
- 8. Richey and St. Paul Streets
- 9. Frisco Ridge Subdivision
- 10. Portage Canal Slides and Drop pipes 11. Louisiana Highway 411 Drainage
- 12. Louisiana Highway 78 Drainage
- 13. Evelina Street at Railroad
- 14. Canezaro Road Relief
- 15. Waterloo Subdivision (Cook's Landing)

Location Description:

195



Multiple Locations in Pointe Coupee Parish

Activity Progress Narrative:

Bids have been received on six (6) of the fifteen (15) drainage sub-projects. The remaining projects are in the design, permitting, and/or right-of-way acquisition phase.

Accomplishments Performance Measures

	This Report Period	Cumulative Actual Total / Expected
	Total	Total
# of Linear feet of Public	0	0/247522

Beneficiaries Performance Measures

	Beneficiaries - Area Benefit Census Method				
	Low	Mod	Total	Low/Mod	
# of Persons	6307	3455	19019	51.33	
LMI%:				51.33	

Activity Locations

No Activity Locations found.

Other Funding Sources Budgeted - Detail

No Other Match Funding Sources Found

Other Funding Sources

No Other Funding Sources Found Total Other Funding Sources



39PARA9101 - Drain Plan - Pointe Coupee Pointe Coupee - Drain Plan - 39PARA9101

Activitiy Category:	Activity Status:
Planning	Completed
Project Number:	Project Title:
3081	Allocation to Parishes
Projected Start Date:	Projected End Date:
06/01/2010	04/01/2014
Benefit Type: Area Benefit (Census)	Completed Activity Actual End Date:
National Objective:	Responsible Organization:
N/A	Pointe Coupee Parish Police Jury

Overall	Oct 1 thru Dec 31, 2015	To Date
Total Projected Budget from All Sources	N/A	\$310,987.00
Total Budget	\$0.00	\$310,987.00
Total Obligated	\$0.00	\$310,987.00
Total Funds Drawdown	\$0.00	\$310,987.00
Program Funds Drawdown	\$0.00	\$310,987.00
Program Income Drawdown	\$0.00	\$0.00
Program Income Received	\$0.00	\$0.00
Total Funds Expended	\$0.00	\$310,987.00
Pointe Coupee Parish Police Jury	\$0.00	\$310,987.00
Match Contributed	\$0.00	\$0.00

Activity Description:

To create a master drainage plan for the parish of Pointe Coupee.

Location Description:

Point Coupee Parish, LA

Activity Progress Narrative:

In QPR to report performance measures only. No expenditures during the quarter.

	This Report Period	Cumulative Actual Total / Expected
	Total	Total
Activity funds eligible for DREF	3	310987/31098



	Beneficiarie	Beneficiaries - Area Benefit Census Method		
	Low	Mod	Total	Low/Mod
# of Persons	7906	3942	22424	52.84
LMI%:				52.84

Activity Locations

No Activity Locations found.

Other Funding Sources Budgeted - Detail

No Other Match Funding Sources Found

Other Funding Sources

No Other Funding Sources Found Total Other Funding Sources



Grantee Activity Number: Activity Title:

40PARA3301-North Bank-Rapides Rapides-North Bank-40PARA3301

Activitiy Category:	Activity Status:
Rehabilitation/reconstruction of public facilities	Under Way
Project Number:	Project Title:
3081	Allocation to Parishes
Projected Start Date:	Projected End Date:
10/01/2011	03/29/2017
Benefit Type: Area Benefit (Census)	Completed Activity Actual End Date:
National Objective:	Responsible Organization:
Urgent Need	Rapides Parish Police Jury

Overall	Oct 1 thru Dec 31, 2015	To Date
Total Projected Budget from All Sources	N/A	\$2,065,281.00
Total Budget	\$0.00	\$2,065,281.00
Total Obligated	\$0.00	\$1,274,042.00
Total Funds Drawdown	\$303,950.00	\$830,289.50
Program Funds Drawdown	\$303,950.00	\$830,289.50
Program Income Drawdown	\$0.00	\$0.00
Program Income Received	\$0.00	\$0.00
Total Funds Expended	\$303,950.00	\$830,289.50
Rapides Parish Police Jury	\$303,950.00	\$830,289.50
Match Contributed	\$0.00	\$0.00

Activity Description:

The purpose of this project is to construct a Landside Sand Seepage Berm on the 19th Levee District on the North Bank of the Red River.

Location Description:

Rapides Parish

Activity Progress Narrative:

Professional Engineering Services consisting of Basic Services (84 percent Complete), Construction Control Surveys (100 percent Complete), Geotechnical Engineering Investigation Surveys (100 percent Complete), and Construction Periodic Observation (90 percent Complete).

	This Report Period	Cumulative Actual Total / Expected
	Total	Total
# of Public Facilities	0	0/1



	Beneficiaries - Area Benefit Census Method			
	Low	/ Mod	Total	Low/Mod
# of Persons	873	8 835	6212	27.50
LMI%:				27.5

Activity Locations

No Activity Locations found.

Other Funding Sources Budgeted - Detail

No Other Match Funding Sources Found

Other Funding Sources

No Other Funding Sources Found Total Other Funding Sources



40PARA3302-Levee N Bank-Rapides Rapides-Levee N Bank-40PARA3302

Activitiy Category:	Activity Status:
Rehabilitation/reconstruction of public facilities	Under Way
Project Number:	Project Title:
3081	Allocation to Parishes
Projected Start Date:	Projected End Date:
06/01/2011	03/28/2016
Benefit Type: Area Benefit (Census)	Completed Activity Actual End Date:
National Objective:	Responsible Organization:
Urgent Need	Rapides Parish Police Jury

Overall	Oct 1 thru Dec 31, 2015	To Date
Total Projected Budget from All Sources	N/A	\$827,521.50
Total Budget	(\$7,501.50)	\$827,521.50
Total Obligated	(\$7,501.50)	\$827,521.50
Total Funds Drawdown	\$0.00	\$818,891.50
Program Funds Drawdown	\$0.00	\$818,891.50
Program Income Drawdown	\$0.00	\$0.00
Program Income Received	\$0.00	\$0.00
Total Funds Expended	\$0.00	\$818,891.50
Rapides Parish Police Jury	\$0.00	\$818,891.50
Match Contributed	\$0.00	\$0.00

Activity Description:

Rainfall events following Hurricane Gustav created excessive rainfall which resulted in sand boils and sinkholes in the North Bank Levee. This rainfall and damages caused decertification of levees.

Location Description:

Rapides Parish, LA

Activity Progress Narrative:

Activity in the QPR as a result of obligation/deobligation of funds. No expenditures in the quarter.

	This Report Period Cumulative Actual Total	
	Total	Total
# of Public Facilities	0	1/1



	Beneficiaries - Area Benefit Census Method			
	Low	Mod	Total	Low/Mod
# of Persons	6119	4230	27605	37.49
LMI%:				37.49

Activity Locations

No Activity Locations found.

Other Funding Sources Budgeted - Detail

No Other Match Funding Sources Found

Other Funding Sources

No Other Funding Sources Found Total Other Funding Sources



Grantee Activity Number: Activity Title:

40PARA3303-S Bank Levee-Rapides Rapides-S Bank Levee-Rapides

Activitiy Category:	Activity Status:
Rehabilitation/reconstruction of public facilities	Under Way
Project Number:	Project Title:
3081	Allocation to Parishes
Projected Start Date:	Projected End Date:
03/10/2011	06/30/2016
Benefit Type: Area Benefit (Census)	Completed Activity Actual End Date:
National Objective:	Responsible Organization:
Urgent Need	Rapides Parish Police Jury

Overall	Oct 1 thru Dec 31, 2015	To Date
Total Projected Budget from All Sources	N/A	\$6,569,453.65
Total Budget	(\$809,228.35)	\$6,569,453.65
Total Obligated	(\$809,228.35)	\$6,569,453.65
Total Funds Drawdown	\$282,407.00	\$6,441,290.36
Program Funds Drawdown	\$282,407.00	\$6,441,290.36
Program Income Drawdown	\$0.00	\$0.00
Program Income Received	\$0.00	\$0.00
Total Funds Expended	\$282,407.00	\$6,441,290.36
Rapides Parish Police Jury	\$282,407.00	\$6,441,290.36
Match Contributed	\$0.00	\$0.00

Activity Description:

Rainfall events following Hurricane Gustav created excessive rainfall which resulted in sand boils and sinkholes in the South Bank Levee. This rainfall and damages caused decertification of levees.

Location Description:

Rapides Parish, LA

Activity Progress Narrative:

Professional Engineering Services for all work completed from February 21, 2015 through October 23, 2015, and for all work completed from October 24, 2015 through November 20, 2015.

	This Report Period Cumulative Actual Total / I	
	Total	Total
# of Public Facilities	0	0/1



	Beneficiaries - Area Benefit Census Meth	Beneficiaries - Area Benefit Census Method	
	Low Mod Tota	l Low/Mod	
# of Persons	6119 4230 2760	5 37.49	
LMI%:		37.49	

Activity Locations

No Activity Locations found.

Other Funding Sources Budgeted - Detail

No Other Match Funding Sources Found

Other Funding Sources

No Other Funding Sources Found Total Other Funding Sources



40PARA3305 - Spanish Bayou - Rapides Rapides - Spanish Bayou - 40PARA3305

Activitiy Category:	Activity Status:
Dike/dam/stream-river bank repairs	Under Way
Project Number:	Project Title:
3081	Allocation to Parishes
Projected Start Date:	Projected End Date:
06/30/2011	01/22/2017
Benefit Type: Area Benefit (Census)	Completed Activity Actual End Date:
National Objective:	Responsible Organization:
Urgent Need	Rapides Parish Police Jury

Overall Total Projected Budget from All Sources	Oct 1 thru Dec 31, 2015 N/A	To Date \$934,722.00
Total Budget	(\$296,178.00)	\$934,722.00
Total Obligated	(\$296,178.00)	\$934,722.00
Total Funds Drawdown	\$0.00	\$929,147.50
Program Funds Drawdown	\$0.00	\$929,147.50
Program Income Drawdown	\$0.00	\$0.00
Program Income Received	\$0.00	\$0.00
Total Funds Expended	\$0.00	\$929,147.50
Rapides Parish Police Jury	\$0.00	\$929,147.50
Match Contributed	\$0.00	\$0.00

Activity Description:

The purpose of the project is to replace flood gates at Spanish Bayou and replacement of outfall structure at Huffman Creek.

Location Description:

Huffman Creek/Spanish Bayou - Rapides

Activity Progress Narrative:

Activity in the QPR as a result of obligation/deobligation of funds. No expenditures in the quarter.

	This Report Period	Cumulative Actual Total / Expected
	Total	Total
# of Public Facilities	0	0/1



	Beneficiaries - Area Benefit Census Meth	Beneficiaries - Area Benefit Census Method		
	Low Mod Tota	l Low/Mod		
# of Persons	6119 4230 2760	5 37.49		
LMI%:		37.49		

Activity Locations

No Activity Locations found.

Other Funding Sources Budgeted - Detail

No Other Match Funding Sources Found

Other Funding Sources

No Other Funding Sources Found Total Other Funding Sources



46PAAD1001 - St. Helena Admin Alloc to St. Helena (PAAD)

Activitiy Category:	Activity Status:
Administration	Under Way
Project Number:	Project Title:
3081	Allocation to Parishes
Projected Start Date:	Projected End Date:
03/09/2009	03/09/2019
Benefit Type: N/A	Completed Activity Actual End Date:
National Objective:	Responsible Organization:
N/A	St. Helena Parish Police Jury

Overall	Oct 1 thru Dec 31, 2015	To Date
Total Projected Budget from All Sources	N/A	\$17,011.00
Total Budget	\$0.00	\$17,011.00
Total Obligated	\$0.00	\$17,011.00
Total Funds Drawdown	\$4,200.00	\$7,500.00
Program Funds Drawdown	\$4,200.00	\$7,500.00
Program Income Drawdown	\$0.00	\$0.00
Program Income Received	\$0.00	\$0.00
Total Funds Expended	\$4,200.00	\$7,500.00
St. Helena Parish Police Jury	\$4,200.00	\$7,500.00
Match Contributed	\$0.00	\$0.00

Activity Description:

Administrative activities related to running the parish's grant allocation.

Location Description:

St. Helena Parish, LA

Activity Progress Narrative:

Project construction is complete on all projects, which are now in the close-out stage. State Monitoring has taken place.

Accomplishments Performance Measures



No Beneficiaries Performance Measures found.

Activity Locations

No Activity Locations found.

Other Funding Sources Budgeted - Detail

No Other Match Funding Sources Found

Other Funding Sources No Other Funding Sources Found Total Other Funding Sources



Grantee Activity Number: Activity Title:

47PARA2304-Gramercy Wastewater-St. James St. James-Gramercy Wastewater-47PARA2304

Activitiy Category:	Activity Status:
Rehabilitation/reconstruction of public facilities	Under Way
Project Number:	Project Title:
3081	Allocation to Parishes
Projected Start Date:	Projected End Date:
06/01/2011	07/01/2016
Benefit Type: Area Benefit (Census)	Completed Activity Actual End Date:
National Objective:	Responsible Organization:
Urgent Need	St. James Parish

Overall	Oct 1 thru Dec 31, 2015	To Date
Total Projected Budget from All Sources	N/A	\$148,338.00
Total Budget	(\$26,662.00)	\$148,338.00
Total Obligated	(\$26,662.00)	\$148,338.00
Total Funds Drawdown	\$0.00	\$146,098.00
Program Funds Drawdown	\$0.00	\$146,098.00
Program Income Drawdown	\$0.00	\$0.00
Program Income Received	\$0.00	\$0.00
Total Funds Expended	\$0.00	\$146,098.00
St. James Parish	\$0.00	\$146,098.00
Match Contributed	\$0.00	\$0.00

Activity Description:

The project proposes the purchase and installation of an emergency generator at the sewerage treatment plant.

Location Description:

Gramercy, La. - St. James

Activity Progress Narrative:

Activity in the QPR as a result of obligation/deobligation of funds. No expenditures in the quarter.

	This Report Period	Cumulative Actual Total / Expected
	Total	Total
# of Public Facilities	0	0/1



	Beneficiari	Beneficiaries - Area Benefit Census Method		
		Mod	Total	Low/Mod
# of Persons	873	523	3068	45.50
LMI%:				45.5

Activity Locations

No Activity Locations found.

Other Funding Sources Budgeted - Detail

No Other Match Funding Sources Found

Other Funding Sources

No Other Funding Sources Found Total Other Funding Sources



48PAAD1001 - St. John the Baptist Admin Alloc to St. John the Baptist (PAAD)

Activitiy Category:	Activity Status:
Administration	Under Way
Project Number:	Project Title:
3081	Allocation to Parishes
Projected Start Date:	Projected End Date:
03/19/2009	03/19/2019
Benefit Type: N/A	Completed Activity Actual End Date:
National Objective:	Responsible Organization:
N/A	St. John the Baptist Parish

Overall	Oct 1 thru Dec 31, 2015	To Date
Total Projected Budget from All Sources	N/A	\$34,923.00
Total Budget	\$0.00	\$34,923.00
Total Obligated	\$0.00	\$34,923.00
Total Funds Drawdown	\$283.22	\$12,010.60
Program Funds Drawdown	\$283.22	\$12,010.60
Program Income Drawdown	\$0.00	\$0.00
Program Income Received	\$0.00	\$0.00
Total Funds Expended	\$283.22	\$12,010.60
St. John the Baptist Parish	\$283.22	\$12,010.60
Match Contributed	\$0.00	\$0.00

Activity Description:

Administrative activities related to running the parish's grant allocation.

Location Description:

St. John the Baptist Parish, LA

Activity Progress Narrative:

This is from Capital City Press for FONSI advertisements and one invoice from L'Obervateur for publication of FONSI legal notice.

Accomplishments Performance Measures



No Beneficiaries Performance Measures found.

Activity Locations

No Activity Locations found.

Other Funding Sources Budgeted - Detail

No Other Match Funding Sources Found

Other Funding Sources No Other Funding Sources Found Total Other Funding Sources



Activitiy Category: **Activity Status:** Rehabilitation/reconstruction of residential structures Under Way **Project Title: Project Number:** 3081 Allocation to Parishes **Projected Start Date: Projected End Date:** 06/01/2010 07/01/2016 **Completed Activity Actual End Date: Benefit Type: Direct Benefit (Households)** National Objective: **Responsible Organization:** Low/Mod St. John the Baptist Parish

Overall	Oct 1 thru Dec 31, 2015	To Date
Total Projected Budget from All Sources	N/A	\$2,024,240.00
Total Budget	\$0.00	\$2,024,240.00
Total Obligated	\$0.00	\$2,024,240.00
Total Funds Drawdown	\$18,400.00	\$1,505,017.35
Program Funds Drawdown	\$18,400.00	\$1,505,017.35
Program Income Drawdown	\$0.00	\$0.00
Program Income Received	\$0.00	\$0.00
Total Funds Expended	\$18,400.00	\$1,505,017.35
St. John the Baptist Parish	\$18,400.00	\$1,505,017.35
Match Contributed	\$0.00	\$0.00

Activity Description:

This program is designed for the purpose of providing incentive and resources for individual homeowners to repair or rebuild their damaged properties for the purpose of retaining community value and avoiding blight. The program includes elevation and mitigation incentives to assist homeowners rebuild safer, smarter, and stronger. The program includes incentives for green building and energy efficiency. Eligible home repairs could include installation of storm windows, storm doors, storm shutters, etc. It is expected that these home improvements will keep homeowners' properties up to the minimum levels of health and safety during the hurricane season. Through the use of 100% of these funds, the properties assisted will be able to fare better in future storm related disasters. All the properties served by this activity are residential.

Location Description:

Throughout St. John the Baptist Parish, LA

Activity Progress Narrative:

Funds expended were used for project delivery.



Accomplishments Performance Measures

	This Report Period	Cumulative Actual Total / Expected
	Total	Total
# of Properties	0	139/40
Activity funds eligible for DREF	4602	376254/50606

	This Report Period	Cumulative Actual Total / Expected
	Total	Total
# of Housing Units	0	139/40
# of Singlefamily Units	0	139/40

Beneficiaries Performance Measures

		This Report Period		Cumula	Cumulative Actual Total / Expected		
	Low	Mod	Total	Low	Mod	Total	Low/Mod
# of Households	0	0	0	139/0	0/40	139/40	100.00
# Owner Households	0	0	0	139/0	0/40	139/40	100.00

Activity Locations

No Activity Locations found.

Other Funding Sources Budgeted - Detail

No Other Match Funding Sources Found

Other Funding Sources

No Other Funding Sources Found Total Other Funding Sources





48PARA2301-Manhold Rehab-St John the Baptist

Activity Title:

St John the Baptist-Manhold Rehab-48PARA2301

Activitiy Category:	Activity Status:
Planning	Under Way
Project Number:	Project Title:
3081	Allocation to Parishes
Projected Start Date:	Projected End Date:
12/31/2013	12/31/2016
Benefit Type: Area Benefit (Census)	Completed Activity Actual End Date:
National Objective:	Responsible Organization:
Low/Mod	St. John the Baptist Parish

Overall	Oct 1 thru Dec 31, 2015	To Date
Total Projected Budget from All Sources	N/A	\$11,558.69
Total Budget	\$199.69	\$11,558.69
Total Obligated	\$199.69	\$11,558.69
Total Funds Drawdown	\$0.00	\$10,058.69
Program Funds Drawdown	\$0.00	\$10,058.69
Program Income Drawdown	\$0.00	\$0.00
Program Income Received	\$0.00	\$0.00
Total Funds Expended	\$0.00	\$10,058.69
St. John the Baptist Parish	\$0.00	\$10,058.69
Match Contributed	\$0.00	\$0.00

Activity Description:

St. John the Baptist Parish Public Utilities Department will provide the following repairs throughout the Parish:

- Realign and grout castings
- Install seal at casting to structure joint
- Replace frames
- Replace castings
- Repair for easy removal of covers, and clean to fit
- Locate and raise casting to or above grade
- Coat entire manhole with epoxy liner
- Remove defective steps

The referenced repairs will provide clear drainage and prevent deterioration caused by standing water.

Location Description:

St. John the Baptist Parish - 70068

Activity Progress Narrative:

Activity in the QPR as a result of obligation/deobligation of funds. No expenditures in the quarter.

Accomplishments Performance Measures

No Accomplishments Performance Measures

Beneficiaries Performance Measures

	Beneficiarie	Beneficiaries - Area Benefit Census Method		
	Low	Mod	Total	Low/Mod
# of Persons	6153	3380	18776	50.77
LMI%:				50.77

Activity Locations

No Activity Locations found.

Other Funding Sources Budgeted - Detail

No Other Match Funding Sources Found

Other Funding Sources

No Other Funding Sources Found Total Other Funding Sources



48PARA3202-Parish Generators (LMI) -St. John

Activity Title:

St. John - Parish Generators (LMI) - 48PARA3202

Activitiy Category:	Activity Status:
Rehabilitation/reconstruction of public facilities	Under Way
Project Number:	Project Title:
3081	Allocation to Parishes
Projected Start Date:	Projected End Date:
12/01/2012	06/21/2017
Benefit Type: Area Benefit (Census)	Completed Activity Actual End Date:
National Objective:	Responsible Organization:
Low/Mod	St. John the Baptist Parish

Overall	Oct 1 thru Dec 31, 2015	To Date
Total Projected Budget from All Sources	N/A	\$598,900.39
Total Budget	\$28,500.00	\$598,900.39
Total Obligated	\$28,500.00	\$598,900.39
Total Funds Drawdown	\$0.00	\$131,805.89
Program Funds Drawdown	\$0.00	\$131,805.89
Program Income Drawdown	\$0.00	\$0.00
Program Income Received	\$0.00	\$0.00
Total Funds Expended	\$0.00	\$123,781.89
St. John the Baptist Parish	\$0.00	\$123,781.89
Match Contributed	\$0.00	\$0.00

Activity Description:

Eleven permanent generators will be installed throughout the Parish.

Location Description:

St. John the Baptist , LA 70068 2000 Census

Activity Progress Narrative:

Activity in the QPR as a result of obligation/deobligation of funds. No expenditures in the quarter.

Accomplishments Performance Measures

	This Report Period	Cumulative Actual Total / Expected
	Total	Total
# of Public Facilities	0	0/9



	Beneficiaries - Area Benefit Census Method	
	Low Mod Total L	ow/Mod
# of Persons	3914 2382 11622	54.17
LMI%:		54.17

Activity Locations

No Activity Locations found.

Other Funding Sources Budgeted - Detail

No Other Match Funding Sources Found

Other Funding Sources

No Other Funding Sources Found Total Other Funding Sources



Grantee Activity Number: Activity Title:

48PARA3203-Parish Generators (UN)-St. John St. John - Parish Generators (UN) - 48PARA3203

Activitiy Category:	Activity Status:
Rehabilitation/reconstruction of public facilities	Under Way
Project Number:	Project Title:
3081	Allocation to Parishes
Projected Start Date:	Projected End Date:
12/01/2012	06/21/2017
Benefit Type: Area Benefit (Census)	Completed Activity Actual End Date:
National Objective:	Responsible Organization:
Urgent Need	St. John the Baptist Parish

Overall	Oct 1 thru Dec 31, 2015	To Date
Total Projected Budget from All Sources	N/A	\$971,074.38
Total Budget	\$45,000.00	\$971,074.38
Total Obligated	\$45,000.00	\$971,074.38
Total Funds Drawdown	\$20,379.52	\$22,213.52
Program Funds Drawdown	\$20,379.52	\$22,213.52
Program Income Drawdown	\$0.00	\$0.00
Program Income Received	\$0.00	\$0.00
Total Funds Expended	\$20,379.52	\$22,213.52
St. John the Baptist Parish	\$20,379.52	\$22,213.52
Match Contributed	\$0.00	\$0.00

Activity Description:

Eleven permanent generators will be installed throughout the Parish.

Location Description:

St. John the Baptist , LA 70068

Activity Progress Narrative:

Project delivery services during the implementation phase and two invoices from GEC for engineering services to complete 100 percent final design, prepare construction documents, and begin the bidding process.

Accomplishments Performance Measures

No Accomplishments Performance Measures



No Beneficiaries Performance Measures found.

Activity Locations

No Activity Locations found.

Other Funding Sources Budgeted - Detail

No Other Match Funding Sources Found

Other Funding Sources No Other Funding Sources Found Total Other Funding Sources



48PARA3301-Foxwood Levee-St. John the Baptist

Activity Title:

St. John the Baptist-Foxwood Levee-48PARA3301

Activitiy Category:	Activity Status:
Rehabilitation/reconstruction of public facilities	Under Way
Project Number:	Project Title:
3081	Allocation to Parishes
Projected Start Date:	Projected End Date:
06/01/2011	03/10/2016
Benefit Type: Area Benefit (Census)	Completed Activity Actual End Date:
National Objective:	Responsible Organization:
Low/Mod	St. John the Baptist Parish

Overall	Oct 1 thru Dec 31, 2015	To Date
Total Projected Budget from All Sources	N/A	\$2,035,770.00
Total Budget	\$0.00	\$2,035,770.00
Total Obligated	\$0.00	\$2,035,770.00
Total Funds Drawdown	\$1,043,643.17	\$1,498,491.01
Program Funds Drawdown	\$1,043,643.17	\$1,498,491.01
Program Income Drawdown	\$0.00	\$0.00
Program Income Received	\$0.00	\$0.00
Total Funds Expended	\$1,043,643.17	\$1,498,491.01
St. John the Baptist Parish	\$1,043,643.17	\$1,498,491.01
Match Contributed	\$0.00	\$0.00

Activity Description:

The purpose of this project is to construct a levee along the north side of Foxwood Subdivision from the Laplace Plantation Canal to the existing Laplace Park levee, and raise the entrance road leading into the subdivision.

Location Description:

Laplace, La. - St. John the Baptist

Activity Progress Narrative:

Project delivery services throughout the implementation phase from reviewing plans and specs; assisting in review of construction documents; monitoring the bidding and contracting process; and reviewing contractor labor compliance, and for installing the geotextile fabric and levee fill materials, installing drain lines and catch basins, stockpiling equipment for the pump station, and installing part of the wet well.

Accomplishments Performance Measures

This Report Period

Total

Cumulative Actual Total / Expected Total



	Beneficiaries	Beneficiaries - Area Benefit Census Method		
	Low	Mod	Total	Low/Mod
# of Persons	1042	759	3265	55.16
LMI%:				55.16

Activity Locations

No Activity Locations found.

Other Funding Sources Budgeted - Detail

No Other Match Funding Sources Found

Other Funding Sources

No Other Funding Sources Found Total Other Funding Sources



48PARA3401-Canal Clearing-St. John The Baptist

Activity Title:

St. John The Baptist-Canal Clearing-48PARA3401

Activitiy Category:	Activity Status:
Rehabilitation/reconstruction of public facilities	Under Way
Project Number:	Project Title:
3081	Allocation to Parishes
Projected Start Date:	Projected End Date:
03/01/2012	03/10/2016
Benefit Type: Area Benefit (Census)	Completed Activity Actual End Date:
National Objective:	Responsible Organization:
Urgent Need	St. John the Baptist Parish

Overall	Oct 1 thru Dec 31, 2015	To Date
Total Projected Budget from All Sources	N/A	\$946,360.06
Total Budget	\$0.00	\$946,360.06
Total Obligated	\$0.00	\$946,360.06
Total Funds Drawdown	\$3,883.75	\$921,164.47
Program Funds Drawdown	\$3,883.75	\$921,164.47
Program Income Drawdown	\$0.00	\$0.00
Program Income Received	\$0.00	\$0.00
Total Funds Expended	\$3,883.75	\$921,164.47
St. John the Baptist Parish	\$3,883.75	\$921,164.47
Match Contributed	\$0.00	\$0.00

Activity Description:

The purpose of this project is forreshaping the canal banks, bank stabilization where required, removal of accumulated silt and enlarging culverts as necessary.

Location Description:

St. John the Baptist, LA 70068

Activity Progress Narrative:

Project delivery services during project implementation including CDBG compliance, file management and invoice payment.

Accomplishments Performance Measures

	This Report Period	Cumulative Actual Total / Expected
	Total	Total
# of Public Facilities	0	0/1



	Beneficiaries - Area Benefit Census Method			
	Low	Mod	Total	Low/Mod
# of Persons	5980	3791	21147	46.21
LMI%:				46.21

Activity Locations

No Activity Locations found.

Other Funding Sources Budgeted - Detail

No Other Match Funding Sources Found

Other Funding Sources

No Other Funding Sources Found Total Other Funding Sources



Activity Title:

48PARA3602-LaPlace Boat Facil-St. John the Baptist St. John the Baptist-LaPlace Boat Facil-48PARA3602

Activitiy Category:	Activity Status:
Rehabilitation/reconstruction of public facilities	Under Way
Project Number:	Project Title:
3081	Allocation to Parishes
Projected Start Date:	Projected End Date:
12/01/2012	03/10/2016
Benefit Type: Area Benefit (Census)	Completed Activity Actual End Date:
National Objective:	Responsible Organization:
Urgent Need	St. John the Baptist Parish

Overall	Oct 1 thru Dec 31, 2015	To Date
Total Projected Budget from All Sources	N/A	\$378,695.05
Total Budget	\$42,719.05	\$378,695.05
Total Obligated	\$42,719.05	\$378,695.05
Total Funds Drawdown	\$14,163.65	\$56,290.59
Program Funds Drawdown	\$14,163.65	\$56,290.59
Program Income Drawdown	\$0.00	\$0.00
Program Income Received	\$0.00	\$0.00
Total Funds Expended	\$14,163.65	\$56,290.59
St. John the Baptist Parish	\$14,163.65	\$56,290.59
Match Contributed	\$0.00	\$0.00

Activity Description:

The Parish is proposing to replace the existing pier with a longer walking pier that extends over the current rock jetty. No structure presently exists over the jetty; therefore work would consist of installing support pilings, railings and deck boards over the entire length of the rock jetty. The existing channel must be cleared to remove any silt and the final task is to install appropriate channel marking lights for safer boat launch area ingress and egress.

Location Description:

LaPlace, Cambridge Community and Edgard (West Bank) - St. John the Baptist

Activity Progress Narrative:

Project delivery during the preconstruction phase of implementation and one invoice from BKI for engineering services during the preconstruction and bidding phase.



Accomplishments Performance Measures

No Accomplishments Performance Measures

Beneficiaries Performance Measures

	Beneficiaries - Area Benefit Census Method			
	Low	Mod	Total	Low/Mod
# of Persons	6153	3380	18776	50.77
LMI%:				50.77

Activity Locations

No Activity Locations found.

Other Funding Sources Budgeted - Detail

No Other Match Funding Sources Found

Other Funding Sources No Other Funding Sources Found Total Other Funding Sources



48PARA9101 - Land Plan - St. John St. John - Land Plan - 48PARA9101

Activitiy Category:	Activity Status:
Planning	Under Way
Project Number:	Project Title:
3081	Allocation to Parishes
Projected Start Date:	Projected End Date:
06/01/2010	03/28/2016
Benefit Type: Area Benefit (Census)	Completed Activity Actual End Date:
National Objective:	Responsible Organization:
N/A	St. John the Baptist Parish

Overall	Oct 1 thru Dec 31, 2015	To Date
Total Projected Budget from All Sources	N/A	\$399,552.17
Total Budget	\$0.00	\$399,552.17
Total Obligated	\$0.00	\$399,552.17
Total Funds Drawdown	\$0.00	\$399,552.17
Program Funds Drawdown	\$0.00	\$399,552.17
Program Income Drawdown	\$0.00	\$0.00
Program Income Received	\$0.00	\$0.00
Total Funds Expended	\$0.00	\$399,552.17
St. John the Baptist Parish	\$0.00	\$399,552.17
Match Contributed	\$0.00	\$0.00

Activity Description:

To further enhance the parish's land use plan to prepare for future disasters.

Location Description:

St. John the Baptist Parish, LA

Activity Progress Narrative:

In QPR to report performance measures only. No expenditures during the quarter.

Accomplishments Performance Measures

	This Report Period	Cumulative Actual Total / Expected
	Total	Total
Activity funds eligible for DREF	1	399552/39955



No Beneficiaries Performance Measures found.

Activity Locations

No Activity Locations found.

Other Funding Sources Budgeted - Detail

No Other Match Funding Sources Found

Other Funding Sources

No Other Funding Sources Found Total Other Funding Sources



49PAAD1001 - St. Landry Admin Alloc to St. Landry (PAAD)

Activitiy Category:	Activity Status:
Administration	Under Way
Project Number:	Project Title:
3081	Allocation to Parishes
Projected Start Date:	Projected End Date:
03/19/2009	03/19/2019
Benefit Type: N/A	Completed Activity Actual End Date:
National Objective:	Responsible Organization:
N/A	St. Landry Parish

Overall	Oct 1 thru Dec 31, 2015	To Date
Total Projected Budget from All Sources	N/A	\$63,500.00
Total Budget	\$0.00	\$63,500.00
Total Obligated	\$0.00	\$63,500.00
Total Funds Drawdown	\$1,810.75	\$27,814.25
Program Funds Drawdown	\$1,810.75	\$27,814.25
Program Income Drawdown	\$0.00	\$0.00
Program Income Received	\$0.00	\$0.00
Total Funds Expended	\$1,810.75	\$27,814.25
St. Landry Parish	\$1,810.75	\$27,814.25
Match Contributed	\$0.00	\$0.00

Activity Description:

Administrative activities related to running parish grant allocation.

Location Description:

St. Landry Parish, LA

Activity Progress Narrative:

The Parish advertised to procure a CDBG consultant, held two citizen participation public hearings, prepared the Recovery Proposal Form for review, adopted the Recovery Proposal Form on January 20, 2010 and submitted it on January 26, 2010, submitted an amended version on April 29, 2010 and the LRA approved the Recovery Proposal on June 28, 2010. The Parish prepared a Tier III amendment which was approved on February 7, 2012, Tier I Amendments No. 5 & 6, 7 & 8.

Accomplishments Performance Measures

No Accomplishments Performance Measures



No Beneficiaries Performance Measures found.

Activity Locations

No Activity Locations found.

Other Funding Sources Budgeted - Detail

No Other Match Funding Sources Found

Other Funding Sources No Other Funding Sources Found Total Other Funding Sources



Activity Title:

49PARA2606-Multi Agency Training Center-St. Landry St. Landry-Multi Agency Training Center-49PARA2606

Activitiy Category:	Activity Status:
Rehabilitation/reconstruction of public facilities	Under Way
Project Number:	Project Title:
3081	Allocation to Parishes
Projected Start Date:	Projected End Date:
07/01/2013	09/04/2016
Benefit Type: Area Benefit (Census)	Completed Activity Actual End Date:
National Objective:	Responsible Organization:
Low/Mod	St. Landry Parish

Overall	Oct 1 thru Dec 31, 2015	To Date
Total Projected Budget from All Sources	N/A	\$1,608,122.00
Total Budget	\$0.00	\$1,608,122.00
Total Obligated	\$0.00	\$1,608,122.00
Total Funds Drawdown	\$1,000,022.69	\$1,121,437.20
Program Funds Drawdown	\$1,000,022.69	\$1,121,437.20
Program Income Drawdown	\$0.00	\$0.00
Program Income Received	\$0.00	\$0.00
Total Funds Expended	\$1,000,022.69	\$1,121,437.20
St. Landry Parish	\$1,000,022.69	\$1,121,437.20
Match Contributed	\$0.00	\$0.00

Activity Description:

The St. Landry Parish Government is constructing a multi-agency training facility to provide proper training of all of the Parish's firstresponder's agencies, including all fire, police and EMS organizations, as well as Office ofEmergency Preparedness and Office of Homeland Security personnel. The multi-agency trainingfacility will include the following: Driving course, firing range, bum building, water retention pond with fire pump testing platform, four-story fire tower, rail car prop, extrication pad, live fire area, propane field, industrial setting, 18-wheeler prop, canine training, storage/maintenance building.

Location Description:

905 Highway 749 Opelousas, LA 70570

Activity Progress Narrative:

Full application dated 12/17/12; Application approved 12/27/12; ERR Exemption Certificate dated 1/2/12; Morgan Goudeau & Associates procured as engineer, ERR cleared 5/17/13; plans and specifications approved 11/13/13; bids received 12/19/13; Construction is 80 percent complete.



Accomplishments Performance Measures

	This Report Period	Cumulative Actual Total / Expected
	Total	Total
# of Public Facilities	0	0/1

Beneficiaries Performance Measures

	Beneficiaries - Area Benefit Census Method			
	Low	Mod	Total	Low/Mod
# of Persons	23687	12124	68684	52.14
LMI%:				52.14

Activity Locations

No Activity Locations found.

Other Funding Sources Budgeted - Detail

No Other Match Funding Sources Found

Other Funding Sources

No Other Funding Sources Found Total Other Funding Sources



49PARA3204-Hazard Mitigation Match-St. Landry

Activity Title:

St. Landry-Hazard Mitigation Match-49PARA3204

Activitiy Category:	Activity Status:
Rehabilitation/reconstruction of public facilities	Under Way
Project Number:	Project Title:
3081	Allocation to Parishes
Projected Start Date:	Projected End Date:
12/01/2013	12/31/2016
Benefit Type: Area Benefit (Census)	Completed Activity Actual End Date:
National Objective:	Responsible Organization:
Low/Mod	St. Landry Parish

Overall	Oct 1 thru Dec 31, 2015	To Date
Total Projected Budget from All Sources	N/A	\$415,623.00
Total Budget	\$0.00	\$415,623.00
Total Obligated	\$0.00	\$415,623.00
Total Funds Drawdown	\$88,850.92	\$247,895.35
Program Funds Drawdown	\$88,850.92	\$247,895.35
Program Income Drawdown	\$0.00	\$0.00
Program Income Received	\$0.00	\$0.00
Total Funds Expended	\$88,850.92	\$247,895.35
St. Landry Parish	\$88,850.92	\$247,895.35
Match Contributed	\$0.00	\$0.00

Activity Description:

Flooding and high wind related problems (i.e. power outages, downed trees, damaged roofs, broken windows, etc.) existed throughout the Parish. These problems identified numerous failures and the St. Landry Parish Government has been awarded \$1,037,566.00 of federal financial assistance under the FEMA Hazard Mitigation Grant Program (HMGP) to retrofit twenty-six (26) critical facilities in the Parish. The HMGP Program requires a local financial match of twenty-five percent and St. Landry Parish Government desires to utilize CDBG funds under this PIRP Program for this match.

Location Description:

118 S. Court Street Opelousas, LA 70570

Activity Progress Narrative:

Full application dated 2/13/13; Application approved 2/21/13; ERR Exemption Certificate pending; GSE Associates, LLC procured as engineer, ERR cleared 5/24/13; plans and specifications approved 12/11/13; Bids received 2/13/14; construction is underway - 92 percent complete.

Accomplishments Performance Measures

No Accomplishments Performance Measures

Beneficiaries Performance Measures

	Beneficiaries	Beneficiaries - Area Benefit Census Method		
	Low	Mod	Total	Low/Mod
# of Persons	23848	12240	69239	52.12

Activity Locations

LMI%:

No Activity Locations found.

Other Funding Sources Budgeted - Detail

No Other Match Funding Sources Found

Other Funding Sources

No Other Funding Sources Found Total Other Funding Sources Amount

52.12



49PARA3401-Parish Drainage-St. Landry St. Landry-Parish Drainage-49PARA3401

Activitiy Category:	Activity Status:
Rehabilitation/reconstruction of public facilities	Under Way
Project Number:	Project Title:
3081	Allocation to Parishes
Projected Start Date:	Projected End Date:
07/31/2013	07/01/2016
Benefit Type: Area Benefit (Census)	Completed Activity Actual End Date:
National Objective:	Responsible Organization:
Urgent Need	St. Landry Parish

Overall	Oct 1 thru Dec 31, 2015	To Date
Total Projected Budget from All Sources	N/A	\$4,388,992.00
Total Budget	\$0.00	\$4,388,992.00
Total Obligated	\$0.00	\$4,388,992.00
Total Funds Drawdown	\$46,860.17	\$3,510,117.88
Program Funds Drawdown	\$46,860.17	\$3,510,117.88
Program Income Drawdown	\$0.00	\$0.00
Program Income Received	\$0.00	\$0.00
Total Funds Expended	\$46,860.17	\$3,510,117.88
St. Landry Parish	\$46,860.17	\$3,510,117.88
Match Contributed	\$0.00	\$0.00

Activity Description:

This project consist of various types of work to address the failure of the drainage systems throughout portions of the unincorporated areas and in several incorporated areas of St. Landry Parish.

Location Description:

Various Locations St. Landry Parish, LA

Activity Progress Narrative:

Full application dated 11/1/12; Application approved 12/11/12; ERR cleared 3/14/13; Morgan Goudeau and Associates procured as engineer, Project subdivided into seven (7) areas; Area 1 bids received 9/10/13; Area 2 bids received 2/13/14; Area 3 bids received 11/16/13. Area 4 bids received 1/15/14; Area 5 bids received 1/29/14; Area 6 bids received 2/20/14; Area 7 bids received 4/15/14; Area 1 construction is 100 percent complete; Area 2 construction is 100 percent complete; Area 3 construction is 100 percent complete; Area 4 construction is 100 percent complete; Area 5 construction is 100 percent complete; Area 6 construction is 100 percent complete; Area 7 is 95 percent complete.



Accomplishments Performance Measures

	This Report Period	Cumulative Actual Total / Expected
	Total	Total
# of Public Facilities	0	0/1

Beneficiaries Performance Measures

	Beneficiari	Beneficiaries - Area Benefit Census Method		
	Low	Mod	Total	Low/Mod
# of Persons	0	0	30605	0.00
LMI%:				49.67

Activity Locations

No Activity Locations found.

Other Funding Sources Budgeted - Detail

No Other Match Funding Sources Found

Other Funding Sources

No Other Funding Sources Found Total Other Funding Sources



51PARA1101 - Rehab - St. Mary

Grantee Activity Number: Activity Title:

St. Mary - Rehab - 51PARA1101

Activitiy Category:
Rehabilitation/reconstruction of residential structures
Project Number:
3081
Projected Start Date:
01/01/2011
Benefit Type: Direct Benefit (Households)

National Objective: Low/Mod

Activity Status: Under Way Project Title: Allocation to Parishes Projected End Date: 12/31/2016 Completed Activity Actual End Date:

Responsible Organization: St. Mary Parish

Overall	Oct 1 thru Dec 31, 2015	To Date
Total Projected Budget from All Sources	N/A	\$2,731,250.00
Total Budget	\$0.00	\$2,731,250.00
Total Obligated	\$0.00	\$2,731,250.00
Total Funds Drawdown	\$62,193.00	\$426,348.61
Program Funds Drawdown	\$62,193.00	\$426,348.61
Program Income Drawdown	\$0.00	\$0.00
Program Income Received	\$0.00	\$0.00
Total Funds Expended	\$62,193.00	\$426,348.61
St. Mary Parish	\$62,193.00	\$426,348.61
Match Contributed	\$0.00	\$0.00

Activity Description:

Owner occupied housing rehabilitation throughout the parish.

Location Description:

Across St. Mary Parish, LA

Activity Progress Narrative:

Funds expended for project delivery and direct cost.

Accomplishments Performance Measures

	This Report Period	Cumulative Actual Total / Expected
	Total	Total
# of Properties	6	20/270
	This Report Period	Cumulative Actual Total / Expected

237

Total

Total





# of Housing Units	6	20/270
# of Singlefamily Units	6	20/270

	This Report Period		Cumula	Cumulative Actual Total / Expected			
	Low	Mod	Total	Low	Mod	Total	Low/Mod
# of Households	6	0	6	13/0	3/270	20/270	80.00
# Owner Households	6	0	6	13/0	3/270	20/270	80.00

Activity Locations

No Activity Locations found.

Other Funding Sources Budgeted - Detail

No Other Match Funding Sources Found

Other Funding Sources

No Other Funding Sources Found Total Other Funding Sources





51PARA3301-Yellow Bayou/Hanson Canal-St. Mary

Activity Title:

St. Mary-Yellow Bayou/Hanson Canal-51PARA3301

Activitiy Category:	Activity Status:
Rehabilitation/reconstruction of public facilities	Under Way
Project Number:	Project Title:
3081	Allocation to Parishes
Projected Start Date:	Projected End Date:
01/01/2013	06/30/2016
Benefit Type: Area Benefit (Census)	Completed Activity Actual End Date:
National Objective:	Responsible Organization:
Low/Mod	St. Mary Parish

Overall	Oct 1 thru Dec 31, 2015	To Date
Total Projected Budget from All Sources	N/A	\$6,000,000.00
Total Budget	\$0.00	\$6,000,000.00
Total Obligated	\$0.00	\$6,000,000.00
Total Funds Drawdown	\$1,057,009.95	\$5,255,538.67
Program Funds Drawdown	\$1,057,009.95	\$5,255,538.67
Program Income Drawdown	\$0.00	\$0.00
Program Income Received	\$0.00	\$0.00
Total Funds Expended	\$1,057,009.95	\$5,255,538.67
St. Mary Parish	\$1,057,009.95	\$5,255,538.67
Match Contributed	\$0.00	\$0.00

Activity Description:

The

project involves the addition of floodgates at each location and improvements to existing levees. These improvements also addresses the needs outlined in the Parish's mitigation plans for adequete evacuation routes during future floods or hurricanes.

Location Description:

Franklin, La. - St. Mary

Activity Progress Narrative:

Study and Report Phase, Drainage Impact Study, Permitting (USACE & CZM) are complete, Geotechnical Investigation and Topo/Hydrographic Surveys are more than 75 percent complete, the Preliminary Design Phase the Final Design Phase are all complete and plans have been submitted for review and approval. The Environmental Review is complete and was submitted to the State DRU Office on June 19, 2013. Project has been advertised and bids were accepted on April 17, 2014. Contract was awarded, pre-construction conference held and construction is 75 percent complete.

Accomplishments Performance Measures

	This Report Period	Cumulative Actual Total / Expected
	Total	Total
# of Public Facilities	0	0/1

Beneficiaries Performance Measures

	Beneficiaries - Area Benefit Census Method			
	Low	Mod	Total	Low/Mod
# of Persons	1214	260	2302	64.03
LMI%:				64.03

Activity Locations

No Activity Locations found.

Other Funding Sources Budgeted - Detail

No Other Match Funding Sources Found

Other Funding Sources No Other Funding Sources Found Total Other Funding Sources





51PARA3303-Morgan City Levee Improv-St. Mary

Activity Title:

St. Mary-Morgan City Levee Improv-51PARA3303

Activitiy Category:	Activity Status:
Rehabilitation/reconstruction of other non-residential	Under Way
Project Number:	Project Title:
3081	Allocation to Parishes
Projected Start Date:	Projected End Date:
02/28/2014	06/30/2016
Benefit Type: Area Benefit (Census)	Completed Activity Actual End Date:
National Objective:	Responsible Organization:
Low/Mod	St. Mary Parish

Overall	Oct 1 thru Dec 31, 2015	To Date
Total Projected Budget from All Sources	N/A	\$2,501,947.00
Total Budget	\$0.00	\$2,501,947.00
Total Obligated	\$0.00	\$2,501,947.00
Total Funds Drawdown	\$13,341.50	\$382,915.25
Program Funds Drawdown	\$13,341.50	\$382,915.25
Program Income Drawdown	\$0.00	\$0.00
Program Income Received	\$0.00	\$0.00
Total Funds Expended	\$13,341.50	\$382,915.25
St. Mary Parish	\$13,341.50	\$382,915.25
Match Contributed	\$0.00	\$0.00

Activity Description:

It includes funds to address levee enlargement and construction will consist of compacted earthen embankment, aggregate access roadway, seeding, fertilizing, etc. Also included in this project are improvements to Pump Station #8. The work to be performed at pump station #8 will be required because the levee crosses the pump station discharge piping and separates the suction basin from the discharge basin. When the levee is enlarged/widened it will be required to stabilize the levee slopes on each side to prevent sloughing into the suction and discharge basins. Stabilization will be accomplished by using stone/rip-rap, sheet piling and/or lengthening the discharge pipes. The pump station access walkway also ties into the existing levee so it may require relocation to accommodate the levee enlargement.

Location Description:

Hwy 90 E, Morgan City, LA 70380

Activity Progress Narrative:

Environmental Review is complete and was submitted to the State DRU Office on October 11, 2013. Topographic Surveys, Geotechnical Field Sampling and Lab Testing are continuing. Permitting and mitigation are in progress, Preliminary Design has been completed and final design is approximately near completion. Plans and specs have been forwarded for review.



Accomplishments Performance Measures

No Accomplishments Performance Measures

Beneficiaries Performance Measures

	Beneficiaries - Area Benefit Census Method			
	Low	Mod	Total	Low/Mod
# of Persons	76	12	201	43.78
LMI%:				43.78

Activity Locations

No Activity Locations found.

Other Funding Sources Budgeted - Detail

No Other Match Funding Sources Found

Other Funding Sources

No Other Funding Sources Found Total Other Funding Sources



53PARA2101 - Club Deluxe Rd - Tangipahoa Tangipahoa - Club Deluxe Rd - 53PARA2101

Activitiy Category:	Activity Status:
Rehabilitation/reconstruction of public facilities	Under Way
Project Number:	Project Title:
3081	Allocation to Parishes
Projected Start Date:	Projected End Date:
01/01/2011	10/31/2016
Benefit Type: Area Benefit (Census)	Completed Activity Actual End Date:
National Objective:	Responsible Organization:
Urgent Need	Tangipahoa Parish

Overall	Oct 1 thru Dec 31, 2015	To Date
Total Projected Budget from All Sources	N/A	\$4,900,010.00
Total Budget	\$0.00	\$4,900,010.00
Total Obligated	\$0.00	\$4,900,010.00
Total Funds Drawdown	\$43,600.00	\$1,868,995.61
Program Funds Drawdown	\$43,600.00	\$1,868,995.61
Program Income Drawdown	\$0.00	\$0.00
Program Income Received	\$0.00	\$0.00
Total Funds Expended	\$43,600.00	\$1,868,995.61
Tangipahoa Parish	\$43,600.00	\$1,868,995.61
Match Contributed	\$0.00	\$0.00

Activity Description:

The Tangipahoa Parish Council is proposing to make improvements to Club Deluxe Road, south of Hammond, Louisiana.

Location Description:

Amite, La. - Tangipahoa

Activity Progress Narrative:

Professional services in the acquisition of rights of way for Parcel 1-1 from Racetrak Petroleum and for Parcel 4-2 from Snyder Asset Management, for acquisition of Parcel 1-2 and 1-3 and appraisal services on Parcels 1-2 and 4-9, and for the purchase of Lot 4-7.

Accomplishments Performance Measures

	This Report Period	Cumulative Actual Total / Expected		
	Total	Total		
# of Public Facilities	0	0/1		



	Beneficiaries - Area Benefit Census Method			
	Low	Mod	Total	Low/Mod
# of Persons	8170	5438	35603	38.22
LMI%:				38.22

Activity Locations

No Activity Locations found.

Other Funding Sources Budgeted - Detail

No Other Match Funding Sources Found

Other Funding Sources

No Other Funding Sources Found Total Other Funding Sources



55PAAD1001 - Terrebonne Admin Alloc to Terrebonne (PAAD)

Activitiy Category:	Activity Status:
Administration	Under Way
Project Number:	Project Title:
3081	Allocation to Parishes
Projected Start Date:	Projected End Date:
03/19/2009	01/22/2017
Benefit Type: N/A	Completed Activity Actual End Date:
National Objective:	Responsible Organization:
N/A	Terrebonne Parish

Overall	Oct 1 thru Dec 31, 2015	To Date
Total Projected Budget from All Sources	N/A	\$616,351.00
Total Budget	\$0.00	\$616,351.00
Total Obligated	\$0.00	\$616,351.00
Total Funds Drawdown	\$10,477.94	\$518,355.76
Program Funds Drawdown	\$10,477.94	\$518,355.76
Program Income Drawdown	\$0.00	\$0.00
Program Income Received	\$0.00	\$0.00
Total Funds Expended	\$10,477.94	\$518,355.76
Terrebonne Parish	\$10,477.94	\$518,355.76
Match Contributed	\$0.00	\$0.00

Activity Description:

Administrative activities for running parish's grant allocation.

Location Description:

Terrebonne Parish

Activity Progress Narrative:

Administrative costs incurred during August, September, and October 2015, including staff payroll and Postage.

Accomplishments Performance Measures

No Accomplishments Performance Measures



No Beneficiaries Performance Measures found.

Activity Locations

No Activity Locations found.

Other Funding Sources Budgeted - Detail

No Other Match Funding Sources Found

Other Funding Sources No Other Funding Sources Found Total Other Funding Sources



Grantee Activity Number: Activity Title:

55PARA1301 - FTHB - Terrebonne Terrebonne - FTHB - 55PARA1301

Activitiy Category:

Homeownership Assistance to low- and moderate-income

Project Number:

3081

Projected Start Date: 01/01/2010

Benefit Type: Direct Benefit (Households)

National Objective: Low/Mod Activity Status: Under Way Project Title: Allocation to Parishes Projected End Date: 07/01/2016 Completed Activity Actual End Date:

Responsible Organization: Terrebonne Parish

Overall	Oct 1 thru Dec 31, 2015	To Date
Total Projected Budget from All Sources	N/A	\$3,890,000.00
Total Budget	\$0.00	\$3,890,000.00
Total Obligated	\$0.00	\$3,890,000.00
Total Funds Drawdown	\$40,680.58	\$3,808,465.11
Program Funds Drawdown	\$40,680.58	\$3,808,465.11
Program Income Drawdown	\$0.00	\$0.00
Program Income Received	\$0.00	\$0.00
Total Funds Expended	\$40,680.58	\$3,808,465.11
Terrebonne Parish	\$40,680.58	\$3,808,465.11
Match Contributed	\$0.00	\$0.00

Activity Description:

To provide assistance to first-time low/mod homeowners in Terrebonne Parish, LA

Location Description:

Across Terrebonne Parish, LA

Activity Progress Narrative:

Funds were expended for closing cost assistance for one single family residence.

Accomplishments Performance Measures

	This Report Period	Cumulative Actual Total / Expected
	Total	Total
# of Housing Units	1	146/130
# of Singlefamily Units	1	146/130



	This Report Period		Cumulative Actual Total / Expected				
	Low	Mod	Total	Low	Mod	Total	Low/Mod
# of Households	1	0	1	34/0	110/130	146/130	98.63
# Owner Households	1	0	1	34/0	110/130	146/130	98.63

Activity Locations

Address	City	County	State	Zip	Status / Accept
206 Harding Drive	Houma		Louisiana	70364	Match / N

Other Funding Sources Budgeted - Detail

No Other Match Funding Sources Found

Other Funding Sources

No Other Funding Sources Found Total Other Funding Sources



Grantee Activity Number: Activity Title:

55PARA1302 - Home Buyout - Terrebonne Terrebonne - Home Buyout - 55PARA1302

Activitiy Category:	Activity Status:
Acquisition - buyout of residential properties	Under Way
Project Number:	Project Title:
3081	Allocation to Parishes
Projected Start Date:	Projected End Date:
06/01/2010	10/04/2016
Benefit Type: Direct Benefit (Households)	Completed Activity Actual End Date:
National Objective:	Responsible Organization:
Slums and Blight	Terrebonne Parish

Overall	Oct 1 thru Dec 31, 2015	To Date
Total Projected Budget from All Sources	N/A	\$4,604,625.00
Total Budget	\$0.00	\$4,604,625.00
Total Obligated	\$0.00	\$4,604,625.00
Total Funds Drawdown	\$135,864.20	\$4,283,500.08
Program Funds Drawdown	\$135,864.20	\$4,283,500.08
Program Income Drawdown	\$0.00	\$0.00
Program Income Received	\$0.00	\$0.00
Total Funds Expended	\$135,864.20	\$4,283,500.08
Terrebonne Parish	\$135,864.20	\$4,283,500.08
Match Contributed	\$0.00	\$0.00

Activity Description:

To provide buyout assistance to homeowners who live in areas that are constantly flooding in Terrebonne Parish, LA

Location Description:

Throughout Terrebonne Parish, LA

Activity Progress Narrative:

Funds expended for project delivery and purchasing a home.

Accomplishments Performance Measures

	This Report Period	Cumulative Actual Total / Expected
	Total	Total
# of Properties	1	16/188
Activity funds eligible for DREF	-922141	1070875/1151



	This Report Period	Cumulative Actual Total / Expected
	Total	Total
# of Housing Units	1	23/188
# of Singlefamily Units	1	23/188

	This Report Period		Cumulative Actual Total / Expected				
	Low	Mod	Total	Low	Mod	Total	Low/Mod
# of Households	1	0	1	1/0	0/188	16/188	6.25
# Owner Households	1	0	1	1/0	0/188	16/188	6.25

Activity Locations

No Activity Locations found.

Other Funding Sources Budgeted - Detail

No Other Match Funding Sources Found

Other Funding Sources

No Other Funding Sources Found Total Other Funding Sources



Activity Title:

55PARA2102-Falgout Canal/Pontoon Bridge-Terrebonne Terrebonne-Falgout Canal/Pontoon Bridge-55PARA2102

Activitiy Category:	Activity Status:
Rehabilitation/reconstruction of public facilities	Under Way
Project Number:	Project Title:
3081	Allocation to Parishes
Projected Start Date:	Projected End Date:
12/31/2012	06/29/2016
Benefit Type: Area Benefit (Census)	Completed Activity Actual End Date:
National Objective:	Responsible Organization:
Low/Mod	Terrebonne Parish

Overall	Oct 1 thru Dec 31, 2015	To Date
Total Projected Budget from All Sources	N/A	\$3,629,030.00
Total Budget	\$0.00	\$3,629,030.00
Total Obligated	\$0.00	\$3,629,030.00
Total Funds Drawdown	\$26,815.56	\$255,986.13
Program Funds Drawdown	\$26,815.56	\$255,986.13
Program Income Drawdown	\$0.00	\$0.00
Program Income Received	\$0.00	\$0.00
Total Funds Expended	\$26,815.56	\$255,986.13
Terrebonne Parish	\$26,815.56	\$255,986.13
Match Contributed	\$0.00	\$0.00

Activity Description:

The proposed project will include the replacement of the pontoon barge bridge, bridge tender house, and winch. A new electrical system and bumper pile clusters will also be installed.

Location Description:

Montegut, Cocodrie, Dulac, and Theriot, La. - Terrebonne

Activity Progress Narrative:

Engineering services performed during August, September, and October, including Basic Services - Final Design, Bidding, and Construction Administration, and Additional Services - Utility Coordination, Winching System Coordination and Reimbursable Expenses.

Accomplishments Performance Measures

This Report Period	
Total	

Cumulative Actual Total / Expected Total



	Beneficiarie	Beneficiaries - Area Benefit Census Method			
	Low	Mod	Total	Low/Mod	
# of Persons	19545	11152	73123	41.98	
LMI%:				41.98	

Activity Locations

No Activity Locations found.

Other Funding Sources Budgeted - Detail

No Other Match Funding Sources Found

Other Funding Sources

No Other Funding Sources Found Total Other Funding Sources Amount



252



55PARA2301-TGMC Waterworks-Terrebonne Terrebonne-TGMC Waterworks-55PARA2301

Activitiy Category:	Activity Status:
Rehabilitation/reconstruction of public facilities	Under Way
Project Number:	Project Title:
3081	Allocation to Parishes
Projected Start Date:	Projected End Date:
05/31/2011	07/01/2016
Benefit Type: Area Benefit (Census)	Completed Activity Actual End Date:
National Objective:	Responsible Organization:
Low/Mod	Terrebonne Parish

Overall	Oct 1 thru Dec 31, 2015	To Date
Total Projected Budget from All Sources	N/A	\$980,000.00
Total Budget	\$0.00	\$980,000.00
Total Obligated	\$0.00	\$980,000.00
Total Funds Drawdown	\$1,261.90	\$879,022.24
Program Funds Drawdown	\$1,261.90	\$879,022.24
Program Income Drawdown	\$0.00	\$0.00
Program Income Received	\$0.00	\$0.00
Total Funds Expended	\$1,261.90	\$879,022.24
Terrebonne Parish	\$1,261.90	\$879,022.24
Match Contributed	\$0.00	\$0.00

Activity Description:

The project is the installation of mainline water valves in order to isolate the existing water main serving the Terrebonne General Medical Center(TGMC).

Location Description:

Houma, La. - Terrebonne

Activity Progress Narrative:

Engineering Fees paid by Consolidated Waterworks District No. 1 for this project.

	This Report Period	Cumulative Actual Total / Expected
	Total	Total
# of Public Facilities	0	0/1



	Beneficiaries - Area Benefit Census Method			
	Low	/ Mod	Total	Low/Mod
# of Persons	1684	558	4736	47.34
LMI%:				51.08

Activity Locations

No Activity Locations found.

Other Funding Sources Budgeted - Detail

No Other Match Funding Sources Found

Other Funding Sources

No Other Funding Sources Found Total Other Funding Sources



55PARA2302-Gray Facility-Terrebonne Terrebonne-Gray Facility-55PARA2302

Activitiy Category:	Activity Status:
Rehabilitation/reconstruction of public facilities	Under Way
Project Number:	Project Title:
3081	Allocation to Parishes
Projected Start Date:	Projected End Date:
06/03/2011	06/21/2017
Benefit Type: Area Benefit (Census)	Completed Activity Actual End Date:
National Objective:	Responsible Organization:
Low/Mod	Terrebonne Parish

Overall	Oct 1 thru Dec 31, 2015	To Date
Total Projected Budget from All Sources	N/A	\$2,655,420.48
Total Budget	\$0.00	\$2,655,420.48
Total Obligated	\$0.00	\$2,655,420.48
Total Funds Drawdown	\$643,867.02	\$1,454,256.25
Program Funds Drawdown	\$643,867.02	\$1,454,256.25
Program Income Drawdown	\$0.00	\$0.00
Program Income Received	\$0.00	\$0.00
Total Funds Expended	\$643,867.02	\$1,454,256.25
Terrebonne Parish	\$643,867.02	\$1,454,256.25
Match Contributed	\$0.00	\$0.00

Activity Description:

The proposed project primarily serves as a sewerage function, and to protect from contaminated environmental conditions from improperly maintained sewerage systems.

Location Description:

Gray, La. - Terrebonne

Activity Progress Narrative:

LA Contracting for construction work completed from 8/27/2015 - 10/31/2015.

	This Report Period Cumulative Actual Total / Expe	
	Total	Total
# of Public Facilities	0	0/1



	Beneficiaries - Area Benefit Census Method			
	Low	Mod	Total	Low/Mod
# of Persons	843	509	2613	51.74
LMI%:				51.74

Activity Locations

No Activity Locations found.

Other Funding Sources Budgeted - Detail

No Other Match Funding Sources Found

Other Funding Sources

No Other Funding Sources Found Total Other Funding Sources



55PARA3201-Juvenile Facility-Terrebonne Terrebonne-Juvenile Facility-55PARA3201

Activitiy Category:	Activity Status:
Rehabilitation/reconstruction of public facilities	Under Way
Project Number:	Project Title:
3081	Allocation to Parishes
Projected Start Date:	Projected End Date:
06/01/2011	06/30/2016
Benefit Type: Area Benefit (Census)	Completed Activity Actual End Date:
National Objective:	Responsible Organization:
Urgent Need	Terrebonne Parish

Overall	Oct 1 thru Dec 31, 2015	To Date
Total Projected Budget from All Sources	N/A	\$10,265,108.20
Total Budget	\$0.00	\$10,265,108.20
Total Obligated	\$0.00	\$10,265,108.20
Total Funds Drawdown	\$2,219,216.36	\$8,948,544.26
Program Funds Drawdown	\$2,219,216.36	\$8,948,544.26
Program Income Drawdown	\$0.00	\$0.00
Program Income Received	\$0.00	\$0.00
Total Funds Expended	\$2,219,216.36	\$8,948,544.26
Terrebonne Parish	\$2,219,216.36	\$8,948,544.26
Match Contributed	\$0.00	\$0.00

Activity Description:

The purpose of the project is to construct a new Juvenile Detention Facility that will provide for continuous operation that will not impose on other Governmental Functions during time of emergency.

Location Description:

Terrebonne Parish

Activity Progress Narrative:

Thompson Construction Company and Duplantis Design Group invoices for construction work completed through September 25/2015 and October 26,2015.

	This Report Period Cumulative Actual Total / Expect	
	Total	Total
# of Public Facilities	0	0/1



	Beneficiaries - Area Benefit Census Method		
	Low	Mod Tota	al Low/Mod
# of Persons	9362 6	6120 3692	6 41.93
LMI%:			41.93
LIVII 70.			41.93

Activity Locations

No Activity Locations found.

Other Funding Sources Budgeted - Detail

No Other Match Funding Sources Found

Other Funding Sources

No Other Funding Sources Found Total Other Funding Sources



55PARA3202-Animal Shelter-Terrebonne Terrebonne-Animal Shelter-55PARA3202

Activitiy Category:	Activity Status:
Rehabilitation/reconstruction of public facilities	Under Way
Project Number:	Project Title:
3081	Allocation to Parishes
Projected Start Date:	Projected End Date:
12/31/2013	12/31/2016
Benefit Type: Area Benefit (Census)	Completed Activity Actual End Date:
National Objective:	Responsible Organization:
Low/Mod	Terrebonne Parish

Overall	Oct 1 thru Dec 31, 2015	To Date
Total Projected Budget from All Sources	N/A	\$0.00
Total Budget	(\$1,000,000.00)	\$0.00
Total Obligated	(\$1,000,000.00)	\$0.00
Total Funds Drawdown	\$0.00	\$0.00
Program Funds Drawdown	\$0.00	\$0.00
Program Income Drawdown	\$0.00	\$0.00
Program Income Received	\$0.00	\$0.00
Total Funds Expended	\$0.00	\$0.00
Terrebonne Parish	\$0.00	\$0.00
Match Contributed	\$0.00	\$0.00

Activity Description:

Terrebonne Parish proposes to construct a new Animal Shelter facility that will provide for continuous operation that will not impose on other government functions during times of emergency. The proposed location will reside in the northern part of Terrebonne Parish with close proximity to Highway 24/90 and therefore, will have a higher flood elevation. The Terrebonne Parish Administration has acquired and allocated land to build this facility.

Location Description:

Proximity to Highway 24/90 Corridor, Gray, LA 70359

Activity Progress Narrative:

Activity in the QPR as a result of obligation/deobligation of funds. No expenditures in the quarter.

Accomplishments Performance Measures

This Report Period Total Cumulative Actual Total / Expected Total

10



	Beneficiaries - Area Benefit Census Method			
	Low	Mod	Total	Low/Mod
# of Persons	194	311	1094	46.16
LMI%:				54.43

Activity Locations

No Activity Locations found.

Other Funding Sources Budgeted - Detail

No Other Match Funding Sources Found

Other Funding Sources

No Other Funding Sources Found Total Other Funding Sources





55PARA3203-DPW Admin Bldg-Terrebonne Terrebonne-DPW Admin Bldg-55PARA3203

Activitiy Category:	Activity Status:
Rehabilitation/reconstruction of public facilities	Under Way
Project Number:	Project Title:
3081	Allocation to Parishes
Projected Start Date:	Projected End Date:
12/31/2013	04/15/2018
Benefit Type: Area Benefit (Census)	Completed Activity Actual End Date:
National Objective:	Responsible Organization:
Low/Mod	Terrebonne Parish

Overall	Oct 1 thru Dec 31, 2015	To Date
Total Projected Budget from All Sources	N/A	\$5,540,340.66
Total Budget	\$0.00	\$5,540,340.66
Total Obligated	\$0.00	\$5,540,340.66
Total Funds Drawdown	\$461,613.45	\$4,094,978.06
Program Funds Drawdown	\$461,613.45	\$4,094,978.06
Program Income Drawdown	\$0.00	\$0.00
Program Income Received	\$0.00	\$0.00
Total Funds Expended	\$461,613.45	\$4,094,978.06
Terrebonne Parish	\$461,613.45	\$4,094,978.06
Match Contributed	\$0.00	\$0.00

Activity Description:

Terrebonne Parish proposes to construct a new Public Works Facility that will provide for continuous operation that will not impose on other Governmental Functions during times of emergency. The proposed location will reside in the Northern part of Terrebonne Parish with proximity to Highway 24/90 corridor, therefore having a higher flood elevation.

Location Description:

Promixity to Highway 24/90 Corridor, Gray, LA 70359

Activity Progress Narrative:

B.E.T. Construction Company and Duplantis Design Group invoices for construction work completed through 8/31/2015 and 10/19/2015.

	This Report Period	Cumulative Actual Total / Expected
	Total	Total
# of Public Facilities	0	0/1



	Beneficiari	Beneficiaries - Area Benefit Census Method		
	Low	Mod	Total	Low/Mod
# of Persons	194	311	1094	46.16
LMI%:				54.43

Activity Locations

No Activity Locations found.

Other Funding Sources Budgeted - Detail

No Other Match Funding Sources Found

Other Funding Sources

No Other Funding Sources Found Total Other Funding Sources



Grantee Activity Number:

Activity Title:

Activitiy Category:

Dike/dam/stream-river bank repairs

Project Number:

3081

Projected Start Date: 06/01/2010

Benefit Type: Area Benefit (Census)

National Objective:

55PARA3301 - Levee - Upper Dularge E -Terrebonne Terrebonne - Levee - Upper Dularge E -55PARA3301

> Activity Status: Under Way Project Title: Allocation to Parishes Projected End Date: 03/16/2018 Completed Activity Actual End Date:

Responsible Organization: Terrebonne Parish

Overall	Oct 1 thru Dec 31, 2015	To Date
Total Projected Budget from All Sources	N/A	\$19,799,947.00
Total Budget	\$0.00	\$19,799,947.00
Total Obligated	\$0.00	\$19,799,947.00
Total Funds Drawdown	\$1,918.00	\$373,807.34
Program Funds Drawdown	\$1,918.00	\$373,807.34
Program Income Drawdown	\$0.00	\$0.00
Program Income Received	\$0.00	\$0.00
Total Funds Expended	\$1,918.00	\$373,807.34
Terrebonne Parish	\$1,918.00	\$373,807.34
Match Contributed	\$0.00	\$0.00

Activity Description:

Provides for drainage and flood protection for residents and their homes of Theriot in Terrebonne Parish The specific purpose of each of this project is to reduce the risk of flooding in the newly protected areas. This will be accomplished either through raising levee elevations, improving pumping capacity, or some combination of the two. Raising levee elevations improves the protection of the areas against storm surge and tidal inundation. Improved pumping capacity reduces the risk of flooding from rainfall within the levees.

Through analysis of the beneficiary area; parcels, addresses and aerial imagery were loaded into a map document. Addresses were selected using the study areas and were queried for property types – public, commercial, and residential. The parcel layer for this study was queried to locate adjudicated properties and aerial imagery was used to examine the adjudicated properties for the presence of a structure.

The results of the study showed that 98% of the structures within the benefitting area are residential.

Location Description:

Terrebonne Parish, LA

Activity Progress Narrative:

Engineering services performed during the service dates indicated, including Basic Services - Final Design and Additional Services - CDBG Application and Grant Management.

Accomplishments Performance Measures

	This Report Period	Cumulative Actual Total / Expected
	Total	Total
# of Linear miles of Public	0	0/5
Activity funds eligible for DREF	1921	373807/19799

Beneficiaries Performance Measures

	Beneficiari	Beneficiaries - Area Benefit Census Method		
	Low	Mod	Total	Low/Mod
# of Persons	1104	541	3787	43.44
LMI%:				52.9

Activity Locations

No Activity Locations found.

Other Funding Sources Budgeted - Detail

No Other Match Funding Sources Found

Other Funding Sources

No Other Funding Sources Found Total Other Funding Sources



55PARA3303 - Suzie Canal N - Terrebonne Terrebonne - Suzie Canal N - 55PARA3303

Activitiy Category:	Activity Status:
Dike/dam/stream-river bank repairs	Under Way
Project Number:	Project Title:
3081	Allocation to Parishes
Projected Start Date:	Projected End Date:
08/17/2011	12/31/2016
Benefit Type: Area Benefit (Census)	Completed Activity Actual End Date:
National Objective:	Responsible Organization:
Low/Mod	Terrebonne Parish

Overall	Oct 1 thru Dec 31, 2015	To Date
Total Projected Budget from All Sources	N/A	\$2,257,096.72
Total Budget	\$0.00	\$2,257,096.72
Total Obligated	\$0.00	\$2,257,096.72
Total Funds Drawdown	\$1,041,929.65	\$1,471,600.00
Program Funds Drawdown	\$1,041,929.65	\$1,471,600.00
Program Income Drawdown	\$0.00	\$0.00
Program Income Received	\$0.00	\$0.00
Total Funds Expended	\$1,041,929.65	\$1,471,600.00
Terrebonne Parish	\$1,041,929.65	\$1,471,600.00
Match Contributed	\$0.00	\$0.00

Activity Description:

The proposed project is to construct approximately 13,000 linear feet of levee and necessary appurtenances to provide forced drainage and tidal/tropical storm flood protection between northern boundary of Cane Break subdivision to the community of Bobtown.

Location Description:

Bobtown, La. - Terrebonne

Activity Progress Narrative:

Engineering services performed during the period, including: Basic Services - Final Design and Additional Services - Geotechnical Coordination, Land Acquisition Coordination/Plat Preparation, Permitting & EV Assessment.

	This Report Period	Cumulative Actual Total / Expected
	Total	Total
# of Public Facilities	0	0/1
# of Linear feet of Public	0	0/13000



	Beneficiari	Beneficiaries - Area Benefit Census Method		
	Low	Mod	Total	Low/Mod
# of Persons	349	174	871	60.05
LMI%:				60.05

Activity Locations

No Activity Locations found.

Other Funding Sources Budgeted - Detail

No Other Match Funding Sources Found

Other Funding Sources

No Other Funding Sources Found Total Other Funding Sources



55PARA3305 - Ash North Levee - Terrebonne Terrebonne - Ash North Levee - 55PARA3305

Activitiy Category:	Activity Status:
Dike/dam/stream-river bank repairs	Under Way
Project Number:	Project Title:
3081	Allocation to Parishes
Projected Start Date:	Projected End Date:
04/21/2011	04/12/2016
Benefit Type: Area Benefit (Census)	Completed Activity Actual End Date:
National Objective:	Responsible Organization:
Low/Mod	Terrebonne Parish

Overall	Oct 1 thru Dec 31, 2015	To Date
Total Projected Budget from All Sources	N/A	\$3,050,409.40
Total Budget	\$0.00	\$3,050,409.40
Total Obligated	\$0.00	\$3,050,409.40
Total Funds Drawdown	\$0.00	\$2,634,981.54
Program Funds Drawdown	\$0.00	\$2,634,981.54
Program Income Drawdown	\$0.00	\$0.00
Program Income Received	\$0.00	\$0.00
Total Funds Expended	\$0.00	\$2,634,981.54
Terrebonne Parish	\$0.00	\$2,634,981.54
Match Contributed	\$0.00	\$0.00

Activity Description:

Construction of approximatley 5,940 linear feet of earthen levee to a crown elevation of +8.0' to provide maximum flood protection.

Location Description:

East Houma Surge Levee to Ashland Landfill Road, Houma, Terrebonne Parish, LA

Activity Progress Narrative:

In QPR to report performance measures only. No expenditures during the quarter.

	This Report Period	Cumulative Actual Total / Expected
	Total	Total
# of Linear feet of Public	0	0/5940
Activity funds eligible for DREF	2634982	2634982/3050



	Beneficiaries - Area Benefit Census Method			
	Low	Mod	Total	Low/Mod
# of Persons	0	56	508	11.02
LMI%:				61.38

Activity Locations

No Activity Locations found.

Other Funding Sources Budgeted - Detail

No Other Match Funding Sources Found

Other Funding Sources

No Other Funding Sources Found Total Other Funding Sources



55PARA3306 - Levee - Ward 7 - Terrebonne Terrebonne - Levee - Ward 7 - 55PARA3306

Activitiy Category:	Activity Status:
Dike/dam/stream-river bank repairs	Under Way
Project Number:	Project Title:
3081	Allocation to Parishes
Projected Start Date:	Projected End Date:
06/01/2010	12/15/2016
Benefit Type: Area Benefit (Census)	Completed Activity Actual End Date:
National Objective:	Responsible Organization:
Urgent Need	Terrebonne Parish

Overall	Oct 1 thru Dec 31, 2015	To Date
Total Projected Budget from All Sources	N/A	\$21,410,524.89
Total Budget	\$0.00	\$21,410,524.89
Total Obligated	\$0.00	\$21,410,524.89
Total Funds Drawdown	\$750,666.14	\$6,336,163.41
Program Funds Drawdown	\$750,666.14	\$6,336,163.41
Program Income Drawdown	\$0.00	\$0.00
Program Income Received	\$0.00	\$0.00
Total Funds Expended	\$750,666.14	\$6,336,163.41
Terrebonne Parish	\$750,666.14	\$6,336,163.41
Match Contributed	\$0.00	\$0.00

Activity Description:

Provides for drainage and flood protection for residents and their homes of Ward 7 in Terrebonne Parish

The specific purpose of each of this project is to reduce the risk of flooding in the newly protected areas. This will be accomplished either through raising levee elevations, improving pumping capacity, or some combination of the two. Raising levee elevations improves the protection of the areas against storm surge and tidal inundation. Improved pumping capacity reduces the risk of flooding from rainfall within the levees.

The parish of Terrebonne has compiled further analysis of this activity. Through analysis of the HUD study area; parcels, addresses and aerial imagery were loaded into a map document. Addresses were selected using the HUD study areas and were queried for property types – public, commercial, and residential. The parcel layer for this study was queried to located adjudicated properties and aerial imagery was used to examine the adjudicated properties for the presence of a structure. The results of the study showed that 98.4% of the structures within the benefitting area are residential.

Location Description:

Terrebonne Parish, LA

Activity Progress Narrative:

Engineering services performed, including Construction administration, Permitting and Environmental Assessment, Field Engineering Study Resident Project Representation and Reimbursable Expenses.



Accomplishments Performance Measures

	This Report Period	Cumulative Actual Total / Expected
	Total	Total
# of Linear miles of Public	0	0/16
Activity funds eligible for DREF	1415752	6336163/2141

Beneficiaries Performance Measures

	Beneficiaries - Area Benefit Census Method			
	Low	Mod	Total	Low/Mod
# of Persons	1127	906	4870	41.75
LMI%:				41.75

Activity Locations

No Activity Locations found.

Other Funding Sources Budgeted - Detail

No Other Match Funding Sources Found

Other Funding Sources

No Other Funding Sources Found Total Other Funding Sources



Activity Title:

Terrebonne - Levee - Cedar Grove - 55PARA3308

Activitiy Category:	Activity Status:
Dike/dam/stream-river bank repairs	Under Way
Project Number:	Project Title:
3081	Allocation to Parishes
Projected Start Date:	Projected End Date:
06/01/2010	02/13/2018
Benefit Type: Area Benefit (Census)	Completed Activity Actual End Date:
National Objective:	Responsible Organization:
Low/Mod	Terrebonne Parish

Overall	Oct 1 thru Dec 31, 2015	To Date
Total Projected Budget from All Sources	N/A	\$2,506,930.00
Total Budget	\$0.00	\$2,506,930.00
Total Obligated	\$0.00	\$2,506,930.00
Total Funds Drawdown	\$7,286.30	\$691,874.48
Program Funds Drawdown	\$7,286.30	\$691,874.48
Program Income Drawdown	\$0.00	\$0.00
Program Income Received	\$0.00	\$0.00
Total Funds Expended	\$7,286.30	\$691,874.48
Terrebonne Parish	\$7,286.30	\$691,874.48
Match Contributed	\$0.00	\$0.00

Activity Description:

Provides for drainage and flood protection for residents and their homes of Ashland in Terrebonne Parish The specific purpose of each of this project is to reduce the risk of flooding in the newly protected areas. This will be accomplished either through raising levee elevations, improving pumping capacity, or some combination of the two. Raising levee elevations improves the protection of the areas against storm surge and tidal inundation. Improved pumping capacity reduces the risk of flooding from rainfall within the levees.

Through analysis of the beneficiary area; parcels, addresses and aerial imagery were loaded into a map document. Addresses were selected using the HUD study areas and were queried for property types – public, commercial, and residential. The parcel layer for this study was queried to located adjudicated properties and aerial imagery was used to examine the adjudicated properties for the presence of a structure.

The results of the study showed that 96.8% of the structures within the benefitting area are residential.

Location Description:

Terrebonne Parish, LA

Activity Progress Narrative:

T. Baker Smith Invoice for Additional Services - Permitting and Environmental Design.



Accomplishments Performance Measures

	This Report Period	Cumulative Actual Total / Expected
	Total	Total
# of Linear miles of Public	0	0/2
Activity funds eligible for DREF	7290	691875/25069

Beneficiaries Performance Measures

	Beneficiarie	es - Area Benefit	Census Metho	d
	Low	Mod	Total	Low/Mod
# of Persons	17946	11630	72143	41.00
LMI%:				41

Activity Locations

No Activity Locations found.

Other Funding Sources Budgeted - Detail

No Other Match Funding Sources Found

Other Funding Sources

No Other Funding Sources Found Total Other Funding Sources





55PARA3601-Clean Waterways-Terrebonne Terrebonne-Clean Waterways-55PARA3601

Activitiy Category:	Activity Status:
Debris removal	Under Way
Project Number:	Project Title:
3081	Allocation to Parishes
Projected Start Date:	Projected End Date:
01/12/2010	03/28/2016
Benefit Type: Area Benefit (Census)	Completed Activity Actual End Date:
National Objective:	Responsible Organization:
Slums and Blight	Terrebonne Parish

Overall	Oct 1 thru Dec 31, 2015	To Date
Total Projected Budget from All Sources	N/A	\$1,030,047.00
Total Budget	\$0.00	\$1,030,047.00
Total Obligated	\$0.00	\$1,030,047.00
Total Funds Drawdown	\$161.62	\$939,096.53
Program Funds Drawdown	\$161.62	\$939,096.53
Program Income Drawdown	\$0.00	\$0.00
Program Income Received	\$0.00	\$0.00
Total Funds Expended	\$161.62	\$939,096.53
Terrebonne Parish	\$161.62	\$939,096.53
Match Contributed	\$0.00	\$0.00

Activity Description:

The project objectives are to eliminate blight from Bayou Grand Caillou and the surrounding neighborhoods, and to facilitate commercial and recreational travel along the bayou

Location Description:

Houma, La. - Terrebonne

Activity Progress Narrative:

Payroll costs for the 2014 pay periods ended 6/7/14, 6/14/14 and 7/19/14, and payrolls for 2015: 8/1/2015, 9/26/2015 and 10/24/2015.

Accomplishments Performance Measures



	Beneficiarie	s - Area Benefit	Census Method	1
	Low	Mod	Total	Low/Mod
# of Persons	0	56	508	11.02
LMI%:				11.02

Activity Locations

No Activity Locations found.

Other Funding Sources Budgeted - Detail

No Other Match Funding Sources Found

Other Funding Sources

No Other Funding Sources Found Total Other Funding Sources





55PARA3702-Parkwood Place-Terrebonne Terrebonne-Parkwood Place-55PARA3702

Activitiy Category:	Activity Status:
Rehabilitation/reconstruction of public facilities	Under Way
Project Number:	Project Title:
3081	Allocation to Parishes
Projected Start Date:	Projected End Date:
10/11/2011	07/01/2016
Benefit Type: Area Benefit (Census)	Completed Activity Actual End Date:
National Objective:	Responsible Organization:
Low/Mod	Terrebonne Parish

Overall	Oct 1 thru Dec 31, 2015	To Date
Total Projected Budget from All Sources	N/A	\$3,100,000.00
Total Budget	\$0.00	\$3,100,000.00
Total Obligated	\$0.00	\$3,100,000.00
Total Funds Drawdown	\$87,542.23	\$2,900,472.63
Program Funds Drawdown	\$87,542.23	\$2,900,472.63
Program Income Drawdown	\$0.00	\$0.00
Program Income Received	\$0.00	\$0.00
Total Funds Expended	\$87,542.23	\$2,900,472.63
Terrebonne Parish	\$87,542.23	\$2,900,472.63
Match Contributed	\$0.00	\$0.00

Activity Description:

This project is to construct streets (with associated drainage and other amenities), water, and sewer as a subsidy for a new 144-lot residential subdivision, Parkwood Place, located in East Houma on 43.89 acres.

Location Description:

Houma, La. - Terrebonne

Activity Progress Narrative:

This activity only expended \$2,203.84 during the quarter. \$85,338.39 was expended by activity number 55PARA3306. A voucher correction is currently in place to correct the error. The expenditure was for Waggoner Engineering, Inc. Invoice for Professional Services - Pre-Construction & Construction Phase.

	This Report Period	Cumulative Actual Total / Expected
	Total	Total
# of Public Facilities	0	0/1



	Beneficiaries - Area Benefit Census Method		d	
	Low	/ Mod	Total	Low/Mod
# of Persons	1684	558	4736	47.34
LMI%:				51.08

Activity Locations

No Activity Locations found.

Other Funding Sources Budgeted - Detail

No Other Match Funding Sources Found

Other Funding Sources

No Other Funding Sources Found Total Other Funding Sources



Grantee Activity Number: Activity Title:

56PARA3401 - Gully St. - Union Union - Gully St - 56PARA3401

Activitiy Category:	Activity Status:
Rehabilitation/reconstruction of public facilities	Under Way
Project Number:	Project Title:
3081	Allocation to Parishes
Projected Start Date:	Projected End Date:
08/01/2011	06/30/2016
Benefit Type: Area Benefit (Census)	Completed Activity Actual End Date:
National Objective:	Responsible Organization:
Low/Mod	Union Parish Police Jury

Overall Total Projected Budget from All Sources	Oct 1 thru Dec 31, 2015 N/A	To Date \$145,000.00
Total Budget	\$0.00	\$145,000.00
Total Obligated	\$0.00	\$145,000.00
Total Funds Drawdown	\$20,344.12	\$31,379.72
Program Funds Drawdown	\$20,344.12	\$31,379.72
Program Income Drawdown	\$0.00	\$0.00
Program Income Received	\$0.00	\$0.00
Total Funds Expended	\$20,344.12	\$31,379.72
Union Parish Police Jury	\$20,344.12	\$31,379.72
Match Contributed	\$0.00	\$0.00

Activity Description:

This project consists of an engineering (hydrologic and hydraulic) analysis and drainage improvements that will alleviate the flooding of Gulley Street that occurred during the storm events of Hurricanes Gustav and Ike.

Location Description:

Farmerville, La. - Union

Activity Progress Narrative:

Grant consulting services for the period of February 24, 2014 through June 28, 2015 consisting of financials (preparing/processing request for payments, updating the management control cards, invoice tracker), as well as, preparing a Request for Project Amendment and for Professional Engineering Services for all work completed through September 30, 2015.

	This Report Period	Cumulative Actual Total / Expected
	Total	Total
# of Public Facilities	0	0/1



	Beneficiaries - Area Benefit	Beneficiaries - Area Benefit Census Method		
	Low Mod	Total	Low/Mod	
# of Persons	1305 846	3475	61.90	
LMI%:			61.9	

Activity Locations

No Activity Locations found.

Other Funding Sources Budgeted - Detail

No Other Match Funding Sources Found

Other Funding Sources

No Other Funding Sources Found Total Other Funding Sources



Activitiy Category:	Activity Status:
Administration	Under Way
Project Number:	Project Title:
3081	Allocation to Parishes
Projected Start Date:	Projected End Date:
01/01/2010	12/31/2016
Benefit Type: N/A	Completed Activity Actual End Date:
National Objective:	Responsible Organization:
N/A	Vermilion Parish Police Jury

Overall	Oct 1 thru Dec 31, 2015	To Date
Total Projected Budget from All Sources	N/A	\$41,845.00
Total Budget	\$0.00	\$41,845.00
Total Obligated	\$0.00	\$41,845.00
Total Funds Drawdown	\$2,107.00	\$21,282.69
Program Funds Drawdown	\$2,107.00	\$21,282.69
Program Income Drawdown	\$0.00	\$0.00
Program Income Received	\$0.00	\$0.00
Total Funds Expended	\$2,107.00	\$21,282.69
Vermilion Parish Police Jury	\$2,107.00	\$21,282.69
Match Contributed	\$0.00	\$0.00

Activity Description:

These funds will be used to pay reasonable administration costs from the parishes related to the execution of disaster recovery community development activities. Program administration costs will include staff and related costs required for overall program management, coordination, monitoring, reporting and evaluation.

Location Description:

Vermilion Parish

Activity Progress Narrative:

The Parish held three citizen participation public hearings, held a meeting with all of the Mayors of the municipalities of the Parish, prepared Recovery Proposal Form for review, adopted the Recovery Proposal Form on July 20, 2009 and submitted it on July 21, 2009, held a kickoff meeting with the LRA in Baton Rouge on October 1, 2009, the LRA approved the Recovery Proposal on October 15, 2009.

Accomplishments Performance Measures



No Beneficiaries Performance Measures found.

Activity Locations

No Activity Locations found.

Other Funding Sources Budgeted - Detail

No Other Match Funding Sources Found

Other Funding Sources No Other Funding Sources Found Total Other Funding Sources



57PARA1101-Found Repair-Vermilion-UN UN-Vermilion-Found Repair-57PARA1101

Activitiy Category:	Activity Status:
Rehabilitation/reconstruction of residential structures	Under Way
Project Number:	Project Title:
3081	Allocation to Parishes
Projected Start Date:	Projected End Date:
01/01/2010	04/13/2018
Benefit Type: Direct Benefit (Households)	Completed Activity Actual End Date:
National Objective:	Responsible Organization:
Urgent Need	Vermilion Parish Police Jury

Overall	Oct 1 thru Dec 31, 2015	To Date
Total Projected Budget from All Sources	N/A	\$3,865,044.61
Total Budget	\$0.00	\$3,865,044.61
Total Obligated	\$0.00	\$3,865,044.61
Total Funds Drawdown	\$0.00	\$3,829,432.62
Program Funds Drawdown	\$0.00	\$3,829,432.62
Program Income Drawdown	\$0.00	\$0.00
Program Income Received	\$0.00	\$0.00
Total Funds Expended	\$0.00	\$3,829,432.62
Vermilion Parish Police Jury	\$0.00	\$3,829,432.62
Match Contributed	\$0.00	\$0.00

Activity Description:

Foundation Repair Program-

100% of the funds of this activity will go towards providing assistance for elevation of residential properties in Vermilion Parish. Vermilion Parish is located on the coast of Louisiana and many parts are especially prone to storm surge and flooding when a storm related disaster hits on or near the state's coast. Elevation provides a means to mitigate future flooding potential of residential properties. Under the "Disaster Recovery Enhancement Fund Activity Eligibility Guidance" provided by HUD and dated June 22, 2010, elevation costs are specifically listed as an eligible activity for DREF consideration as this activity is considered an Individual Mitigation Measure.

Location Description:

Across Vermilion Parish, LA

Activity Progress Narrative:

In QPR to report performance measures only. No expenditures during the quarter.

Accomplishments Performance Measures

This Report Period

Total

Cumulative Actual Total / Expected Total



# of Properties	0	49/100
Activity funds eligible for DREF	-132016	957358/38650

	This Report Period	Cumulative Actual Total / Expected
	Total	Total
# of Housing Units	0	49/100
# of Singlefamily Units	0	49/100

	This Report Period		Cumula	Cumulative Actual Total / Expected			
	Low	Mod	Total	Low	Mod	Total	Low/Mod
# of Households	0	0	0	12/0	2/0	49/100	28.57
# Owner Households	0	0	0	12/0	2/0	49/100	28.57

Activity Locations

No Activity Locations found.

Other Funding Sources Budgeted - Detail

No Other Match Funding Sources Found

Other Funding Sources

No Other Funding Sources Found Total Other Funding Sources



57PARA1301 - UN Comp - Vermilion Vermilion - UN Comp - 57PARA1301

Activitiy Category:	Activity Status:
Compensation for disaster-related losses (Louisiana and	Under Way
Project Number:	Project Title:
3081	Allocation to Parishes
Projected Start Date:	Projected End Date:
01/01/2011	08/15/2016
Benefit Type: N/A	Completed Activity Actual End Date:
National Objective:	Responsible Organization:
Urgent Need	Vermilion Parish Police Jury

Overall	Oct 1 thru Dec 31, 2015	To Date
Total Projected Budget from All Sources	N/A	\$1,986,227.68
Total Budget	(\$17,978.82)	\$1,986,227.68
Total Obligated	(\$17,978.82)	\$1,986,227.68
Total Funds Drawdown	\$0.00	\$1,986,227.68
Program Funds Drawdown	\$0.00	\$1,986,227.68
Program Income Drawdown	\$0.00	\$0.00
Program Income Received	\$0.00	\$0.00
Total Funds Expended	\$0.00	\$1,986,227.68
Vermilion Parish Police Jury	\$0.00	\$1,986,227.68
Vermilion Parish School Board	\$0.00	\$0.00
Match Contributed	\$0.00	\$0.00

Activity Description:

Provides up to \$60,000 to eligible applicants in order to assist with unmet needs resulting from damages caused by Hurricanes Gustav and/or lke as an incentive to remain residents of the Parish. Funding recipients will be required to sign a covenant agreeing to occupy the home and maintain proper insurance for 3 years. The award is calculated as the total cost of elevation/mitigation project less funds received from other sources (intended to compensate individuals for their out of pocket expenses). The program is limited to individuals that elevated their homes or constructed floodwalls around their homes following Gustav/lke with priority given to LMI households.

Location Description:

Across Vermilion Parish, LA

Activity Progress Narrative:

Activity in the QPR as a result of obligation/deobligation of funds. No expenditures in the quarter.





Accomplishments Performance Measures

No Accomplishments Performance Measures

Beneficiaries Performance Measures

No Beneficiaries Performance Measures found.

Activity Locations

No Activity Locations found.

Other Funding Sources Budgeted - Detail

No Other Match Funding Sources Found

Other Funding Sources

No Other Funding Sources Found Total Other Funding Sources





Grantee Activity Number:

57PARA2101 - Parish Bridge Replacements -Vermilion Vermilion - Parish Bridge Replacements -57PARA2101

Activity Title:

Activitiy Category:

Rehabilitation/reconstruction of public facilities

Project Number: 3081

Projected Start Date: 12/30/2014

Benefit Type: Area Benefit (Census)

National Objective: Urgent Need Activity Status: Under Way Project Title: Allocation to Parishes Projected End Date: 04/30/2016 Completed Activity Actual End Date:

Responsible Organization: Vermilion Parish Police Jury

Overall	Oct 1 thru Dec 31, 2015	To Date
Total Projected Budget from All Sources	N/A	\$2,065,257.50
Total Budget	\$0.00	\$2,065,257.50
Total Obligated	\$0.00	\$2,086,684.89
Total Funds Drawdown	\$241,500.00	\$333,592.74
Program Funds Drawdown	\$241,500.00	\$333,592.74
Program Income Drawdown	\$0.00	\$0.00
Program Income Received	\$0.00	\$0.00
Total Funds Expended	\$241,500.00	\$333,592.74
Vermilion Parish Police Jury	\$241,500.00	\$333,592.74
Match Contributed	\$0.00	\$0.00

Activity Description:

This project proposes to replace the following bridges which are considered weak links in the parish road system: Raoul Road Bridge Oliver Road Bridge Ovey Road Bridge Preston Road Bridge South Airport Road Bridge Semmens Road Bridge

Gene Road Bridge

Location Description:

Various Locations

Activity Progress Narrative:

Bridge Replacement Project - Application submitted 5/14/14; DRU approved application 7/23/14; ERR approved, authority to Use Grant Funds dated 11/21/14; Project Amendment No. 1 approved 3/20/15; Plans & Specifications submitted to Pan American Engineers 5/7/15; Phase I bids received 7/23/15; Phase I (3 Bridges) Construction is 26 percent complete.



Accomplishments Performance Measures

No Accomplishments Performance Measures

Beneficiaries Performance Measures

Beneficiaries - Area Benefit Census Method				k k
	Low	Mod	Total	Low/Mod
# of Persons	14063	8614	53037	42.76
LMI%:				42.76

Activity Locations

No Activity Locations found.

Other Funding Sources Budgeted - Detail

No Other Match Funding Sources Found

Other Funding Sources

No Other Funding Sources Found Total Other Funding Sources



Grantee Activity Number:

57PARA3202 - Parish Govt Complex - Vermilion

Activity Title:

Vermilion - Parish Govt Complex - 57PARA3202

Activitiy Category:	Activity Status:
Activity Galegory.	Activity Status.
Rehabilitation/reconstruction of public facilities	Under Way
Project Number:	Project Title:
3081	Allocation to Parishes
Projected Start Date:	Projected End Date:
12/30/2014	04/30/2016
Benefit Type: Area Benefit (Census)	Completed Activity Actual End Date:
National Objective:	Responsible Organization:
Low/Mod	Vermilion Parish Police Jury

Overall	Oct 1 thru Dec 31, 2015 To Date	
Total Projected Budget from All Sources	N/A	\$166,000.00
Total Budget	\$0.00	\$166,000.00
Total Obligated	\$0.00	\$166,000.00
Total Funds Drawdown	\$93,675.96	\$111,721.44
Program Funds Drawdown	\$93,675.96	\$111,721.44
Program Income Drawdown	\$0.00	\$0.00
Program Income Received	\$0.00	\$0.00
Total Funds Expended	\$93,675.96	\$111,721.44
Vermilion Parish Police Jury	\$93,675.96	\$111,721.44
Match Contributed	\$0.00	\$0.00

Activity Description:

An evaluation of this building indicated that improvements to harden this facility were needed and the improvements required include:

 providing wind impact protection to unprotected exterior openings; and
 replacing the existing gravel surfaced built-up roof and asphalt shingle mansard roof systems which have been damaged by numerous windstorms.

Location Description:

407 Charity Street, Abbeville, LA

Activity Progress Narrative:

Parish Government Complex - Application submitted 4/16/14; DRU approved application; ERR cleared 8/7/14; plans and specifications approved by Pan American Engineers on 11/5/14; bids received 1/14/15; Construction is 93 percent complete.



Accomplishments Performance Measures

No Accomplishments Performance Measures

Beneficiaries Performance Measures

	Beneficiaries	Beneficiaries - Area Benefit Census Method			
	Low	Mod	Total	Low/Mod	
# of Persons	5086	1992	11755	60.21	
LMI%:				55.67	

Activity Locations

No Activity Locations found.

Other Funding Sources Budgeted - Detail

No Other Match Funding Sources Found

Other Funding Sources

No Other Funding Sources Found Total Other Funding Sources



Activitiy Category:	Activity Status:
Rehabilitation/reconstruction of a public improvement	Under Way
Project Number:	Project Title:
3081	Allocation to Parishes
Projected Start Date:	Projected End Date:
11/10/2010	12/31/2016
Benefit Type: Area Benefit (Census)	Completed Activity Actual End Date:
National Objective:	Responsible Organization:
Low/Mod	West Baton Rouge Parish

Overall	Oct 1 thru Dec 31, 2015	To Date
Total Projected Budget from All Sources	N/A	\$754,580.57
Total Budget	\$0.00	\$754,580.57
Total Obligated	\$0.00	\$754,580.57
Total Funds Drawdown	\$3,457.07	\$583,128.07
Program Funds Drawdown	\$3,457.07	\$583,128.07
Program Income Drawdown	\$0.00	\$0.00
Program Income Received	\$0.00	\$0.00
Total Funds Expended	\$3,457.07	\$583,128.07
West Baton Rouge Parish	\$3,457.07	\$583,128.07
Match Contributed	\$0.00	\$0.00

Activity Description:

To build a diversion canal. The Parish is experiencing flooding along the upper reaches of the Port Allen Canal. This drainage system appears to drain to all of the area along La Hwy 415 and the Commercial Drive Business Park. It is the desire of the West Baton Rouge Council to improve this drainage system by diverting the majority of its flow more directly into the Intracoastal Canal. The Port Allen Canal drains into Bayou Choctow and ultimately into the Intracoastal Canal. However, the confluence of the Port Allen Canal and Bayou Choctaw is approximately 5 miles further east from where the diversion planned in this project is designed to occur. This will allow the flow from the Port Allen Canal to reach the Intracoastal Canal faster and ultimately allow this system to drain better. This will provide relief for the homeowner's and businesses located throughout this area.

Location Description:

West Baton Rouge Parish, LA

Activity Progress Narrative:

Basic engineering services such as coordinating property acquisitions, completing final mitigation for USACE permit, and finalizing the bid package for advertisement; performing additional services necessary for wetland permitting.



Accomplishments Performance Measures

	This Report Period	Cumulative Actual Total / Expected
	Total	Total
# of Linear feet of Public	0	0/4100

Beneficiaries Performance Measures

	Beneficiaries - Area Benefit Census Method			
	Low	Mod	Total	Low/Mod
# of Persons	4004	2835	14817	46.16

LMI%:	46.16
LIVII 70.	40.10

Activity Locations

No Activity Locations found.

Other Funding Sources Budgeted - Detail

No Other Match Funding Sources Found

Other Funding Sources

No Other Funding Sources Found Total Other Funding Sources





61PARA9102 - WBR Master Plan - WBR WBR - WBR Master Plan - 61PARA9102

Activitiy Category:	Activity Status:
Planning	Under Way
Project Number:	Project Title:
3081	Allocation to Parishes
Projected Start Date:	Projected End Date:
06/01/2010	06/30/2016
Benefit Type: Area Benefit (Census)	Completed Activity Actual End Date:
National Objective:	Responsible Organization:
N/A	West Baton Rouge Parish

Overall	Oct 1 thru Dec 31, 2015	To Date
Total Projected Budget from All Sources	N/A	\$229,802.96
Total Budget	\$0.00	\$229,802.96
Total Obligated	\$0.00	\$229,802.96
Total Funds Drawdown	\$0.00	\$229,802.96
Program Funds Drawdown	\$0.00	\$229,802.96
Program Income Drawdown	\$0.00	\$0.00
Program Income Received	\$0.00	\$0.00
Total Funds Expended	\$0.00	\$229,802.96
West Baton Rouge Parish	\$0.00	\$229,802.96
Match Contributed	\$0.00	\$0.00

Activity Description:

To complete a master plan for West Baton Rouge Parish

Location Description:

West Baton Rouge Parish, LA

Activity Progress Narrative:

In QPR to report performance measures only. No expenditures during the quarter.

	This Report Period	Cumulative Actual Total / Expected
	Total	Total
Activity funds eligible for DREF	3	229802/22980



	Beneficiaries - Area Benefit Census Method		
	Low Mod Total Low/Mod		
# of Persons	5524 3939 21027 45.00		
LMI%:	45		

Activity Locations

No Activity Locations found.

Other Funding Sources Budgeted - Detail

No Other Match Funding Sources Found

Other Funding Sources

No Other Funding Sources Found Total Other Funding Sources



Grantee Activity Number:

63PARA3404-Hardwood Solitude Turner-West Feliciana West Feliciana-Hardwood Solitude Turner-63PARA3404

Activitiy Category:

Activity Title:

Construction/reconstruction of water/sewer lines or systems

Project Number: 3081 Projected Start Date: 07/23/2013

Benefit Type: Area Benefit (Census)

National Objective:

Activity Status: Under Way Project Title: Allocation to Parishes Projected End Date: 12/31/2016 Completed Activity Actual End Date:

Responsible Organization: West Feliciana Parish Police Jury

Overall	Oct 1 thru Dec 31, 2015	To Date
Total Projected Budget from All Sources	N/A	\$729,545.00
Total Budget	\$0.00	\$729,545.00
Total Obligated	\$0.00	\$729,545.00
Total Funds Drawdown	\$4,043.00	\$105,782.25
Program Funds Drawdown	\$4,043.00	\$105,782.25
Program Income Drawdown	\$0.00	\$0.00
Program Income Received	\$0.00	\$0.00
Total Funds Expended	\$4,043.00	\$105,782.25
West Feliciana Parish Police Jury	\$4,043.00	\$105,782.25
Match Contributed	\$0.00	\$0.00

Activity Description:

Phase Two will use the balance of funds, within the Target area, to further reduce flooding conditions. These improvements will consist of removal of drainage obstructions within the sub water sheds of the area. Engineering budgets indicate that as many as one hundred and eighty seven culverts can be replaced, improvement to internal drainage within Hardwood and Turner Subdivisions as well as re-direction and improvement for some open ditches. These improvements are constant and in support of Phase One national objective as outlined by application.

Location Description:

Hardwood-Solitude-Turner, W.Feliciana, LA 70775

Activity Progress Narrative:

Coordination and review of plans and specifications prior to submission of approval by Pan American Engineering for bidding.



Accomplishments Performance Measures

	This Report Period	Cumulative Actual Total / Expected
	Total	Total
# of Linear feet of Public	0	0/9350

Beneficiaries Performance Measures

	Beneficiaries - Area Benefit Census Method			
	Low	Mod	Total	Low/Mod
# of Persons	2251	1060	7718	42.90

LMI%:

No Activity Locations found.

Other Funding Sources Budgeted - Detail

No Other Match Funding Sources Found

Other Funding Sources

No Other Funding Sources Found Total Other Funding Sources Amount

42.9



Grantee Activity Number:

69PARA2301-Lift Station Improvements-Lake Charles Lake Charles-Lift Station Improvements

Activity Title:

Activitiy Category:

Construction/reconstruction of water lift stations

Project Number:

3081

Projected Start Date: 09/28/2013

Benefit Type: Area Benefit (Census)

National Objective: Urgent Need

Activity Status: Under Way Project Title: Allocation to Parishes Projected End Date: 03/28/2016 Completed Activity Actual End Date:

Responsible Organization: City of Lake Charles

Overall	Oct 1 thru Dec 31, 2015	To Date
Total Projected Budget from All Sources	N/A	\$1,848,189.00
Total Budget	\$0.00	\$1,848,189.00
Total Obligated	\$0.00	\$1,848,189.00
Total Funds Drawdown	\$7,757.46	\$1,844,294.78
Program Funds Drawdown	\$7,757.46	\$1,844,294.78
Program Income Drawdown	\$0.00	\$0.00
Program Income Received	\$0.00	\$0.00
Total Funds Expended	\$7,757.46	\$1,844,294.78
City of Lake Charles	\$7,757.46	\$1,844,294.78
Match Contributed	\$0.00	\$0.00

Activity Description:

The project involves the mechanical improvements of new dry-pit submersible pumps along with elevating control panels and switchgear above flood levels at eight (8) different wastewater pump stations. Description of

Location Description:

326 Pujo Street, Lake Charles, LA 70601

Activity Progress Narrative:

This is for engineering services for completion of construction.

	This Report Period	Cumulative Actual Total / Expected
	Total	Total
# of Public Facilities	0	0/1



	Beneficiaries - Area Benefit Census Method		l i	
	Low	Mod	Total	Low/Mod
# of Persons	20832	11160	68210	46.90
LMI%:				46.9

Activity Locations

No Activity Locations found.

Other Funding Sources Budgeted - Detail

No Other Match Funding Sources Found

Other Funding Sources No Other Funding Sources Found Total Other Funding Sources Amount

Project # / Title: 3082 / Affordable Rental Housing Program

Activity Category:Activity Status:Affordable Rental HousingUnder WayProject Number:Project Title:3082Affordable Rental Housing ProgramProjected Start Date:Projected End Date:07/01/201003/31/2016Benefit Type:Completed Activity Actual End Date:Direct Benefit (Households)Responsible Organization:	Grantee Activity Number:	10RHPS1501 - Calcasieu Affordable Homes
Affordable Rental HousingUnder WayProject Number:Project Title:3082Affordable Rental Housing ProgramProjected Start Date:Projected End Date:07/01/201003/31/2016Benefit Type:Completed Activity Actual End Date:Direct Benefit (Households)Responsible Organization:	Activity Title:	Calcasieu Affordable Homes (RHPS)
Affordable Rental HousingUnder WayProject Number:Project Title:3082Affordable Rental Housing ProgramProjected Start Date:Projected End Date:07/01/201003/31/2016Benefit Type:Completed Activity Actual End Date:Direct Benefit (Households)Responsible Organization:	Activitiv Category:	Activity Status:
3082 Affordable Rental Housing Program Projected Start Date: Projected End Date: 07/01/2010 03/31/2016 Benefit Type: Completed Activity Actual End Date: Direct Benefit (Households) Responsible Organization:	Affordable Rental Housing	-
Projected Start Date: Projected End Date: 07/01/2010 03/31/2016 Benefit Type: Completed Activity Actual End Date: Direct Benefit (Households) Responsible Organization:	Project Number:	Project Title:
07/01/2010 03/31/2016 Benefit Type: Completed Activity Actual End Date: Direct Benefit (Households) Responsible Organization:	3082	Affordable Rental Housing Program
Benefit Type: Completed Activity Actual End Date: Direct Benefit (Households) Responsible Organization:	Projected Start Date:	Projected End Date:
Direct Benefit (Households) National Objective: Responsible Organization:	07/01/2010	03/31/2016
	Benefit Type: Direct Benefit (Households)	Completed Activity Actual End Date:
Low/Mod Calcasieu Parish Affordable Homes	National Objective:	Responsible Organization:
	Low/Mod	Calcasieu Parish Affordable Homes

Overall

Total Projected Budget from All Sources

Oct 1 thru Dec 31, 2015 N/A **To Date** \$2,725,000.00



Total Budget	\$0.00	\$2,725,000.00
Total Obligated	\$0.00	\$2,725,000.00
Total Funds Drawdown	\$253,959.45	\$2,725,000.00
Program Funds Drawdown	\$253,959.45	\$2,725,000.00
Program Income Drawdown	\$0.00	\$0.00
Program Income Received	\$0.00	\$0.00
Total Funds Expended	\$253,959.45	\$2,725,000.00
Calcasieu Parish Affordable Homes	\$253,959.45	\$2,725,000.00
Match Contributed	\$0.00	\$0.00

Activity Description:

Calcasieu Affordable Homes housing development in Calcasieu Parish

Location Description:

Calcasieu Parish

403 East Ave, DeQuincy, LA 70633. 1106 Banneker, DeQuincy, LA 70633. 218 Jefferson, DeQuincy, LA 70633. 112 West St, DeQuincy, LA 70633. 213 Jefferson, DeQuincy, LA 70633. 717 Delores Pullard Rd, DeQuincy, LA 70633. 403 Leblanc St, DeQuincy, LA 70633. 308 Main St, DeQuincy, LA 70633. 1113 Truth St, DeQuincy, LA 70633. 1743 6th Ave, Lake Charles, LA 70601. 631 7th St, Lake Charles, LA 70601. 2234 Rose St, Lake Charles, LA 70601. 101 2nd St, DeQuincy, LA 70633. 2733 N General Wainwright, Lake Charles, LA 70601. 215 Jefferson, DeQuincy, LA 70633.

Activity Progress Narrative:

Funds disbursed were for final reimbursement of hard costs and development costs.

Accomplishments Performance Measures

	This Report Period Total	Cumulative Actual Total / Expected Total
# of Properties	3	14/1
Activity funds eligible for DREF	63490	681250/68125
	This Report Period	Cumulative Actual Total / Expected
	Total	Total
# of Housing Units	3	22/22
# of Singlefamily Units	3	22/22

Beneficiaries Performance Measures

	т	This Report Perio	bd	Cumulat	tive Actual Tota	I / Expected	
	Low	Mod	Total	Low	Mod	Total	Low/Mod
# of Households	3	0	3	15/0	5/22	22/22	90.91
# Renter Households	3	0	3	15/0	5/22	22/22	90.91

Activity Locations

No Activity Locations found.



Other Funding Sources Budgeted - Detail

No Other Match Funding Sources Found

Other Funding Sources

No Other Funding Sources Found Total Other Funding Sources



12RHPP1500-Cameron Aff Housing - LMI Cameron Aff Housing Alloc (RHPP)

Activitiy Category:	Activity Status:
Affordable Rental Housing	Under Way
Project Number:	Project Title:
3082	Affordable Rental Housing Program
Projected Start Date:	Projected End Date:
01/01/2010	03/31/2016
Benefit Type: Direct Benefit (Households)	Completed Activity Actual End Date:
National Objective:	Responsible Organization:
Low/Mod	Cameron Parish Police Jury

Overall	Oct 1 thru Dec 31, 2015	To Date
Total Projected Budget from All Sources	N/A	\$4,000,000.00
Total Budget	\$0.00	\$4,000,000.00
Total Obligated	\$0.00	\$4,000,000.00
Total Funds Drawdown	\$0.00	\$3,565,771.05
Program Funds Drawdown	\$0.00	\$3,565,771.05
Program Income Drawdown	\$0.00	\$0.00
Program Income Received	\$0.00	\$0.00
Total Funds Expended	\$0.00	\$3,474,321.34
Cameron Parish Police Jury	\$0.00	\$3,474,321.34
Match Contributed	\$0.00	\$0.00

Activity Description:

The state is required to spend at least 10.6 percent (\$46,520,525 of the first allocation) of the entire allocation on affordable rental housing activities. Fifty percent of this dedicated portion shall be allocated to the five most damaged parishes, in proportion to their damages, for eligible programs to be administered by the parish. The remaining 50 percent will be administered by the state for implementation of affordable rental housing projects. The top 5 impacted parishes will have the option of establishing their own affordable rental housing programs or using their portion of the affordable rental housing allocation to participate in the state-implemented program.

Location Description:

Lafourche Arc 109 Westover Drive Thibodaux, La

Activity Progress Narrative:

In QPR to report performance measures only. No expenditures during the quarter.



Accomplishments Performance Measures

	This Report Period	Cumulative Actual Total / Expected
	Total	Total
# of Properties	0	8/32
Activity funds eligible for DREF	346702	891443/10000
	This Report Period	Cumulative Actual Total / Expected

	Total	Total
# of Housing Units	0	22/32

Beneficiaries Performance Measures

	This Report Period			Cumulative Actual Total / Expected			
	Low	Mod	Total	Low	Mod	Total	Low/Mod
# of Households	0	0	0	0/0	10/18	22/32	45.45
# Renter Households	0	0	0	0/0	10/18	22/32	45.45

Activity Locations

No Activity Locations found.

Other Funding Sources Budgeted - Detail

No Other Match Funding Sources Found

Other Funding Sources

No Other Funding Sources Found Total Other Funding Sources



17RHPS1501 - The Elysian Apts The Elysian Mixed-Income Apartments (RHPS)

Activitiy Category:	Activity Status:
Affordable Rental Housing	Under Way
Project Number:	Project Title:
3082	Affordable Rental Housing Program
Projected Start Date:	Projected End Date:
07/01/2010	03/31/2016
Benefit Type: Direct Benefit (Households)	Completed Activity Actual End Date:
National Objective:	Responsible Organization:
Low/Mod	The Elysian, LLC

Overall	Oct 1 thru Dec 31, 2015	To Date
Total Projected Budget from All Sources	N/A	\$4,000,000.00
Total Budget	\$0.00	\$4,000,000.00
Total Obligated	\$0.00	\$4,000,000.00
Total Funds Drawdown	\$0.00	\$4,000,000.00
Program Funds Drawdown	\$0.00	\$4,000,000.00
Program Income Drawdown	\$0.00	\$0.00
Program Income Received	\$0.00	\$0.00
Total Funds Expended	\$0.00	\$4,000,000.00
The Elysian, LLC	\$0.00	\$4,000,000.00
Match Contributed	\$0.00	\$0.00

Activity Description:

The Elysian Mixed-Income Appartments housing development in East Baton Rouge Parish

Location Description:

East Baton Rouge Spanishtown Road and N 12th St, Baton Rouge, LA 70802

Activity Progress Narrative:

Property is 100% leased up.

	This Report Period	Cumulative Actual Total / Expected
	Total	Total
# of Properties	3	4/1
Activity funds eligible for DREF	0	1000000/1000



	This Report Period	Cumulative Actual Total / Expected
	Total	Total
# of Housing Units	3	100/100
# of Multifamily Units	3	100/100

	This Report Period		Cumulative Actual Total / Expected				
	Low	Mod	Total	Low	Mod	Total	Low/Mod
# of Households	-7	-8	-14	21/0	49/75	100/100	70.00
# Renter Households	-7	-8	-14	21/0	49/75	100/100	70.00

Activity Locations

No Activity Locations found.

Other Funding Sources Budgeted - Detail

No Other Match Funding Sources Found

Other Funding Sources

No Other Funding Sources Found Total Other Funding Sources



20RPGS1501 - Southern Place Piggyback - Southern Place (RPGS)

Activitiy Category:	Activity Status:
Affordable Rental Housing	Under Way
Project Number:	Project Title:
3082	Affordable Rental Housing Program
Projected Start Date:	Projected End Date:
07/01/2010	09/30/2016
Benefit Type: Direct Benefit (Households)	Completed Activity Actual End Date:
National Objective:	Responsible Organization:
Low/Mod	Piscies, LP

Overall	Oct 1 thru Dec 31, 2015	To Date
Total Projected Budget from All Sources	N/A	\$0.00
Total Budget	(\$410,000.00)	\$0.00
Total Obligated	(\$410,000.00)	\$0.00
Total Funds Drawdown	\$0.00	\$0.00
Program Funds Drawdown	\$0.00	\$0.00
Program Income Drawdown	\$0.00	\$0.00
Program Income Received	\$0.00	\$0.00
Total Funds Expended	\$0.00	\$0.00
Piscies, LP	\$0.00	\$0.00
Match Contributed	\$0.00	\$0.00

Activity Description:

Southern Place housing development in Evangeline Parish

Location Description:

Evangeline Parish

Activity Progress Narrative:

Activity in the QPR as a result of obligation/deobligation of funds. No expenditures in the quarter.

	This Report Period	Cumulative Actual Total / Expected
	Total	Total
# of Properties	0	0/1
	This Report Period	Cumulative Actual Total / Expected
	Total	Total



# of Housing Units	0	0/35
# of Multifamily Units	0	0/35

	This Report Period		Cumulative	Cumulative Actual Total / Expected			
	Low	Mod	Total	Low	Mod	Total	Low/Mod
# of Households	0	0	0	0/35	0/0	0/35	0
# Renter Households	0	0	0	0/35	0/0	0/35	0

Activity Locations

No Activity Locations found.

Other Funding Sources Budgeted - Detail

No Other Match Funding Sources Found

Other Funding Sources

No Other Funding Sources Found Total Other Funding Sources





23RHPS1501 - Cane Point 2 Apts Cane Point 2 Apartments (RHPS)

Activitiy Category:	Activity Status:
Affordable Rental Housing	Under Way
Project Number:	Project Title:
3082	Affordable Rental Housing Program
Projected Start Date:	Projected End Date:
07/01/2010	03/31/2016
Benefit Type: Direct Benefit (Households)	Completed Activity Actual End Date:
National Objective:	Responsible Organization:
Low/Mod	Community Directions, Inc.

Overall	Oct 1 thru Dec 31, 2015	To Date
Total Projected Budget from All Sources	N/A	\$500,000.00
Total Budget	\$0.00	\$500,000.00
Total Obligated	\$0.00	\$500,000.00
Total Funds Drawdown	\$0.00	\$500,000.00
Program Funds Drawdown	\$0.00	\$500,000.00
Program Income Drawdown	\$0.00	\$0.00
Program Income Received	\$0.00	\$0.00
Total Funds Expended	\$0.00	\$500,000.00
Community Directions, Inc.	\$0.00	\$500,000.00
Match Contributed	\$0.00	\$0.00

Activity Description:

Cane Point 2 Apartments jousing development in Iberia Parish

Location Description:

Iberia Parish 808 Bayard St, New Iberia, LA 70560

Activity Progress Narrative:

In QPR to report performance measures only. No expenditures during the quarter.

	This Report Period	Cumulative Actual Total / Expected
	Total	Total
# of Properties	0	1/1
Activity funds eligible for DREF	-1	125000/12500



	This Report Period	Cumulative Actual Total / Expected
	Total	Total
# of Housing Units	0	16/16
# of Singlefamily Units	0	16/16

	т	his Report Peric	bd	Cumula	tive Actual Total	/ Expected	
	Low	Mod	Total	Low	Mod	Total	Low/Mod
# of Households	0	0	0	11/0	5/16	16/16	100.00
# Renter Households	0	0	0	11/0	5/16	16/16	100.00

Activity Locations

No Activity Locations found.

Other Funding Sources Budgeted - Detail

No Other Match Funding Sources Found

Other Funding Sources

No Other Funding Sources Found Total Other Funding Sources



24RHPP1500 - Windsor Court Top 5 - Windsor Court (RHPP)

Activitiy Category:	Activity Status:
Affordable Rental Housing	Under Way
Project Number:	Project Title:
3082	Affordable Rental Housing Program
Projected Start Date:	Projected End Date:
01/01/2010	03/31/2016
Benefit Type: Direct Benefit (Households)	Completed Activity Actual End Date:
National Objective:	Responsible Organization:
Low/Mod	Iberville Parish

Overall	Oct 1 thru Dec 31, 2015	To Date
Total Projected Budget from All Sources	N/A	\$4,000,000.00
Total Budget	\$0.00	\$4,000,000.00
Total Obligated	\$0.00	\$4,000,000.00
Total Funds Drawdown	\$0.00	\$4,000,000.00
Program Funds Drawdown	\$0.00	\$4,000,000.00
Program Income Drawdown	\$0.00	\$0.00
Program Income Received	\$0.00	\$0.00
Total Funds Expended	\$0.00	\$4,000,000.00
Iberville Parish	\$0.00	\$4,000,000.00
Match Contributed	\$0.00	\$0.00

Activity Description:

The state is required to spend at least 10.6 percent (\$46,520,525 of the first allocation) of the entire allocation on affordable rental housing activities. Fifty percent of this dedicated portion shall be allocated to the five most damaged parishes, in proportion to their damages, for eligible programs to be administered by the parish. The remaining 50 percent will be administered by the state for implementation of affordable rental housing projects. The top 5 impacted parishes will have the option of establishing their own affordable rental housing programs or using their portion of the affordable rental housing allocation to participate in the state-implemented program.

Location Description:

Windsor Court 6594 La. Hwy 74 St. Gabriel, LA

Activity Progress Narrative:

In QPR to report performance measures only. No expenditures during the quarter.

Accomplishments Performance Measures

This Report Period

Total

Cumulative Actual Total / Expected Total



# of Properties	0	0/1
Activity funds eligible for DREF	52111	1000000/1000

	This Report Period	Cumulative Actual Total / Expected
	Total	Total
# of Housing Units	0	0/120

		This Report Per	riod	Cumula	tive Actual Tota	I / Expected	
	Low	Mod	Total	Low	Mod	Total	Low/Mod
# of Households	0	0	0	0/0	0/120	0/120	0
# Renter Households	0	0	0	0/0	0/120	0/120	0

Activity Locations

No Activity Locations found.

Other Funding Sources Budgeted - Detail

No Other Match Funding Sources Found

Other Funding Sources

No Other Funding Sources Found Total Other Funding Sources



24RHPS1501 - Windsor Court Windsor Court (RHPS)

Activitiy Category:	Activity Status:
Affordable Rental Housing	Under Way
Project Number:	Project Title:
3082	Affordable Rental Housing Program
Projected Start Date:	Projected End Date:
10/01/2011	03/31/2016
Benefit Type: Direct Benefit (Households)	Completed Activity Actual End Date:
National Objective:	Responsible Organization:
Low/Mod	Iberville Parish

Overall	Oct 1 thru Dec 31, 2015	To Date
Total Projected Budget from All Sources	N/A	\$1,000,000.00
Total Budget	\$0.00	\$1,000,000.00
Total Obligated	\$0.00	\$1,000,000.00
Total Funds Drawdown	\$0.00	\$1,000,000.00
Program Funds Drawdown	\$0.00	\$1,000,000.00
Program Income Drawdown	\$0.00	\$0.00
Program Income Received	\$0.00	\$0.00
Total Funds Expended	\$0.00	\$1,000,000.00
City of Lake Charles	\$0.00	\$0.00
Iberville Parish	\$0.00	\$1,000,000.00
Match Contributed	\$0.00	\$0.00

Activity Description:

These are funds going to supplement the Iberville Parish Affordable Housign Set - Aside - DRGR Activity 24RHPP1500

Location Description:

Across Iberville Parish, LA

Activity Progress Narrative:

In QPR to report performance measures only. No expenditures during the quarter.

	This Report Period	Cumulative Actual Total / Expected
	Total	Total
# of Properties	0	0/0
Activity funds eligible for DREF	1	250000/25000



	This Report Period	Cumulative Actual Total / Expected
	Total	Total
# of Housing Units	0	0/0
# of Multifamily Units	0	0/0

	This Report Period		Cumula	Cumulative Actual Total / Expected			
	Low	Mod	Total	Low	Mod	Total	Low/Mod
# of Households	0	0	0	0/0	0/0	0/0	0
# Renter Households	0	0	0	0/0	0/0	0/0	0

Activity Locations

No Activity Locations found.

Other Funding Sources Budgeted - Detail

No Other Match Funding Sources Found

Other Funding Sources

No Other Funding Sources Found Total Other Funding Sources



27RHPS1501 - Cyrus Homes Cyrus Homes (RHPS)

Activitiy Category:	Activity Status:
Affordable Rental Housing	Under Way
Project Number:	Project Title:
3082	Affordable Rental Housing Program
Projected Start Date:	Projected End Date:
09/09/2013	03/31/2016
Benefit Type: Direct Benefit (Households)	Completed Activity Actual End Date:
National Objective:	Responsible Organization:
Low/Mod	Cyrus Homes, LP

Overall	Oct 1 thru Dec 31, 2015	To Date
Total Projected Budget from All Sources	N/A	\$3,200,000.00
Total Budget	\$0.00	\$3,200,000.00
Total Obligated	\$0.00	\$3,200,000.00
Total Funds Drawdown	\$0.00	\$2,788,493.00
Program Funds Drawdown	\$0.00	\$2,788,493.00
Program Income Drawdown	\$0.00	\$0.00
Program Income Received	\$0.00	\$0.00
Total Funds Expended	\$0.00	\$2,788,493.00
Cyrus Homes, LP	\$0.00	\$2,788,493.00
Match Contributed	\$0.00	\$0.00

Activity Description:

This is a affordable housing project being developed in Jennings, LA (Jefferson Davis Parish) that is expected to consist of 32 units.

Location Description:

939 McKinley St., Jennings, LA

Activity Progress Narrative:

Property is at 100% lease up.

Accomplishments Performance Measures

	This Report Period	Cumulative Actual Total / Expected
	Total	Total
# of Properties	32	32/1
Activity funds eligible for DREF	0	697122/80000

311



	This Report Period	Cumulative Actual Total / Expected
	Total	Total
# of Housing Units	32	32/32
# of Multifamily Units	32	32/32

	This Report Period			Cumula	Cumulative Actual Total / Expected		
	Low	Mod	Total	Low	Mod	Total	Low/Mod
# of Households	2	30	32	2/0	30/32	32/32	100.00
# Renter Households	2	30	32	2/0	30/32	32/32	100.00

Activity Locations

No Activity Locations found.

Other Funding Sources Budgeted - Detail

No Other Match Funding Sources Found

Other Funding Sources

No Other Funding Sources Found Total Other Funding Sources



28RPGS1501 - Village Parc Piggyback - Village Parc (RPGS)

Activitiy Category:	Activity Status:
Affordable Rental Housing	Under Way
Project Number:	Project Title:
3082	Affordable Rental Housing Program
Projected Start Date:	Projected End Date:
07/01/2010	09/30/2016
Benefit Type: Direct Benefit (Households)	Completed Activity Actual End Date:
National Objective:	Responsible Organization:
Low/Mod	Village Parc Lafayette, LLC

Overall	Oct 1 thru Dec 31, 2015	To Date
Total Projected Budget from All Sources	N/A	\$0.00
Total Budget	(\$2,500,000.00)	\$0.00
Total Obligated	(\$2,500,000.00)	\$0.00
Total Funds Drawdown	\$0.00	\$0.00
Program Funds Drawdown	\$0.00	\$0.00
Program Income Drawdown	\$0.00	\$0.00
Program Income Received	\$0.00	\$0.00
Total Funds Expended	\$0.00	\$0.00
Village Parc Lafayette, LLC	\$0.00	\$0.00
Match Contributed	\$0.00	\$0.00

Activity Description:

Village Parc housing development in Lafayette Pariah

Location Description:

Lafayette Parish

Activity Progress Narrative:

Activity in the QPR as a result of obligation/deobligation of funds. No expenditures in the quarter.

	This Report Period	Cumulative Actual Total / Expected	
	Total	Total	
# of Properties	0	0/1	
	This Report Period	Cumulative Actual Total / Expected	
	Total	Total	



# of Housing Units	0	0/30
# of Multifamily Units	0	0/30

	This Report Period			Cumulative Actual Total / Expected			
	Low	Mod	Total	Low	Mod	Total	Low/Mod
# of Households	0	0	0	0/16	0/0	0/30	0
# Renter Households	0	0	0	0/16	0/0	0/30	0

Activity Locations

No Activity Locations found.

Other Funding Sources Budgeted - Detail

No Other Match Funding Sources Found

Other Funding Sources

No Other Funding Sources Found Total Other Funding Sources



29RHPP1500 - Lafourche Housing Authority Top 5 - Lafourche Housing Authority (RHPP)

Activitiy Category:	Activity Status:
Affordable Rental Housing	Under Way
Project Number:	Project Title:
3082	Affordable Rental Housing Program
Projected Start Date:	Projected End Date:
03/19/2009	03/31/2016
Benefit Type: Direct Benefit (Households)	Completed Activity Actual End Date:
National Objective:	Responsible Organization:
Low/Mod	Lafourche Parish Council

Overall	Oct 1 thru Dec 31, 2015	To Date
Total Projected Budget from All Sources	N/A	\$1,816,452.65
Total Budget	\$0.00	\$1,816,452.65
Total Obligated	\$0.00	\$1,816,452.65
Total Funds Drawdown	\$24,745.30	\$1,816,447.45
Program Funds Drawdown	\$24,745.30	\$1,816,447.45
Program Income Drawdown	\$0.00	\$0.00
Program Income Received	\$0.00	\$0.00
Total Funds Expended	\$24,745.30	\$2,016,756.70
Lafourche Parish Council	\$24,745.30	\$2,016,756.70
Match Contributed	\$0.00	\$0.00

Activity Description:

The state is required to spend at least 10.6 percent (\$46,520,525 of the first allocation) of the entire allocation on affordable rental housing activities. Fifty percent of this dedicated portion shall be allocated to the five most damaged parishes, in proportion to their damages, for eligible programs to be administered by the parish. The remaining 50 percent will be administered by the state for implementation of affordable rental housing projects. The top 5 impacted parishes will have the option of establishing their own affordable rental housing programs or using their portion of the affordable rental housing allocation to participate in the state-implemented program.

Location Description:

Lafourche Housing Authority 500 block of Greenville Street Raceland, La

Activity Progress Narrative:

Final funds disbursed for reimbursement of final hard costs and project delivery of Parish implemented development.





Accomplishments Performance Measures

	This Report Period	Cumulative Actual Total / Expected
	Total	Total
# of Properties	0	1/1
Activity funds eligible for DREF	99866	454112/45411

	This Report Period	Cumulative Actual Total / Expected
	Total	Total
# of Housing Units	0	7/7
# of Multifamily Units	0	0/7
# of Singlefamily Units	0	7/0

Beneficiaries Performance Measures

		This Report Per	iod	Cumula	tive Actual Tota	I / Expected	
	Low	Mod	Total	Low	Mod	Total	Low/Mod
# of Households	0	0	0	7/0	0/7	7/7	100.00
# Renter Households	0	0	0	7/0	0/7	7/7	100.00

Activity Locations

No Activity Locations found.

Other Funding Sources Budgeted - Detail

No Other Match Funding Sources Found

Other Funding Sources No Other Funding Sources Found

Total Other Funding Sources



29RHPP1501 - Lafourche Arc Top 5 - Lafourche Arc (RHPP)

Affordable Rental Housing **Projected Start Date:** Direct Benefit (Households)

National Objective: Low/Mod

Activitiy Category:

Project Number:

3082

03/01/2013

Benefit Type:

Activity Status: Under Way **Project Title:** Affordable Rental Housing Program **Projected End Date:** 03/01/2016 **Completed Activity Actual End Date:**

Responsible Organization: Lafourche Parish Council

Overall	Oct 1 thru Dec 31, 2015	To Date
Total Projected Budget from All Sources	N/A	\$1,183,547.35
Total Budget	\$0.00	\$1,183,547.35
Total Obligated	\$0.00	\$1,183,547.35
Total Funds Drawdown	\$11,409.00	\$1,183,546.89
Program Funds Drawdown	\$11,409.00	\$1,183,546.89
Program Income Drawdown	\$0.00	\$0.00
Program Income Received	\$0.00	\$0.00
Total Funds Expended	\$11,409.00	\$983,237.64
Lafourche Parish Council	\$11,409.00	\$983,237.64
Match Contributed	\$0.00	\$0.00

Activity Description:

Affordable Housing in Lafourche Parish, LA

Location Description:

Lafourche Arc 109 Westover Drive Thibodaux, La

Activity Progress Narrative:

Final funds disbursed for reimbursement of final hard costs and project delivery of Parish implemented development.

	This Report Period	Cumulative Actual Total / Expected
	Total	Total
# of Properties	0	0/1
Activity funds eligible for DREF	52931	295886/29588



	This Report Period	Cumulative Actual Total / Expected
	Total	Total
# of Housing Units	0	0/5
# of Multifamily Units	0	0/5

	т	This Report Peri	iod	Cumula	tive Actual Tota	I / Expected	
	Low	Mod	Total	Low	Mod	Total	Low/Mod
# of Households	0	0	0	0/0	0/5	0/5	0
# Renter Households	0	0	0	0/0	0/5	0/5	0

Activity Locations

No Activity Locations found.

Other Funding Sources Budgeted - Detail

No Other Match Funding Sources Found

Other Funding Sources

No Other Funding Sources Found Total Other Funding Sources



36RHPS1501 - Bywater Art Lofts II Bywater Art Lofts II (RHPS)

Activitiy Category:	Activity Status:
Affordable Rental Housing	Under Way
Project Number:	Project Title:
3082	Affordable Rental Housing Program
Projected Start Date:	Projected End Date:
07/01/2010	03/31/2016
Benefit Type: Direct Benefit (Households)	Completed Activity Actual End Date:
National Objective:	Responsible Organization:
Low/Mod	Historic Restoration Inc., Properties

Overall	Oct 1 thru Dec 31, 2015	To Date
Total Projected Budget from All Sources	N/A	\$3,932,256.00
Total Budget	\$0.00	\$3,932,256.00
Total Obligated	\$0.00	\$3,932,256.00
Total Funds Drawdown	\$0.00	\$3,932,247.00
Program Funds Drawdown	\$0.00	\$3,932,247.00
Program Income Drawdown	\$0.00	\$0.00
Program Income Received	\$0.00	\$0.00
Total Funds Expended	\$0.00	\$3,932,247.00
Match Contributed	\$0.00	\$0.00

Activity Description:

Bywater Art Lofts II housing development in Orleans Parish

Location Description:

3726 Dauphine St, New Orleans, LA 70117

Activity Progress Narrative:

In QPR to report performance measures only. No expenditures during the quarter.

	This Report Period	Cumulative Actual Total / Expected
	Total	Total
# of Properties	0	1/1
Activity funds eligible for DREF	0	983062/98306



	This Report Period	Cumulative Actual Total / Expected
	Total	Total
# of Housing Units	0	30/30
# of Multifamily Units	0	30/30

	This Report Period			Cumulative	Cumulative Actual Total / Expected		
	Low	Mod	Total	Low	Mod	Total	Low/Mod
# of Households	0	0	0	12/0	15/30	30/30	90.00
# Renter Households	0	0	0	12/0	15/30	30/30	90.00

Activity Locations

No Activity Locations found.

Other Funding Sources Budgeted - Detail

No Other Match Funding Sources Found

Other Funding Sources

No Other Funding Sources Found Total Other Funding Sources



55RHPP1502 - Disaster Infill Housing Top 5 - Disaster Infill Housing

Activitiy Category:	Activity Status:
Affordable Rental Housing	Under Way
Project Number:	Project Title:
3082	Affordable Rental Housing Program
Projected Start Date:	Projected End Date:
07/15/2013	03/31/2016
Benefit Type: Direct Benefit (Households)	Completed Activity Actual End Date:
National Objective:	Responsible Organization:
Low/Mod	Terrebonne Parish

Overall	Oct 1 thru Dec 31, 2015	To Date
Total Projected Budget from All Sources	N/A	\$3,160,000.00
Total Budget	\$0.00	\$3,160,000.00
Total Obligated	\$0.00	\$3,160,000.00
Total Funds Drawdown	\$0.00	\$2,717,677.83
Program Funds Drawdown	\$0.00	\$2,717,677.83
Program Income Drawdown	\$0.00	\$0.00
Program Income Received	\$0.00	\$0.00
Total Funds Expended	\$0.00	\$2,717,677.83
Terrebonne Parish	\$0.00	\$2,717,677.83
Match Contributed	\$0.00	\$0.00

Activity Description:

The Infill Housing Program in Terrebonne Parish is to revitalize communities damaged by Hurricanes Gustav/lke, eliminate the blight of vacant properties, and increase the availability of affordable rental housing for low to moderate income persons. This will be accomplished by partnering with the non-profits to construct new housing units on vacant parcels or rehab vacant housing units on scattered sites.

Location Description:

2 Completed To Date: 262 T. Leigh Drive, Houma, LA 303 A Merrill Dr, Houma, LA

Activity Progress Narrative:

In QPR to report performance measures only. No expenditures during the quarter.

Accomplishments Performance Measures

This Report Period

Total

Cumulative Actual Total / Expected

Total



# of Properties	0	19/19
Activity funds eligible for DREF	2	679420/79000

	This Report Period	Cumulative Actual Total / Expected
	Total	Total
# of Housing Units	0	49/19
# of Multifamily Units	0	2/0
# of Singlefamily Units	0	47/19

		This Report Period		Cumula	Cumulative Actual Total / Expected		
	Low	Mod	Total	Low	Mod	Total	Low/Mod
# of Households	0	0	0	38/0	0/19	49/19	77.55
# Renter Households	0	0	0	38/0	0/19	49/19	77.55

Activity Locations

No Activity Locations found.

Other Funding Sources Budgeted - Detail

No Other Match Funding Sources Found

Other Funding Sources

No Other Funding Sources Found Total Other Funding Sources



55RHPP1503 - Bayou Cane Top 5 - Bayou Cane (RHPP)

Activitiy Category:	Activity Status:
Affordable Rental Housing	Under Way
Project Number:	Project Title:
3082	Affordable Rental Housing Program
Projected Start Date:	Projected End Date:
03/19/2009	03/19/2019
Benefit Type: Direct Benefit (Households)	Completed Activity Actual End Date:
National Objective:	Responsible Organization:
Low/Mod	Terrebonne Parish

Overall	Oct 1 thru Dec 31, 2015	To Date
Total Projected Budget from All Sources	N/A	\$6,040,000.00
Total Budget	\$0.00	\$6,040,000.00
Total Obligated	\$0.00	\$6,040,000.00
Total Funds Drawdown	\$10,047.64	\$5,592,271.32
Program Funds Drawdown	\$10,047.64	\$5,592,271.32
Program Income Drawdown	\$0.00	\$0.00
Program Income Received	\$0.00	\$0.00
Total Funds Expended	\$10,047.64	\$5,592,271.32
Terrebonne Parish	\$10,047.64	\$5,592,271.32
Match Contributed	\$0.00	\$0.00

Activity Description:

The state is required to spend at least 10.6 percent (\$46,520,525 of the first allocation) of the entire allocation on affordable rental housing activities. Fifty percent of this dedicated portion shall be allocated to the five most damaged parishes, in proportion to their damages, for eligible programs to be administered by the parish. The remaining 50 percent will be administered by the state for implementation of affordable rental housing projects. The top 5 impacted parishes will have the option of establishing their own affordable rental housing programs or using their portion of the affordable rental housing allocation to participate in the state-implemented program.

Location Description:

Terrebonne Parish

Activity Progress Narrative:

Funds disbursed were for Project Delivery.

	This Report Period	Cumulative Actual Total / Expected
	Total	Total
# of Properties	34	35/1



	This Report Period			Cumulative Actual Total / Expected				
	Low	Mod	Total	Low	Mod	Total	Low/Mod	
# of Households	21	0	34	41/0	0/50	65/82	63.08	
# Renter Households	21	0	34	41/0	0/50	65/82	63.08	

Activity Locations

No Activity Locations found.

Other Funding Sources Budgeted - Detail

No Other Match Funding Sources Found

Other Funding Sources

No Other Funding Sources Found Total Other Funding Sources





57RHPS1501 - James A. Herod Apts 2 James A. Herod Apartments 2 (RHPS)

Activitiy Category:	Activity Status:
Affordable Rental Housing	Under Way
Project Number:	Project Title:
3082	Affordable Rental Housing Program
Projected Start Date:	Projected End Date:
07/01/2010	03/31/2016
Benefit Type: Direct Benefit (Households)	Completed Activity Actual End Date:
National Objective:	Responsible Organization:
Low/Mod	James A. Herod Apartments, Inc.

Overall	Oct 1 thru Dec 31, 2015	To Date
Total Projected Budget from All Sources	N/A	\$1,764,123.00
Total Budget	\$0.00	\$1,764,123.00
Total Obligated	\$0.00	\$1,764,123.00
Total Funds Drawdown	\$0.00	\$1,675,916.85
Program Funds Drawdown	\$0.00	\$1,675,916.85
Program Income Drawdown	\$0.00	\$0.00
Program Income Received	\$0.00	\$0.00
Total Funds Expended	\$0.00	\$1,675,916.85
James A. Herod Apartments, Inc.	\$0.00	\$1,675,916.85
Match Contributed	\$0.00	\$0.00

Activity Description:

James A. Herod Apartments 2 housing development in Vermilion Parish

Location Description:

Vermilion Parish

Activity Progress Narrative:

In QPR to report performance measures only. No expenditures during the quarter.

	This Report Period	Cumulative Actual Total / Expected
	Total	Total
# of Properties	0	0/1
Activity funds eligible for DREF	1	418979/44103



	This Report Period	Cumulative Actual Total / Expected
	Total	Total
# of Housing Units	0	5/21
# of Multifamily Units	0	5/21

	This Report Period		Cumulative Actual Total / Expected				
	Low	Mod	Total	Low	Mod	Total	Low/Mod
# of Households	0	0	0	2/0	3/21	5/21	100.00
# Renter Households	0	0	0	2/0	3/21	5/21	100.00

Activity Locations

No Activity Locations found.

Other Funding Sources Budgeted - Detail

No Other Match Funding Sources Found

Other Funding Sources

No Other Funding Sources Found Total Other Funding Sources



65RHPS1501 - Compass Group 65RHPS1501 - Compass Group

Activitiy Category:	Activity Status:
Affordable Rental Housing	Under Way
Project Number:	Project Title:
3082	Affordable Rental Housing Program
Projected Start Date:	Projected End Date:
01/01/2010	12/31/2016
Benefit Type: Direct Benefit (Households)	Completed Activity Actual End Date:
National Objective:	Responsible Organization:
Low/Mod	The Compass Group, LLC

Overall	Oct 1 thru Dec 31, 2015	To Date
Total Projected Budget from All Sources	N/A	\$219,115.00
Total Budget	\$0.00	\$219,115.00
Total Obligated	\$0.00	\$219,115.00
Total Funds Drawdown	\$7,037.67	\$110,617.20
Program Funds Drawdown	\$7,037.67	\$110,617.20
Program Income Drawdown	\$0.00	\$0.00
Program Income Received	\$0.00	\$0.00
Total Funds Expended	\$7,037.67	\$110,617.20
The Compass Group, LLC	\$7,037.67	\$110,617.20
Match Contributed	\$0.00	\$0.00

Activity Description:

This is for project delivery costs for the State - Affordable Rental (ARP) program.

Location Description:

Across Louisiana

Activity Progress Narrative:

Costs were for final payments on State ARP; follow ups for 2014 audits; review SLR for 2 ARP deals; assistance with Cyrus Homes.

	This Report Period	Cumulative Actual Total / Expected
	Total	Total
# of Properties	0	0/0
Activity funds eligible for DREF	1760	27654/54778



	This Report Period	Cumulative Actual Total / Expected
	Total	Total
# of Housing Units	0	0/0
# of Multifamily Units	0	0/0

	This Report Period		Cumula	Cumulative Actual Total / Expected			
	Low	Mod	Total	Low	Mod	Total	Low/Mod
# of Households	0	0	0	0/0	0/0	0/0	0
# Renter Households	0	0	0	0/0	0/0	0/0	0

Activity Locations

No Activity Locations found.

Other Funding Sources Budgeted - Detail

No Other Match Funding Sources Found

Other Funding Sources

No Other Funding Sources Found Total Other Funding Sources



65RHPS1502 - Pan American Pan American - 65RHPS1502

Activitiy Category:	Activity Status:
Affordable Rental Housing	Under Way
Project Number:	Project Title:
3082	Affordable Rental Housing Program
Projected Start Date:	Projected End Date:
05/14/2015	12/31/2016
Benefit Type: Direct Benefit (Households)	Completed Activity Actual End Date:
National Objective:	Responsible Organization:
Low/Mod	Pan American Engineers Inc

Overall	Oct 1 thru Dec 31, 2015	To Date
Total Projected Budget from All Sources	N/A	\$48,600.00
Total Budget	\$0.00	\$48,600.00
Total Obligated	\$0.00	\$48,600.00
Total Funds Drawdown	\$5,032.50	\$9,890.00
Program Funds Drawdown	\$5,032.50	\$9,890.00
Program Income Drawdown	\$0.00	\$0.00
Program Income Received	\$0.00	\$0.00
Total Funds Expended	\$5,032.50	\$9,890.00
Pan American Engineers Inc	\$5,032.50	\$9,890.00
Match Contributed	\$0.00	\$0.00

Activity Description:

This is for project delivery costs for the State - Affordable Rental (ARP) program.

Location Description:

Across Louisiana

Activity Progress Narrative:

Funds expended are for Davis Bacon final review's prior to retainage of development.

	This Report Period	Cumulative Actual Total / Expected
	Total	Total
# of Properties	0	0/0
Activity funds eligible for DREF	1259	2473/12150



	This Report Period	Cumulative Actual Total / Expected
	Total	Total
# of Housing Units	0	0/0
# of Multifamily Units	0	0/0
# of Singlefamily Units	0	0/0

		This Report Period		Cumula	Cumulative Actual Total / Expected		
	Low	Mod	Total	Low	Mod	Total	Low/Mod
# of Households	0	0	0	0/0	0/0	0/0	0
# Renter Households	0	0	0	0/0	0/0	0/0	0

Activity Locations

No Activity Locations found.

Other Funding Sources Budgeted - Detail

No Other Match Funding Sources Found

Other Funding Sources

No Other Funding Sources Found Total Other Funding Sources



65RPGS1501 - Compass Group 65RPGS1501 - Compass Group

Activitiy Category:	Activity Status:
Affordable Rental Housing	Under Way
Project Number:	Project Title:
3082	Affordable Rental Housing Program
Projected Start Date:	Projected End Date:
01/01/2010	12/31/2016
Benefit Type: Direct Benefit (Households)	Completed Activity Actual End Date:
National Objective:	Responsible Organization:
Low/Mod	The Compass Group, LLC

Overall	Oct 1 thru Dec 31, 2015	To Date
Total Projected Budget from All Sources	N/A	\$243,451.00
Total Budget	\$0.00	\$243,451.00
Total Obligated	\$0.00	\$243,451.00
Total Funds Drawdown	\$15,037.55	\$56,007.55
Program Funds Drawdown	\$15,037.55	\$56,007.55
Program Income Drawdown	\$0.00	\$0.00
Program Income Received	\$0.00	\$0.00
Total Funds Expended	\$15,037.55	\$56,007.55
The Compass Group, LLC	\$15,037.55	\$56,007.55
Match Contributed	\$0.00	\$0.00

Activity Description:

This is for program delivery for the Gustav/Ike Piggyback program.

Location Description:

Throughout the state.

Activity Progress Narrative:

Program Delivery for consulting fees for financial analysis of G/I Piggyback transactions and for review of annual audited financial statements for completed G/I Piggyback projects.

	This Report Period	Cumulative Actual Total / Expected
	Total	Total
# of Properties	0	0/0
Activity funds eligible for DREF	3251	14002/60862



	This Report Period	Cumulative Actual Total / Expected
	Total	Total
# of Housing Units	0	0/0
# of Multifamily Units	0	0/0
# of Singlefamily Units	0	0/0

		This Report Period		Cumula	Cumulative Actual Total / Expected		
	Low	Mod	Total	Low	Mod	Total	Low/Mod
# of Households	0	0	0	0/0	0/0	0/0	0
# Renter Households	0	0	0	0/0	0/0	0/0	0

Activity Locations

No Activity Locations found.

Other Funding Sources Budgeted - Detail

No Other Match Funding Sources Found

Other Funding Sources

No Other Funding Sources Found Total Other Funding Sources Amount

Project # / Title: 3084 / Fishery Recovery and Fishery Infrastructure Program

Grantee Activity Number:12FSCC3501 - Commercial Fishing FacilityActivity Title:Cameron Commercial Fishing Facility (FSCC)

Activitiy Category:	Activity Status:
Rehabilitation/reconstruction of public facilities	Under Way
Project Number:	Project Title:
3084	Fishery Recovery and Fishery Infrastructure Program
Projected Start Date:	Projected End Date:
06/30/2010	06/30/2017
Benefit Type: Area Benefit (Census)	Completed Activity Actual End Date:
National Objective:	Responsible Organization:
Urgent Need	Cameron Parish Police Jury

Overall

Oct 1 thru Dec 31, 2015 To Date



Total Projected Budget from All Sources	N/A	\$900,000.00
Total Budget	\$0.00	\$900,000.00
Total Obligated	\$0.00	\$900,000.00
Total Funds Drawdown	\$93,784.73	\$900,000.00
Program Funds Drawdown	\$93,784.73	\$900,000.00
Program Income Drawdown	\$0.00	\$0.00
Program Income Received	\$0.00	\$0.00
Total Funds Expended	\$93,784.73	\$900,000.00
Cameron Parish Police Jury	\$93,784.73	\$900,000.00
Office of Community Development (OCD), Disaster	\$0.00	\$0.00
Match Contributed	\$0.00	\$0.00

Activity Description:

Cameron Commercial Fishing Facility

Location Description:

Cameron Parish

Activity Progress Narrative:

Cameron Fisheries Phase II Project - Full application dated 12/16/11; Application approved 1/3/12; Construction Contract dated 5/27/14; Notice to Proceed issued 6/18/14; Construction Underway, project is 97 percent complete; all of these grant funds are now expended.

Accomplishments Performance Measures

	This Report Period	Cumulative Actual Total / Expected
	Total	Total
# of Public Facilities	0	0/0
# of Non-business Organizations	0	0/0

Beneficiaries Performance Measures

	Beneficiaries - A	Beneficiaries - Area Benefit Census Method			
	Low	Mod	Total	Low/Mod	
# of Persons	2316	2081	9926	44.30	
LMI%:				44.3	

Activity Locations

No Activity Locations found.

Other Funding Sources Budgeted - Detail

No Other Match Funding Sources Found



Other Funding Sources

No Other Funding Sources Found Total Other Funding Sources



Grantee Activity Number: Activity Title:

26FSCC3502 - Fish Market LaFitte Fish Market (FSCC)

Activitiy Category:

Econ. development or recovery activity that creates/retains

Project Number:

3084

Projected Start Date: 06/30/2010

Benefit Type: Direct Benefit (Persons)

National Objective: Urgent Need Activity Status: Under Way Project Title: Fishery Recovery and Fishery Infrastructure Program Projected End Date: 06/30/2017 Completed Activity Actual End Date:

Responsible Organization: Jefferson Parish

Overall	Oct 1 thru Dec 31, 2015	To Date
Total Projected Budget from All Sources	N/A	\$300,000.00
Total Budget	\$0.00	\$300,000.00
Total Obligated	\$0.00	\$300,000.00
Total Funds Drawdown	\$22,276.26	\$300,000.00
Program Funds Drawdown	\$22,276.26	\$300,000.00
Program Income Drawdown	\$0.00	\$0.00
Program Income Received	\$0.00	\$0.00
Total Funds Expended	\$22,276.26	\$300,000.00
Jefferson Parish	\$22,276.26	\$300,000.00
Match Contributed	\$0.00	\$0.00

Activity Description:

Fish Market

Location Description:

LaFitte

Activity Progress Narrative:

This is from Pete Vicari General Contractor for construction services.

	This Report Period	Cumulative Actual Total / Expected
	Total	Total
# of buildings (non-residential)	0	0/0
# of Businesses	0	0/0



	This	Report Period		Cumulative	Actual Total / Ex	cpected	
	Low	Mod	Total	Low	Mod	Total	Low/Mod
# of Persons	0	0	0	0/0	0/0	0/0	0

Activity Locations

No Activity Locations found.

Other Funding Sources Budgeted - Detail

No Other Match Funding Sources Found

Other Funding Sources

No Other Funding Sources Found Total Other Funding Sources



Grantee Activity Number:

29FSCC3502-Nerby Collins-Lafourche Fisheries

Activity Title:

Lafourche Fisheries-Nerby Collins-29FSCC3502

Activitiy Category:	Activity Status:
Rehabilitation/reconstruction of public facilities	Under Way
Project Number:	Project Title:
3084	Fishery Recovery and Fishery Infrastructure Program
Projected Start Date:	Projected End Date:
08/01/2013	06/21/2017
Benefit Type: Area Benefit (Census)	Completed Activity Actual End Date:
National Objective:	Responsible Organization:
Urgent Need	Lafourche Parish Council

Overall	Oct 1 thru Dec 31, 2015	To Date
Total Projected Budget from All Sources	N/A	\$625,700.00
Total Budget	\$0.00	\$625,700.00
Total Obligated	\$0.00	\$625,700.00
Total Funds Drawdown	\$356,313.69	\$477,025.69
Program Funds Drawdown	\$356,313.69	\$477,025.69
Program Income Drawdown	\$0.00	\$0.00
Program Income Received	\$0.00	\$0.00
Total Funds Expended	\$356,313.69	\$477,025.69
Lafourche Parish Council	\$356,313.69	\$477,025.69
Match Contributed	\$0.00	\$0.00

Activity Description:

The proposed project site for this Coastal Communities Fisheries Recovery Program application is the Greater Lafourche Port Commission's Nerby Collins Commercial Fisherman's Marina located at Port Fourchon. The Nerby Collins Commercial Fisherman's Marina provides dock space and shore power free of charge to commercial fishermen. The marina is in need of bulkhead improvements for the dock space provided to commercial fishermen. This project would include the installation of approximately 514 linear feet of vinyl sheet bulkhead with wood bumpers for use by fishermen with small to medium size vessels.

Location Description:

239 A.J. Estay Road, Port Fourchon, LA

Activity Progress Narrative:

Engineering services to complete the project design and bid phase and for project representation during construction; and for construction services including repairing all wharves and installing new pile clusters, cutting vinyl sheet piles to grade and cleaning the job site.



Accomplishments Performance Measures

	This Report Period	Cumulative Actual Total / Expected
	Total	Total
# of Public Facilities	0	0/1

Beneficiaries Performance Measures

	Beneficiari	Beneficiaries - Area Benefit Census Method		I
	Low	Mod	Total	Low/Mod
# of Persons	0	0	88250	0.00
LMI%:				40.22

Activity Locations

No Activity Locations found.

Other Funding Sources Budgeted - Detail

No Other Match Funding Sources Found

Other Funding Sources

No Other Funding Sources Found Total Other Funding Sources





Grantee Activity Number:

Activity Title:

38FSCC3501-Buras Boat Harbor-Plaquemines Fisheries Plaquemines Fisheries-Buras Boat Harbor-38FSCC3501

Activitiy Category:	Activity Status:
Rehabilitation/reconstruction of public facilities	Under Way
Project Number:	Project Title:
3084	Fishery Recovery and Fishery Infrastructure Program
Projected Start Date:	Projected End Date:
10/09/2012	12/15/2016
Benefit Type: Area Benefit (Census)	Completed Activity Actual End Date:
National Objective:	Responsible Organization:
Urgent Need	Plaquemines Parish Government

Overall	Oct 1 thru Dec 31, 2015	To Date
Total Projected Budget from All Sources	N/A	\$1,350,000.00
Total Budget	\$0.00	\$1,350,000.00
Total Obligated	\$0.00	\$1,350,000.00
Total Funds Drawdown	\$627,332.68	\$642,332.68
Program Funds Drawdown	\$627,332.68	\$642,332.68
Program Income Drawdown	\$0.00	\$0.00
Program Income Received	\$0.00	\$0.00
Total Funds Expended	\$627,332.68	\$642,332.68
Plaquemines Parish Government	\$627,332.68	\$642,332.68
Match Contributed	\$0.00	\$0.00

Activity Description:

Plaquemines Parish proposes to use its Gustav/Ike Sustainable Fisheries Grant Allocation of \$900,000 to mitigate the Buras Boat Harbor Site in order to provide permanent site improvements that will create capacity for current and future fisheries programs. Site improvements will consist of the following:

• Four hundred (400) linear feet of bulkhead and concrete dock

• Access to electricity and water will be set up on the dock so any vessels or equipment needing these services can have access quickly and be used to its highest efficiency

- · Grading will be performed on the property to level the ground
- · Limestone will be added to create a better road and working surface

• An eight foot (8) tall, two hundred and sixty two (262) linear feet, chain-linked fence will be erected to make sure security measures are in place.

Location Description:

Buras Boat Harbor Road, Buras, LA 70041

Plaquemines Parish



Activity Progress Narrative:

This is for expenses related to the construction of the project.

Accomplishments Performance Measures

	This Report Period	Cumulative Actual Total / Expected		
	Total	Total		
# of Public Facilities	0	0/1		
# of Non-business Organizations	0	0/0		

Beneficiaries Performance Measures

	Beneficiaries	Beneficiaries - Area Benefit Census Method		I.
	Low	Mod	Total	Low/Mod
# of Persons	6586	4181	26028	41.37
LMI%:				41.37

Activity Locations

No Activity Locations found.

Other Funding Sources Budgeted - Detail

No Other Match Funding Sources Found

Other Funding Sources

No Other Funding Sources Found Total Other Funding Sources Amount



340



44FSCC3502-Yscloskey Ice House-St. Bernard St. Bernard-Yscloskey Ice House-44FSCC3502

Activitiy Category:	Activity Status:
Rehabilitation/reconstruction of a public improvement	Under Way
Project Number:	Project Title:
3084	Fishery Recovery and Fishery Infrastructure Program
Projected Start Date:	Projected End Date:
04/01/2014	12/31/2016
Benefit Type: Area Benefit (Census)	Completed Activity Actual End Date:
National Objective:	Responsible Organization:
Low/Mod	St. Bernard Parish Government

Overall	Oct 1 thru Dec 31, 2015	To Date
Total Projected Budget from All Sources	N/A	\$0.00
Total Budget	(\$350,000.00)	\$0.00
Total Obligated	(\$350,000.00)	\$0.00
Total Funds Drawdown	\$0.00	\$0.00
Program Funds Drawdown	\$0.00	\$0.00
Program Income Drawdown	\$0.00	\$0.00
Program Income Received	\$0.00	\$0.00
Total Funds Expended	\$0.00	\$0.00
St. Bernard Parish Government	\$0.00	\$0.00
Match Contributed	\$0.00	\$0.00

Activity Description:

The Yscloskey Ice House project would consist of redevelopment and construction of the existing site to meet current standards and requirements of federal flood insurance policies. In order to restore the facility to good working order, the following scope of work is proposed.

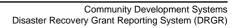
First, the existing reinforced concrete structure will be completely renovated and all existing mechanical and electrical equipment within would be replaced. The existing reinforced concrete structure will be retrofitted to comply with current wind and flood loading requirements (v-zone standards) and constructed to comply with "wet flood-proofing" standards. The ice-making mechanical and electrical equipment will be elevated above the flood elevation on an interior "mezzanine" level or on the exiting roof top.

Location Description:

St. Bernard Parish

Activity Progress Narrative:

Activity in the QPR as a result of obligation/deobligation of funds. No expenditures in the quarter.





Accomplishments Performance Measures

No Accomplishments Performance Measures

Beneficiaries Performance Measures

	Beneficiaries - Ar	Beneficiaries - Area Benefit Census Method		
	Low	Mod	Total	Low/Mod
# of Persons	544	230	1233	62.77
LMI%:				62.77

Activity Locations

No Activity Locations found.

Other Funding Sources Budgeted - Detail

No Other Match Funding Sources Found

Other Funding Sources

No Other Funding Sources Found Total Other Funding Sources



Grantee Activity Number:

55FSCC3501-Falgout Canal-Terrebonne Fisheries

Activity Title:

Low/Mod

Terrebonne Fisheries-Falgout Canal-55FSCC3501

Activitiy Category:
Rehabilitation/reconstruction of public facilities
Project Number:
3084
Projected Start Date:
07/09/2013
Benefit Type: Area Benefit (Census)
National Objective:

Activity Status: Under Way Project Title: Fishery Recovery and Fishery Infrastructure Program Projected End Date: 12/31/2016 Completed Activity Actual End Date:

Responsible Organization: Terrebonne Parish

Overall	Oct 1 thru Dec 31, 2015	To Date
Total Projected Budget from All Sources	N/A	\$1,300,000.00
Total Budget	\$0.00	\$1,300,000.00
Total Obligated	\$0.00	\$1,300,000.00
Total Funds Drawdown	\$986,219.70	\$986,219.70
Program Funds Drawdown	\$986,219.70	\$986,219.70
Program Income Drawdown	\$0.00	\$0.00
Program Income Received	\$0.00	\$0.00
Total Funds Expended	\$986,219.70	\$986,219.70
Terrebonne Parish	\$986,219.70	\$986,219.70
Match Contributed	\$0.00	\$0.00

Activity Description:

This project will include the replacement of the current barge, aprons, pilot house, dolphin piles and reworking of the winch system.

Location Description:

Falgout Canal Road, Theriot, LA 70397

Activity Progress Narrative:

SeaLevel Construction, Inc. invoice for construction work completed through August 31, 2015 and through November 2,2015.

Accomplishments Performance Measures



	Beneficiaries - Area Benefit Census Method		ł	
	Low	Mod	Total	Low/Mod
# of Persons	2292	1269	6953	51.22
LMI%:				51.22

Activity Locations

No Activity Locations found.

Other Funding Sources Budgeted - Detail

No Other Match Funding Sources Found

Other Funding Sources

No Other Funding Sources Found **Total Other Funding Sources**





65FITA1000 - LSU Market Maker Market Maker Program (FITA)

Activitiy Category:	Activity Status:
Public services	Under Way
Project Number:	Project Title:
3084	Fishery Recovery and Fishery Infrastructure Program
Projected Start Date:	Projected End Date:
03/19/2010	03/19/2019
Benefit Type: Area Benefit (Census)	Completed Activity Actual End Date:
National Objective:	Responsible Organization:
Urgent Need	Louisiana State University

Overall	Oct 1 thru Dec 31, 2015	To Date
Total Projected Budget from All Sources	N/A	\$125,000.00
Total Budget	\$0.00	\$125,000.00
Total Obligated	\$0.00	\$125,000.00
Total Funds Drawdown	\$2,234.90	\$124,787.56
Program Funds Drawdown	\$2,234.90	\$124,787.56
Program Income Drawdown	\$0.00	\$0.00
Program Income Received	\$0.00	\$0.00
Total Funds Expended	\$2,234.90	\$124,787.56
Louisiana State University	\$2,234.90	\$124,787.56
Match Contributed	\$0.00	\$0.00

Activity Description:

The Market Maker program allows fishermen to find buyers for thier catch via an online auction clearinghouse.

Location Description:

Accross State

Activity Progress Narrative:

Travel for LSU staff to the Market Maker meeting to provide technology training, outreach, and technical assistance to commercial fisherman.

	This Report Period	Cumulative Actual Total / Expected
	Total	Total
# of Public Facilities	0	0/1



	Beneficiaries - Area Benefit Census Method		l i	
	Low	Mod	Total	Low/Mod
# of Persons	1177322	713210	4332884	43.63
LMI%:				43.63

Activity Locations

No Activity Locations found.

Other Funding Sources Budgeted - Detail

No Other Match Funding Sources Found

Other Funding Sources No Other Funding Sources Found Total Other Funding Sources Amount

Project # / Title: 3086 / Municipalities Infrastructure Program

Grantee Activity Number:	01MIPS2101-Drainage/Street Improv-Mermentau
Activity Title:	Mermentau-Drainage/Street Improv-01MIPS2101
Activitiy Category: Rehabilitation/reconstruction of public facilities	Activity Status: Under Way
Project Number:	Project Title:

3086 **Projected Start Date:** 05/01/2011

Benefit Type: Area Benefit (Census)

National Objective: Low/Mod 07/01/2016 Completed Activity Actual End Date:

Municipalities Infrastructure Program

Responsible Organization: Village of Mermentau

Projected End Date:



Overall Total Projected Budget from All Sources	Oct 1 thru Dec 31, 2015 N/A	To Date \$256,256.81
Total Budget	(\$24,696.19)	\$256,256.81
Total Obligated	(\$24,696.19)	\$256,256.81
Total Funds Drawdown	\$7,250.00	\$256,256.81
Program Funds Drawdown	\$7,250.00	\$256,256.81
Program Income Drawdown	\$0.00	\$0.00
Program Income Received	\$0.00	\$0.00
Total Funds Expended	\$7,250.00	\$256,256.81
Village of Mermentau	\$7,250.00	\$256,256.81
Match Contributed	\$0.00	\$0.00

Activity Description:

The proposed project consists of the creation of a storm water detention area, the replacing of inadequately sized culverts, the installation of erosion control measures and street repairs at the cross drains.

Location Description:

Mermentau, La.

Activity Progress Narrative:

This is related to costs associated with the Monitoring Phase and Closeout Phase portion of CDBG Consulting fees associated with Project Delivery.

Accomplishments Performance Measures

	This Report Period	Cumulative Actual Total / Expected
	Total	Total
# of Public Facilities	0	0/1

Beneficiaries Performance Measures

Low			
LOW	Mod	Total	Low/Mod
263	99	709	51.06
			51.06
		Low Mod 263 99	

347

Activity Locations

No Activity Locations found.

Other Funding Sources Budgeted - Detail

No Other Match Funding Sources Found



Other Funding Sources

No Other Funding Sources Found Total Other Funding Sources



Grantee Activity Number:

01MIPS2301-Sewer System Rehab-Estherwood

Activity Title:

Urgent Need

Estherwood-Sewer System Rehab-01MIPS2301

Activitiy Category:
Rehabilitation/reconstruction of public facilities
Project Number:
3086
Projected Start Date:
05/01/2011
Benefit Type: Area Benefit (Census)
National Objective:

Activity Status: Under Way Project Title: Municipalities Infrastructure Program Projected End Date: 07/01/2016 Completed Activity Actual End Date:

Responsible Organization: Village of Estherwood

Overall	Oct 1 thru Dec 31, 2015	To Date
Total Projected Budget from All Sources	N/A	\$487,685.60
Total Budget	\$0.00	\$487,685.60
Total Obligated	\$0.00	\$542,647.00
Total Funds Drawdown	\$2,900.00	\$487,685.60
Program Funds Drawdown	\$2,900.00	\$487,685.60
Program Income Drawdown	\$0.00	\$0.00
Program Income Received	\$0.00	\$0.00
Total Funds Expended	\$2,900.00	\$487,685.60
Village of Estherwood	\$2,900.00	\$487,685.60
Match Contributed	\$0.00	\$0.00

Activity Description:

The purpose of the project is to remedy the deficiencies in the existing sewerage collection system.

Location Description:

Estherwood, La.

Activity Progress Narrative:

This is for costs associated with the Closeout Phase portion of CDBG Consulting fees associated with Project Delivery.

	This Report Period	Cumulative Actual Total / Expected
	Total	Total
# of Public Facilities	0	0/1



	Beneficiari	Beneficiaries - Area Benefit Census Method		
	Low	Mod	Total	Low/Mod
# of Persons	255	104	830	43.25
LMI%:				43.25

Activity Locations

No Activity Locations found.

Other Funding Sources Budgeted - Detail

No Other Match Funding Sources Found

Other Funding Sources

No Other Funding Sources Found Total Other Funding Sources



Grantee Activity Number: Activity Title:

01MIPS3201-New Town Hall-lota lota-New Town Hall-01MIPS3201

Activitiy Category:	Activity Status:
Rehabilitation/reconstruction of public facilities	Under Way
Project Number:	Project Title:
3086	Municipalities Infrastructure Program
Projected Start Date:	Projected End Date:
05/01/2011	03/28/2016
Benefit Type: Area Benefit (Census)	Completed Activity Actual End Date:
National Objective:	Responsible Organization:
Low/Mod	Town of lota

Overall	Oct 1 thru Dec 31, 2015	To Date
Total Projected Budget from All Sources	N/A	\$833,736.00
Total Budget	\$0.00	\$833,736.00
Total Obligated	\$0.00	\$833,736.00
Total Funds Drawdown	\$31,049.10	\$796,389.56
Program Funds Drawdown	\$31,049.10	\$796,389.56
Program Income Drawdown	\$0.00	\$0.00
Program Income Received	\$0.00	\$0.00
Total Funds Expended	\$31,049.10	\$796,389.56
Town of lota	\$31,049.10	\$796,389.56
Match Contributed	\$0.00	\$0.00

Activity Description:

The proposed project consists of the demolition of the existing Town Hall, site improvements to increase its grade and the construction of a new 4,000 sq.ft. Town Hall.

Location Description:

lota, La.

Activity Progress Narrative:

This is for costs associated with the Construction portion of Public Facilities Improvements.

	This Report Period	Cumulative Actual Total / Expected
	Total	Total
# of Public Facilities	0	0/1



	Beneficiar	Beneficiaries - Area Benefit Census Method		
	Low	/ Mod	Total	Low/Mod
# of Persons	445	5 247	1348	51.34
LMI%:				51.34

Activity Locations

No Activity Locations found.

Other Funding Sources Budgeted - Detail

No Other Match Funding Sources Found

Other Funding Sources

No Other Funding Sources Found Total Other Funding Sources



Grantee Activity Number: Activity Title:

19MIPL2301-Sewer Rehab-Clinton Clinton-Sewer Rehab-19MIPL2301

Activitiy Category:
Rehabilitation/reconstruction of public facilities
Project Number:
3086
Projected Start Date:
04/01/2011
Benefit Type: Area Benefit (Census)
National Objective:

Low/Mod

Activity Status: Under Way Project Title: Municipalities Infrastructure Program Projected End Date: 12/31/2016 Completed Activity Actual End Date:

Responsible Organization: Town of Clinton

Overall	Oct 1 thru Dec 31, 2015	To Date
Total Projected Budget from All Sources	N/A	\$1,996,635.30
Total Budget	\$0.00	\$1,996,635.30
Total Obligated	\$0.00	\$1,996,635.30
Total Funds Drawdown	\$288,207.08	\$959,531.85
Program Funds Drawdown	\$288,207.08	\$959,531.85
Program Income Drawdown	\$0.00	\$0.00
Program Income Received	\$0.00	\$0.00
Total Funds Expended	\$288,207.08	\$959,531.85
Town of Clinton	\$288,207.08	\$959,531.85
Match Contributed	\$0.00	\$0.00

Activity Description:

The proposed project would bring the system back up to fully operable condition by replacing unrepairable system components or making repairs to equipment that is salvageable at the damaged lift station. They will also replace the damaged pumps. Additionally, they will strengthen the stations so that they are unlikely to experience damage from falling trees or flying debris.

Location Description:

Clinton, La.

Activity Progress Narrative:

Installation of lift station wet wells, piping, pumps, and other miscellaneous items. Engineer's Invoice which includes Construction Management and Resident Inspection Hours. Administration Invoice which includes general administration and labor compliance.

Accomplishments Performance Measures

This Report Period

Total

Cumulative Actual Total / Expected

Total



	ea Benefit Census Method			
	Low	Mod	Total	Low/Mod
# of Persons	575	282	1431	59.89
LMI%:				59.89

Activity Locations

No Activity Locations found.

Other Funding Sources Budgeted - Detail

No Other Match Funding Sources Found

Other Funding Sources

No Other Funding Sources Found Total Other Funding Sources



23MIPL3401-Armenco Drainage-New Iberia New Iberia-Armenco Drainage-23MIPL3401

Activitiy Category:	Activity Status:
Rehabilitation/reconstruction of public facilities	Under Way
Project Number:	Project Title:
3086	Municipalities Infrastructure Program
Projected Start Date:	Projected End Date:
12/01/2011	12/31/2016
Benefit Type: Area Benefit (Census)	Completed Activity Actual End Date:
National Objective:	Responsible Organization:
Low/Mod	City of New Iberia

Overall	Oct 1 thru Dec 31, 2015	To Date
Total Projected Budget from All Sources	N/A	\$2,000,000.00
Total Budget	\$0.00	\$2,000,000.00
Total Obligated	\$0.00	\$2,000,000.00
Total Funds Drawdown	\$1,091,106.50	\$2,000,000.00
Program Funds Drawdown	\$1,091,106.50	\$2,000,000.00
Program Income Drawdown	\$0.00	\$0.00
Program Income Received	\$0.00	\$0.00
Total Funds Expended	\$1,091,106.50	\$2,000,000.00
City of New Iberia	\$1,091,106.50	\$2,000,000.00
Match Contributed	\$0.00	\$0.00

Activity Description:

The purpose of this project is for the construction of a new piping system to convey all or part of the stormwater from the West End area of New Iberia to a new outfall at the Bayou Teche.

Location Description:

New Iberia, La.

Activity Progress Narrative:

Armenco Canal - 1/20/11 DRU approves application; 10/5/11 DRU clears original project environmentally; 9/4/12 DRU approves Project Amendment No. 1 to change the project originally approved to an alternative project; 2/4/13 DRU clears alternative project environmentally; 9/16/14 DRU approves engineering plans and specifications; 11/12/14 bids received by City; Construction underway project is 69 percent complete.

	This Report Period	Cumulative Actual Total / Expected
	Total	Total
# of Public Facilities	0	0/1



	Beneficiarie	s - Area Benefit	Census Metho	k
	Low	Mod	Total	Low/Mod
# of Persons	7147	3236	17869	58.11
LMI%:				58.11

Activity Locations

No Activity Locations found.

Other Funding Sources Budgeted - Detail

No Other Match Funding Sources Found

Other Funding Sources

No Other Funding Sources Found Total Other Funding Sources



Grantee Activity Number: Activity Title:

26MIPL2501- Police Operations-Gretna Gretna-Police Operations-26MIPL2501

Activitiy Category:	Activity Status:
Rehabilitation/reconstruction of public facilities	Under Way
Project Number:	Project Title:
3086	Municipalities Infrastructure Program
Projected Start Date:	Projected End Date:
01/01/2012	12/31/2016
Benefit Type: Area Benefit (Census)	Completed Activity Actual End Date:
National Objective:	Responsible Organization:
Low/Mod	City of Gretna

Overall	Oct 1 thru Dec 31, 2015	To Date
Total Projected Budget from All Sources	N/A	\$1,800,000.00
Total Budget	\$0.00	\$1,800,000.00
Total Obligated	\$0.00	\$1,800,000.00
Total Funds Drawdown	\$115,622.60	\$1,675,263.25
Program Funds Drawdown	\$115,622.60	\$1,675,263.25
Program Income Drawdown	\$0.00	\$0.00
Program Income Received	\$0.00	\$0.00
Total Funds Expended	\$115,622.60	\$1,675,263.25
City of Gretna	\$115,622.60	\$1,675,263.25
Match Contributed	\$0.00	\$0.00

Activity Description:

The purpose of this project is for hardening to protect its critical infrastructure, from a technology component aspect as well as a human component aspect.

Location Description:

Gretna, La.

Activity Progress Narrative:

This is for project field reports and architect's estimate. Project is 97.8 percent complete.

	This Report Period	Cumulative Actual Total / Expected
	Total	Total
# of Public Facilities	0	0/1



	Beneficiaries	Beneficiaries - Area Benefit Census Method			
	Low	Mod	Total	Low/Mod	
# of Persons	0	0	2538	0.00	
LMI%:				55.91	

Activity Locations

No Activity Locations found.

Other Funding Sources Budgeted - Detail

No Other Match Funding Sources Found

Other Funding Sources

No Other Funding Sources Found Total Other Funding Sources



Grantee Activity Number:

Activity Title:

29MIPC2301-Sewerage Improvements-Golden Meadow Golden Meadow-Sewerage Improvements-29MIPC2301

Activitiy Category:	Activity
Rehabilitation/reconstruction of public facilities	Under Wa
Project Number:	Project
3086	Municipa
Projected Start Date:	Projecte
05/01/2012	12/31/20
Benefit Type: Area Benefit (Census)	Comple
National Objective:	Respon
Low/Mod	Town of (

Activity Status: Jnder Way Project Title: Municipalities Infrastructure Program Projected End Date: 12/31/2016 Completed Activity Actual End Date:

Responsible Organization: Town of Golden Meadow

Overall	Oct 1 thru Dec 31, 2015	To Date
Total Projected Budget from All Sources	N/A	\$1,959,400.00
Total Budget	\$0.00	\$1,959,400.00
Total Obligated	\$0.00	\$1,959,400.00
Total Funds Drawdown	\$2,750.81	\$144,326.12
Program Funds Drawdown	\$2,750.81	\$144,326.12
Program Income Drawdown	\$0.00	\$0.00
Program Income Received	\$0.00	\$0.00
Total Funds Expended	\$2,750.81	\$144,476.93
Town of Golden Meadow	\$2,750.81	\$144,476.93
Match Contributed	\$0.00	\$0.00

Activity Description:

This project consist of the extension of the existing sewer collectionand treatment systems serving the northern section of the Town of Golden Meadow.

Location Description:

Golden Meadow, LA 70357

Activity Progress Narrative:

Acquisition is still ongoing. Many servitudes have been returned and follow up is underway with those we have not heard from.

	This Report Period	Cumulative Actual Total / Expected
	Total	Total
# of Public Facilities	0	0/1



	Beneficiaries - Area Benefit Census Method			
	Low	Mod	Total	Low/Mod
# of Persons	1085	631	3386	50.68
LMI%:				50.68

Activity Locations

No Activity Locations found.

Other Funding Sources Budgeted - Detail

No Other Match Funding Sources Found

Other Funding Sources

No Other Funding Sources Found Total Other Funding Sources



30MIPS2302-Emergency Generators-Tullos Tullos-Emergency Generators-30MIPS2302

Activitiy Category:	Activity Status:
Rehabilitation/reconstruction of public facilities	Under Way
Project Number:	Project Title:
3086	Municipalities Infrastructure Program
Projected Start Date:	Projected End Date:
03/01/2015	06/21/2017
Benefit Type: Direct Benefit (Persons)	Completed Activity Actual End Date:
National Objective:	Responsible Organization:
Urgent Need	Town of Tullos

Overall	Oct 1 thru Dec 31, 2015	To Date
Total Projected Budget from All Sources	N/A	\$250,000.00
Total Budget	\$0.00	\$250,000.00
Total Obligated	\$250,000.00	\$250,000.00
Total Funds Drawdown	\$0.00	\$0.00
Program Funds Drawdown	\$0.00	\$0.00
Program Income Drawdown	\$0.00	\$0.00
Program Income Received	\$0.00	\$0.00
Total Funds Expended	\$0.00	\$0.00
Town of Tullos	\$0.00	\$0.00
Match Contributed	\$0.00	\$0.00

Activity Description:

The installation of auxiliary power generators, with automatic switch gear, serving the Town's four (4) primary sewage pump stations, would allow the sewer system to remain in operation eliminating a serious and immediate threat to the health and welfare of the community by keeping the key wastewater collection system operational during extended periods of loss of electrical power.

Location Description:

9887 South Main Street, Tullos, LA

Activity Progress Narrative:

Activity in the QPR as a result of obligation/deobligation of funds. No expenditures in the quarter.

Accomplishments Performance Measures



	Thi	This Report Period		Cumulative Actual Total / Expected			
	Low	Mod	Total	Low	Mod	Total	Low/Mod
# of Persons	0	0	0	0/188	0/0	0/443	0

Activity Locations

No Activity Locations found.

Other Funding Sources Budgeted - Detail

No Other Match Funding Sources Found

Other Funding Sources

No Other Funding Sources Found Total Other Funding Sources



Grantee Activity Number: Activity Title:

32MIPS2301-Generators-Albany Albany-Generators-32MIPS2301

Activitiy Category:	Activity Status:
Rehabilitation/reconstruction of public facilities	Under Way
Project Number:	Project Title:
3086	Municipalities Infrastructure Program
Projected Start Date:	Projected End Date:
03/01/2011	07/01/2016
Benefit Type: Area Benefit (Census)	Completed Activity Actual End Date:
National Objective:	Responsible Organization:
Low/Mod	Village of Albany

Oct 1 thru Dec 31, 2015 **To Date Overall Total Projected Budget from All Sources** N/A \$76,670.00 **Total Budget** (\$56,030.00) \$76,670.00 **Total Obligated** (\$56,030.00) \$76,670.00 **Total Funds Drawdown** \$0.00 \$76,670.00 \$0.00 \$76,670.00 **Program Funds Drawdown Program Income Drawdown** \$0.00 \$0.00 **Program Income Received** \$0.00 \$0.00 **Total Funds Expended** \$0.00 \$76,670.00 Village of Albany \$0.00 \$76,670.00 Match Contributed \$0.00 \$0.00

Activity Description:

The purpose of this project is to install new generators at the water well locations that service the Village of Albany Waterworks.

Location Description:

Albany, La.

Activity Progress Narrative:

Activity in the QPR as a result of obligation/deobligation of funds. No expenditures in the quarter.

	This Report Period	Cumulative Actual Total / Expected
	Total	Total
# of Public Facilities	0	0/1



	Beneficiari	Beneficiaries - Area Benefit Census Method		
	Low	Mod	Total	Low/Mod
# of Persons	327	156	860	56.16
LMI%:				56.16

Activity Locations

No Activity Locations found.

Other Funding Sources Budgeted - Detail

No Other Match Funding Sources Found

Other Funding Sources

No Other Funding Sources Found Total Other Funding Sources



40MIPL3401-Chatlin Lake-Alexandria Alexandria-Chatlin Lake-40MIPL3401

Activitiy Category:	Activity Status:
Rehabilitation/reconstruction of public facilities	Under Way
Project Number:	Project Title:
3086	Municipalities Infrastructure Program
Projected Start Date:	Projected End Date:
07/01/2011	12/31/2016
Benefit Type: Area Benefit (Census)	Completed Activity Actual End Date:
National Objective:	Responsible Organization:
Low/Mod	City of Alexandria

Overall	Oct 1 thru Dec 31, 2015	To Date
Total Projected Budget from All Sources	N/A	\$1,872,355.00
Total Budget	\$0.00	\$1,872,355.00
Total Obligated	\$0.00	\$1,872,355.00
Total Funds Drawdown	\$503,280.88	\$1,289,835.64
Program Funds Drawdown	\$503,280.88	\$1,289,835.64
Program Income Drawdown	\$0.00	\$0.00
Program Income Received	\$0.00	\$0.00
Total Funds Expended	\$503,280.88	\$1,289,835.64
City of Alexandria	\$503,280.88	\$1,289,835.64
Match Contributed	\$0.00	\$0.00

Activity Description:

The proposed project is to construct 1,250 linear feet of 5-inch thick reinforced concrete slope paving (26 ft. bottom with 3:1 side slopes) in the existing earthen channel between the Willow Glen River Road Bridge and just beyond the the Sandy Bayou pumping station.

Location Description:

Alexandria, La.

Activity Progress Narrative:

Womack & Sons Construction Group, Inc. for construction services and invoice for related engineering services for this period.

	This Report Period	Cumulative Actual Total / Expected
	Total	Total
# of Public Facilities	0	0/1



	Beneficiar	Beneficiaries - Area Benefit Census Method		
	Low	Mod	Total	Low/Mod
# of Persons	2578	1046	5882	61.61
LMI%:				61.61

Activity Locations

No Activity Locations found.

Other Funding Sources Budgeted - Detail

No Other Match Funding Sources Found

Other Funding Sources

No Other Funding Sources Found Total Other Funding Sources



40MIPS3701-Electrical Systems Repairs-Boyce Boyce-Electrical Systems Repairs-40MIPS3701

Activitiy Category:	Activity Status:
Rehabilitation/reconstruction of public facilities	Completed
Project Number:	Project Title:
3086	Municipalities Infrastructure Program
Projected Start Date:	Projected End Date:
07/01/2011	10/12/2015
Benefit Type: Area Benefit (Census)	Completed Activity Actual End Date:
National Objective:	Responsible Organization:
Low/Mod	Town of Boyce

Overall	Oct 1 thru Dec 31, 2015	To Date
Total Projected Budget from All Sources	N/A	\$643,336.74
Total Budget	(\$3,563.26)	\$643,336.74
Total Obligated	(\$3,563.26)	\$643,336.74
Total Funds Drawdown	(\$150.81)	\$643,336.74
Program Funds Drawdown	(\$150.81)	\$643,336.74
Program Income Drawdown	\$0.00	\$0.00
Program Income Received	\$0.00	\$0.00
Total Funds Expended	(\$150.81)	\$643,185.93
Town of Boyce	(\$150.81)	\$643,185.93
Match Contributed	\$0.00	\$0.00

Activity Description:

The proposed electrical system repair project would replave those system componenets damaged during Hurricane Gustav which would directly result in a more reliable, efficient, and safe system for the Town's residents.

Location Description:

Boyce, La.

Activity Progress Narrative:

Voucher #285653 was revised from the incorrect amount of \$5,040 to the correct amount of \$4,889.19.

	This Report Period	Cumulative Actual Total / Expected
	Total	Total
# of Public Facilities	0	0/1



	Beneficiaries - Area Benefit Census Method		d	
	Low	/ Mod	Total	Low/Mod
# of Persons	558	3 247	1191	67.59
LMI%:				67.59

Activity Locations

No Activity Locations found.

Other Funding Sources Budgeted - Detail

No Other Match Funding Sources Found

Other Funding Sources

No Other Funding Sources Found Total Other Funding Sources



53MIPS2301-Water Well-Tangipahoa Tangipahoa-Water Well-53MIPS2301

Activitiy Category:	Activity Status:
Rehabilitation/reconstruction of public facilities	Under Way
Project Number:	Project Title:
3086	Municipalities Infrastructure Program
Projected Start Date:	Projected End Date:
04/20/2011	07/01/2016
Benefit Type: Area Benefit (Census)	Completed Activity Actual End Date:
National Objective:	Responsible Organization:
Low/Mod	Village of Tangipahoa

Overall	Oct 1 thru Dec 31, 2015	To Date
Total Projected Budget from All Sources	N/A	\$761,750.00
Total Budget	\$0.00	\$761,750.00
Total Obligated	\$0.00	\$761,750.00
Total Funds Drawdown	\$0.00	\$525,748.77
Program Funds Drawdown	\$0.00	\$525,748.77
Program Income Drawdown	\$0.00	\$0.00
Program Income Received	\$0.00	\$0.00
Total Funds Expended	\$0.00	\$525,748.77
Village of Tangipahoa	\$0.00	\$525,748.77
Match Contributed	\$0.00	\$0.00

Activity Description:

This project includes installing a new water well with standby generator.

Location Description:

Village of Tangipahoa, LA

Activity Progress Narrative:

In QPR to report Performance Measures only. No expenditures this quarter.

	This Report Period	Cumulative Actual Total / Expected
	Total	Total
# of Public Facilities	0	1/1



	Beneficiaries - Area Bene	Beneficiaries - Area Benefit Census Method	
	Low Mo	d Total	Low/Mod
# of Persons	1959 10 ⁷	7 7006	42.48
LMI%:			42.48

Activity Locations

No Activity Locations found.

Other Funding Sources Budgeted - Detail

No Other Match Funding Sources Found

Other Funding Sources

No Other Funding Sources Found Total Other Funding Sources



Grantee Activity Number: Activity Title:

58MIPS2302-Generators-Rosepine Rosepine-Generators-58MIPS2302

Activitiy Category:	Activity Status:
Rehabilitation/reconstruction of public facilities	Under Way
Project Number:	Project Title:
3086	Municipalities Infrastructure Program
Projected Start Date:	Projected End Date:
06/01/2011	06/30/2016
Benefit Type: Area Benefit (Census)	Completed Activity Actual End Date:
National Objective:	Responsible Organization:
Urgent Need	Town of Rosepine

Overall	Oct 1 thru Dec 31, 2015	To Date
Total Projected Budget from All Sources	N/A	\$241,900.00
Total Budget	\$0.00	\$241,900.00
Total Obligated	\$0.00	\$241,900.00
Total Funds Drawdown	(\$365.52)	\$231,766.06
Program Funds Drawdown	(\$365.52)	\$231,766.06
Program Income Drawdown	\$0.00	\$0.00
Program Income Received	\$0.00	\$0.00
Total Funds Expended	(\$365.52)	\$231,766.06
Town of Rosepine	(\$365.52)	\$231,766.06
Match Contributed	\$0.00	\$0.00

Activity Description:

The purpose of the project is to install generators at the Water Well and the Treatment Plant.

Location Description:

Rosepine, La.

Activity Progress Narrative:

Return of grant funds by the Town of Rosepine.

	This Report Period	Cumulative Actual Total / Expected
	Total	Total
# of Public Facilities	0	0/1



	Beneficiaries	Beneficiaries - Area Benefit Census Method		
	Low	Mod	Total	Low/Mod
# of Persons	328	234	1340	41.94
LMI%:				41.94

Activity Locations

No Activity Locations found.

Other Funding Sources Budgeted - Detail

No Other Match Funding Sources Found

Other Funding Sources No Other Funding Sources Found Total Other Funding Sources Amount

Project # / Title: 3087 / Economic Revitalization

Grantee Activity Number:	10DRLG2901 - SOWELA
Activity Title:	SOWELA - 10DRLG2901

Activity Status:
Under Way
Project Title:
Economic Revitalization
Projected End Date:
12/31/2018
Completed Activity Actual End Date:
Responsible Organization:
LCTCS Facilities Corporation

Overall

Total Projected Budget from All Sources

Oct 1 thru Dec 31, 2015 N/A **To Date** \$4,848,511.00



Total Budget	\$0.00	\$4,848,511.00
Total Obligated	\$0.00	\$4,848,511.00
Total Funds Drawdown	\$292,302.27	\$4,848,511.00
Program Funds Drawdown	\$292,302.27	\$4,848,511.00
Program Income Drawdown	\$0.00	\$0.00
Program Income Received	\$0.00	\$0.00
Total Funds Expended	\$292,302.27	\$4,848,511.00
LCTCS Facilities Corporation	\$292,302.27	\$4,848,511.00
Match Contributed	\$0.00	\$0.00

Activity Description:

To provide for construction of the Workforce Training facility at SOWELA Technical Community College - partially funded by this activity and funds within the Katrina/Rita grants

Location Description:

Lake Charles, LA

Activity Progress Narrative:

Expenditures this quarter were for a partial payment of Contractor's Construction Pay.

Accomplishments Performance Measures

No Accomplishments Performance Measures

Beneficiaries Performance Measures

	Beneficiarie	Beneficiaries - Area Benefit Census Method		
	Low	Mod	Total	Low/Mod
# of Persons	112204	69657	417641	43.54
LMI%:				43.54

Activity Locations

No Activity Locations found.

Other Funding Sources Budgeted - Detail

No Other Match Funding Sources Found

Other Funding Sources

No Other Funding Sources Found Total Other Funding Sources



Grantee Activity Number: Activity Title:

10DRLG7201 - Farmers Rice Mill Farmers Rice Mill - 10DRLG7201

Activitiy Category:	Activity Status:
Rehabilitation/reconstruction of other non-residential	Under Way
Project Number:	Project Title:
3087	Economic Revitalization
Projected Start Date:	Projected End Date:
07/01/2013	06/30/2016
Benefit Type: N/A	Completed Activity Actual End Date:
National Objective:	Responsible Organization:
Urgent Need	Farmers Rice Milling Company, Inc.

Overall	Oct 1 thru Dec 31, 2015	To Date
Total Projected Budget from All Sources	N/A	\$1,000,000.00
Total Budget	\$0.00	\$1,000,000.00
Total Obligated	\$0.00	\$1,000,000.00
Total Funds Drawdown	\$1,000,000.00	\$1,000,000.00
Program Funds Drawdown	\$1,000,000.00	\$1,000,000.00
Program Income Drawdown	\$0.00	\$0.00
Program Income Received	\$0.00	\$0.00
Total Funds Expended	\$1,000,000.00	\$1,000,000.00
Farmers Rice Milling Company, Inc.	\$1,000,000.00	\$1,000,000.00
Match Contributed	\$0.00	\$0.00

Activity Description:

The project is a Clean Rice Packaging Facility that will be added to the current milling facility at 3211 Hwy 397 S, Lake Charles, Louisiana. The improvements will allow Farmers Rice Milling (FRM) to increase output rates from the mill and eliminate slowdowns that result from the current packing, loading and storage system. FRM will be able to increase productivity of the packaging line by 50% and increase packing efficiency by 20%, or a downtime reduction of twenty (20) hours per week. The new packaging system will also allow more flexibility in packaging size, opening new markets to their products.

Location Description:

3211 Hwy 397 S, Lake Charles, LA 70615, Calcasieu Parish

Activity Progress Narrative:

Expenditure this quarter was for rice milling and processing equipment for Farmers Rice Mill's expanded facility.

	This Report Period	Cumulative Actual Total / Expected
	Total	Total
# of buildings (non-residential)	0	0/1



No Beneficiaries Performance Measures found.

Activity Locations

No Activity Locations found.

Other Funding Sources Budgeted - Detail

No Other Match Funding Sources Found

Other Funding Sources

No Other Funding Sources Found Total Other Funding Sources





31DRLG7001 - LA Tech Business Expansion LA Tech Business Expansion - 31DRLG7001

Activitiy Category:	Activity Status:
Rehabilitation/reconstruction of public facilities	Planned
Project Number:	Project Title:
3087	Economic Revitalization
Projected Start Date:	Projected End Date:
01/01/2015	12/31/2017
Benefit Type: Area Benefit (Census)	Completed Activity Actual End Date:
National Objective:	Responsible Organization:
Urgent Need	Louisiana Tech University

Overall	Oct 1 thru Dec 31, 2015	To Date
Total Projected Budget from All Sources	N/A	\$2,120,000.00
Total Budget	\$0.00	\$2,120,000.00
Total Obligated	\$0.00	\$2,120,000.00
Total Funds Drawdown	\$364,648.86	\$439,923.75
Program Funds Drawdown	\$364,648.86	\$439,923.75
Program Income Drawdown	\$0.00	\$0.00
Program Income Received	\$0.00	\$0.00
Total Funds Expended	\$364,648.86	\$439,923.75
Louisiana Tech University	\$364,648.86	\$439,923.75
Match Contributed	\$0.00	\$0.00

Activity Description:

The addition to the Louisiana Tech University College of Business will enable the College and the University as a whole to expand our efforts to meet urgent workforce needs in key occupational and industry sectors in the coming years by increasing education attainment and skill levels of our regionsl workforce serving those key sectors. Meeting these urgent needs will create significant employment opportunities for a wide variety of jobs at varying skill levels helping to reduce out-migration, raise regional wage and earnings levels, relieve poverty and reduce unemployment.

Location Description:

Louisiana Tech University in Ruston, LA

Activity Progress Narrative:

Expenses this quarter were for construction and related costs. Project Status Update - Deep foundation work is complete. Grade beams are being constructed. Plumbing and electrical roughins are complete. Slab has been poured.

Accomplishments Performance Measures

This Report Period

Total

Cumulative Actual Total / Expected Total



No Beneficiaries Performance Measures found.

Activity Locations

No Activity Locations found.

Other Funding Sources Budgeted - Detail

No Other Match Funding Sources Found

Other Funding Sources

No Other Funding Sources Found Total Other Funding Sources





36DINW7002 - Urban Strategies Urban Strategies (DINW)

Activitiy Category:	Activity Status:
Public services	Under Way
Project Number:	Project Title:
3087	Economic Revitalization
Projected Start Date:	Projected End Date:
01/01/2012	06/30/2016
Benefit Type: Direct Benefit (Persons)	Completed Activity Actual End Date:
National Objective:	Responsible Organization:
Low/Mod	Urban Strategies

Overall	Oct 1 thru Dec 31, 2015	To Date
Total Projected Budget from All Sources	N/A	\$1,000,000.00
Total Budget	\$0.00	\$1,000,000.00
Total Obligated	\$0.00	\$1,000,000.00
Total Funds Drawdown	\$109,862.08	\$982,042.71
Program Funds Drawdown	\$109,862.08	\$982,042.71
Program Income Drawdown	\$0.00	\$0.00
Program Income Received	\$0.00	\$0.00
Total Funds Expended	\$109,862.08	\$982,042.71
Urban Strategies	\$109,862.08	\$982,042.71
Match Contributed	\$0.00	\$0.00

Activity Description:

Training classes offered to individuals in the areas of construction, healthcare, food industry, and customer service.

Location Description:

Courses to be offered at various training locations depending on the training provider. All training to take place in Orleans Parish.

Activity Progress Narrative:

Expenditures this quarter were for reimbursement of project expenses related to the provision of occupational training.

Accomplishments Performance Measures



	This Report Period		Cumulative Actual Total / Expected				
	Low	Mod	Total	Low	Mod	Total	Low/Mod
# of Persons	0	0	0	0/0	124/0	128/85	96.88

Activity Locations

No Activity Locations found.

Other Funding Sources Budgeted - Detail

No Other Match Funding Sources Found

Other Funding Sources

No Other Funding Sources Found Total Other Funding Sources



Grantee Activity Number: Activity Title:

40DRLG7001 - Bayou Boeuf Canal Bayou Bouef Diversion Canal (DRLG)

Activitiy Category:

Construction/reconstruction of water/sewer lines or systems

Project Number:

3087

Projected Start Date: 12/31/2011

Benefit Type: Area Benefit (Census)

National Objective: Urgent Need

Activity Status: Under Way Project Title: Economic Revitalization Projected End Date: 06/30/2016 Completed Activity Actual End Date:

Responsible Organization: Rapides Parish Police Jury

Overall	Oct 1 thru Dec 31, 2015	To Date
Total Projected Budget from All Sources	N/A	\$700,000.00
Total Budget	\$0.00	\$700,000.00
Total Obligated	\$0.00	\$700,000.00
Total Funds Drawdown	\$83,340.00	\$670,304.06
Program Funds Drawdown	\$83,340.00	\$670,304.06
Program Income Drawdown	\$0.00	\$0.00
Program Income Received	\$0.00	\$0.00
Total Funds Expended	\$83,340.00	\$670,304.06
Rapides Parish Police Jury	\$83,340.00	\$670,304.06
Match Contributed	\$0.00	\$0.00

Activity Description:

Bayou Boeuf Diversion Canal Improvements

Location Description:

Rapides Parish

Activity Progress Narrative:

Expenditures this quarter were for Professional Engineering Services consisting of Construction Administration and Inspection and Contractor's 2nd Application for Payment for all work completed through October 1, 2015.

	This Report Period	Cumulative Actual Total / Expected
	Total	Total
# of Linear feet of Public	0	0/4



	Beneficiarie	Beneficiaries - Area Benefit Census Method			
	Low	Mod	Total	Low/Mod	
# of Persons	31488	19988	120829	42.60	
LMI%:				42.6	

Activity Locations

No Activity Locations found.

Other Funding Sources Budgeted - Detail

No Other Match Funding Sources Found

Other Funding Sources

No Other Funding Sources Found Total Other Funding Sources



50DRLG9202 - Save the Children Save the Children - 50DRLG9201

Activitiy Category:	Activity Status:
Public services	Under Way
Project Number:	Project Title:
3087	Economic Revitalization
Projected Start Date:	Projected End Date:
07/01/2014	12/31/2016
Benefit Type: Direct Benefit (Persons)	Completed Activity Actual End Date:
National Objective:	Responsible Organization:
Low/Mod	Save the Children Federation, Inc

Overall	Oct 1 thru Dec 31, 2015	To Date
Total Projected Budget from All Sources	N/A	\$50,000.00
Total Budget	\$0.00	\$50,000.00
Total Obligated	\$0.00	\$50,000.00
Total Funds Drawdown	\$0.00	\$0.00
Program Funds Drawdown	\$0.00	\$0.00
Program Income Drawdown	\$0.00	\$0.00
Program Income Received	\$0.00	\$0.00
Total Funds Expended	\$0.00	\$0.00
Save the Children Federation, Inc	\$0.00	\$0.00
Match Contributed	\$0.00	\$0.00

Activity Description:

The Grantee shall provide educational services to 130 children through its Emergent Reader and Early Steps to School Success programs in St. Martin and Washington Parishes. The Emergent Reader program will provide literacy education to enhance the reading skills of participants in kindergarten and first grades who are not yet reading independently. The Early Steps to School Success program will provide school readiness for participants from birth through age five as an early childhood development program. The targeted population of these programs are children of high poverty areas in St. Martin and Washington parishes.

Location Description:

St. Martin and Washington Parishes

Activity Progress Narrative:

In QPR to report Performance Measures only. No expenditures this quarter.

Accomplishments Performance Measures



	This	This Report Period		Cumulative Actual Total / Expected			
	Low	Mod	Total	Low	Mod	Total	Low/Mod
# of Persons	0	2	2	0/0	76/130	76/130	100.00

Activity Locations

No Activity Locations found.

Other Funding Sources Budgeted - Detail

No Other Match Funding Sources Found

Other Funding Sources

No Other Funding Sources Found Total Other Funding Sources



65DINU7303 - LSBDC LSBDC (DINU)

Activitiy Category:

Public services Project Number: 3087 Projected Start Date:

02/01/2014

Benefit Type: Direct Benefit (Persons)

National Objective: Urgent Need Activity Status: Under Way Project Title: Economic Revitalization Projected End Date: 06/30/2016 Completed Activity Actual End Date:

Responsible Organization: Loyola University New Orleans

Overall	Oct 1 thru Dec 31, 2015	To Date
Total Projected Budget from All Sources	N/A	\$88,000.00
Total Budget	\$0.00	\$88,000.00
Total Obligated	\$0.00	\$88,000.00
Total Funds Drawdown	\$15,654.15	\$20,160.30
Program Funds Drawdown	\$15,654.15	\$20,160.30
Program Income Drawdown	\$0.00	\$0.00
Program Income Received	\$0.00	\$0.00
Total Funds Expended	\$15,654.15	\$20,160.30
Loyola University New Orleans	\$15,654.15	\$20,160.30
Match Contributed	\$0.00	\$0.00

Activity Description:

Technical Assistance to small businesses and entrepreneurs.

Location Description:

Orleans Parish

Activity Progress Narrative:

Expenditures this quarter were for direct cost reimbursement of expenses related to the provision of technical assistance to small businesses, entrepreneurs, and start-ups.

Accomplishments Performance Measures



	This	This Report Period		Cumulative Actual Total / Expected			
	Low	Mod	Total	Low	Mod	Total	Low/Mod
# of Persons	0	10	28	0/0	32/0	81/267	39.51

Activity Locations

No Activity Locations found.

Other Funding Sources Budgeted - Detail

No Other Match Funding Sources Found

Other Funding Sources

No Other Funding Sources Found Total Other Funding Sources





65DINV7303 - VIET TA - LMI VIET Technical Assistance - LMI (DINV)

Activitiy Category:	Activity Status:
Public services	Completed
Project Number:	Project Title:
3087	Economic Revitalization
Projected Start Date:	Projected End Date:
12/31/2010	06/13/2014
Benefit Type:	Completed Activity Actual End Date:
Direct Benefit (Persons)	11/15/2015
National Objective:	Responsible Organization:
Low/Mod	Vietnamese Initiatives in Economic Training (VIET)

Overall	Oct 1 thru Dec 31, 2015	To Date
Total Projected Budget from All Sources	N/A	\$82,182.27
Total Budget	\$0.00	\$82,182.27
Total Obligated	\$0.00	\$82,182.27
Total Funds Drawdown	\$0.00	\$82,182.27
Program Funds Drawdown	\$0.00	\$82,182.27
Program Income Drawdown	\$0.00	\$0.00
Program Income Received	\$0.00	\$0.00
Total Funds Expended	\$0.00	\$82,182.27
Vietnamese Initiatives in Economic Training (VIET)	\$0.00	\$82,182.27
Match Contributed	\$0.00	\$0.00

Activity Description:

VIET's Business Technical Assistance Program (VIET-BTAP) goal is to increase the # of small business owners/establishments in the state of Louisiana. Our objective is to provide quality language appropriate technical assistance services to current and/or new/emerging small business owners in the state of Louisiana that have been adversely affected by Hurricanes Gustav and/or lke.

Location Description:

Gustav/Ike Affected Parishes in Southeastern Louisiana

Activity Progress Narrative:

In QPR because Actual Completion date was entered. No expenditures this quarter. Project is closed out.

	This Report Period	Cumulative Actual Total / Expected
	Total	Total
# of Businesses	0	0/160



	This	This Report Period		Cumulative Actual Total / Expected			
	Low	Mod	Total	Low	Mod	Total	Low/Mod
# of Persons	0	0	0	6/0	31/0	38/0	97.37

Activity Locations

No Activity Locations found.

Other Funding Sources Budgeted - Detail

No Other Match Funding Sources Found

Other Funding Sources

No Other Funding Sources Found Total Other Funding Sources



65DINV7303 - VIET TA - UN VIET Tachnical Assistance - UN (DINV)

Activitiy Category:	Activity Status:
Public services	Completed
Project Number:	Project Title:
3087	Economic Revitalization
Projected Start Date:	Projected End Date:
01/01/2011	06/13/2014
Benefit Type:	Completed Activity Actual End Date:
Direct Benefit (Persons)	11/30/2015
National Objective:	Responsible Organization:
Urgent Need	Vietnamese Initiatives in Economic Training (VIET)

Overall	Oct 1 thru Dec 31, 2015	To Date
Total Projected Budget from All Sources	N/A	\$105,168.78
Total Budget	\$0.00	\$105,168.78
Total Obligated	\$0.00	\$105,168.78
Total Funds Drawdown	\$0.00	\$105,168.78
Program Funds Drawdown	\$0.00	\$105,168.78
Program Income Drawdown	\$0.00	\$0.00
Program Income Received	\$0.00	\$0.00
Total Funds Expended	\$0.00	\$105,168.78
Vietnamese Initiatives in Economic Training (VIET)	\$0.00	\$105,168.78
Match Contributed	\$0.00	\$0.00

Activity Description:

See 65DINV7303 - VIET TA - LMI

Location Description:

See 65DINV7303 - VIET TA - LMI

Activity Progress Narrative:

In QPR because Actual Completion date was entered. No expenditures this quarter. Project is closed out.

	This Report Period	Cumulative Actual Total / Expected
	Total	Total
# of Businesses	0	0/0



	This	s Report Period		Cumulative Actual Total / Expected			
	Low	Mod	Total	Low	Mod	Total	Low/Mod
# of Persons	0	0	0	0/0	0/0	45/0	0.00

Activity Locations

No Activity Locations found.

Other Funding Sources Budgeted - Detail

No Other Match Funding Sources Found

Other Funding Sources

No Other Funding Sources Found Total Other Funding Sources



Grantee Activity Number: Activity Title:

65DINV7310 - SCP Loan - LMI SCP Loan - LMI (DINV)

Activitiy Category:

Econ. development or recovery activity that creates/retains

Project Number:

3087

Projected Start Date: 12/31/2010

Benefit Type: Direct Benefit (Persons)

National Objective:

Low/Mod

Activity Status: Under Way Project Title: Economic Revitalization Projected End Date: 06/30/2016 Completed Activity Actual End Date:

Responsible Organization: South Central Planning & Development Commission

Overall	Oct 1 thru Dec 31, 2015	To Date
Total Projected Budget from All Sources	N/A	\$0.00
Total Budget	(\$250,000.00)	\$0.00
Total Obligated	(\$250,000.00)	\$0.00
Total Funds Drawdown	\$0.00	\$0.00
Program Funds Drawdown	\$0.00	\$0.00
Program Income Drawdown	\$0.00	\$0.00
Program Income Received	\$0.00	\$0.00
Total Funds Expended	\$0.00	\$0.00
South Central Planning & Development Commission	\$0.00	\$0.00
Match Contributed	\$0.00	\$0.00

Activity Description:

Loans to small and start-up business

Location Description:

Lafourche, St. Charles, St. John the Baptist, and Terrebonne Parishes

Activity Progress Narrative:

In QPR to report due to change in budget/obligation. No expenditures this quarter.

	This Report Period	Cumulative Actual Total / Expected
	Total	Total
# of Businesses	0	0/6



	Thi	This Report Period		Cumulative Actual Total / Expected			
	Low	Mod	Total	Low	Mod	Total	Low/Mod%
# of Permanent Jobs Created	0	0	0	0/0	0/6	0/6	0
# of Permanent Jobs Retained	0	0	0	0/0	0/0	0/0	0

	This	Report Period		Cumulative Actual Total / Expected				
	Low	Mod	Total	Low	Mod	Total	Low/Mod	
# of Persons	0	0	0	0/0	0/6	0/6	0	

Activity Locations

No Activity Locations found.

Other Funding Sources Budgeted - Detail

No Other Match Funding Sources Found

Other Funding Sources

No Other Funding Sources Found Total Other Funding Sources



Grantee Activity Number: Activity Title:

65DINV7310 - SCP Loan - UN SCP Loan - UN (DINV)

Activitiy Category:

Econ. development or recovery activity that creates/retains

Project Number: 3087

Projected Start Date: 01/01/2011

Benefit Type: Direct Benefit (Persons)

National Objective: Urgent Need Activity Status: Under Way Project Title: Economic Revitalization Projected End Date: 06/30/2016 Completed Activity Actual End Date:

Responsible Organization: South Central Planning & Development Commission

Overall	Oct 1 thru Dec 31, 2015	To Date
Total Projected Budget from All Sources	N/A	\$3,500,000.00
Total Budget	\$250,000.00	\$3,500,000.00
Total Obligated	\$250,000.00	\$3,500,000.00
Total Funds Drawdown	\$486,521.00	\$3,423,818.42
Program Funds Drawdown	\$486,521.00	\$3,423,818.42
Program Income Drawdown	\$0.00	\$0.00
Program Income Received	\$0.00	\$0.00
Total Funds Expended	\$486,521.00	\$3,432,818.42
South Central Planning & Development Commission	\$486,521.00	\$3,432,818.42
Match Contributed	\$0.00	\$0.00

Activity Description:

See 65DINV7310 - SCP Loan - LMI

Location Description:

See 65DINV7310 - SCP Loan - LMI

Activity Progress Narrative:

Expenditures this quarter were for a loan to a small business. The funds will be uses to allow a local processor and distributor of seafood products to expand their facility to handle the predicted large growth of the wild Louisiana catfish market as well as the ability to develop a quality frozen program for all Louisiana species.

	This Report Period	Cumulative Actual Total / Expected
	Total	Total
# of Businesses	1	13/6



	Th	This Report Period		Cumulative Actual Total / Expected			
	Low	Mod	Total	Low	Mod	Total	Low/Mod%
# of Permanent Jobs Created	0	0	0	0/0	0/0	0/6	0
# of Permanent Jobs Retained	0	0	0	0/0	0/0	0/0	0

	This	This Report Period			Cumulative Actual Total / Expected		
	Low	Mod	Total	Low	Mod	Total	Low/Mod
# of Persons	0	0	0	0/0	0/0	0/6	0

Activity Locations

Address	City	County	State	Zip	Status / Accept

Other Funding Sources Budgeted - Detail

No Other Match Funding Sources Found

Other Funding Sources

No Other Funding Sources Found Total Other Funding Sources



65DINV7311 - CENLA TA - LMI CENLA Technical Assistance - LMI (DINV)

Activitiy Category:	Activity Status:
Public services	Completed
Project Number:	Project Title:
3087	Economic Revitalization
Projected Start Date:	Projected End Date:
12/31/2010	07/03/2015
Benefit Type:	Completed Activity Actual End Date:
Direct Benefit (Persons)	10/28/2015
National Objective:	Responsible Organization:
Low/Mod	Cenla Advantage Partnership

Overall	Oct 1 thru Dec 31, 2015	To Date
Total Projected Budget from All Sources	N/A	\$132,177.72
Total Budget	\$0.00	\$132,177.72
Total Obligated	\$0.00	\$132,177.72
Total Funds Drawdown	\$0.00	\$132,177.72
Program Funds Drawdown	\$0.00	\$132,177.72
Program Income Drawdown	\$0.00	\$0.00
Program Income Received	\$0.00	\$0.00
Total Funds Expended	\$0.00	\$136,884.49
Cenla Advantage Partnership	\$0.00	\$136,884.49
Match Contributed	\$0.00	\$0.00

Activity Description:

Technical Assistance to entrepreneurs in Rapides Parish

Location Description:

Rapides Parish

Activity Progress Narrative:

In QPR because Activity Completion Date was entered. No expenditures this quarter. Project is closed out.

Accomplishments Performance Measures



	This	This Report Period			Cumulative Actual Total / Expected		
	Low	Mod	Total	Low	Mod	Total	Low/Mod
# of Persons	0	0	0	0/0	86/464	86/464	100.00

Activity Locations

No Activity Locations found.

Other Funding Sources Budgeted - Detail

No Other Match Funding Sources Found

Other Funding Sources

No Other Funding Sources Found Total Other Funding Sources





65DINV7311 - CENLA TA - UN CENLA Technical Assistance - UN (DINV)

Activitiy Category:	Activity Status:		
Public services	Completed		
Project Number:	Project Title:		
3087	Economic Revitalization		
Projected Start Date:	Projected End Date:		
01/01/2011	07/03/2015		
Benefit Type:	Completed Activity Actual End Date:		
Direct Benefit (Persons)	10/28/2015		
National Objective:	Responsible Organization:		
Urgent Need	Cenla Advantage Partnership		

Overall	Oct 1 thru Dec 31, 2015	To Date
Total Projected Budget from All Sources	N/A	\$792,583.94
Total Budget	\$0.00	\$792,583.94
Total Obligated	\$0.00	\$792,583.94
Total Funds Drawdown	\$0.00	\$792,583.94
Program Funds Drawdown	\$0.00	\$792,583.94
Program Income Drawdown	\$0.00	\$0.00
Program Income Received	\$0.00	\$0.00
Total Funds Expended	\$0.00	\$822,961.56
Cenla Advantage Partnership	\$0.00	\$822,961.56
Match Contributed	\$0.00	\$0.00

Activity Description:

See 40DINV7301 - CENLA TA - LMI

Location Description:

See 40DINV7301 - CENLA TA - LMI

Activity Progress Narrative:

In QPR because Activity Completion Date was entered. No expenditures this quarter. Project is closed out.

Accomplishments Performance Measures



	Т	This Report Period		Cumula	Cumulative Actual Total / Expected			
	Low	Mod	Total	Low	Mod	Total	Low/Mod	
# of Persons	0	0	0	3/0	0/464	500/464	0.60	

Activity Locations

No Activity Locations found.

Other Funding Sources Budgeted - Detail

No Other Match Funding Sources Found

Other Funding Sources

No Other Funding Sources Found Total Other Funding Sources



65DRLG9201-PEIP-18th Judicial District 18th Judicial District-PEIP-65DRLG9201

Activitiy Category:	Activity Status:
Public services	Under Way
Project Number:	Project Title:
3087	Economic Revitalization
Projected Start Date:	Projected End Date:
09/11/2012	06/30/2016
Benefit Type: Area Benefit (Census)	Completed Activity Actual End Date:
National Objective:	Responsible Organization:
Low/Mod	18th Judicial District

Overall	Oct 1 thru Dec 31, 2015	To Date
Total Projected Budget from All Sources	N/A	\$299,838.91
Total Budget	(\$161.09)	\$299,838.91
Total Obligated	(\$161.09)	\$299,838.91
Total Funds Drawdown	\$0.00	\$299,838.91
Program Funds Drawdown	\$0.00	\$299,838.91
Program Income Drawdown	\$0.00	\$0.00
Program Income Received	\$0.00	\$0.00
Total Funds Expended	\$0.00	\$299,838.91
18th Judicial District	\$0.00	\$299,838.91
Match Contributed	\$0.00	\$0.00

Activity Description:

The Prosecutor's Early Intervention program targets children who are at risk for delinquency, violent crimes, and substances abuse.

Location Description:

West Baton Rouge, Pointe Coupee, and Iberville Parishes

Activity Progress Narrative:

Activity is in process of being closed out. In QPR due to de-obligation of unspent funds. No expenditures this quarter.

Accomplishments Performance Measures



	Beneficiaries - Area Benefit Census Method		I	
	Low	Mod	Total	Low/Mod
# of Persons	21534	12736	73415	46.68
LMI%:				46.68

Activity Locations

No Activity Locations found.

Other Funding Sources Budgeted - Detail

No Other Match Funding Sources Found

Other Funding Sources

No Other Funding Sources Found Total Other Funding Sources Amount

Project # / Title: 3088 / Pilot Comprehensive Resiliency Program

Grantee Activity Number:	17PCCE1031 - Code Enforce - EBR
Activity Title:	EBR - Code Enforce - 17PCCE1031
Activitiy Category:	Activity Status:
Code enforcement	Under Way
Project Number:	Project Title:
3088	Pilot Comprehensive Resiliency Program
Projected Start Date:	Projected End Date:
01/01/2011	05/01/2016
Benefit Type: Area Benefit (Census)	Completed Activity Actual End Date:
National Objective:	Responsible Organization:
Urgent Need	East Baton Rouge Parish

Overall	Oct 1 thru Dec 31, 2015	To Date
Total Projected Budget from All Sources	N/A	\$332,363.00
Total Budget	\$0.00	\$332,363.00
Total Obligated	\$0.00	\$332,363.00
Total Funds Drawdown	\$0.00	\$298,183.53
Program Funds Drawdown	\$0.00	\$298,183.53
Program Income Drawdown	\$0.00	\$0.00



Program Income Received	\$0.00	\$0.00
Total Funds Expended	\$0.00	\$298,183.53
East Baton Rouge Parish	\$0.00	\$298,183.53
Match Contributed	\$0.00	\$0.00

Activity Description:

The grantee will be using the grant funds to pay for/supplement the salary, benefits, and training costs of new code enforcement personnel.

Location Description:

East Baton Rouge Parish, LA

Activity Progress Narrative:

In QPR to report performance measures only. No expenditures during the quarter.

Accomplishments Performance Measures

	This Report Period	Cumulative Actual Total / Expected
	Total	Total
# of People Trained	0	2/17
Activity funds eligible for DREF	13271	298184/33236

Beneficiaries Performance Measures

	Beneficiaries - Area Benefit Census Method			
	Low	Mod	Total	Low/Mod
# of Persons	109813	64652	398290	43.80
LMI%:				43.8

Activity Locations

No Activity Locations found.

Other Funding Sources Budgeted - Detail

No Other Match Funding Sources Found

Other Funding Sources

No Other Funding Sources Found Total Other Funding Sources



17PCCE1037 - Baker - Comp Resil Comp Resil - Baker - 17PCCE1037

Activitiy Category:	Activity Status:
Code enforcement	Under Way
Project Number:	Project Title:
3088	Pilot Comprehensive Resiliency Program
Projected Start Date:	Projected End Date:
01/01/2011	05/01/2016
Benefit Type: Area Benefit (Census)	Completed Activity Actual End Date:
National Objective:	Responsible Organization:
Urgent Need	City of Baker

Overall	Oct 1 thru Dec 31, 2015	To Date
Total Projected Budget from All Sources	N/A	\$47,070.00
Total Budget	\$0.00	\$47,070.00
Total Obligated	\$0.00	\$47,070.00
Total Funds Drawdown	\$0.00	\$43,296.00
Program Funds Drawdown	\$0.00	\$43,296.00
Program Income Drawdown	\$0.00	\$0.00
Program Income Received	\$0.00	\$0.00
Total Funds Expended	\$0.00	\$44,328.00
City of Baker	\$0.00	\$44,328.00
Match Contributed	\$0.00	\$0.00

Activity Description:

The grantee will be using the grant funds to pay for/supplement the salary, benefits, and training costs of new code enforcement personnel.

Location Description:

City of Baker, East Baton Rouge Parish, LA

Activity Progress Narrative:

In QPR to report performance measures only. No expenditures during the quarter.

	This Report Period	Cumulative Actual Total / Expected
	Total	Total
# of People Trained	0	1/1
Activity funds eligible for DREF	872	43296/47070



	This	Report Period		Cumulative	e Actual Total / E	Expected	
	Low	Mod	Total	Low	Mod	Total	Low/Mod%
# of Cases opened	0	0	0	0/0	0/0	0/1	0.00
# of Cases closed	0	0	0	0/0	0/0	0/1	0.00

	Beneficiaries - Area Benefit Census Method			I
	Low	Mod	Total	Low/Mod
# of Persons	3623	3062	13446	49.72
LMI%:				49.72

Activity Locations

No Activity Locations found.

Other Funding Sources Budgeted - Detail

No Other Match Funding Sources Found

Other Funding Sources

No Other Funding Sources Found Total Other Funding Sources





17PCPL1013 - Comp Resil - Central Central - Comp Resil - 17PCPL1013

Activitiy Category:	Activity Status:
Planning	Completed
Project Number:	Project Title:
3088	Pilot Comprehensive Resiliency Program
Projected Start Date:	Projected End Date:
06/01/2010	09/30/2013
Benefit Type: Area Benefit (Census)	Completed Activity Actual End Date:
National Objective:	Responsible Organization:
N/A	City of Central

Overall	Oct 1 thru Dec 31, 2015	To Date
Total Projected Budget from All Sources	N/A	\$320,125.00
Total Budget	\$0.00	\$320,125.00
Total Obligated	\$0.00	\$320,125.00
Total Funds Drawdown	\$0.00	\$320,125.00
Program Funds Drawdown	\$0.00	\$320,125.00
Program Income Drawdown	\$0.00	\$0.00
Program Income Received	\$0.00	\$0.00
Total Funds Expended	\$0.00	\$320,125.00
City of Central	\$0.00	\$320,125.00
Match Contributed	\$0.00	\$0.00

Activity Description:

Development of Master Plan implementation strategies including: integration of floodplain management plan and land use plan/development code; development of code pattern book/design guidelines; city center implementation strategies; community outreach/education

Location Description:

Central, East Baton Rouge Parish, LA

Activity Progress Narrative:

In QPR to report performance measures only. No expenditures during the quarter.

	This Report Period	Cumulative Actual Total / Expected
	Total	Total
Activity funds eligible for DREF	2	320125/32012



	Beneficiaries - Area Benefit Census Method	Beneficiaries - Area Benefit Census Method		
	Low Mod Total	Low/Mod		
# of Persons	1597 1696 11875	27.73		
LMI%:		27.73		

Activity Locations

No Activity Locations found.

Other Funding Sources Budgeted - Detail

No Other Match Funding Sources Found

Other Funding Sources

No Other Funding Sources Found Total Other Funding Sources



24PCPL1027 - Comp Resil - Iberville Iberville - Comp Resil - PCPL1027

Activitiy Category:	Activity Status:
Planning	Under Way
Project Number:	Project Title:
3088	Pilot Comprehensive Resiliency Program
Projected Start Date:	Projected End Date:
06/01/2010	09/30/2016
Benefit Type: Area Benefit (Census)	Completed Activity Actual End Date:
National Objective:	Responsible Organization:
N/A	Iberville Parish

Overall	Oct 1 thru Dec 31, 2015	To Date
Total Projected Budget from All Sources	N/A	\$500,295.00
Total Budget	\$0.00	\$500,295.00
Total Obligated	\$0.00	\$500,295.00
Total Funds Drawdown	\$89,125.83	\$499,999.58
Program Funds Drawdown	\$89,125.83	\$499,999.58
Program Income Drawdown	\$0.00	\$0.00
Program Income Received	\$0.00	\$0.00
Total Funds Expended	\$89,125.83	\$499,999.58
Iberville Parish	\$89,125.83	\$499,999.58
Match Contributed	\$0.00	\$0.00

Activity Description:

Iberville Parish will be conducting Phase III, IV, and V of their Parish Wide Development Code Project. Phase III is the drafting, development and review of the new development code and zoning ordinances. The deliverables for this phase will include draft ordinances, zoning maps and an implementation Strategy. Phase IV is finalizing the code and zoning maps via public review. The deliverables for Phase IV are revised draft code, revised zoning maps, and presentation materials. Phase V is Public hearings and adoption. The deliverables for Phase V are a Final consolidated code, a zoning map, and staff training materials and support.

Location Description:

Iberville Parish, LA

Activity Progress Narrative:

Completion of Iberville Parish's drainage strategy.

Accomplishments Performance Measures

	This Report Period	Cumulative Actual Total / Expected
	Total	Total
Activity funds eligible for DREF	89128	500000/50029

405



	Beneficiaries	Beneficiaries - Area Benefit Census Method		
	Low	Mod	Total	Low/Mod
# of Persons	8104	4855	29964	43.25
LMI%:				43.25

Activity Locations

No Activity Locations found.

Other Funding Sources Budgeted - Detail

No Other Match Funding Sources Found

Other Funding Sources

No Other Funding Sources Found Total Other Funding Sources



26PCCE1038 - Code Enforce - Gretna Gretna - Code Enforce - 2PCCE1038

Activitiy Category:	Activity Status:
Code enforcement	Completed
Project Number:	Project Title:
3088	Pilot Comprehensive Resiliency Program
Projected Start Date:	Projected End Date:
01/01/2011	06/05/2014
Benefit Type: Area Benefit (Census)	Completed Activity Actual End Date:
National Objective:	Responsible Organization:
Low/Mod	City of Gretna

Overall	Oct 1 thru Dec 31, 2015	To Date
Total Projected Budget from All Sources	N/A	\$90,199.26
Total Budget	\$0.00	\$90,199.26
Total Obligated	\$0.00	\$90,199.26
Total Funds Drawdown	\$0.00	\$90,199.26
Program Funds Drawdown	\$0.00	\$90,199.26
Program Income Drawdown	\$0.00	\$0.00
Program Income Received	\$0.00	\$0.00
Total Funds Expended	\$0.00	\$90,199.26
City of Gretna	\$0.00	\$90,199.26
Match Contributed	\$0.00	\$0.00

Activity Description:

The grantee will be using the grant funds to pay for/supplement the salary, benefits, and training costs of new code enforcement personnel.

Location Description:

City of Gretna, Jefferson Parish, LA

Activity Progress Narrative:

In QPR to report performance measures only. No expenditures during the quarter.

	This Report Period	Cumulative Actual Total / Expected
	Total	Total
# of People Trained	0	1/1
Activity funds eligible for DREF	1	90199/90199



	Beneficiaries - Area Benefit Census Method			
	Low	Mod	Total	Low/Mod
# of Persons	5340	3796	16605	55.02
LMI%:				55.02

Activity Locations

No Activity Locations found.

Other Funding Sources Budgeted - Detail

No Other Match Funding Sources Found

Other Funding Sources

No Other Funding Sources Found Total Other Funding Sources



26PCPL1016 - Comp Resil - Kenner Kenner - Comp Resil - 26PCPL1016

Activitiy Category:	Activity Status:
Planning	Under Way
Project Number:	Project Title:
3088	Pilot Comprehensive Resiliency Program
Projected Start Date:	Projected End Date:
01/01/2010	06/30/2016
Benefit Type: Area Benefit (Census)	Completed Activity Actual End Date:
National Objective:	Responsible Organization:
N/A	City of Kenner

Overall	Oct 1 thru Dec 31, 2015	To Date
Total Projected Budget from All Sources	N/A	\$238,125.00
Total Budget	\$0.00	\$238,125.00
Total Obligated	\$0.00	\$238,125.00
Total Funds Drawdown	\$0.00	\$238,125.00
Program Funds Drawdown	\$0.00	\$238,125.00
Program Income Drawdown	\$0.00	\$0.00
Program Income Received	\$0.00	\$0.00
Total Funds Expended	\$0.00	\$238,125.00
City of Kenner	\$0.00	\$238,125.00
Match Contributed	\$0.00	\$0.00

Activity Description:

Expansion of existing Land Use Plan into a Comprehensive Plan that will address a range of important elements to drive future land development and a revision of the City's existing Zoning and Subdivision Ordinances

Location Description:

Kenner, Jefferson Parish, LA

Activity Progress Narrative:

In QPR to report performance measures only. No expenditures during the quarter.

	This Report Period	Cumulative Actual Total / Expected
	Total	Total
Activity funds eligible for DREF	2	238125/23812



	Beneficiarie	Beneficiaries - Area Benefit Census Method		
	Low	Mod	Total	Low/Mod
# of Persons	15408	11213	69817	38.13
LMI%:				38.13

Activity Locations

No Activity Locations found.

Other Funding Sources Budgeted - Detail

No Other Match Funding Sources Found

Other Funding Sources

No Other Funding Sources Found Total Other Funding Sources



28PCPL1001 - Comp Resil - Lafayette Comp Resil to Lafayette (28PCPL1001)

Activitiy Category:	Activity Status:
Planning	Under Way
Project Number:	Project Title:
3088	Pilot Comprehensive Resiliency Program
Projected Start Date:	Projected End Date:
06/01/2010	12/30/2016
Benefit Type: Area Benefit (Census)	Completed Activity Actual End Date:
National Objective:	Responsible Organization:
N/A	Lafayette City Parish Consolidated Government

Overall	Oct 1 thru Dec 31, 2015	To Date
Total Projected Budget from All Sources	N/A	\$323,338.79
Total Budget	(\$58,269.21)	\$323,338.79
Total Obligated	(\$58,269.21)	\$323,338.79
Total Funds Drawdown	\$0.00	\$323,338.79
Program Funds Drawdown	\$0.00	\$323,338.79
Program Income Drawdown	\$0.00	\$0.00
Program Income Received	\$0.00	\$0.00
Total Funds Expended	\$0.00	\$323,338.79
Lafayette City Parish Consolidated Government	\$0.00	\$323,338.79
Match Contributed	\$0.00	\$0.00

Activity Description:

Develop alternative approaches to flood protection that balance both the management of growth impacts on watersheds along with investments to minimize impacts of flooding on specific neighborhood and business areas.

Location Description:

Lafayette, LA

Activity Progress Narrative:

Activity in the QPR as a result of obligation/deobligation of funds. No expenditures in the quarter.

	This Report Period	Cumulative Actual Total / Expected
	Total	Total
Activity funds eligible for DREF	2	323338/32333



	Beneficiari	Beneficiaries - Area Benefit Census Method		
	Low	Mod	Total	Low/Mod
# of Persons	45013	29434	185650	40.10
LMI%:				40.1

Activity Locations

No Activity Locations found.

Other Funding Sources Budgeted - Detail

No Other Match Funding Sources Found

Other Funding Sources

No Other Funding Sources Found Total Other Funding Sources



28PCPL1026 - Comp Resil - Scott Scott - Comp Resil - 28PCPL1026

Activitiy Category:	Activity Status:
Planning	Completed
Project Number:	Project Title:
3088	Pilot Comprehensive Resiliency Program
Projected Start Date:	Projected End Date:
06/01/2010	09/30/2013
Benefit Type: Area Benefit (Census)	Completed Activity Actual End Date:
National Objective:	Responsible Organization:
N/A	City of Scott

Overall	Oct 1 thru Dec 31, 2015	To Date
Total Projected Budget from All Sources	N/A	\$237,500.00
Total Budget	\$0.00	\$237,500.00
Total Obligated	\$0.00	\$237,500.00
Total Funds Drawdown	\$0.00	\$237,500.00
Program Funds Drawdown	\$0.00	\$237,500.00
Program Income Drawdown	\$0.00	\$0.00
Program Income Received	\$0.00	\$0.00
Total Funds Expended	\$0.00	\$237,500.00
City of Scott	\$0.00	\$237,500.00
Match Contributed	\$0.00	\$0.00

Activity Description:

Development of a Comprehensive Land Use Plan, evaluate current ordinances, and develop new ordinances that complement Master Plan

Location Description:

Scott, Lafayette Parish, LA

Activity Progress Narrative:

In QPR to report performance measures only. No expenditures during the quarter.

	This Report Period	Cumulative Actual Total / Expected
	Total	Total
Activity funds eligible for DREF	1	237500/23750



	Beneficiaries	Beneficiaries - Area Benefit Census Method		
	Low	Mod	Total	Low/Mod
# of Persons	1715	1416	7768	40.31
LMI%:				40.31

Activity Locations

No Activity Locations found.

Other Funding Sources Budgeted - Detail

No Other Match Funding Sources Found

Other Funding Sources

No Other Funding Sources Found Total Other Funding Sources



29PCPL1018 - Comp Resil - Ctr Plan Excel Ctr Plan Excel - Comp Resil - 29PCPL1018

Activitiy Category:	Activity Status:
Planning	Completed
Project Number:	Project Title:
3088	Pilot Comprehensive Resiliency Program
Projected Start Date:	Projected End Date:
06/01/2010	06/26/2014
Benefit Type: Area Benefit (Census)	Completed Activity Actual End Date:
National Objective:	Responsible Organization:
N/A	Center for Planning Excellence

Overall	Oct 1 thru Dec 31, 2015	To Date
Total Projected Budget from All Sources	N/A	\$500,000.00
Total Budget	\$0.00	\$500,000.00
Total Obligated	\$0.00	\$500,000.00
Total Funds Drawdown	\$0.00	\$500,000.00
Program Funds Drawdown	\$0.00	\$500,000.00
Program Income Drawdown	\$0.00	\$0.00
Program Income Received	\$0.00	\$0.00
Total Funds Expended	\$0.00	\$500,000.00
Center for Planning Excellence	\$0.00	\$500,000.00
Match Contributed	\$0.00	\$0.00

Activity Description:

Complete two Comprehensive Plans and to tailor the Louisiana Land Use Toolkit to one pilot parish, Lafourche Parish, and one pilot town, Jean Lafitte

Location Description:

Lafourche Parish and Jean Lafitte, LA

Activity Progress Narrative:

In QPR to report performance measures only. No expenditures during the quarter.

	This Report Period	Cumulative Actual Total / Expected
	Total	Total
Activity funds eligible for DREF	10000	500000/50000



	Beneficiaries	Beneficiaries - Area Benefit Census Method		
	Low	Mod	Total	Low/Mod
# of Persons	21304	14191	88250	40.22
LMI%:				40.22

Activity Locations

No Activity Locations found.

Other Funding Sources Budgeted - Detail

No Other Match Funding Sources Found

Other Funding Sources

No Other Funding Sources Found Total Other Funding Sources



32PCCE1036 - Code Enforce - Livingston Livingston - Code Enforce - 32PCCE1036

Activitiy Category:	Activity Status:
Code enforcement	Completed
Project Number:	Project Title:
3088	Pilot Comprehensive Resiliency Program
Projected Start Date:	Projected End Date:
01/01/2011	10/02/2014
Benefit Type: Area Benefit (Census)	Completed Activity Actual End Date:
National Objective:	Responsible Organization:
Urgent Need	Livingston Parish Council

Overall	Oct 1 thru Dec 31, 2015	To Date
Total Projected Budget from All Sources	N/A	\$144,572.00
Total Budget	\$0.00	\$144,572.00
Total Obligated	\$0.00	\$144,572.00
Total Funds Drawdown	\$0.00	\$144,572.00
Program Funds Drawdown	\$0.00	\$144,572.00
Program Income Drawdown	\$0.00	\$0.00
Program Income Received	\$0.00	\$0.00
Total Funds Expended	\$0.00	\$144,572.00
Livingston Parish Council	\$0.00	\$144,572.00
Match Contributed	\$0.00	\$0.00

Activity Description:

The grantee will be using the grant funds to pay for/supplement the salary, benefits, and training costs of new code enforcement personnel.

Location Description:

Livingston Parish, LA

Activity Progress Narrative:

In QPR to report performance measures only. No expenditures during the quarter.

	This Report Period	Cumulative Actual Total / Expected
	Total	Total
# of People Trained	0	1/1
Activity funds eligible for DREF	2	144572/14457



	Beneficiaries - Area Benefit Census Method			
	Low	Mod	Total	Low/Mod
# of Persons	21329	17972	91227	43.08
LMI%:				43.08

Activity Locations

No Activity Locations found.

Other Funding Sources Budgeted - Detail

No Other Match Funding Sources Found

Other Funding Sources

No Other Funding Sources Found Total Other Funding Sources



32PCPL1006 - Comp Resil - Walker Walker - Comp Resil - 32PCPL1006

Activitiy Category:	Activity Status:
Planning	Under Way
Project Number:	Project Title:
3088	Pilot Comprehensive Resiliency Program
Projected Start Date:	Projected End Date:
06/01/2010	09/30/2016
Benefit Type: Area Benefit (Census)	Completed Activity Actual End Date:
National Objective:	Responsible Organization:
N/A	City of Walker

Overall	Oct 1 thru Dec 31, 2015	To Date
Total Projected Budget from All Sources	N/A	\$94,275.00
Total Budget	\$0.00	\$94,275.00
Total Obligated	\$0.00	\$94,275.00
Total Funds Drawdown	\$0.00	\$94,275.00
Program Funds Drawdown	\$0.00	\$94,275.00
Program Income Drawdown	\$0.00	\$0.00
Program Income Received	\$0.00	\$0.00
Total Funds Expended	\$0.00	\$94,275.00
City of Walker	\$0.00	\$94,275.00
Match Contributed	\$0.00	\$0.00

Activity Description:

he updating and amending of the Walker Zoning and Subdivision ordinances, the development of a Land Use Plan, improved permitting review within wetlands and floodzones, an improved site plan review checklist to be used by the City, and the development of a set of review and approval standards for the design and approval of public improvements

Location Description:

Walker, LA

Activity Progress Narrative:

In QPR to report performance measures only. No expenditures during the quarter.

	This Report Period	Cumulative Actual Total / Expected
	Total	Total
Activity funds eligible for DREF	2	94275/94275



	Beneficiaries -	Beneficiaries - Area Benefit Census Method		
	Low	Mod	Total	Low/Mod
# of Persons	1177	1124	5150	44.68
LMI%:				44.68

Activity Locations

No Activity Locations found.

Other Funding Sources Budgeted - Detail

No Other Match Funding Sources Found

Other Funding Sources

No Other Funding Sources Found Total Other Funding Sources



32PCPL1025 - Comp Resil - T/Livingston T/Livingston - Comp Resil - 32PCPL1025

Activitiy Category:	Activity Status:
Planning	Under Way
Project Number:	Project Title:
3088	Pilot Comprehensive Resiliency Program
Projected Start Date:	Projected End Date:
06/01/2010	05/01/2016
Benefit Type: Area Benefit (Census)	Completed Activity Actual End Date:
National Objective:	Responsible Organization:
N/A	Town of Livingston

Overall	Oct 1 thru Dec 31, 2015	To Date
Total Projected Budget from All Sources	N/A	\$71,954.27
Total Budget	(\$1,095.73)	\$71,954.27
Total Obligated	(\$1,095.73)	\$71,954.27
Total Funds Drawdown	\$0.00	\$71,954.27
Program Funds Drawdown	\$0.00	\$71,954.27
Program Income Drawdown	\$0.00	\$0.00
Program Income Received	\$0.00	\$0.00
Total Funds Expended	\$0.00	\$71,954.27
Town of Livingston	\$0.00	\$71,954.27
Match Contributed	\$0.00	\$0.00

Activity Description:

A comprehensive growth and floodplain management plan to guide capital improvements and investments in infrastructure and services in growth areas, eliminate or reduce flood losses, and protect the natural and beneficial functions of the floodplain

Location Description:

Town of Livingston, Livingston Parish, LA

Activity Progress Narrative:

Activity in the QPR as a result of obligation/deobligation of funds. No expenditures in the quarter.

	This Report Period	Cumulative Actual Total / Expected
	Total	Total
Activity funds eligible for DREF	0	71954/71954



	Beneficiaries - Are	Beneficiaries - Area Benefit Census Method		
	Low	Mod	Total	Low/Mod
# of Persons	407	249	1345	48.77
LMI%:				48.77

Activity Locations

No Activity Locations found.

Other Funding Sources Budgeted - Detail

No Other Match Funding Sources Found

Other Funding Sources

No Other Funding Sources Found Total Other Funding Sources



36PCPL1015 - Comp Resil - GNO, Inc. GNO, Inc. - Comp Resil - 36PCPL1015

Activitiy Category:	Activity Status:
Planning	Completed
Project Number:	Project Title:
3088	Pilot Comprehensive Resiliency Program
Projected Start Date:	Projected End Date:
06/01/2010	02/14/2014
Benefit Type: Area Benefit (Census)	Completed Activity Actual End Date:
National Objective:	Responsible Organization:
N/A	Greater New Orleans Development Foundation

Overall	Oct 1 thru Dec 31, 2015	To Date
Total Projected Budget from All Sources	N/A	\$2,499,615.00
Total Budget	\$0.00	\$2,499,615.00
Total Obligated	\$0.00	\$2,499,615.00
Total Funds Drawdown	\$0.00	\$2,499,615.00
Program Funds Drawdown	\$0.00	\$2,499,615.00
Program Income Drawdown	\$0.00	\$0.00
Program Income Received	\$0.00	\$0.00
Total Funds Expended	\$0.00	\$2,499,615.00
Greater New Orleans Development Foundation	\$0.00	\$2,499,615.00
Match Contributed	\$0.00	\$0.00

Activity Description:

The purpose of the Water Management Strategy is to mitigate the risk of damage to people and property due to flooding, while concurrently maximizing the economic and social benefit created by investments in water-related infrastructure. In producing an Integrated Water Management Strategy, GNO, Inc. will focus on the issues of storm water, ground water, flood control, and subsidence management, while increasing economic growth, environmental quality, and public health and safety, by engaging in innovative, sustainable development planning actualized, in part, in the form of the WMS.

An important part of this project is the identification, creation, and costing of the preliminary designs for 3 distinct pilot projects. These 3 projects will delineate the guidelines, principles, and theories for introduction into the real world. They will be executed through the study of many tools that are available to the region. These tools include, but are not limited to: pervious pavement, rainfall capture basins, detention ponds, retention ponds, rain gardens, infiltration basins, bio-retention filtration systems, limited use of hardscape canals, pumping stations, natural waterways, existing drainage infrastructure, public spaces and parks, greenways, and vacant properties.

Location Description:

New Orleans, LA

Activity Progress Narrative:

In QPR to report performance measures only. No expenditures during the quarter.



Accomplishments Performance Measures

	This Report Period	Cumulative Actual Total / Expected
	Total	Total
Activity funds eligible for DREF	2	2499615/2499

Beneficiaries Performance Measures

	Beneficiaries - Area Benefit Census Method			
	Low	Mod	Total	Low/Mod
# of Persons	175621	79523	467013	54.63
LMI%:				54.63

Activity Locations

No Activity Locations found.

Other Funding Sources Budgeted - Detail

No Other Match Funding Sources Found

Other Funding Sources

No Other Funding Sources Found Total Other Funding Sources





36PCPL1028 - Comp Resil - City New Orleans City New Orleans - Comp Resil - 36PCPL1028

Activitiy Category:	Activity Status:
Planning	Under Way
Project Number:	Project Title:
3088	Pilot Comprehensive Resiliency Program
Projected Start Date:	Projected End Date:
06/01/2010	09/30/2016
Benefit Type: Area Benefit (Census)	Completed Activity Actual End Date:
National Objective:	Responsible Organization:
N/A	City of New Orleans - K/R

Overall	Oct 1 thru Dec 31, 2015	To Date
Total Projected Budget from All Sources	N/A	\$337,500.00
Total Budget	\$0.00	\$337,500.00
Total Obligated	\$0.00	\$337,500.00
Total Funds Drawdown	\$58,067.00	\$58,067.00
Program Funds Drawdown	\$58,067.00	\$58,067.00
Program Income Drawdown	\$0.00	\$0.00
Program Income Received	\$0.00	\$0.00
Total Funds Expended	\$58,067.00	\$58,067.00
City of New Orleans - K/R	\$58,067.00	\$58,067.00
Match Contributed	\$0.00	\$0.00

Activity Description:

For DREF purposes, this activity should actually by categorized under Category A alone and not Categories A and D. The initial activity description submitted in the DRGR was incorrect due to data entry error. The following is the correct description.

The City Planning Commission (CPC) encourages investment and redevelopment in safe, resilient locations, recognizing that much of the city's historic fabric occupies higher ground. Unfortunately, many of these historic neighborhoods and their commercial corridors are underutilized today. Louisiana Main Streets promotes revitalization of six of New Orleans' historic commercial districts providing a unique opportunity to capitalize on their program. The CPC therefore proposes the Main Street Resiliency Plan to leverage the institutional structure, capacity, and grassroots momentum of New Orleans' six Main Street organizations1. This proposed Plan will promote investment and redevelopment in resilient locations by:

creating a platform for individual Main Street organizations to better share experiences and learn from each other;

forging a two-way learning channel between grassroots Main Street organizations and city planners to inform a strategy to target future public investment; and

developing a model that can be extended to additional corridors in the future.

The new city Master Plan, which has been approved by the CPC and is now under consideration by the City Council, specifically calls for re-establishing the City role in the New Orleans Main Street program, as part of work to revitalize neighborhood commercial districts2. The Master Plan strongly advocates for plans and programs to revitalize commercial corridors and incent development in resilient locations. The Main Street Resiliency Plan will



advance the goals of the Master Plan through location-specific strategies and city assistance and coordination. Additionally, the Plan will benefit from being developed concurrently with the new Comprehensive Zoning Ordinance creating the potential to incorporate new standards and zoning incentives to support the Main Streets' resilient revitalization.

Location Description:

New Orleans, LA

Activity Progress Narrative:

Completion of final analysis and draft of Main Street Resiliency Plan.

Accomplishments Performance Measures

	This Report Period	Cumulative Actual Total / Expected
	Total	Total
Activity funds eligible for DREF	58067	58067/337500

Beneficiaries Performance Measures

	Beneficiarie	Beneficiaries - Area Benefit Census Method		
	Low	Mod	Total	Low/Mod
# of Persons	175621	79523	467013	54.63
LMI%:				54.63

Activity Locations

No Activity Locations found.

Other Funding Sources Budgeted - Detail

No Other Match Funding Sources Found

Other Funding Sources

No Other Funding Sources Found Total Other Funding Sources





36PCPL1045 - Comp Resil - GNO, Inc II GNO, Inc II - Comp Resil - 36PCPL1045

Activitiy Category:	Activity Status:
Planning	Under Way
Project Number:	Project Title:
3088	Pilot Comprehensive Resiliency Program
Projected Start Date:	Projected End Date:
06/30/2014	09/30/2016
Benefit Type: Area Benefit (Census)	Completed Activity Actual End Date:
National Objective:	Responsible Organization:
N/A	Greater New Orleans Development Foundation

Overall	Oct 1 thru Dec 31, 2015	To Date
Total Projected Budget from All Sources	N/A	\$325,520.00
Total Budget	\$0.00	\$325,520.00
Total Obligated	\$0.00	\$325,520.00
Total Funds Drawdown	\$56,240.02	\$118,468.61
Program Funds Drawdown	\$56,240.02	\$118,468.61
Program Income Drawdown	\$0.00	\$0.00
Program Income Received	\$0.00	\$0.00
Total Funds Expended	\$56,240.02	\$118,468.61
Greater New Orleans Development Foundation	\$56,240.02	\$118,468.61
Orleans Parish	\$0.00	\$0.00
Match Contributed	\$0.00	\$0.00

Activity Description:

The purpose of the Water Management Strategy is to mitigate the risk of damage to people and property due to flooding, while concurrently maximizing the economic and social benefit created by investments in water-related infrastructure. In producing an Integrated Water Management Strategy, GNO, Inc. will focus on the issues of storm water, ground water, flood control, and subsidence management, while increasing economic growth, environmental quality, and public health and safety, by engaging in innovative, sustainable development planning actualized, in part, in the form of the WMS.

An important part of this project is the identification, creation, and costing of the preliminary designs for 3 distinct pilot projects. These 3 projects will delineate the guidelines, principles, and theories for introduction into the real world. They will be executed through the study of many tools that are available to the region. These tools include, but are not limited to: pervious pavement, rainfall capture basins, detention ponds, retention ponds, rain gardens, infiltration basins, bio-retention filtration systems, limited use of hardscape canals, pumping stations, natural waterways, existing drainage infrastructure, public spaces and parks, greenways, and vacant properties.

Location Description:

New Orleans, La

Activity Progress Narrative:



Analysis, outreach, and development of water plan adoption strategy.

Accomplishments Performance Measures

No Accomplishments Performance Measures

Beneficiaries Performance Measures

No Beneficiaries Performance Measures found.

Activity Locations

No Activity Locations found.

Other Funding Sources Budgeted - Detail

No Other Match Funding Sources Found

Other Funding Sources

No Other Funding Sources Found Total Other Funding Sources



37PCCE1034- Code Enforce - Monroe Monroe - Code Enforce - 37PCCE1034

Activitiy Category:	Activity Status:
Code enforcement	Completed
Project Number:	Project Title:
3088	Pilot Comprehensive Resiliency Program
Projected Start Date:	Projected End Date:
01/01/2011	09/30/2013
Benefit Type: Area Benefit (Census)	Completed Activity Actual End Date:
National Objective:	Responsible Organization:
Urgent Need	City of Monroe

Overall	Oct 1 thru Dec 31, 2015	To Date
Total Projected Budget from All Sources	N/A	\$100,100.00
Total Budget	\$0.00	\$100,100.00
Total Obligated	\$0.00	\$100,100.00
Total Funds Drawdown	\$0.00	\$100,100.00
Program Funds Drawdown	\$0.00	\$100,100.00
Program Income Drawdown	\$0.00	\$0.00
Program Income Received	\$0.00	\$0.00
Total Funds Expended	\$0.00	\$100,100.00
City of Monroe	\$0.00	\$100,100.00
Match Contributed	\$0.00	\$0.00

Activity Description:

The grantee will be using the grant funds to pay for/supplement the salary, benefits, and training costs of new code enforcement personnel.

Location Description:

City of Monroe, Ouachita Parish, LA

Activity Progress Narrative:

In QPR to report performance measures only. No expenditures during the quarter.

	This Report Period	Cumulative Actual Total / Expected
	Total	Total
# of People Trained	0	1/2
Activity funds eligible for DREF	3	100100/10010



Beneficiaries - Area I			a Benefit Census Method		
	Low	Mod	Total	Low/Mod	
# of Persons	39340	22696	142290	43.60	
LMI%:				43.6	

Activity Locations

No Activity Locations found.

Other Funding Sources Budgeted - Detail

No Other Match Funding Sources Found

Other Funding Sources

No Other Funding Sources Found Total Other Funding Sources



37PCPL1020 - Comp Resil - Monroe Monroe - Comp Resil - 37PCPL1020

Activitiy Category:	Activity Status:
Planning	Completed
Project Number:	Project Title:
3088	Pilot Comprehensive Resiliency Program
Projected Start Date:	Projected End Date:
06/01/2010	12/23/2013
Benefit Type: Area Benefit (Census)	Completed Activity Actual End Date:
National Objective:	Responsible Organization:
N/A	City of Monroe

Overall	Oct 1 thru Dec 31, 2015	To Date
Total Projected Budget from All Sources	N/A	\$316,632.25
Total Budget	\$0.00	\$316,632.25
Total Obligated	\$0.00	\$316,632.25
Total Funds Drawdown	\$0.00	\$316,632.25
Program Funds Drawdown	\$0.00	\$316,632.25
Program Income Drawdown	\$0.00	\$0.00
Program Income Received	\$0.00	\$0.00
Total Funds Expended	\$0.00	\$316,632.25
City of Monroe	\$0.00	\$316,632.25
Match Contributed	\$0.00	\$0.00

Activity Description:

Update the city's 50-year old zoning and subdivision ordinances

Location Description:

Monroe, Ouachita Parish, LA

Activity Progress Narrative:

In QPR to report performance measures only. No expenditures during the quarter.

	This Report Period	Cumulative Actual Total / Expected
	Total	Total
Activity funds eligible for DREF	3	316632/31663



	Beneficiaries - Area Benefit Census Method			
	Low	Mod	Total	Low/Mod
# of Persons	19160	7398	49379	53.78
LMI%:				53.78

Activity Locations

No Activity Locations found.

Other Funding Sources Budgeted - Detail

No Other Match Funding Sources Found

Other Funding Sources

No Other Funding Sources Found Total Other Funding Sources



39PCPL1045 - Comp Resil - New Roads New Roads - Comp Resil - 39PCPL1045

Activitiy Category: Planning Project Number: 3088 Projected Start Date:

06/30/2014

Benefit Type: Area Benefit (Census)

National Objective: N/A Activity Status: Under Way Project Title: Pilot Comprehensive Resiliency Program Projected End Date: 09/30/2016 Completed Activity Actual End Date:

Responsible Organization: City of New Roads

Overall	Oct 1 thru Dec 31, 2015	To Date
Total Projected Budget from All Sources	N/A	\$250,000.00
Total Budget	\$0.00	\$250,000.00
Total Obligated	\$0.00	\$250,000.00
Total Funds Drawdown	\$68,360.40	\$91,040.40
Program Funds Drawdown	\$68,360.40	\$91,040.40
Program Income Drawdown	\$0.00	\$0.00
Program Income Received	\$0.00	\$0.00
Total Funds Expended	\$68,360.40	\$91,040.40
City of New Roads	\$68,360.40	\$91,040.40
Match Contributed	\$0.00	\$0.00

Activity Description:

Development of Comprehensive Land Use Plan

Location Description:

New Roads, La. - Pointe Coupee Parish

Activity Progress Narrative:

Draft and development of Comprehensive Plan.

Accomplishments Performance Measures



No Beneficiaries Performance Measures found.

Activity Locations

No Activity Locations found.

Other Funding Sources Budgeted - Detail

No Other Match Funding Sources Found

Other Funding Sources No Other Funding Sources Found Total Other Funding Sources



40PCCE1033 - Code Enforce - Rapides Plan Comm

Activity Title:

Rapides Plan Comm - Code Enforce - 40PCCE1033

Activitiy Category:	Activity Status:
Code enforcement	Completed
Project Number:	Project Title:
3088	Pilot Comprehensive Resiliency Program
Projected Start Date:	Projected End Date:
01/01/2011	02/26/2013
Benefit Type: Area Benefit (Census)	Completed Activity Actual End Date:
National Objective:	Responsible Organization:
Urgent Need	Rapides Area Planning Commission

Overall	Oct 1 thru Dec 31, 2015	To Date
Total Projected Budget from All Sources	N/A	\$161,212.95
Total Budget	\$0.00	\$161,212.95
Total Obligated	\$0.00	\$161,212.95
Total Funds Drawdown	\$0.00	\$161,212.95
Program Funds Drawdown	\$0.00	\$161,212.95
Program Income Drawdown	\$0.00	\$0.00
Program Income Received	\$0.00	\$0.00
Total Funds Expended	\$0.00	\$161,212.95
Rapides Area Planning Commission	\$0.00	\$161,212.95
Match Contributed	\$0.00	\$0.00

Activity Description:

The grantee will be using the grant funds to pay for/supplement the salary, benefits, and training costs of new code enforcement personnel.

Location Description:

Rapides Parish, LA

Activity Progress Narrative:

In QPR to report performance measures only. No expenditures during the quarter.

	This Report Period	Cumulative Actual Total / Expected
	Total	Total
# of People Trained	0	1/3
Activity funds eligible for DREF	-1	161212/16121



	Beneficiarie	es - Area Benefit	Census Method	d
	Low	Mod	Total	Low/Mod
# of Persons	31488	19988	120829	42.60
LMI%:				42.6

Activity Locations

No Activity Locations found.

Other Funding Sources Budgeted - Detail

No Other Match Funding Sources Found

Other Funding Sources

No Other Funding Sources Found Total Other Funding Sources



40PCPL1004 - Comp Resil - Alexandria Alexandria - Comp Resil - 40PCPL1004

Activitiy Category:	Activity Status:
Planning	Under Way
Project Number:	Project Title:
3088	Pilot Comprehensive Resiliency Program
Projected Start Date:	Projected End Date:
06/01/2010	12/30/2016
Benefit Type: Area Benefit (Census)	Completed Activity Actual End Date:
National Objective:	Responsible Organization:
N/A	City of Alexandria

Overall	Oct 1 thru Dec 31, 2015	To Date
Total Projected Budget from All Sources	N/A	\$567,000.00
Total Budget	\$0.00	\$567,000.00
Total Obligated	\$0.00	\$567,000.00
Total Funds Drawdown	(\$5,160.00)	\$561,840.00
Program Funds Drawdown	(\$5,160.00)	\$561,840.00
Program Income Drawdown	\$0.00	\$0.00
Program Income Received	\$0.00	\$0.00
Total Funds Expended	(\$5,160.00)	\$561,840.00
City of Alexandria	(\$5,160.00)	\$561,840.00
Match Contributed	\$0.00	\$0.00

Activity Description:

An update of Alexandria's eighteen-year-old Comprehensive Development Strategy and the creation of a Unified Development Code

Location Description:

City of Alexandria, LA

Activity Progress Narrative:

Reimbursement of grant funds from the City of Alexandria.

	This Report Period	Cumulative Actual Total / Expected
	Total	Total
Activity funds eligible for DREF	-4303	561840/56700



	Beneficiaries - Area Benefit Census Method		ł	
	Low	Mod	Total	Low/Mod
# of Persons	14650	7437	44745	49.36
LMI%:				49.36

Activity Locations

No Activity Locations found.

Other Funding Sources Budgeted - Detail

No Other Match Funding Sources Found

Other Funding Sources

No Other Funding Sources Found Total Other Funding Sources



44PCPL1017 - Comp Resil - St. Bernard St. Bernard - Comp Resil - 44PCPL1017

Activitiy Category:	Activity Status:
Planning	Under Way
Project Number:	Project Title:
3088	Pilot Comprehensive Resiliency Program
Projected Start Date:	Projected End Date:
06/01/2010	09/30/2016
Benefit Type: Area Benefit (Census)	Completed Activity Actual End Date:
National Objective:	Responsible Organization:
N/A	St. Bernard Parish Government

Overall	Oct 1 thru Dec 31, 2015	To Date
Total Projected Budget from All Sources	N/A	\$305,000.00
Total Budget	\$0.00	\$305,000.00
Total Obligated	\$0.00	\$305,000.00
Total Funds Drawdown	\$28,050.00	\$98,750.00
Program Funds Drawdown	\$28,050.00	\$98,750.00
Program Income Drawdown	\$0.00	\$0.00
Program Income Received	\$0.00	\$0.00
Total Funds Expended	\$28,050.00	\$98,750.00
St. Bernard Parish Government	\$28,050.00	\$98,750.00
Match Contributed	\$0.00	\$0.00

Activity Description:

Development of a water management plan which includes a series of land use and zoning recommendations, project development scenarios, a financial strategy, and potential institutional approaches to implement plan recommendations.

Location Description:

St. Bernard Parish, LA

Activity Progress Narrative:

Draft and Design of St Bernard's water strategy.

	This Report Period	Cumulative Actual Total / Expected
	Total	Total
Activity funds eligible for DREF	28050	98750/305000



Beneficiaries - Area Benefit Census			Census Method	us Method	
	Low	Mod	Total	Low/Mod	
# of Persons	14577	12650	66442	40.98	
LMI%:				40.98	

Activity Locations

No Activity Locations found.

Other Funding Sources Budgeted - Detail

No Other Match Funding Sources Found

Other Funding Sources

No Other Funding Sources Found Total Other Funding Sources



48PCPL1003 - Comp Resil - St.. John St. John - Comp Resil - 48 PCPL1003

Activitiy Category:	Activity Status:
Planning	Under Way
Project Number:	Project Title:
3088	Pilot Comprehensive Resiliency Program
Projected Start Date:	Projected End Date:
06/01/2010	12/30/2016
Benefit Type: N/A	Completed Activity Actual End Date:
National Objective:	Responsible Organization:
N/A	St. John the Baptist Parish

Overall	Oct 1 thru Dec 31, 2015	To Date
Total Projected Budget from All Sources	N/A	\$174,326.00
Total Budget	\$0.00	\$174,326.00
Total Obligated	\$0.00	\$174,326.00
Total Funds Drawdown	\$0.00	\$174,326.00
Program Funds Drawdown	\$0.00	\$174,326.00
Program Income Drawdown	\$0.00	\$0.00
Program Income Received	\$0.00	\$0.00
Total Funds Expended	\$0.00	\$174,326.00
St. John the Baptist Parish	\$0.00	\$174,326.00
Match Contributed	\$0.00	\$0.00

Activity Description:

A rewrite of the existing zoning ordinance and subdivision regulations so that they conform to the comprehensive plan goals and policies as well as focusing on providing legal mechanisms to make sure future development is discouraged in areas identified as hazard or storm related impact zones

Location Description:

St. John the Baptist Parish

Activity Progress Narrative:

In QPR to report performance measures only. No expenditures during the quarter.

	This Report Period	Cumulative Actual Total / Expected
	Total	Total
Activity funds eligible for DREF	8290	174326/17432





No Beneficiaries Performance Measures found.

Activity Locations

No Activity Locations found.

Other Funding Sources Budgeted - Detail

No Other Match Funding Sources Found

Other Funding Sources

No Other Funding Sources Found Total Other Funding Sources



51PCPL1005 - Comp Resil - Morgan City Morgan City - Comp Resil - 51PCPL1005

Activitiy Category:	Activity Status:
Planning	Completed
Project Number:	Project Title:
3088	Pilot Comprehensive Resiliency Program
Projected Start Date:	Projected End Date:
06/01/2010	03/24/2014
Benefit Type: Area Benefit (Census)	Completed Activity Actual End Date:
National Objective:	Responsible Organization:
N/A	City of Morgan City

Overall	Oct 1 thru Dec 31, 2015	To Date
Total Projected Budget from All Sources	N/A	\$130,000.00
Total Budget	\$0.00	\$130,000.00
Total Obligated	\$0.00	\$130,000.00
Total Funds Drawdown	\$0.00	\$130,000.00
Program Funds Drawdown	\$0.00	\$130,000.00
Program Income Drawdown	\$0.00	\$0.00
Program Income Received	\$0.00	\$0.00
Total Funds Expended	\$0.00	\$130,000.00
City of Morgan City	\$0.00	\$130,000.00
Match Contributed	\$0.00	\$0.00

Activity Description:

An update and expansion of the current City Zoning Ordinance and the development of a Unified Development Code

Location Description:

Morgan City, LA

Activity Progress Narrative:

In QPR to report performance measures only. No expenditures during the quarter.

	This Report Period	Cumulative Actual Total / Expected
	Total	Total
Activity funds eligible for DREF	2	130000/13000



	Beneficiaries - Area Benefit Census Method			
	Low	Mod	Total	Low/Mod
# of Persons	3396	1791	12859	40.34
LMI%:				40.34

Activity Locations

No Activity Locations found.

Other Funding Sources Budgeted - Detail

No Other Match Funding Sources Found

Other Funding Sources

No Other Funding Sources Found Total Other Funding Sources



51PCPL1011 - Comp Resil - St. Mary St. Mary - Comp Resil - 51PCPL1011

Activitiy Category:	Activity Status:
Planning	Completed
Project Number:	Project Title:
3088	Pilot Comprehensive Resiliency Program
Projected Start Date:	Projected End Date:
06/01/2010	12/04/2013
Benefit Type: Area Benefit (Census)	Completed Activity Actual End Date:
National Objective:	Responsible Organization:
N/A	St. Mary Parish

Overall	Oct 1 thru Dec 31, 2015	To Date
Total Projected Budget from All Sources	N/A	\$150,000.00
Total Budget	\$0.00	\$150,000.00
Total Obligated	\$0.00	\$150,000.00
Total Funds Drawdown	\$0.00	\$150,000.00
Program Funds Drawdown	\$0.00	\$150,000.00
Program Income Drawdown	\$0.00	\$0.00
Program Income Received	\$0.00	\$0.00
Total Funds Expended	\$0.00	\$150,000.00
St. Mary Parish	\$0.00	\$150,000.00
Match Contributed	\$0.00	\$0.00

Activity Description:

An update and expansion of the current City Zoning Ordinance and the development of a Unified De

Location Description:

St. Mary Parish, LA

Activity Progress Narrative:

In QPR to report performance measures only. No expenditures during the quarter.

	This Report Period	Cumulative Actual Total / Expected
	Total	Total
Activity funds eligible for DREF	2	150000/15000



	Beneficiaries - Area Benefit Census Method			l	
	Low	Mod	Total	Low/Mod	
# of Persons	14792	8170	52874	43.43	
LMI%:				43.43	

Activity Locations

No Activity Locations found.

Other Funding Sources Budgeted - Detail

No Other Match Funding Sources Found

Other Funding Sources

No Other Funding Sources Found Total Other Funding Sources



52PCCE1030 - Code Enforce - Covington Covington - Code Enforce - 52PCCE1030

Activitiy Category:	Activity Status:
Code enforcement	Completed
Project Number:	Project Title:
3088	Pilot Comprehensive Resiliency Program
Projected Start Date:	Projected End Date:
06/01/2010	10/28/2013
Benefit Type: Area Benefit (Census)	Completed Activity Actual End Date:
National Objective:	Responsible Organization:
Urgent Need	City of Covington

Overall	Oct 1 thru Dec 31, 2015	To Date
Total Projected Budget from All Sources	N/A	\$135,863.00
Total Budget	\$0.00	\$135,863.00
Total Obligated	\$0.00	\$135,863.00
Total Funds Drawdown	\$0.00	\$135,863.00
Program Funds Drawdown	\$0.00	\$135,863.00
Program Income Drawdown	\$0.00	\$0.00
Program Income Received	\$0.00	\$0.00
Total Funds Expended	\$0.00	\$135,863.00
City of Covington	\$0.00	\$135,863.00
Match Contributed	\$0.00	\$0.00

Activity Description:

The grantee will be using the grant funds to pay for/supplement the salary, benefits, and training costs of new code enforcement personnel.

Location Description:

City of Covington, St. Tammany Parish, LA

Activity Progress Narrative:

In QPR to report performance measures only. No expenditures during the quarter.

	This Report Period	Cumulative Actual Total / Expected
	Total	Total
# of Building Inspections	0	0/0
# of People Trained	0	2/1
Activity funds eligible for DREF	2	135863/13586



	Beneficiaries - Area Benefit Census Method			
	Low	Mod	Total	Low/Mod
# of Persons	1781	1443	8107	39.77
LMI%:				39.77

Activity Locations

No Activity Locations found.

Other Funding Sources Budgeted - Detail

No Other Match Funding Sources Found

Other Funding Sources

No Other Funding Sources Found Total Other Funding Sources



52PCCE1035 - Code Enforce - Slidell Slidell- Code Enforce - 52PCCE1035

Activitiy Category:	Activity Status:
Code enforcement	Under Way
Project Number:	Project Title:
3088	Pilot Comprehensive Resiliency Program
Projected Start Date:	Projected End Date:
01/01/2011	05/01/2016
Benefit Type: Area Benefit (Census)	Completed Activity Actual End Date:
National Objective:	Responsible Organization:
Urgent Need	City of Slidell

Overall	Oct 1 thru Dec 31, 2015	To Date
Total Projected Budget from All Sources	N/A	\$65,222.00
Total Budget	\$0.00	\$65,222.00
Total Obligated	\$0.00	\$65,222.00
Total Funds Drawdown	\$3,897.64	\$65,131.10
Program Funds Drawdown	\$3,897.64	\$65,131.10
Program Income Drawdown	\$0.00	\$0.00
Program Income Received	\$0.00	\$0.00
Total Funds Expended	\$3,897.64	\$65,131.10
City of Slidell	\$3,897.64	\$65,131.10
Match Contributed	\$0.00	\$0.00

Activity Description:

The grantee will be using the grant funds to pay for/supplement the salary, benefits, and training costs of new code enforcement personnel.

Location Description:

City of Slidell, St. Tammany Parish, LA

Activity Progress Narrative:

Staff hours working on Slidell's Unified Development Code.

	This Report Period	Cumulative Actual Total / Expected
	Total	Total
# of People Trained	0	2/4
Activity funds eligible for DREF	11617	65131/65222



	Beneficiaries - Area Benefit Census Method			
	Low	Mod	Total	Low/Mod
# of Persons	4456	3850	25226	32.93
LMI%:				32.93

Activity Locations

No Activity Locations found.

Other Funding Sources Budgeted - Detail

No Other Match Funding Sources Found

Other Funding Sources

No Other Funding Sources Found Total Other Funding Sources



52PCPL1009 - Comp Resil - Northshore Comm

Activity Title:

Northshore Comm - Comp Resil - 52PCPL1009

Activitiy Category:	Activity Status:
Planning	Completed
Project Number:	Project Title:
3088	Pilot Comprehensive Resiliency Program
Projected Start Date:	Projected End Date:
06/01/2010	12/10/2012
Benefit Type: Area Benefit (Census)	Completed Activity Actual End Date:
National Objective:	Responsible Organization:
N/A	Northshore Community Foundation

Overall	Oct 1 thru Dec 31, 2015	To Date
Total Projected Budget from All Sources	N/A	\$177,525.00
Total Budget	\$0.00	\$177,525.00
Total Obligated	\$0.00	\$177,525.00
Total Funds Drawdown	\$0.00	\$177,525.00
Program Funds Drawdown	\$0.00	\$177,525.00
Program Income Drawdown	\$0.00	\$0.00
Program Income Received	\$0.00	\$0.00
Total Funds Expended	\$0.00	\$177,525.00
Northshore Community Foundation	\$0.00	\$177,525.00
Match Contributed	\$0.00	\$0.00

Activity Description:

Create a highly detailed "specific area plan" for the Mandeville Town Center, one that is resilient and on higher ground.

Location Description:

St. Tammany, LA

Activity Progress Narrative:

In QPR to report performance measures only. No expenditures during the quarter.

	This Report Period	Cumulative Actual Total / Expected
	Total	Total
Activity funds eligible for DREF	1	177525/17752



	Beneficiarie	Beneficiaries - Area Benefit Census Method		
	Low	Mod	Total	Low/Mod
# of Persons	30440	26063	188926	29.91
LMI%:				29.91

Activity Locations

No Activity Locations found.

Other Funding Sources Budgeted - Detail

No Other Match Funding Sources Found

Other Funding Sources

No Other Funding Sources Found Total Other Funding Sources



52PCPL1021 - Comp Resil - St. Tammany St. Tammany - Comp Resil - 52PCPL1021

Activitiy Category:	Activity Status:
Planning	Under Way
Project Number:	Project Title:
3088	Pilot Comprehensive Resiliency Program
Projected Start Date:	Projected End Date:
06/01/2010	12/30/2016
Benefit Type: Area Benefit (Census)	Completed Activity Actual End Date:
National Objective:	Responsible Organization:
N/A	St. Tammany Parish Government

Overall	Oct 1 thru Dec 31, 2015	To Date
Total Projected Budget from All Sources	N/A	\$325,515.21
Total Budget	(\$60,704.79)	\$325,515.21
Total Obligated	(\$60,704.79)	\$325,515.21
Total Funds Drawdown	\$0.00	\$325,515.21
Program Funds Drawdown	\$0.00	\$325,515.21
Program Income Drawdown	\$0.00	\$0.00
Program Income Received	\$0.00	\$0.00
Total Funds Expended	\$0.00	\$325,515.21
St. Tammany Parish Government	\$0.00	\$325,515.21
Match Contributed	\$0.00	\$0.00

Activity Description:

Create a development plan for St. Tammany Parish. The planning is to be done by focus area, of which there are 9. CRP will fund the initial 3 focus area which involve developing plans that encourage and promote well planned residential and economic development activities in those areas that are unlikely to be impacted by storm surge, rainfall or riverine flooding

Location Description:

St. Tammany Parish, LA

Activity Progress Narrative:

Activity in the QPR as a result of obligation/deobligation of funds. No expenditures in the quarter.

	This Report Period	Cumulative Actual Total / Expected
	Total	Total
Activity funds eligible for DREF	1	325515/32551



	Beneficiarie	Beneficiaries - Area Benefit Census Method		
	Low	Mod	Total	Low/Mod
# of Persons	30440	26063	188926	29.91
LMI%:				29.91

Activity Locations

No Activity Locations found.

Other Funding Sources Budgeted - Detail

No Other Match Funding Sources Found

Other Funding Sources

No Other Funding Sources Found Total Other Funding Sources



52PCPL1023 - Comp Resil - Slidell Slidell - Comp Resil - 52PCPL1023

Activitiy Category:	Activity Status:
Planning	Under Way
Project Number:	Project Title:
3088	Pilot Comprehensive Resiliency Program
Projected Start Date:	Projected End Date:
01/01/2010	05/01/2016
Benefit Type: Area Benefit (Census)	Completed Activity Actual End Date:
National Objective:	Responsible Organization:
N/A	City of Slidell

Overall	Oct 1 thru Dec 31, 2015	To Date
Total Projected Budget from All Sources	N/A	\$261,189.00
Total Budget	\$0.00	\$261,189.00
Total Obligated	\$0.00	\$261,189.00
Total Funds Drawdown	(\$594.04)	\$230,023.81
Program Funds Drawdown	(\$594.04)	\$230,023.81
Program Income Drawdown	\$0.00	\$0.00
Program Income Received	\$0.00	\$0.00
Total Funds Expended	(\$594.04)	\$230,023.81
City of Slidell	(\$594.04)	\$230,023.81
Match Contributed	\$0.00	\$0.00

Activity Description:

An update of the Unified Development Code, including the Comprehensive Zoning Ordinance and other ordinances related to planning and development.

Location Description:

Slidell, St. Tammany Parish, LA

Activity Progress Narrative:

Reimbursement of grant funds from the City of Slidell.

	This Report Period	Cumulative Actual Total / Expected
	Total	Total
Activity funds eligible for DREF	-594	230023/26118



	Beneficiaries - Area Benefit Census Method			
	Low	Mod	Total	Low/Mod
# of Persons	4456	3850	25226	32.93
LMI%:				32.93

Activity Locations

No Activity Locations found.

Other Funding Sources Budgeted - Detail

No Other Match Funding Sources Found

Other Funding Sources

No Other Funding Sources Found Total Other Funding Sources



53PCPL1022 - Comp Resil - Hammond Hammond - Comp Resil - 53PCPL1022

Activitiy Category:	Activity Status:
Planning	Completed
Project Number:	Project Title:
3088	Pilot Comprehensive Resiliency Program
Projected Start Date:	Projected End Date:
06/01/2010	08/12/2013
Benefit Type: Area Benefit (Census)	Completed Activity Actual End Date:
National Objective:	Responsible Organization:
N/A	City of Hammond

Overall	Oct 1 thru Dec 31, 2015	To Date
Total Projected Budget from All Sources	N/A	\$215,901.00
Total Budget	\$0.00	\$215,901.00
Total Obligated	\$0.00	\$215,901.00
Total Funds Drawdown	\$0.00	\$215,901.00
Program Funds Drawdown	\$0.00	\$215,901.00
Program Income Drawdown	\$0.00	\$0.00
Program Income Received	\$0.00	\$0.00
Total Funds Expended	\$0.00	\$215,901.00
City of Hammond	\$0.00	\$215,901.00
Match Contributed	\$0.00	\$0.00

Activity Description:

Development of updated zoning and subdivision ordinances

Location Description:

Hammond, Tangipahoa Parish, LA

Activity Progress Narrative:

In QPR to report performance measures only. No expenditures during the quarter.

	This Report Period	Cumulative Actual Total / Expected
	Total	Total
Activity funds eligible for DREF	1	215901/21590



	Beneficiaries - Area Benefit Census Method			
	Low	Mod	Total	Low/Mod
# of Persons	5616	2551	15647	52.20
LMI%:				52.2

Activity Locations

No Activity Locations found.

Other Funding Sources Budgeted - Detail

No Other Match Funding Sources Found

Other Funding Sources

No Other Funding Sources Found Total Other Funding Sources



55PCPL1002 - Comp Resiliency - Terrebonne Comp Resil - Terrebonne - 55PCPL1002

Activitiy Category:	Activity Status:
Planning	Under Way
Project Number:	Project Title:
3088	Pilot Comprehensive Resiliency Program
Projected Start Date:	Projected End Date:
06/01/2010	12/30/2016
Benefit Type: Area Benefit (Census)	Completed Activity Actual End Date:
National Objective:	Responsible Organization:
N/A	Terrebonne Parish

Overall	Oct 1 thru Dec 31, 2015	To Date
Total Projected Budget from All Sources	N/A	\$240,505.28
Total Budget	(\$1,694.72)	\$240,505.28
Total Obligated	(\$1,694.72)	\$240,505.28
Total Funds Drawdown	\$0.00	\$240,505.28
Program Funds Drawdown	\$0.00	\$240,505.28
Program Income Drawdown	\$0.00	\$0.00
Program Income Received	\$0.00	\$0.00
Total Funds Expended	\$0.00	\$240,505.28
Terrebonne Parish	\$0.00	\$240,505.28
Match Contributed	\$0.00	\$0.00

Activity Description:

The third phase of the Houma-Terrebonne Regional Planning Commision Comprehensive Plan update process.

Location Description:

Terrebonne Parish

Activity Progress Narrative:

Activity in the QPR as a result of obligation/deobligation of funds. No expenditures in the quarter.

	This Report Period	Cumulative Actual Total / Expected
	Total	Total
Activity funds eligible for DREF	1	240505/24050



	Beneficiaries - Area Benefit Census Method		d	
	Low	Mod	Total	Low/Mod
# of Persons	8669	4429	31461	41.63
LMI%:				41.63

Activity Locations

No Activity Locations found.

Other Funding Sources Budgeted - Detail

No Other Match Funding Sources Found

Other Funding Sources

No Other Funding Sources Found Total Other Funding Sources



57PCPL1010 - Comp Resil - Vermilion Vermilion - Comp Resil - 57PCPL1010

Activitiy Category:	Activity Status:
Planning	Under Way
Project Number:	Project Title:
3088	Pilot Comprehensive Resiliency Program
Projected Start Date:	Projected End Date:
06/01/2010	12/30/2016
Benefit Type: Area Benefit (Census)	Completed Activity Actual End Date:
National Objective:	Responsible Organization:
N/A	Vermilion Parish Police Jury

Overall	Oct 1 thru Dec 31, 2015	To Date
Total Projected Budget from All Sources	N/A	\$300,000.00
Total Budget	\$0.00	\$300,000.00
Total Obligated	\$0.00	\$300,000.00
Total Funds Drawdown	\$0.00	\$300,000.00
Program Funds Drawdown	\$0.00	\$300,000.00
Program Income Drawdown	\$0.00	\$0.00
Program Income Received	\$0.00	\$0.00
Total Funds Expended	\$0.00	\$300,000.00
Vermilion Parish Police Jury	\$0.00	\$300,000.00
Match Contributed	\$0.00	\$0.00

Activity Description:

Development of a Comprehensive Land Use Plan

Location Description:

Vermilion Parish, LA

Activity Progress Narrative:

In QPR to report performance measures only. No expenditures during the quarter.

	This Report Period	Cumulative Actual Total / Expected
	Total	Total
Activity funds eligible for DREF	3	300000/30000



No Beneficiaries Performance Measures found.

Activity Locations

No Activity Locations found.

Other Funding Sources Budgeted - Detail

No Other Match Funding Sources Found

Other Funding Sources

No Other Funding Sources Found Total Other Funding Sources



65PCPL1008 - Comp Resil - Global Green Global Green - Comp Resil - 65PCPL1008

Activitiy Category:	Activity Status:
Planning	Under Way
Project Number:	Project Title:
3088	Pilot Comprehensive Resiliency Program
Projected Start Date:	Projected End Date:
06/01/2010	12/30/2016
Benefit Type: Area Benefit (Census)	Completed Activity Actual End Date:
National Objective:	Responsible Organization:
N/A	Global Green, USA

Overall	Oct 1 thru Dec 31, 2015	To Date
Total Projected Budget from All Sources	N/A	\$149,706.80
Total Budget	(\$373.20)	\$149,706.80
Total Obligated	(\$373.20)	\$149,706.80
Total Funds Drawdown	\$0.00	\$149,706.80
Program Funds Drawdown	\$0.00	\$149,706.80
Program Income Drawdown	\$0.00	\$0.00
Program Income Received	\$0.00	\$0.00
Total Funds Expended	\$0.00	\$165,579.57
Global Green, USA	\$0.00	\$165,579.57
Match Contributed	\$0.00	\$0.00

Activity Description:

Devlopment of a plan to market Louisiana's wetlands in existing and emerging voluntary carbon offset/ecological value marketplace to facilitate emerging revenue opportunities, enhance local and national public education, and support for coastal protection and restoration

Location Description:

St. Bernard, Terrebonne, Plaquemine, and and Lafourche Parishes

Activity Progress Narrative:

Activity in the QPR as a result of obligation/deobligation of funds. No expenditures in the quarter.

	This Report Period	Cumulative Actual Total / Expected
	Total	Total
Activity funds eligible for DREF	18976	149706/14970



	Beneficiaries - Area Benefit Census Method		d	
	Low	Mod	Total	Low/Mod
# of Persons	69082	47025	283816	40.91
LMI%:				40.91

Activity Locations

No Activity Locations found.

Other Funding Sources Budgeted - Detail

No Other Match Funding Sources Found

Other Funding Sources

No Other Funding Sources Found Total Other Funding Sources



65PCPL1024 - Comp Resil - SWLED SWLED - Comp Resil - 65PCPL1024

Activitiy Category:	Activity Status:
Planning	Under Way
Project Number:	Project Title:
3088	Pilot Comprehensive Resiliency Program
Projected Start Date:	Projected End Date:
06/01/2010	05/01/2016
Benefit Type: Area Benefit (Census)	Completed Activity Actual End Date:
National Objective:	Responsible Organization:
N/A	Southwest Louisiana Economic Development Alliance

Overall	Oct 1 thru Dec 31, 2015	To Date
Total Projected Budget from All Sources	N/A	\$378,193.10
Total Budget	(\$1,806.90)	\$378,193.10
Total Obligated	(\$1,806.90)	\$378,193.10
Total Funds Drawdown	\$0.00	\$378,193.10
Program Funds Drawdown	\$0.00	\$378,193.10
Program Income Drawdown	\$0.00	\$0.00
Program Income Received	\$0.00	\$0.00
Total Funds Expended	\$0.00	\$378,193.10
Southwest Louisiana Economic Development Alliance	\$0.00	\$378,193.10
Match Contributed	\$0.00	\$0.00

Activity Description:

A comprehensive housing study and strategic plan for the five parishes of Allen, Beauregard, Calcasieu, Cameron, and Jefferson Davis

Location Description:

Allen, Beauregard, Calcasieu, Cameron, and Jefferson Davis Parishes

Activity Progress Narrative:

Activity in the QPR as a result of obligation/deobligation of funds. No expenditures in the quarter.

	This Report Period	Cumulative Actual Total / Expected
	Total	Total
Activity funds eligible for DREF	3	378193/37819



	Beneficiaries	Beneficiaries - Area Benefit Census Method		
	Low	Mod	Total	Low/Mod
# of Persons	67395	45694	273023	41.42
LMI%:				41.42

Activity Locations

No Activity Locations found.

Other Funding Sources Budgeted - Detail

No Other Match Funding Sources Found

Other Funding Sources No Other Funding Sources Found Total Other Funding Sources Amount

Project # / Title: 3092 / Economic Development and Growth Infrastructure

Grantee Activity Number:	10BEDI2901 - SOWELA - PD
Activity Title:	SOWELA - PD - 10BEDI2901

Activitiy Category:	Activity Status:
Rehabilitation/reconstruction of public facilities	Under Way
Project Number:	Project Title:
3092	Economic Development and Growth Infrastructure
Projected Start Date:	Projected End Date:
07/01/2011	07/30/2017
Benefit Type: Area Benefit (Census)	Completed Activity Actual End Date:
National Objective:	Responsible Organization:
Urgent Need	Pan American Engineers Inc

Overall

Total Projected Budget from All Sources

Oct 1 thru Dec 31, 2015 N/A **To Date** \$1,057,169.75



Total Budget	\$0.00	\$1,057,169.75
Total Obligated	\$0.00	\$1,057,169.75
Total Funds Drawdown	\$14,927.50	\$941,614.75
Program Funds Drawdown	\$14,927.50	\$941,614.75
Program Income Drawdown	\$0.00	\$0.00
Program Income Received	\$0.00	\$0.00
Total Funds Expended	\$14,927.50	\$941,614.75
Louisiana Solutions, LLC	\$0.00	\$772,319.75
Pan American Engineers Inc	\$14,927.50	\$169,295.00
Match Contributed	\$0.00	\$0.00

Activity Description:

This activity is for project delivery to Louisiana Solutions for the SOWELA project funded under 29DRLG2901 and 29WDRG2901.

Location Description:

Calcasieu Parish, LA

Activity Progress Narrative:

Professional Services rendered for grant management services related to the SOWELA ED Growth project.

Accomplishments Performance Measures

	This Report Period	Cumulative Actual Total / Expected
	Total	Total
# of Public Facilities	0	0/0
	This Report Period	Cumulative Actual Total / Expected
	Total	Total
# of Housing Units	0	0/0
# of Multifamily Units	0	0/0
# of Singlefamily Units	0	0/0

Beneficiaries Performance Measures

	Beneficiaries	Beneficiaries - Area Benefit Census Method		
	Low	Mod	Total	Low/Mod
# of Persons	44528	29366	179026	41.28
LMI%:				41.28

Activity Locations

No Activity Locations found.



Other Funding Sources Budgeted - Detail

No Other Match Funding Sources Found

Other Funding Sources

No Other Funding Sources Found Total Other Funding Sources



Grantee Activity Number: Activity Title:

10BEDI7301 - Chennault Chennault Airport (BEDI)

Activitiy Category: Rehabilitation/reconstruction of public facilities Project Number: 3092 Projected Start Date: 01/01/2012

Benefit Type: Area Benefit (Census)

National Objective: Urgent Need

Activity Status: Under Way Project Title: Economic Development and Growth Infrastructure Projected End Date: 06/30/2016 Completed Activity Actual End Date:

Responsible Organization: Chennault International Airport Authority

Overall	Oct 1 thru Dec 31, 2015	To Date
Total Projected Budget from All Sources	N/A	\$14,223,266.25
Total Budget	\$4,126.00	\$14,223,266.25
Total Obligated	\$4,126.00	\$14,223,266.25
Total Funds Drawdown	\$3,406.00	\$14,146,723.21
Program Funds Drawdown	\$3,406.00	\$14,146,723.21
Program Income Drawdown	\$0.00	\$0.00
Program Income Received	\$0.00	\$0.00
Total Funds Expended	\$3,406.00	\$14,146,723.21
Chennault International Airport Authority	\$3,406.00	\$14,029,884.21
Louisiana Solutions, LLC	\$0.00	\$116,839.00
Office of Community Development (OCD), Disaster	\$0.00	\$0.00
Match Contributed	\$0.00	\$0.00

Activity Description:

Rennovation of Hangar 3 at Chennault International Airport

Location Description:

Chennault International Airport

Activity Progress Narrative:

Professional Services rendered for grant management services related to the Chennault ED Growth project.

Accomplishments Performance Measures

	This Report Period	Cumulative Actual Total / Expected
	Total	Total
# of Public Facilities	0	0/1



	Beneficiaries - Area Benefit Cen			isus Method	
	Low	Mod	Total	Low/Mod	
# of Persons	11775	9383	55195	38.33	
LMI%:				38.33	

Activity Locations

No Activity Locations found.

Other Funding Sources Budgeted - Detail

No Other Match Funding Sources Found

Other Funding Sources

No Other Funding Sources Found Total Other Funding Sources



17BEDI7201 - Mathernes Market Mathernes Market - 17BEDI7201

Activitiy Category:	Activity Status:
Econ. development or recovery activity that creates/retains	Under Way
Project Number:	Project Title:
3092	Economic Development and Growth Infrastructure
Projected Start Date:	Projected End Date:
07/09/2014	05/10/2028
Benefit Type: Area Benefit (Census)	Completed Activity Actual End Date:
National Objective:	Responsible Organization:
Low/Mod	Mathernes Market, LLC

Overall	Oct 1 thru Dec 31, 2015	To Date
Total Projected Budget from All Sources	N/A	\$750,000.00
Total Budget	\$0.00	\$750,000.00
Total Obligated	\$0.00	\$750,000.00
Total Funds Drawdown	\$0.00	\$750,000.00
Program Funds Drawdown	\$0.00	\$750,000.00
Program Income Drawdown	\$0.00	\$0.00
Program Income Received	\$0.00	\$0.00
Total Funds Expended	\$0.00	\$750,000.00
Mathernes Market, LLC	\$0.00	\$750,000.00
Match Contributed	\$0.00	\$0.00

Activity Description:

Equipment Purchase and Installation for a new Matherne's Market to be located at 440 Third Street, Baton Rouge, Louisiana 70802.

Location Description:

East Baton Rouge Parish

Activity Progress Narrative:

In QPR to report Performance Measures only. No expenditures this quarter.

Accomplishments Performance Measures

No Accomplishments Performance Measures



	This R	eport Period		Cumulative A	ctual Total / Ex	cpected		
	Low	Mod	Total	Low	Mod	1	otal Lo	w/Mod%
# of Permanent Jobs Created	0	4	4	0/0	16/11	1	6/20	55.00
			Bene	ficiaries - Area	Benefit Censu	is Method	I	
				Low	Mod	Total	Low/Mod	
# of Persons				0	0	1661	0.00	
LMI%:							67.55	

Activity Locations

No Activity Locations found.

Other Funding Sources Budgeted - Detail

No Other Match Funding Sources Found

Other Funding Sources

No Other Funding Sources Found Total Other Funding Sources



17BEDI9201 - LSU Computer Science LSU Computer Science - 17BEDI9201

Activitiy Category:	Activity Status:
Public services	Under Way
Project Number:	Project Title:
3092	Economic Development and Growth Infrastructure
Projected Start Date:	Projected End Date:
01/01/2015	12/31/2016
Benefit Type: Direct Benefit (Persons)	Completed Activity Actual End Date:
National Objective:	Responsible Organization:
Low/Mod	Louisiana State University

Overall	Oct 1 thru Dec 31, 2015	To Date
Total Projected Budget from All Sources	N/A	\$2,593,106.65
Total Budget	\$0.00	\$2,593,106.65
Total Obligated	\$0.00	\$2,593,106.65
Total Funds Drawdown	\$0.00	\$0.00
Program Funds Drawdown	\$0.00	\$0.00
Program Income Drawdown	\$0.00	\$0.00
Program Income Received	\$0.00	\$0.00
Total Funds Expended	\$0.00	\$0.00
Louisiana State University	\$0.00	\$0.00
Match Contributed	\$0.00	\$0.00

Activity Description:

To meet the projected enrollment increases in Computer Science, over the course of this project, LSU will hire four new faculty, four teaching assistants and three staff members to maintain and enhance the quality standards of the Computer Science program.

Location Description:

Louisiana State University, College of Engineering, Baton Rouge, LA, East Baton Rouge Parish

Activity Progress Narrative:

In QPR to report Performance Measures only. No expenditures this quarter.

Accomplishments Performance Measures

No Accomplishments Performance Measures



	This	This Report Period		Cumulative Actual Total / Expected			
	Low	Mod	Total	Low	Mod	Total	Low/Mod
# of Persons	0	4	15	0/0	42/107	190/107	22.11

Activity Locations

No Activity Locations found.

Other Funding Sources Budgeted - Detail

No Other Match Funding Sources Found

Other Funding Sources

No Other Funding Sources Found Total Other Funding Sources





58BEDI7201 - Fort Polk - Vernon Vernon - Fort Polk - 58BEDI7201

Activitiy Category:
Econ. development or recovery activity that creates/retains
Project Number:
3092
Projected Start Date:
10/01/2012
Benefit Type: Area Benefit (Census)
National Objective:

Urgent Need

Activity Status:

Under Way **Project Title:** Economic Development and Growth Infrastructure **Projected End Date:** 06/30/2016 **Completed Activity Actual End Date:**

Responsible Organization: Vernon Parish Police Jury

Overall	Oct 1 thru Dec 31, 2015	To Date
Total Projected Budget from All Sources	N/A	\$13,689,892.20
Total Budget	(\$4,126.00)	\$13,689,892.20
Total Obligated	(\$4,126.00)	\$13,689,892.20
Total Funds Drawdown	\$246,054.11	\$1,547,738.52
Program Funds Drawdown	\$246,054.11	\$1,547,738.52
Program Income Drawdown	\$0.00	\$0.00
Program Income Received	\$0.00	\$0.00
Total Funds Expended	\$246,054.11	\$1,547,738.52
Vernon Parish Police Jury	\$246,054.11	\$1,173,053.32
Match Contributed	\$0.00	\$0.00

Activity Description:

This CDBG project is to provide infrastructure in Vernon Parish to incentivize and stimulate private development of housing and commercial activity between the City ofLeesvilleandFortPolk. It is CDBG-eligible as a public facilities project according to §24 CFR 570.201(c) and is classified as HUD Matrix Codes 03J, Water/Sewer Improvements and 03K, Street Improvements.

Location Description:

Fort Polk, near Leesville, LA in Vernon Parish

Activity Progress Narrative:

Phase 1a - Construction Complete, Phase 1b.1 - Construction Ongoing, Phase 1b.2 - Project Awarded, Phase 2a - Under Design

Accomplishments Performance Measures

	This Report Period	Cumulative Actual Total / Expected
	Total	Total
# of buildings (non-residential)	0	0/1



	Thi	This Report Period		Cumulative Actual Total / Expected			
	Low	Mod	Total	Low	Mod	Total	Low/Mod%
# of Permanent Jobs Created	0	0	0	0/0	0/0	0/0	0
# of Permanent Jobs Retained	0	0	0	0/0	0/0	0/0	0

	Beneficiaries - Area Benefit Census Method						
	Low	Mod	Total	Low/Mod			
# of Persons	1912	1026	6282	46.77			
LMI%:				46.77			

Activity Locations

No Activity Locations found.

Other Funding Sources Budgeted - Detail

No Other Match Funding Sources Found

Other Funding Sources

No Other Funding Sources Found Total Other Funding Sources





65BEDI9102-Louisiana Job Connection-LED LED-Louisiana Job Connection-65BEDI9102

Activitiy Category:	Activity Status:
Public services	Under Way
Project Number:	Project Title:
3092	Economic Development and Growth Infrastructure
Projected Start Date:	Projected End Date:
03/31/2015	12/31/2016
Benefit Type: N/A	Completed Activity Actual End Date:
National Objective:	Responsible Organization:
Urgent Need	Louisiana Department of Economic Development

Overall	Oct 1 thru Dec 31, 2015	To Date
Total Projected Budget from All Sources	N/A	\$5,200,000.00
Total Budget	\$2,300,000.00	\$5,200,000.00
Total Obligated	\$2,300,000.00	\$5,200,000.00
Total Funds Drawdown	\$386,570.38	\$2,730,410.55
Program Funds Drawdown	\$386,570.38	\$2,730,410.55
Program Income Drawdown	\$0.00	\$0.00
Program Income Received	\$0.00	\$0.00
Total Funds Expended	\$386,570.38	\$2,730,410.55
Louisiana Department of Economic Development	\$386,570.38	\$2,730,410.55
Match Contributed	\$0.00	\$0.00

Activity Description:

Louisiana Economic Development (LED), in partnership with the Louisiana Workforce Commission (LWC), is developing a website designed to meet the talent recruitment needs of Louisiana employers. Louisiana Job Connection has been created to match companies with qualified job seekers using a unique matching algorithm. The site is also intended to create a favorable image of the state as a place to live and work amongst prospective job seekers. Louisiana Job Connection will help match the needs of large industrial projects with skilled workers, creating more high-paying job opportunities for employees while also accelerating economic recovery of those parishes impacted by the hurricanes.

Location Description:

Statewide

Activity Progress Narrative:

This is for Technical development of the LJC/CHL sites, server upkeep (hard costs), Website support (agency account services and help desk monitoring), and the development of marketing and outreach materials related to LJC/CHL. It also includes invoices covering work done for social media management and public relations, including social post creative development, PR message development, pitching and reporting.





Accomplishments Performance Measures

No Accomplishments Performance Measures

Beneficiaries Performance Measures

No Beneficiaries Performance Measures found.

Activity Locations

No Activity Locations found.

Other Funding Sources Budgeted - Detail

No Other Match Funding Sources Found

Other Funding Sources No Other Funding Sources Found Total Other Funding Sources Amount

Project # / Title: S383-Ag / Program Income-Agriculture

Grantee Activity Number:	17WEDU7001 - LSU AgCenter
Activity Title:	LSU AgCenter - 17WEDU7001

Activitiy Category:	Activity Status:
Public services	Under Way
Project Number:	Project Title:
S383-Ag	Program Income-Agriculture
Projected Start Date:	Projected End Date:
01/01/2015	12/31/2017
Benefit Type: Direct Benefit (Persons)	Completed Activity Actual End Date:
National Objective:	Responsible Organization:
Low/Mod	Louisiana Department of Agriculture and Forestry

Overall	Oct 1 thru Dec 31, 2015	To Date
Total Projected Budget from All Sources	N/A	\$2,500,000.00
Total Budget	\$0.00	\$2,500,000.00
Total Obligated	\$0.00	\$0.00
Total Funds Drawdown	\$0.00	\$0.00
Program Funds Drawdown	\$0.00	\$0.00



Program Income Drawdown	\$0.00	\$0.00
Program Income Received	\$0.00	\$0.00
Total Funds Expended	\$0.00	\$0.00
Louisiana Department of Agriculture and Forestry	\$0.00	\$0.00
Match Contributed	\$0.00	\$0.00

Activity Description:

Provide technical training, services, jobs training and resourses in a turn-key food incubator that can educate new food entrepreneurs, emerging food companies and students in Louisiana. Such effort will improve economic risiliency in disasterimpacted areas by creating business opportunities and providing strategic training and networking opportunities that are accessible to citizens of all incomes in Louisiana.

Location Description:

LSU Agricultural Center, Louisiana State University, Baton Rouge, LA, East Baton Rouge Parish

Activity Progress Narrative:

In QPR to report Performance Measures only. No expenditures this quarter.

Accomplishments Performance Measures

No Accomplishments Performance Measures

Beneficiaries Performance Measures

	This Report Period		Cumulative Actual Total / Expected				
	Low	Mod	Total	Low	Mod	Total	Low/Mod
# of Persons	0	0	2	0/0	4/145	12/145	33.33

Activity Locations

No Activity Locations found.

Other Funding Sources Budgeted - Detail

No Other Match Funding Sources Found

Other Funding Sources

No Other Funding Sources Found Total Other Funding Sources



Grantee Activity Number: Activity Title:

Agriculture PI Agriculture PI

Activitiy Category:

Econ. development or recovery activity that creates/retains

Project Number:

S383-Ag

Projected Start Date:

01/01/2011

Benefit Type: N/A

National Objective: Urgent Need

Program Income Account: La G/I Agriculture Program Income Account

Activity Status: Under Way Project Title: Program Income-Agriculture Projected End Date: 12/31/2016

Completed Activity Actual End Date:

Responsible Organization: Louisiana Department of Agriculture and Forestry

Overall	Oct 1 thru Dec 31, 2015	To Date
Total Projected Budget from All Sources	N/A	\$7,615,125.00
Total Budget	\$0.00	\$7,615,125.00
Total Obligated	\$0.00	\$0.00
Total Funds Drawdown	\$0.00	\$0.00
Program Funds Drawdown	\$0.00	\$0.00
Program Income Drawdown	\$0.00	\$0.00
Program Income Received	\$3,787.50	\$27,796,872.64
Total Funds Expended	\$0.00	\$0.00
Louisiana Department of Agriculture and Forestry	\$0.00	\$0.00
Match Contributed	\$0.00	\$0.00

Activity Description:

Program income received for Agriculture loan and grant program.

Location Description:

Across Louisiana

Activity Progress Narrative:

In QPR due to receipt of program income. No expenditures this quarter.

Accomplishments Performance Measures

	This Report Period	Cumulative Actual Total / Expected
	Total	Total
# of buildings (non-residential)	0	0/0



	This Report Period			Cumulative Actual Total / Expected			
	Low	Mod	Total	Low	Mod	Total	Low/Mod%
# of Permanent Jobs Created	0	0	0	0/0	0/0	0/0	0
# of Permanent Jobs Retained	0	0	0	0/0	0/0	0/0	0

Activity Locations

No Activity Locations found.

Other Funding Sources Budgeted - Detail

No Other Match Funding Sources Found

Other Funding Sources No Other Funding Sources Found Total Other Funding Sources Amount

Project # / Title: S383-Piggyback / Program Income-Piggyback

Grantee Activity Number:	GI Piggyback PIA (GIPB)			
Activity Title:	GI Piggyback PIA (GIPB)			
Activitiy Category:	Activity Status:			
Affordable Rental Housing	Planned			
Project Number:	Project Title:			
S383-Piggyback	Program Income-Piggyback			
Projected Start Date:	Projected End Date:			
01/01/2013	12/31/2040			
Benefit Type: Direct Benefit (Households)	Completed Activity Actual End Date:			
National Objective:	Responsible Organization:			
Low/Mod	Office of Community Development (OCD), Disaster			
Program Income Account: Piggyback PIA (GIPB)				

Overall

Oct 1 thru Dec 31, 2015 To Date



Total Projected Budget from All Sources	N/A	\$88,506.85
Total Budget	\$0.00	\$88,506.85
Total Obligated	\$0.00	\$0.00
Total Funds Drawdown	\$0.00	\$0.00
Program Funds Drawdown	\$0.00	\$0.00
Program Income Drawdown	\$0.00	\$0.00
Program Income Received	\$189,607.65	\$278,114.50
Total Funds Expended	\$0.00	\$0.00
Gold Seal Lofts, LLC	\$0.00	\$0.00
Gulf Coast Housing Partnership Inc.	\$0.00	\$0.00
Historic Restoration Inc., Properties	\$0.00	\$0.00
Office of Community Development (OCD), Disaster	\$0.00	\$0.00
Match Contributed	\$0.00	\$0.00

Activity Description:

Program Income received from G/I Piggyback projects

Location Description:

Throughout Louisiana

Activity Progress Narrative:

In QPR due to receipt of program income. No expenditures this quarter.

Accomplishments Performance Measures

# of Properties	This Report Period Total 0	Cumulative Actual Total / Expected Total 0/0			
	This Report Period	Cumulative Actual Total / Expected			
	Total	Total			
# of Housing Units	0	0/0			
# of Multifamily Units	0	0/0			
# of Singlefamily Units	0	0/0			

Beneficiaries Performance Measures

	This Report Period		Cumula	Cumulative Actual Total / Expected			
	Low	Mod	Total	Low	Mod	Total	Low/Mod
# of Households	0	0	0	0/0	0/0	0/0	0
# Renter Households	0	0	0	0/0	0/0	0/0	0

Activity Locations

No Activity Locations found.



Other Funding Sources Budgeted - Detail

No Other Match Funding Sources Found

Other Funding Sources

No Other Funding Sources Found Total Other Funding Sources

Amount

Monitoring, Audit, and Technical Assistance

Event Type	This Report Period	To Date
Monitoring, Audits, and Technical Assistance	0	2531
Monitoring Visits	0	23
Audit Visits	0	5
Technical Assistance Visits	0	3843
Monitoring/Technical Assistance Visits	0	0
Report/Letter Issued	0	4

