Grantee: Louisiana

Grant: B-06-DG-22-0001

April 1, 2019 thru June 30, 2019 Performance Report



Grant Number: B-06-DG-22-0001

Grantee Name: Louisiana

Grant Award Amount: \$6,210,000,000.00

LOCCS Authorized Amount: \$6,210,000,000.00

Total Budget: \$6,224,146,784.61

Disasters:

Declaration Number FEMA-1607-LA

FEMA-1607-LA

Narratives

Disaster Damage:

Recovery Needs:

Public Comment:

Overall	This Report Period	To Date
Total Projected Budget from All Sources	N/A	\$8,162,823,886.10
Total Budget	(\$210,864.63)	\$6,209,641,535.34
Total Obligated	(\$212,166.79)	\$6,201,796,297.54
Total Funds Drawdown	\$2,116,943.46	\$6,156,829,523.95
Program Funds Drawdown	\$2,088,662.23	\$6,145,887,792.94
Program Income Drawdown	\$28,281.23	\$10,941,731.01
Program Income Received	\$0.00	\$14,013,692.25
Total Funds Expended	\$2,088,662.23	\$6,159,204,706.10
Most Impacted and Distressed Expended	\$0.00	\$0.00
Match Contributed	\$0.00	(\$1,425,000,000.00)

Contract End Date:

Grant Status: Active

Estimated PI/RL Funds: \$14,146,784.61 Award Date: 05/09/2006

Review by HUD: Original - In Progress

QPR Contact: No QPR Contact Found



Progress Toward Required Numeric Targets

Requirement	Target	Actual
Overall Benefit Percentage (Projected)		56.14%
Overall Benefit Percentage (Actual)		56.28%
Minimum Non-Federal Match	\$0.00	(\$1,425,000,000.00)
Limit on Public Services	\$933,622,017.69	\$0.00
Limit on Admin/Planning	\$1,244,829,356.92	\$204,435,192.87
Limit on Admin	\$311,207,339.23	\$156,535,140.16
Most Impacted and Distressed Threshold (Projected)	\$0.00	\$0.00

Overall Progress Narrative:

During the 2019 Q2, a total of \$6.6M in disaster recovery CDBG grant funds were expended on the Housing, Infrastructure, Economic Development, Planning and Technical Assistance Programs designed to assist Louisianans in the recovery from Hurricanes Katrina and Rita. Approximately 18.5% of the total went to state administrative costs for 2019 Q2. However, overall administration costs remain at 1.07% since the program began. The current state administrative cost is higher than in previous years due to the increase in monitoring and compliance activities, as well as project closeout costs as these activities wind down. Details on project costs, beneficiary data, and performance measures can be found within this document.

Project Summary

Project #, Project Title	This Report Period	To Date	
	Program Funds Drawdown	Project Funds Budgeted	Program Funds Drawdown
0002, Housing for Renters - Multi-family	\$0.00	\$22,881,755.90	\$10,773,493.34
0003, Housing for Renters - Single Family	(\$2,733.33)	\$238,297,931.64	\$235,829,077.39
0004, First Time Homebuyer	\$0.00	\$36,730,289.67	\$36,670,908.40
0005, Soft Seconds	\$104,999.00	\$70,904,606.65	\$69,713,979.24
0006, Non-Profit Rebuilding	\$0.00	\$12,174,441.92	\$10,734,587.76
0007, Restoration HomelessSupport	\$0.00	\$26,510,329.49	\$25,937,704.39
0008, Homeowner Rehabilitation	(\$12,259.00)	\$3,376,123.00	\$3,363,864.00
0009, Other Housing Activities	\$0.00	\$25,840,635.70	\$25,840,635.70
0010, Environmental Clearance	\$0.00	\$5,283,475.00	\$5,244,266.81
0012P, Cameron Parish Revitalization-Parish	\$0.00	\$563,231.00	\$0.00
0021, Infrastructure - Long Term Community Recovery	\$618,644.87	\$621,393,334.00	\$601,582,783.96
0022, Infrastructure - Local Government	\$389,664.97	\$139,358,671.15	\$139,355,197.17
0023, Privately Owned Utilities	\$0.00	\$200,000,000.00	\$200,000,000.00
0024, Infrastructure - Primary and Secondary Education	\$331,220.72	\$243,704,978.80	\$228,743,336.68
0025, Infrastructure - Fisheries Assistance	\$656,016.68	\$25,488,465.59	\$23,627,992.50
0026, Recovery Workforce Training Program	\$0.00	\$2,525,554.90	\$2,525,554.90





0030, Economic Development	\$0.00	\$324,031,987.60	\$312,437,199.48
0031, Economic Development Revolving Loan Fund (RLF)	\$0.00	\$3,441,052.20	\$0.00
0040, Public Services	\$0.00	\$46,750,000.00	\$46,750,000.00
0065, Homeowner Programs	\$0.00	\$4,020,702,394.84	\$4,020,577,179.00
0066, Piggyback PIA	\$0.00	\$0.00	\$0.00
0091, Planning	\$0.00	\$15,500,000.00	\$15,268,473.58
0092, Technical Assistance	\$0.00	\$1,420,000.00	\$1,118,251.89
0099, Administrative Costs	\$3,108.32	\$133,439,086.78	\$129,793,306.75
3053, LA SAFE	\$0.00	\$3,025,561.85	\$0.00
3060-R14, State Admin and Planning-R14	\$0.00	\$5,275.70	\$0.00
3063-R07, State Programs-R07	\$0.00	\$22,062.50	\$0.00
9999, Restricted Balance	\$0.00	\$0.00	\$0.00
BCKT, Bucket Project	\$0.00	\$0.00	\$0.00
S383-Affordable Rental, Program Income-Affordable Rental	\$0.00	\$0.00	\$0.00



Activities

Project # / Title: 0002 / Housing for Renters - Multi-family

Grantee Activity Number: HTXC-65 - Piggyback - Iberville On-Site Phase VII

Activity Title:

Piggyback - Iberville On-Site Phase VII (HTXC-65)

Affordable Rental Housing **Project Number:**

0002

Projected Start Date: 11/29/2017

Benefit Type: Direct Benefit (Households)

National Objective: Low/Mod Activity Status: Under Way Project Title: Housing for Renters - Multi-family Projected End Date: 12/31/2020 Completed Activity Actual End Date:

Responsible Organization:

On Iberville Phase VII, LLC

Overall	Apr 1 thru Jun 30, 2019	To Date
Total Projected Budget from All Sources	N/A	\$1,965,175.19
Total Budget	\$0.00	\$1,965,175.19
Total Obligated	\$0.00	\$1,965,175.19
Total Funds Drawdown	\$0.00	\$1,965,175.19
Program Funds Drawdown	\$0.00	\$1,965,175.19
Program Income Drawdown	\$0.00	\$0.00
Program Income Received	\$0.00	\$0.00
Total Funds Expended	\$0.00	\$1,965,175.19
On Iberville Phase VII, LLC	\$0.00	\$1,965,175.19
Most Impacted and Distressed Expended	\$0.00	\$0.00
Match Contributed	\$0.00	\$0.00

Activity Description:

As co-recipients of a HUD Choice Neighborhoods Initiative (CNI) grant, the City of New Orleans and the Housing Authority of New Orleans have engaged On Iberville Phase VII, LLC to develop a fifty-six (56) unit multi-family rental development to create CNI Replacement Units within the Iberville/Tremé CNI neighborhood boundaries. The project will include historic rehabilitation as well as new construction rental housing units. The overall project will be a mixed-income with approximately 10% of its units available to market rate tenants. Project Based Rental Assistance will be provided by the Housing Authority of New Orleans.

Location Description:

1511 Conti, New Orleans, LA



Activity Progress Narrative:

No expenditures this quarter; all funds have been expended.

Accomplishments Performance Measures

	This Report Period	Cumulative Actual Total / Expected
	Total	Total
# of Properties	0	0/1

	This Report Period	Cumulative Actual Total / Expected
	Total	Total
# of Housing Units	0	0/56
# of Multifamily Units	0	0/56
# of Singlefamily Units	0	0/0

Beneficiaries Performance Measures

	1	This Report Period		Cumula	Cumulative Actual Total / Expected		
	Low	Mod	Total	Low	Mod	Total	Low/Mod
# of Households	0	0	0	0/56	0/0	0/56	0
# Renter Households	0	0	0	0/56	0/0	0/56	0

Activity Locations

No Activity Locations found.

Other Funding Sources Budgeted - Detail

No Other Match Funding Sources Found

Other Funding Sources

No Other Funding Sources Found Total Other Funding Sources Amount

Project # / Title: 0003 / Housing for Renters - Single Family

Grantee Activity Number:	HSRP - Small Rental	
Activity Title:	Small Rental (HSRP)	
Activitiy Category:	Activity Status:	
Affordable Rental Housing	Under Way	
Project Number:	Project Title:	

0003 **Projected Start Date:** 05/30/2006

Housing for Renters - Single Family **Projected End Date:** 09/30/2019



Benefit Type: Direct Benefit (Households)

National Objective:

Low/Mod

Completed Activity Actual End Date:

Responsible Organization:

ICF International Emergency Management, LLC

Over		Apr 1 thru Jun 30, 2019	To Date
	Projected Budget from All Sources	N/A	\$233,407,652.21
	Budget	\$0.00	\$233,407,652.21
	Obligated Funds Drawdown	\$0.00 (\$2,733.33)	\$233,407,652.21 \$230,938,797.96
	ogram Funds Drawdown	(\$2,733.33)	\$230,938,797.96
	ogram Income Drawdown	\$0.00	\$0.00
Prog	ram Income Received	\$0.00	\$0.00
Total	Funds Expended	(\$2,733.33)	\$230,868,946.43
	ACS State and Local Solutions	\$0.00	\$21,891,011.61
	AT&T Computer Sciences Corporation	\$0.00	\$4.81
	AT&T Global Network Services LLC AT&T Corp.	\$0.00	\$404.62
	AT&T Mobility II LLC DBA AT&T Mobility	\$0.00	\$22,292.73
	Atlassian Pty Ltd.	\$0.00	\$3,456.00
	Atmosphere Movers Inc.	\$0.00	\$28,433.60
	Bayou Title Inc.	\$0.00	\$66,676,892.43
	Beau Box Property Management LLC	\$0.00	\$1,490.00
	Blue Streak Technologies LLC	\$0.00	\$9,600.00
	CGI Technologies and Solutions	\$0.00	\$5,006,360.44
	Dell Marketing LP State & Local Governments	\$0.00	\$77,470.51
	Embarcadero Technologies	\$0.00	\$2,373.48
	Environ International Corp.	\$0.00	\$0.00
	Federal Express Corp.	\$0.00	\$867.85
	FGS Building Venture LLC	\$0.00	\$209,689.54
	First American Title Insurance Company of Louisiana	\$0.00	\$90,958,589.13
	Gannett River States Pub. Corp. DBA The Times, DBA	\$0.00	\$0.00
	Global Data Systems Inc.	\$0.00	\$49,229.31
	Housing & Development Services, Inc.	\$0.00	\$1,177,637.58
	ICF International Emergency Management, LLC	(\$2,733.33)	\$43,676,138.71
	InCircuit Development Corp.	\$0.00	\$750.00
	JAT Bureau of Protective Services & Management Inc.	\$0.00	\$9,699.33
	Metastorm Inc.	\$0.00	\$17,717.70
	Office Furniture World Inc.	\$0.00	\$6,770.00
	Office of Community Development (OCD), Disaster	\$0.00	\$129,150.61
	Office of Computing Services	\$0.00	\$2,033.76





	Office Telecommunications Mgmt	\$0.00	\$14,332.39
	Proofpoint Inc.	\$0.00	\$13,876.80
	Reed Elsevier Inc. DBA Lexis-Nexis	\$0.00	\$888.07
	River Parish Security	\$0.00	\$77.00
	Secure Data Solutions Inc.	\$0.00	\$2,781.28
	Shaw Environmental, Inc.	\$0.00	\$88,102.32
	SHI International Inc.	\$0.00	\$149,725.90
	Shred It Dallas-New Orleans	\$0.00	\$2,227.66
	Solarwinds Inc. Solarwinds Worldwide LLC	\$0.00	\$1,379.70
	Specialty Sales & Service Inc. DBA Absolute Document	\$0.00	\$833.60
	Venyu Solutions Inc.	\$0.00	\$580,620.98
	Voyager Fleet Systems Inc.	\$0.00	\$903.57
	Worley Catastrophe Response	\$0.00	\$31,113.00
	Xerox Corp.	\$0.00	\$17,576.41
	Zoho Corp.	\$0.00	\$6,444.00
Most	Impacted and Distressed Expended	\$0.00	\$0.00
Matc	h Contributed	\$0.00	\$0.00

Activity Description:

Before the disaster, a large portion of very low income working families resided in single-family homes, "doubles" and small, multi-family buildings that were owned and operated by small-scale landlords. Many of these properties were underinsured or uninsured, and no longer available for occupancy. The state proposes to provide up to \$869,000,000 in financial assistance to small rental property owners so that they effectively might return an estimated 18,000 affordable and ready-to-be-occupied units to the rental housing market.

A portion of the funds (\$40 million) is set aside as a pilot program to assist in the creation of homeownership opportunities for renters and will be administered by the Louisiana Housing Finance Agency. The primary purposes of this incentive program is to enable small-scale rental properties to return to the market while limiting the amount of debt (and therefore debt service) required for the properties, so that the owners will be able to charge affordable rents. The program will, on a competitive basis, offer incentives in the form of forgivable loans to qualified owners who agree to offer apartments to be occupied by lower income households at affordable rents. Subsidies will be provided on a sliding scale, and the minimum subsidy will be provided for units made available at affordable market rents to households with incomes at or below 80% of median. The maximum amount of subsidy will go to units affordable to families with incomes at or below 50% of AMI. In addition to funding incentives for providing affordable units in small rental properties, the program will, where practical, make funds available to improve building design and make properties less susceptible to damage from natural events. In general, higher per unit amounts will be available to property owners who agree to offer lower rents to reflect the lower amount of rental income the properties will receive. The assistance will be offered as deferred payment loans at zero percent interest, due only upon resale of the property or failure to comply with the agreed-upon restrictions on rents and household incomes. The program will, on a competitive basis, provide zero interest gap financing to restore units that are rented at affordable rates.

Higher funding amounts, up to \$100,000 per unit are available to qualified landlords who agree to offer lower rents, with the maximum amount of subsidy going for larger rental units where rents are for families with incomes at or below 50% area median income. This program is planned to create 18,000 units - 8,100 Low and 5,400 Moderate income; 13,500 affordable units - 8,100 Low and 5,400 Moderate income; 1,500 assisted units occupied by the low income elderly; 600 units subsidized with project based rental assistance; 4,500 lead safe units; and 1,500 units which meet Sec. 504 accessibility standards.

Location Description:

Disaster affected parishes.

Activity Progress Narrative:





Return of funds.

Accomplishments Performance Measures

	This Report Period	Cumulative Actual Total / Expected
	Total	Total
# of Properties	0	0/0
	This Report Period	Cumulative Actual Total / Expected
	Total	Total
# of Housing Units	0	3382/3387
# of Singlefamily Units	0	3382/3387

Beneficiaries Performance Measures

		This Report Period			Cumulative Actual Total / Expected		
	Low	Mod	Total	Low	Mod	Total	Low/Mod
# of Households	0	0	0	0/0	2894/2897	3384/3387	85.52
# Renter Households	0	0	0	0/0	2894/2897	3384/3387	85.52

Activity Locations

No Activity Locations found.

Other Funding Sources Budgeted - Detail

No Other Match Funding Sources Found

Other Funding Sources No Other Funding Sources Found Total Other Funding Sources Amount

Project # / Title: 0004 / First Time Homebuyer

Grantee Activity Number:	HFHP - FANO - PD
Activity Title:	HFHP - FANO - PD

Activitiy Category:	Activity Status:
Homeownership Assistance (with waiver only)	Completed
Project Number:	Project Title:
0004	First Time Homebuyer
Projected Start Date:	Projected End Date:
12/01/2008	10/12/2012
Benefit Type: Direct Benefit (Households)	Completed Activity Actual End Date:
National Objective:	Responsible Organization:



Overall	Apr 1 thru Jun 30, 2019	To Date
Total Projected Budget from All Sources	N/A	\$1,019,508.85
Total Budget	\$0.00	\$1,019,508.85
Total Obligated	\$0.00	\$1,019,508.85
Total Funds Drawdown	\$0.00	\$1,019,508.85
Program Funds Drawdown	\$0.00	\$1,019,508.85
Program Income Drawdown	\$0.00	\$0.00
Program Income Received	\$0.00	\$0.00
Total Funds Expended	\$0.00	\$1,019,508.85
Finance Authority of New Orleans	\$0.00	\$1,019,508.85
Most Impacted and Distressed Expended	\$0.00	\$0.00
Match Contributed	\$0.00	\$0.00

Activity Description:

HUD approved the release of funds for the First Time Homebuyer Pilot Program; outlined in Action Plan One, Amendment 4; on December 12, 2006 to assist low to middle income borrowers in the acquisition of single family, owner occupied property in the 13 Katrina and Rita affected parishes. The FANO (Finance Authority of New Orleans) has been contracted to administer the funds for Orleans Parish. Their program offers up to \$65,000,000 on a soft second mortgage to a low to middle income borrower for the acquisition of a single family, owner occupied property in one of the City's designated disaster zones. The LHFA (Louisiana Housing Finance Agency) is contracted to administer the remaining eleven parishes and their use of the funds is in an interest rate buy down and is also used in conjunction with Mortgage Revenue Bonds (MRB).

Location Description:

Orleans Parish

Activity Progress Narrative:

No expenditures this quarter, only a change in DRGR Action Plan.

Accomplishments Performance Measures

	This Report Period	Cumulative Actual Total / Expected
	Total	Total
# of Housing Units	0	0/0
# of Singlefamily Units	0	0/0

Beneficiaries Performance Measures

		This Report Period		Cumula	Cumulative Actual Total / Expected			
	Low	Mod	Total	Low	Mod	Total	Low/Mod	
# of Households	0	0	0	0/0	0/0	0/0	0	
# Owner Households	0	0	0	0/0	0/0	0/0	0	



Activity Locations

No Activity Locations found.

Other Funding Sources Budgeted - Detail

No Other Match Funding Sources Found

Other Funding Sources

No Other Funding Sources Found Total Other Funding Sources Amount

Project # / Title: 0005 / Soft Seconds

Grantee Activity Number:	HSPI - Orleans PI - LM
Activity Title:	HSPI Orleans Parish Program Income - LMI

Activitiy Category:

Homeownership Assistance to low- and moderate-income

Project Number: 0005

Projected Start Date: 01/01/2011

Benefit Type: Direct Benefit (Households)

National Objective:

Low/Mod

Program Income Account: Orleans Parish Soft Seconds PIA

Activity Status:

Under Way **Project Title:** Soft Seconds **Projected End Date:** 12/31/2019 **Completed Activity Actual End Date:**

Responsible Organization:

City of New Orleans - K/R

Overall	Apr 1 thru Jun 30, 2019	To Date
Total Projected Budget from All Sources	N/A	\$838,250.89
Total Budget	(\$29,650.23)	\$838,250.89
Total Obligated	(\$29,650.23)	\$838,250.89
Total Funds Drawdown	\$0.00	\$665,475.50
Program Funds Drawdown	\$0.00	\$0.00
Program Income Drawdown	\$0.00	\$665,475.50
Program Income Received	\$0.00	\$1,148,925.90
Total Funds Expended	\$0.00	\$665,475.50
City of New Orleans - K/R	\$0.00	\$665,475.50
Most Impacted and Distressed Expended	\$0.00	\$0.00
Match Contributed	\$0.00	\$0.00



Activity Description:

This activity is a placeholder for program income for the Orleans Parish Soft Seconds program to be used for future Orleans Parish Soft Seconds mortgages.

Location Description:

Orleans Parish

Activity Progress Narrative:

No expenditures this quarter. No APA necessary; unused funds de-obligated for closeout.

Accomplishments Performance Measures

	This Report Period	Cumulative Actual Total / Expected
	Total	Total
# of Housing Units	0	1/4
# of Singlefamily Units	0	1/4

Beneficiaries Performance Measures

	Th	This Report Period		Cumulative Actual Total / Expected			
	Low	Mod	Total	Low	Mod	Total	Low/Mod
# of Households	0	0	0	0/0	2/4	2/4	100.00
# Owner Households	0	0	0	0/0	2/4	2/4	100.00

Activity Locations

No Activity Locations found.

Other Funding Sources Budgeted - Detail

No Other Match Funding Sources Found

Other Funding Sources

No Other Funding Sources Found Total Other Funding Sources



Activitiy Category:	Activity Status:
Homeownership Assistance (with waiver only)	Under Way
Project Number:	Project Title:
0005	Soft Seconds
Projected Start Date:	Projected End Date:
01/01/2011	12/31/2019
Benefit Type: Direct Benefit (Households)	Completed Activity Actual End Date:
National Objective:	Responsible Organization:

Urgent Need

Program Income Account: Orleans Parish Soft Seconds PIA Responsible Organization: City of New Orleans - K/R

Overall	Apr 1 thru Jun 30, 2019	To Date
Total Projected Budget from All Sources	N/A	\$411,202.25
Total Budget	\$0.00	\$411,202.25
Total Obligated	\$0.00	\$411,202.25
Total Funds Drawdown	\$28,281.23	\$173,281.23
Program Funds Drawdown	\$0.00	\$0.00
Program Income Drawdown	\$28,281.23	\$173,281.23
Program Income Received	\$0.00	\$328,560.20
Total Funds Expended	\$0.00	\$145,000.00
City of New Orleans - K/R	\$0.00	\$145,000.00
Most Impacted and Distressed Expended	\$0.00	\$0.00
Match Contributed	\$0.00	\$0.00

Activity Description:

See Activity Description for HSPI - Orleans PI - LM.

Location Description:

Orleans Parish

Activity Progress Narrative:

Expenditures this quarter were for Homeowner Assistance.

Accomplishments Performance Measures

	This Report Period	Cumulative Actual Total / Expected
	Total	Total
# of Housing Units	0	1/4
# of Singlefamily Units	0	1/4



Beneficiaries Performance Measures

	Th	is Report Period		Cumulative	Actual Total / Ex	xpected	
	Low	Mod	Total	Low	Mod	Total	Low/Mod
# of Households	0	0	0	0/0	0/0	1/4	0.00
# Owner Households	0	0	0	0/0	0/0	1/4	0.00

Activity Locations

No Activity Locations found.

Other Funding Sources Budgeted - Detail No Other Match Funding Sources Found

Other Funding Sources

No Other Funding Sources Found Total Other Funding Sources



Activitiy Category:	Activity Status:
Homeownership Assistance (with waiver only)	Completed
Project Number:	Project Title:
0005	Soft Seconds
Projected Start Date:	Projected End Date:
07/01/2013	06/27/2016
Benefit Type: Direct Benefit (Households)	Completed Activity Actual End Date:
National Objective:	Responsible Organization:
Urgent Need	Cameron Parish Police Jury

Overall	Apr 1 thru Jun 30, 2019	To Date
Total Projected Budget from All Sources	N/A	\$256.32
Total Budget	\$0.00	\$256.32
Total Obligated	\$0.00	\$256.32
Total Funds Drawdown	\$0.00	\$256.32
Program Funds Drawdown	\$0.00	\$256.32
Program Income Drawdown	\$0.00	\$0.00
Program Income Received	\$0.00	\$0.00
Total Funds Expended	\$0.00	\$256.32
Cameron Parish Police Jury	\$0.00	\$256.32
Most Impacted and Distressed Expended	\$0.00	\$0.00
Match Contributed	\$0.00	\$0.00

Activity Description:

Program delivery costs to carry out Soft Seconds Program in Cameron Parish.

Location Description:

Cameron Parish

Activity Progress Narrative:

No expenditures this quarter, only a change in DRGR Action Plan.

Accomplishments Performance Measures

No Accomplishments Performance Measures



Beneficiaries Performance Measures

	Thi	This Report Period		Cumulative Actual Total / Expected			
	Low	Mod	Total	Low	Mod	Total	Low/Mod
# of Households	0	0	0	0/0	0/0	0/0	0

Activity Locations

No Activity Locations found.

Other Funding Sources Budgeted - Detail

No Other Match Funding Sources Found

Other Funding Sources

No Other Funding Sources Found Total Other Funding Sources



Activitiy Category:

Homeownership Assistance to low- and moderate-income

Project Number:

0005

Projected Start Date:

12/01/2011

Benefit Type: Direct Benefit (Households)

National Objective:

Low/Mod

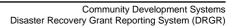
Activity Status: Completed Project Title: Soft Seconds Projected End Date: 09/10/2015 Completed Activity Actual End Date:

Responsible Organization: Jefferson Parish

Overall	Apr 1 thru Jun 30, 2019	To Date
Total Projected Budget from All Sources	N/A	\$5,765,586.37
Total Budget	\$0.00	\$5,765,586.37
Total Obligated	\$0.00	\$5,765,586.37
Total Funds Drawdown	\$0.00	\$5,765,586.37
Program Funds Drawdown	\$0.00	\$5,765,586.37
Program Income Drawdown	\$0.00	\$0.00
Program Income Received	\$0.00	\$0.00
Total Funds Expended	\$0.00	\$5,765,586.37
Jefferson Parish	\$0.00	\$5,765,586.37
Most Impacted and Distressed Expended	\$0.00	\$0.00
Match Contributed	\$0.00	\$0.00

Activity Description:

This program will be funded with a portion of the \$75M in Small Rental Program (SRP) funds designated for the purpose of promoting homeownership and expanding housing opportunities for existing LMI renter households(those earning less than 80% of the area median income), using the supply of Louisiana Land Trust (LLT) Properties. By targeting financial support to the redevelopment of these properties selected by the local governments, this program will also promote neighborhood revitalization in critical areas throughout the Louisiana Gulf Coast. Funding for this initiative will be subject to the guiding principles of the SRP. Specifically, all funding will be restricted to four unit properties and to restoring property that received severe or major damage through Hurricanes Rita or Katrina in the 13 Parishes suffering the most severe damage to their rental housing stocks. The process is designed to work as follows. Parish government officials will be asked to select a pool of LLT parcels to be targeted for re-development as first time homebuyer properties. These properties will be grouped together in clusters whenever possible in order to take advantage of economies of scale and to ensure that their development will have a significant positive impact on the area. The selected properties and commitments for any necessary CDBG subsidies will be offered through a competitive process to qualified developers, including nonprofit and for-profit organizations, that are able to provide a finished property that meets the Program's quality standards and is affordable to the pool on income eligible buyers. Upon completion, the properties will be sold at a market price set at the full cost of development, but the actual cost to the qualified first time homebuyers will be significantly less. The difference or gap will be provided in the form of a no interest, soft second mortgage to the purchaser. The amount of the soft second loan will be scaled to ensure that the actual cost of purchasing the property is affordable to eligible buyers taking into consideration prevailing interest rates, construction and operating costs, and industry standards for affordability, such as 30% of income for housing costs. Funding for an LLT rental property would range from \$10,000 to \$100,000. This soft second loan will be forgiven over time for the period the purchaser





remains in the home. However, the program will be structured to provide recapture of benefits in the event of sale. For instance, if the new homeowner sells the property before their soft second loan is completely forgiven, the outstanding principal or a portion of this principal will be due on sale depending on whether the owner has realized a gain over this initial investment, i.e. his equity and the amount of the first mortgage that he took on in order to purchase the property. Purchasers will be selected based on a lottery system. The Parish government may elect to provide priorities to select groups of eligible purchasers, e.g. uniformed workers. Where appropriate, Parish governments may also elect to select a pool of LLT properties to be developed as affordable rental housing, including rent to own developments. Again, any properties developed through an LLT rental initiative would also have to meet the basic requirements previously stated.

Location Description:

Jefferson Parish

Activity Progress Narrative:

No expenditures this quarter, only updates to the performance metrics and activity status for close-out.

Accomplishments Performance Measures

	This Report Period	Cumulative Actual Total / Expected
	Total	Total
# of Housing Units	111	227/111
# of Singlefamily Units	111	227/111

Beneficiaries Performance Measures

		This Report Pe	riod	Cumula	tive Actual Tota	I / Expected	
	Low	Mod	Total	Low	Mod	Total	Low/Mod
# of Households	23	52	111	59/0	132/77	227/111	84.14
# Owner Households	23	52	111	59/0	132/77	227/111	84.14

Activity Locations

No Activity Locations found.

Other Funding Sources Budgeted - Detail

No Other Match Funding Sources Found

Other Funding Sources

No Other Funding Sources Found Total Other Funding Sources





Activitiy Category:	Activity Status:
Homeownership Assistance (with waiver only)	Completed
Project Number:	Project Title:
0005	Soft Seconds
Projected Start Date:	Projected End Date:
12/01/2011	05/09/2016
Benefit Type: Direct Benefit (Households)	Completed Activity Actual End Date:
National Objective:	Responsible Organization:
Urgent Need	Jefferson Parish

Overall	Apr 1 thru Jun 30, 2019	To Date
Total Projected Budget from All Sources	N/A	\$299,493.38
Total Budget	\$0.00	\$299,493.38
Total Obligated	\$0.00	\$299,493.38
Total Funds Drawdown	\$0.00	\$299,493.38
Program Funds Drawdown	\$0.00	\$299,493.38
Program Income Drawdown	\$0.00	\$0.00
Program Income Received	\$0.00	\$0.00
Total Funds Expended	\$0.00	\$299,493.38
Jefferson Parish	\$0.00	\$299,493.38
Most Impacted and Distressed Expended	\$0.00	\$0.00
Match Contributed	\$0.00	\$0.00

Activity Description:

Program delivery costs to carry out Soft Seconds Program in Jefferson Parish.

Location Description:

Jefferson Parish

Activity Progress Narrative:

No expenditures this quarter, only updates to the performance metrics and activity status for close-out.

Accomplishments Performance Measures

	This Report Period	Cumulative Actual Total / Expected
	Total	Total
# of Housing Units	0	0/0
# of Singlefamily Units	0	0/0



Beneficiaries Performance Measures

	This Report Period		Cumula	Cumulative Actual Total / Expected			
	Low	Mod	Total	Low	Mod	Total	Low/Mod
# of Households	0	0	0	0/0	0/0	0/0	0
# Owner Households	0	0	0	0/0	0/0	0/0	0

Activity Locations

No Activity Locations found.

Other Funding Sources Budgeted - Detail

No Other Match Funding Sources Found

Other Funding Sources

No Other Funding Sources Found Total Other Funding Sources



Activitiy Category:	Activity Status:
Homeownership Assistance (with waiver only)	Completed
Project Number:	Project Title:
0005	Soft Seconds
Projected Start Date:	Projected End Date:
12/01/2011	09/10/2015
Benefit Type: Direct Benefit (Households)	Completed Activity Actual End Date:
National Objective:	Responsible Organization:
Urgent Need	Jefferson Parish

Overall	Apr 1 thru Jun 30, 2019	To Date
Total Projected Budget from All Sources	N/A	\$2,117,020.14
Total Budget	\$0.00	\$2,117,020.14
Total Obligated	\$0.00	\$2,117,020.14
Total Funds Drawdown	\$0.00	\$2,117,020.14
Program Funds Drawdown	\$0.00	\$2,117,020.14
Program Income Drawdown	\$0.00	\$0.00
Program Income Received	\$0.00	\$0.00
Total Funds Expended	\$0.00	\$2,117,020.14
Jefferson Parish	\$0.00	\$2,117,020.14
Most Impacted and Distressed Expended	\$0.00	\$0.00
Match Contributed	\$0.00	\$0.00

Activity Description:

This program will be funded with a portion of the \$75M in Small Rental Program (SRP) funds designated for the purpose of promoting homeownership and expanding housing opportunities for existing LMI renter households (those earning less than 80% of the area median income), using the supply of Louisiana Land Trust (LLT) Properties. By targeting financial support to the redevelopment of these properties selected by the local governments, this program will also promote neighborhood revitalization in critical areas throughout the Louisiana Gulf Coast. Funding for this initiative will be subject to the guiding principles of the SRP. Specifically, all funding will be restricted to four unit properties and to restoring property that received severe or major damage through Hurricanes Rita or Katrina in the 13 Parishes suffering the most severe damage to their rental housing stocks. The process is designed to work as follows. Parish government officials will be asked to select a pool of LLT parcels to be targeted for re-development as first time homebuyer properties. These properties will be grouped together in clusters whenever possible in order to take advantage of economies of scale and to ensure that their development will have a significant positive impact on the area. The selected properties and commitments for any necessary CDBG subsidies will be offered through a competitive process to qualified developers, including nonprofit and for-profit organizations, that are able to provide a finished property that meets the Program's quality standards and is affordable to the pool on income eligible buyers. Upon completion, the properties will be sold at a market price set at the full cost of development, but the actual cost to the qualified first time homebuyers will be significantly less. The difference or gap will be provided in the form of a no interest, soft second mortgage to the purchaser. The amount of the soft second loan will be scaled to ensure that the actual cost of purchasing the property is affordable to eligible buyers taking into consideration prevailing interest rates, construction and operating costs, and industry standards for affordability, such as 30% of income for housing costs. Funding for an LLT rental property would range from \$10,000 to \$100,000. This soft second loan will be forgiven over time for the period the purchaser





remains in the home. However, the program will be structured to provide recapture of benefits in the event of sale. For instance, if the new homeowner sells the property before their soft second loan is completely forgiven, the outstanding principal or a portion of this principal will be due on sale depending on whether the owner has realized a gain over this initial investment, i.e. his equity and the amount of the first mortgage that he took on in order to purchase the property. Purchasers will be selected based on a lottery system. The Parish government may elect to provide priorities to select groups of eligible purchasers, e.g. uniformed workers. Where appropriate, Parish governments may also elect to select a pool of LLT properties to be developed as affordable rental housing, including rent to own developments. Again, any properties developed through an LLT rental initiative would also have to meet the basic requirements previously stated.

Location Description:

Jefferson Parish

Activity Progress Narrative:

No expenditures this quarter, only updates to the performance metrics and activity status for close-out. All metrics appear in the LMI version of this activity.

Accomplishments Performance Measures

	This Report Period	Cumulative Actual Total / Expected
	Total	Total
# of Housing Units	0	63/0
# of Singlefamily Units	0	63/0

Beneficiaries Performance Measures

	This Report Period			Cumula	Cumulative Actual Total / Expected		
	Low	Mod	Total	Low	Mod	Total	Low/Mod
# of Households	0	0	0	0/0	0/0	63/0	0.00
# Owner Households	0	0	0	0/0	0/0	63/0	0.00

Activity Locations

No Activity Locations found.

Other Funding Sources Budgeted - Detail

No Other Match Funding Sources Found

Other Funding Sources

No Other Funding Sources Found Total Other Funding Sources



Activitiy Category:

Homeownership Assistance to low- and moderate-income

Project Number:

0005

Projected Start Date:

01/01/2011

Benefit Type: Direct Benefit (Households)

National Objective: Low/Mod Activity Status: Under Way Project Title: Soft Seconds Projected End Date: 12/31/2019 Completed Activity Actual End Date:

Responsible Organization: City of New Orleans - K/R

Overall	Apr 1 thru Jun 30, 2019	To Date
Total Projected Budget from All Sources	N/A	\$43,215,167.89
Total Budget	(\$37,011.50)	\$43,215,167.89
Total Obligated	(\$37,011.50)	\$43,215,167.89
Total Funds Drawdown	\$69,999.00	\$43,287,798.89
Program Funds Drawdown	\$69,999.00	\$43,287,798.89
Program Income Drawdown	\$0.00	\$0.00
Program Income Received	\$0.00	\$0.00
Total Funds Expended	\$69,999.00	\$43,795,626.16
City of New Orleans - K/R	\$69,999.00	\$43,795,626.16
Most Impacted and Distressed Expended	\$0.00	\$0.00
Match Contributed	\$0.00	\$0.00

Activity Description:

This program will be funded with \$75M from unallocated Small Rental Program (SRP) funds for the purpose of promoting homeownership and to expand housing opportunities for existing LMI renter households (those earning less than 80% of the area median income), using the supply of Louisiana Land Trust (LLT) Properties. By targeting financial support to the redevelopment of these properties selected by the local governments, this program will also promote neighborhood revitalization in critical areas throughout the Louisiana Gulf Coast. Funding for this initiative will be subject to the guiding principles of the SRP. Specifically, all funding will be restricted to four unit properties and to restoring property that received severe or major damage through Hurricanes Rita or Katrina in the 13 Parishes suffering the most severe damage to their rental housing stocks. The process is designed to work as follows. Parish government officials will be asked to select a pool of LLT parcels to be targeted for re-development as first time homebuyer properties. These properties will be grouped together in clusters whenever possible in order to take advantage of economies of scale and to ensure that their development will have a significant positive impact on the area. The selected properties and commitments for any necessary CDBG subsidies will be offered through a competitive process to qualified developers, including nonprofit and for-profit organizations, that are able to provide a finished property that meets the Program's quality standards and is affordable to the pool on income eligible buyers. Upon completion, the properties will be sold at a market price set at the full cost of development, but the actual cost to the qualified first time homebuyers will be significantly less. The difference or gap will be provided in the form of a no interest, soft second mortgage to the purchaser. The amount of the soft second loan will be scaled to ensure that the actual cost of purchasing the property is affordable to eligible buyers taking into consideration prevailing interest rates, construction and operating costs, and industry standards for affordability, such as 30% of income for housing costs. Funding for an LLT rental property would range from \$10,000 to \$100,000. This soft second loan will be forgiven over time for the period the purchaser remains in the





home. However, the program will be structured to provide recapture of benefits in the event of sale. For instance, if the new homeowner sells the property before their soft second loan is completely forgiven, the outstanding principal or a portion of this principal will be due on sale depending on whether the owner has realized a gain over this initial investment, i.e. his equity and the amount of the first mortgage that he took on in order to purchase the property. Purchasers will be selected based on a lottery system. The Parish government may elect to provide priorities to select groups of eligible purchasers, e.g. uniformed workers. Where appropriate, Parish governments may also elect to select a pool of LLT properties to be developed as affordable rental housing, including rent to own developments. Again, any properties developed through an LLT rental initiative would also have to meet the basic requirements previously stated.

Location Description:

13 most disaster affected parishes.

Activity Progress Narrative:

Expenditures this quarter were for payment of Soft Second Mortgage for final resident.

Accomplishments Performance Measures

	This Report Period	Cumulative Actual Total / Expected
	Total	Total
# of Housing Units	0	708/383
# of Singlefamily Units	0	708/383

Beneficiaries Performance Measures

	This Report Period			Cumula	Cumulative Actual Total / Expected		
	Low	Mod	Total	Low	Mod	Total	Low/Mod
# of Households	0	0	0	69/0	618/383	687/383	100.00
# Owner Households	0	0	0	69/0	618/383	687/383	100.00

Activity Locations

No Activity Locations found.

Other Funding Sources Budgeted - Detail

No Other Match Funding Sources Found

Other Funding Sources

No Other Funding Sources Found Total Other Funding Sources



HSSD - Orleans Soft Seconds - PD HSSD - Orleans Soft Seconds - PD

Activitiy Category:	Activity Status:
Homeownership Assistance (with waiver only)	Under Way
Project Number:	Project Title:
0005	Soft Seconds
Projected Start Date:	Projected End Date:
01/01/2013	12/31/2019
Benefit Type: Direct Benefit (Households)	Completed Activity Actual End Date:
National Objective:	Responsible Organization:
Urgent Need	City of New Orleans - K/R

Overall	Apr 1 thru Jun 30, 2019	To Date
Total Projected Budget from All Sources	N/A	\$1,678,436.02
Total Budget	\$0.00	\$1,678,436.02
Total Obligated	\$0.00	\$1,678,436.02
Total Funds Drawdown	\$0.00	\$1,678,436.02
Program Funds Drawdown	\$0.00	\$1,678,436.02
Program Income Drawdown	\$0.00	\$0.00
Program Income Received	\$0.00	\$0.00
Total Funds Expended	\$0.00	\$1,823,365.40
City of New Orleans - K/R	\$0.00	\$1,823,365.40
Most Impacted and Distressed Expended	\$0.00	\$0.00
Match Contributed	\$0.00	\$0.00

Activity Description:

Program delivery costs for delivering the Soft Seconds Program in Orleans Parish.

Location Description:

Orleans Parish

Activity Progress Narrative:

No expenditures this quarter, only a change in DRGR Action Plan.

Accomplishments Performance Measures

	This Report Period	Cumulative Actual Total / Expected
	Total	Total
# of Housing Units	0	0/0



0

0/0

Beneficiaries Performance Measures

	This Report Period			Cumulative Actual Total / Expected			
	Low	Mod	Total	Low	Mod	Total	Low/Mod
# of Households	0	0	0	0/0	0/0	0/0	0
# Owner Households	0	0	0	0/0	0/0	0/0	0

Activity Locations

No Activity Locations found.

Other Funding Sources Budgeted - Detail

No Other Match Funding Sources Found

Other Funding Sources No Other Funding Sources Found Total Other Funding Sources





HSSD - Orleans Soft Seconds - UN HSSD - Orleans Soft Seconds - UN

City of New Orleans - K/R

Activitiy Category:	Activity Status:
Homeownership Assistance (with waiver only)	Under Way
Project Number:	Project Title:
0005	Soft Seconds
Projected Start Date:	Projected End Date:
01/01/2011	12/31/2019
Benefit Type: Direct Benefit (Households)	Completed Activity Actual End Date:
National Objective:	Responsible Organization:

Apr 1 thru Jun 30, 2019 **Overall To Date Total Projected Budget from All Sources** N/A \$7,344,384.59 **Total Budget** \$0.00 \$7,344,384.59 **Total Obligated** \$0.00 \$7,344,384.59 **Total Funds Drawdown** \$35,000.00 \$7,342,075.32 \$35,000.00 \$7,342,075.32 **Program Funds Drawdown Program Income Drawdown** \$0.00 \$0.00 **Program Income Received** \$0.00 \$0.00 **Total Funds Expended** \$35,000.00 \$7,317,075.32 City of New Orleans - K/R \$35.000.00 \$7,317,075.32 Most Impacted and Distressed Expended \$0.00 \$0.00 Match Contributed \$0.00 \$0.00

Activity Description:

Urgent Need

This program will be funded with \$75M from unallocated Small Rental Program (SRP) funds for the purpose of promoting homeownership and to expand housing opportunities for existing LMI renter households (those earning less than 80% of the area median income), using the supply of Louisiana Land Trust (LLT) Properties. By targeting financial support to the redevelopment of these properties selected by the local governments, this program will also promote neighborhood revitalization in critical areas throughout the Louisiana Gulf Coast. Funding for this initiative will be subject to the guiding principles of the SRP. Specifically, all funding will be restricted to four unit properties and to restoring property that received severe or major damage through Hurricanes Rita or Katrina in the 13 Parishes suffering the most severe damage to their rental housing stocks. The process is designed to work as follows. Parish government officials will be asked to select a pool of LLT parcels to be targeted for re-development as first time homebuyer properties. These properties will be grouped together in clusters whenever possible in order to take advantage of economies of scale and to ensure that their development will have a significant positive impact on the area. The selected properties and commitments for any necessary CDBG subsidies will be offered through a competitive process to qualified developers, including nonprofit and for-profit organizations, that are able to provide a finished property that meets the Program's quality standards and is affordable to the pool on income eligible buyers. Upon completion, the properties will be sold at a market price set at the full cost of development, but the actual cost to the qualified first time homebuyers will be significantly less. The difference or gap will be provided in the form of a no interest, soft second mortgage to the purchaser. The amount of the soft second loan will be scaled to ensure that the actual cost of purchasing the property is affordable to eligible buyers taking into consideration prevailing interest rates, construction and operating costs, and industry standards for affordability, such as 30% of income for housing costs. Funding for an LLT rental property would range from \$10,000 to \$100,000. This soft second loan will be forgiven over time for the period the purchaser remains in the





home. However, the program will be structured to provide recapture of benefits in the event of sale. For instance, if the new homeowner sells the property before their soft second loan is completely forgiven, the outstanding principal or a portion of this principal will be due on sale depending on whether the owner has realized a gain over this initial investment, i.e. his equity and the amount of the first mortgage that he took on in order to purchase the property. Purchasers will be selected based on a lottery system. The Parish government may elect to provide priorities to select groups of eligible purchasers, e.g. uniformed workers. Where appropriate, Parish governments may also elect to select a pool of LLT properties to be developed as affordable rental housing, including rent to own developments. Again, any properties developed through an LLT rental initiative would also have to meet the basic requirements previously stated.

Location Description:

13 most disaster affected parishes

Activity Progress Narrative:

Expenditures this quarter were for payment of Soft Second Mortgage for final resident.

Accomplishments Performance Measures

	This Report Period	Cumulative Actual Total / Expected
	Total	Total
# of Housing Units	0	235/368
# of Singlefamily Units	0	235/368

Beneficiaries Performance Measures

	This Report Period		Cumula	Cumulative Actual Total / Expected			
	Low	Mod	Total	Low	Mod	Total	Low/Mod
# of Households	0	0	0	0/0	0/0	219/368	0.00
# Owner Households	0	0	0	0/0	0/0	219/368	0.00

Activity Locations

No Activity Locations found.

Other Funding Sources Budgeted - Detail

No Other Match Funding Sources Found

Other Funding Sources

No Other Funding Sources Found Total Other Funding Sources





HSSD - St. Tammany Soft Seconds - PD HSSD - St. Tammany Soft Seconds - PD

Activitiy Category:	Activity Status:
Homeownership Assistance (with waiver only)	Completed
Project Number:	Project Title:
0005	Soft Seconds
Projected Start Date:	Projected End Date:
06/01/2013	05/20/2015
Benefit Type: Direct Benefit (Households)	Completed Activity Actual End Date:
National Objective:	Responsible Organization:
Urgent Need	Finance Authority of St. Tammany Parish

Overall	Apr 1 thru Jun 30, 2019	To Date
Total Projected Budget from All Sources	N/A	\$159,361.52
Total Budget	\$0.00	\$159,361.52
Total Obligated	\$0.00	\$159,361.52
Total Funds Drawdown	\$0.00	\$159,361.52
Program Funds Drawdown	\$0.00	\$159,361.52
Program Income Drawdown	\$0.00	\$0.00
Program Income Received	\$0.00	\$0.00
Total Funds Expended	\$0.00	\$159,361.52
Finance Authority of St. Tammany Parish	\$0.00	\$159,361.52
Most Impacted and Distressed Expended	\$0.00	\$0.00
Match Contributed	\$0.00	\$0.00

Activity Description:

Program delivery costs for St. Tammany Parish Soft Seconds Program.

Location Description:

St. Tammany Parish

Activity Progress Narrative:

No expenditures this quarter, only a change in DRGR Action Plan.

Accomplishments Performance Measures

	This Report Period	Cumulative Actual Total / Expected
	Total	Total
# of Housing Units	0	0/0



0

0/0

Beneficiaries Performance Measures

	This Report Period			Cumulative Actual Total / Expected			
	Low	Mod	Total	Low	Mod	Total	Low/Mod
# of Households	0	0	0	0/0	0/0	0/0	0
# Owner Households	0	0	0	0/0	0/0	0/0	0

Activity Locations

No Activity Locations found.

Other Funding Sources Budgeted - Detail

No Other Match Funding Sources Found

Other Funding Sources No Other Funding Sources Found **Total Other Funding Sources**

Amount

Project # / Title: 0007 / Restoration HomelessSupport

Grantee Activity Number:	HMLS - The Mission
Activity Title:	HMLS - The Mission
Activitiy Category:	Activity Status:
Public services	Under Way
Project Number:	Project Title:
0007	Restoration HomelessSupport
Projected Start Date:	Projected End Date:
03/01/2014	09/30/2019
Benefit Type: Direct Benefit (Households)	Completed Activity Actual End Date:
National Objective:	Responsible Organization:

Low/Mod

Gulf Coast Housing Partnership Inc.

Overall	Apr 1 thru Jun 30, 2019	To Date
Total Projected Budget from All Sources	N/A	\$1,738,559.21
Total Budget	\$0.00	\$1,738,559.21
Total Obligated	\$0.00	\$1,738,559.21
Total Funds Drawdown	\$0.00	\$1,738,559.21
Program Funds Drawdown	\$0.00	\$1,738,559.21



Program Income Drawdown	\$0.00	\$0.00
Program Income Received	\$0.00	\$0.00
Total Funds Expended	\$0.00	\$1,738,559.21
Gulf Coast Housing Partnership Inc.	\$0.00	\$1,738,559.21
Most Impacted and Distressed Expended	\$0.00	\$0.00
Match Contributed	\$0.00	\$0.00

Activity Description:

Grantee shall use the Grant Funds to support the substantial rehabilitation of the New Orleans Mission facility, focusing on emergency repair of the roof, façade, mechanical, electrical and plumbing systems.

Location Description:

1130 Oretha Castle Haley Blvd., New Orleans, LA 70113

Activity Progress Narrative:

No expenditures this quarter, only a change in DRGR Action Plan.

Accomplishments Performance Measures

No Accomplishments Performance Measures

Beneficiaries Performance Measures

	This Report Period		Cumula	Cumulative Actual Total / Expected			
	Low	Mod	Total	Low	Mod	Total	Low/Mod
# of Households	0	0	0	0/200	0/0	0/200	0

Activity Locations

No Activity Locations found.

Other Funding Sources Budgeted - Detail

No Other Match Funding Sources Found

Other Funding Sources

No Other Funding Sources Found Total Other Funding Sources





Activitiy Category:	Activity Status:
Affordable Rental Housing	Completed
Project Number:	Project Title:
0007	Restoration HomelessSupport
Projected Start Date:	Projected End Date:
06/01/2010	03/01/2012
Benefit Type: Direct Benefit (Households)	Completed Activity Actual End Date:
National Objective:	Responsible Organization:
Low/Mod	2222 Tulane Apartments, LLC

Overall	Apr 1 thru Jun 30, 2019	To Date
Total Projected Budget from All Sources	N/A	\$3,700,000.00
Total Budget	\$0.00	\$3,700,000.00
Total Obligated	\$0.00	\$3,700,000.00
Total Funds Drawdown	\$0.00	\$3,700,000.00
Program Funds Drawdown	\$0.00	\$3,700,000.00
Program Income Drawdown	\$0.00	\$0.00
Program Income Received	\$0.00	\$0.00
Total Funds Expended	\$0.00	\$3,700,000.00
2222 Tulane Apartments, LLC	\$0.00	\$3,700,000.00
Most Impacted and Distressed Expended	\$0.00	\$0.00
Match Contributed	\$0.00	\$0.00

Activity Description:

The Katrina/Rita Homelessness component of the 2222 Tulane Project is a 31 unit new construction that will include 31 projected low income units. Construction is projected to complete in March, 2012. The remaining component of the project (and property) is given in 36RPGS1503 - 2222 Tulane in the Gustav/Ike grant (B-08-DI-22-0001).

Location Description:

2222 Tulane Ave, New Orleans, LA

Activity Progress Narrative:

No expenditures this quarter, only updates to the performance metrics and activity status for close-out.

Accomplishments Performance Measures

	This Report Period	Cumulative Actual Total / Expected
	Total	Total
# of Properties	0	0/0



	This Report Period	Cumulative Actual Total / Expected
	Total	Total
# of Housing Units	60	91/60
# of Multifamily Units	60	91/60

Beneficiaries Performance Measures

	Th	This Report Period		Cumulative	Cumulative Actual Total / Expected		
	Low	Mod	Total	Low	Mod	Total	Low/Mod
# of Households	60	0	60	91/60	0/0	91/60	100.00
# Renter Households	60	0	60	91/60	0/0	91/60	100.00

Activity Locations

No Activity Locations found.

Other Funding Sources Budgeted - Detail

No Other Match Funding Sources Found

Other Funding Sources

No Other Funding Sources Found Total Other Funding Sources Amount

Project # / Title: 0008 / Homeowner Rehabilitation

Grantee Activity Number:HPSR - 2UWOGNAActivity Title:Plaquemines Rental Housing - United Way of GNO

Activitiy Category:	Activity Status:
Rehabilitation/reconstruction of residential structures	Completed
Project Number:	Project Title:
0008	Homeowner Rehabilitation
Projected Start Date:	Projected End Date:
08/11/2009	03/22/2019
Benefit Type: Direct Benefit (Households)	Completed Activity Actual End Date:
National Objective:	Responsible Organization:
Low/Mod	Louisiana Housing Corporation

Overall

Apr 1 thru Jun 30, 2019 To Date



Total Projected Budget from All Sources	N/A	\$1,511,022.50
Total Budget	\$0.00	\$1,511,022.50
Total Obligated	\$0.00	\$1,511,022.50
Total Funds Drawdown	(\$12,259.00)	\$1,498,763.50
Program Funds Drawdown	(\$12,259.00)	\$1,498,763.50
Program Income Drawdown	\$0.00	\$0.00
Program Income Received	\$0.00	\$0.00
Total Funds Expended	(\$12,259.00)	\$1,498,763.50
Louisiana Housing Corporation	(\$12,259.00)	\$161,147.12
Louisiana Housing Finance Agency	\$0.00	\$1,337,616.38
Most Impacted and Distressed Expended	\$0.00	\$0.00
Match Contributed	\$0.00	\$0.00

Activity Description:

See Activity Description for HPSR - LFRC.

Location Description:

Plaquemines Parish

Activity Progress Narrative:

Return of funds and activity status changed to complete.

Accomplishments Performance Measures

	This Report Period	Cumulative Actual Total / Expected
	Total	Total
# of Properties	0	8/8
	This Report Period	Cumulative Actual Total / Expected
	Total	Total
# of Housing Units	Total 0	Total 8/8

Beneficiaries Performance Measures

	т	his Report Period	l i i i i i i i i i i i i i i i i i i i	Cumulative	Actual Total / E	xpected	
	Low	Mod	Total	Low	Mod	Total	Low/Mod
# of Households	0	0	0	6/8	2/0	8/8	100.00
# Renter Households	0	0	0	6/8	2/0	8/8	100.00

Activity Locations

No Activity Locations found.

Other Funding Sources Budgeted - Detail

No Other Match Funding Sources Found





Project # / Title: 0021 / Infrastructure - Long Term Community Recovery

Grantee Activity Number:	
Activity Title:	

ILT200289 Lafreniere Park Rehabilitation

Activitiy Category:	Activity Status:
Rehabilitation/reconstruction of a public improvement	Under Way
Project Number:	Project Title:
0021	Infrastructure - Long Term Community Recovery
Projected Start Date:	Projected End Date:
03/22/2019	08/31/2019
Benefit Type: Area Benefit (Census)	Completed Activity Actual End Date:
National Objective:	Responsible Organization:
Urgent Need	Jefferson Parish

Overall Total Projected Budget from All Sources	Apr 1 thru Jun 30, 2019 N/A	To Date \$1,280,766.52
Total Budget	\$1,280,766.52	\$1,280,766.52
Total Obligated	\$1,280,766.52	\$1,280,766.52
Total Funds Drawdown	\$0.00	\$0.00
Program Funds Drawdown	\$0.00	\$0.00
Program Income Drawdown	\$0.00	\$0.00
Program Income Received	\$0.00	\$0.00
Total Funds Expended	\$0.00	\$0.00
Jefferson Parish	\$0.00	\$0.00 \$0.00
Most Impacted and Distressed Expended	\$0.00	\$0.00
Match Contributed	\$0.00	\$0.00

Activity Description:

The Parish has determined a need in Lafreniere Park for rehabilitation and removal of barriers that restrict the mobility and accessibility of elderly or severely disabled person to public facilities, however updates were not completed sonner due to the immediate recovery and repair needs of housing, infrastructure, and other economic activities post-Katrina. Repairs made at the park post-disaster focused on clean up, but further work is needed to repair the facilities that were damaged during post-disaster debris clean up and to support the long-term needs and uses of the park, its function in the community, and the resources it provides for post-disaster management.

Location Description:



Activity Progress Narrative:

No APA necessary. New UN activity created to fund the rehabilitation of Lafreniere Park in Jefferson Parish. Funds from Jefferson Parishes' unallocated dollars. Activity ILTR - Budget for Jefferson Parish Proj. in Review to activity ILT200289

Accomplishments Performance Measures

	This Report Period	Cumulative Actual Total / Expected
	Total	Total
# of Linear feet of Public	0	0/1494

Beneficiaries Performance Measures

	Beneficiaries -	Beneficiaries - Area Benefit Census Method			
	Low	Mod	Total	Low/Mod	
# of Persons	49201	61017	246905	44.64	
LMI%:					

Activity Locations

No Activity Locations found.

Other Funding Sources Budgeted - Detail

No Other Match Funding Sources Found

Other Funding Sources

No Other Funding Sources Found Total Other Funding Sources



ILTR - 00008 Hunters Field and Amphitheater

Activitiy Category:	Activity Status:
Rehabilitation/reconstruction of public facilities	Under Way
Project Number:	Project Title:
0021	Infrastructure - Long Term Community Recovery
Projected Start Date:	Projected End Date:
06/03/2008	09/30/2019
Benefit Type: Area Benefit (Census)	Completed Activity Actual End Date:
National Objective:	Responsible Organization:
Low/Mod	City of New Orleans - K/R

Overall	Apr 1 thru Jun 30, 2019	To Date
Total Projected Budget from All Sources	N/A	\$1,304,797.83
Total Budget	\$0.00	\$1,304,797.83
Total Obligated	\$0.00	\$1,304,797.83
Total Funds Drawdown	\$0.00	\$1,304,797.83
Program Funds Drawdown	\$0.00	\$1,304,797.83
Program Income Drawdown	\$0.00	\$0.00
Program Income Received	\$0.00	\$0.00
Total Funds Expended	\$0.00	\$1,304,797.83
City of New Orleans - K/R	\$0.00	\$1,304,797.83
Most Impacted and Distressed Expended	\$0.00	\$0.00
Match Contributed	\$0.00	\$0.00

Activity Description:

This activity funds the erecting of a new building at Hunters Field and Amphitheater. A multipurpose addition to the existing facility is being built, as well as the replacement of the current paving under the interstate with permeable paving that will assist to storm water management and reduce flooding on the site during major rain events. Additionally \$201,576.29 of FEMA funds will be used for design, and \$520,787.00 in City of New Orleans Municipal Bonds will be used for design, additional construction and soil testing.

Location Description:

1600 N. Claiborne Avenue, New Orleans, LA 70116.

Activity Progress Narrative:

No expenditures this quarter, only a change in DRGR Action Plan.

Accomplishments Performance Measures

This Report Period Total Cumulative Actual Total / Expected Total



	Beneficiaries - Area Benefit Census Metho	Beneficiaries - Area Benefit Census Method		
	Low Mod Tota	I Low/Mod		
# of Persons	7007 2735 12485	5 78.03		
LMI%:		78.03		

Activity Locations

No Activity Locations found.

Other Funding Sources Budgeted - Detail

No Other Match Funding Sources Found

Other Funding Sources	Amount
FEMA Public Assistance	\$201,576.29
Total Other Funding Sources	\$201,576.29





ILTR - 00012 Lower 9th Ward Streetscaping - New Orleans

Activitiy Category:	Activity Status:
Rehabilitation/reconstruction of a public improvement	Completed
Project Number:	Project Title:
0021	Infrastructure - Long Term Community Recovery
Projected Start Date:	Projected End Date:
06/03/2008	03/02/2018
Benefit Type: Area Benefit (Census)	Completed Activity Actual End Date:
National Objective:	Responsible Organization:
Low/Mod	City of New Orleans - K/R

Overall	Apr 1 thru Jun 30, 2019	To Date
Total Projected Budget from All Sources	N/A	\$1,814,227.51
Total Budget	\$0.00	\$1,814,227.51
Total Obligated	\$0.00	\$1,814,227.51
Total Funds Drawdown	\$0.00	\$1,814,227.51
Program Funds Drawdown	\$0.00	\$1,814,227.51
Program Income Drawdown	\$0.00	\$0.00
Program Income Received	\$0.00	\$0.00
Total Funds Expended	\$0.00	\$1,814,227.51
City of New Orleans - K/R	\$0.00	\$1,814,227.51
Most Impacted and Distressed Expended	\$0.00	\$0.00
Match Contributed	\$0.00	\$0.00

Activity Description:

The funding will help in the design of improved sidewalks, driveways, signage and landscaping.

Location Description:

Lower Ninth Ward, N. Claiborne Ave., New Orleans, LA 70117

Activity Progress Narrative:

No expenditures this quarter. Activity status changed to completed.

Accomplishments Performance Measures

	This Report Period	Cumulative Actual Total / Expected
	Total	Total
# of Linear feet of Public	0	0/13412



	Beneficiaries - A	Beneficiaries - Area Benefit Census Method		
	Low	Mod	Total	Low/Mod
# of Persons	7294	3164	14916	70.11
LMI%:				70.11

Activity Locations

No Activity Locations found.

Other Funding Sources Budgeted - Detail

No Other Match Funding Sources Found

Other Funding Sources

No Other Funding Sources Found Total Other Funding Sources



ILTR - 00016

General Meyer Streetscaping - New Orleans

Activitiy Category:	Activity Status:
Rehabilitation/reconstruction of a public improvement	Completed
Project Number:	Project Title:
0021	Infrastructure - Long Term Community Recovery
Projected Start Date:	Projected End Date:
06/03/2008	12/14/2016
Benefit Type: Area Benefit (Census)	Completed Activity Actual End Date:
National Objective:	Responsible Organization:
Low/Mod	City of New Orleans - K/R

Overall	Apr 1 thru Jun 30, 2019	To Date
Total Projected Budget from All Sources	N/A	\$200,378.00
Total Budget	\$0.00	\$200,378.00
Total Obligated	\$0.00	\$200,378.00
Total Funds Drawdown	\$0.00	\$200,378.00
Program Funds Drawdown	\$0.00	\$200,378.00
Program Income Drawdown	\$0.00	\$0.00
Program Income Received	\$0.00	\$0.00
Total Funds Expended	\$0.00	\$200,378.00
City of New Orleans - K/R	\$0.00	\$200,378.00
Most Impacted and Distressed Expended	\$0.00	\$0.00
Match Contributed	\$0.00	\$0.00

Activity Description:

The funding will help in the design of improved sidewalks, driveways, signage and landscaping.

Location Description:

General Meyer, Hendee to Odeon Streets, New Orleans, LA 70114

Activity Progress Narrative:

No expenditures this quarter, only a change in DRGR Action Plan.

Accomplishments Performance Measures

	This Report Period	Cumulative Actual Total / Expected
	Total	Total
# of Linear miles of Public	0	0/1



	Beneficiaries	Beneficiaries - Area Benefit Census Method		
	Low	Mod	Total	Low/Mod
# of Persons	4412	2228	11013	60.29
LMI%:				60.29

Activity Locations

No Activity Locations found.

Other Funding Sources Budgeted - Detail

No Other Match Funding Sources Found

Other Funding Sources

No Other Funding Sources Found Total Other Funding Sources



ILTR - 00017 Broad and Lafitte Streetscape Project -New Orleans

Activity Status: **Activitiy Category:** Rehabilitation/reconstruction of a public improvement Completed **Project Number: Project Title:** 0021 Infrastructure - Long Term Community Recovery **Projected Start Date: Projected End Date:** 06/03/2008 10/11/2016 **Completed Activity Actual End Date: Benefit Type:** Area Benefit (Census) National Objective: **Responsible Organization:** Low/Mod City of New Orleans - K/R

Overall Total Projected Budget from All Sources	Apr 1 thru Jun 30, 2019 N/A	To Date \$657,799.35
Total Budget	\$0.00	\$657,799.35
Total Obligated	\$0.00	\$657,799.35
Total Funds Drawdown	\$0.00	\$657,799.35
Program Funds Drawdown	\$0.00	\$657,799.35
Program Income Drawdown	\$0.00	\$0.00
Program Income Received	\$0.00	\$0.00
Total Funds Expended	\$0.00	\$657,799.35
City of New Orleans - K/R	\$0.00	\$657,799.35
Most Impacted and Distressed Expended	\$0.00	\$0.00
Match Contributed	\$0.00	\$0.00

Activity Description:

The funding will help in the design of improved sidewalks, driveways, signage and landscaping.

Location Description:

Broad Street from Bienville Street to Orleans Avenue (striping of bike lane from Bienville Ave. to Tulane Ave. along Broad St.) New Orleans, LA 70119

Activity Progress Narrative:

No expenditures this quarter, only a change in DRGR Action Plan.

Accomplishments Performance Measures

	This Report Period	Cumulative Actual Total / Expected
	Total	Total
# of Linear feet of Public	0	0/4080



	Beneficiarie	Beneficiaries - Area Benefit Census Method		
	Low	Mod	Total	Low/Mod
# of Persons	4297	1382	7014	80.97
LMI%:				78.28

Activity Locations

No Activity Locations found.

Other Funding Sources Budgeted - Detail

No Other Match Funding Sources Found

Other Funding Sources

No Other Funding Sources Found Total Other Funding Sources



ILTR - 00024 South Claiborne Streetscape Project - New Orleans

Activity Status: Activitiy Category: Rehabilitation/reconstruction of a public improvement Completed **Project Number: Project Title:** 0021 Infrastructure - Long Term Community Recovery **Projected Start Date: Projected End Date:** 06/03/2008 06/16/2016 Completed Activity Actual End Date: **Benefit Type:** Area Benefit (Census) National Objective: **Responsible Organization:** Low/Mod City of New Orleans - K/R

Overall Total Projected Budget from All Sources	Apr 1 thru Jun 30, 2019 N/A	To Date \$2,069,064.66
Total Budget	\$0.00	\$2,069,064.66
Total Obligated	\$0.00	\$2,069,064.66
Total Funds Drawdown	\$0.00	\$2,069,064.66
Program Funds Drawdown	\$0.00	\$2,069,064.66
Program Income Drawdown	\$0.00	\$0.00
Program Income Received	\$0.00	\$0.00
Total Funds Expended	\$0.00	\$2,069,064.66
City of New Orleans - K/R	\$0.00	\$2,069,064.66
Most Impacted and Distressed Expended	\$0.00	\$0.00
Match Contributed	\$0.00	\$0.00

Activity Description:

The funding will help in the design of improved sidewalks, driveways, signage and landscaping.

Location Description:

S. Claiborne Avenue from Napolean to MLK Blvd, New Orleans, LA 70125

Activity Progress Narrative:

No expenditures this quarter, only a change in DRGR Action Plan.

Accomplishments Performance Measures

	This Report Period	Cumulative Actual Total / Expected
	Total	Total
# of Linear feet of Public	0	0/12772



	Beneficiari	Beneficiaries - Area Benefit Census Method		
	Low	Mod	Total	Low/Mod
# of Persons	16048	3811	25333	78.39
LMI%:				78.39

Activity Locations

No Activity Locations found.

Other Funding Sources Budgeted - Detail

No Other Match Funding Sources Found

Other Funding Sources

No Other Funding Sources Found Total Other Funding Sources



ILTR - 00039

Activitiy Category:	Activity Status:
Rehabilitation/reconstruction of public facilities	Completed
Project Number:	Project Title:
0021	Infrastructure - Long Term Community Recovery
Projected Start Date:	Projected End Date:
09/25/2008	11/18/2016
Benefit Type:	Completed Activity Actual End Date:
Area Benefit (Census)	11/18/2016
National Objective:	Responsible Organization:
Low/Mod	City of New Orleans - K/R

Overall	Apr 1 thru Jun 30, 2019	To Date
Total Projected Budget from All Sources	N/A	\$31,146,189.40
Total Budget	\$0.00	\$31,146,189.40
Total Obligated	\$0.00	\$31,146,189.40
Total Funds Drawdown	\$0.00	\$31,146,189.40
Program Funds Drawdown	\$0.00	\$31,146,189.40
Program Income Drawdown	\$0.00	\$0.00
Program Income Received	\$0.00	\$0.00
Total Funds Expended	\$0.00	\$31,146,189.40
City of New Orleans - K/R	\$0.00	\$31,146,189.40
Most Impacted and Distressed Expended	\$0.00	\$0.00
Match Contributed	\$0.00	\$0.00

Activity Description:

The funding is part of the Downriver Park renovation project, which will provide places for recreation, civic gathering, cultural amenities and natural habitat.

Location Description:

Moonwalk in the French Quarter to Mazant St., New Orleans, LA 70117

Activity Progress Narrative:

No expenditures this quarter. Activity status changed to completed.

Accomplishments Performance Measures

	This Report Period	Cumulative Actual Total / Expected
	Total	Total
# of public facilities	0	0/1





	Beneficiaries	Beneficiaries - Area Benefit Census Method		
	Low	Mod	Total	Low/Mod
# of Persons	175621	79523	467013	54.63
LMI%:				54.63

Activity Locations

No Activity Locations found.

Other Funding Sources Budgeted - Detail

No Other Match Funding Sources Found

Other Funding Sources

No Other Funding Sources Found Total Other Funding Sources



ILTR - 00040 Code Enforcement Positions Project

Activitiy Category:	Activity Status:
Code enforcement	Completed
Project Number:	Project Title:
0021	Infrastructure - Long Term Community Recovery
Projected Start Date:	Projected End Date:
09/25/2008	05/09/2016
Benefit Type: Area Benefit (Census)	Completed Activity Actual End Date:
National Objective:	Responsible Organization:
Low/Mod	City of New Orleans - K/R

Overall	Apr 1 thru Jun 30, 2019	To Date
Total Projected Budget from All Sources	N/A	\$1,824,632.45
Total Budget	\$0.00	\$1,824,632.45
Total Obligated	\$0.00	\$1,824,632.45
Total Funds Drawdown	\$0.00	\$1,824,632.45
Program Funds Drawdown	\$0.00	\$1,824,632.45
Program Income Drawdown	\$0.00	\$0.00
Program Income Received	\$0.00	\$0.00
Total Funds Expended	\$0.00	\$1,824,632.45
City of New Orleans - K/R	\$0.00	\$1,824,632.45
Most Impacted and Distressed Expended	\$0.00	\$0.00
Match Contributed	\$0.00	\$0.00

Activity Description:

Code enforcement, in conjunction witht other Disaster Recovery projects, is critical to the recovery of the City of New Orleans. Five (5) staff members have been administering the City's slum and blight removal efforts in the aftermath of Hurricane Katrina. The requested funding has expedited the process of identifying property owners, and made the noticing process more efficient. With a more efficient noticing process, more judgments can be issued to remove blight through the seizure and sale of properties at auction. This ensures that truly abandoned properties are addressed and not those where owners intend to return, but are still waiting for additional funding or are overcoming some other impediment. This policy applies citywide and funding will be needed for additional staffing in responsible agencies.

Location Description:

1300 Perdido Street, New Orleans, LA 70112

Activity Progress Narrative:

No expenditures this quarter, only a change in DRGR Action Plan.





Accomplishments Performance Measures

No Accomplishments Performance Measures

Beneficiaries Performance Measures

	Beneficiarie	Beneficiaries - Area Benefit Census Method		d
	Low	Mod	Total	Low/Mod
# of Persons	175621	79523	467013	54.63
LMI%:				54.63

Activity Locations

No Activity Locations found.

Other Funding Sources Budgeted - Detail

No Other Match Funding Sources Found

Other Funding Sources

No Other Funding Sources Found Total Other Funding Sources



Grantee Activity Number: ILTR - 00045 **Community Services Team Public Service Activity Title: Positions** Activity Status: **Activitiy Category:** Public services Completed **Project Number: Project Title:** Infrastructure - Long Term Community Recovery 0021 **Projected Start Date: Projected End Date:** 09/12/2008 08/12/2010 **Completed Activity Actual End Date: Benefit Type:**

National Objective: Low/Mod

Area Benefit (Census)

Responsible Organization: City of New Orleans - K/R

Overall	Apr 1 thru Jun 30, 2019	To Date
Total Projected Budget from All Sources	N/A	\$301,624.43
Total Budget	\$0.00	\$301,624.43
Total Obligated	\$0.00	\$301,624.43
Total Funds Drawdown	\$0.00	\$301,624.43
Program Funds Drawdown	\$0.00	\$301,624.43
Program Income Drawdown	\$0.00	\$0.00
Program Income Received	\$0.00	\$0.00
Total Funds Expended	\$0.00	\$301,624.43
City of New Orleans - K/R	\$0.00	\$301,624.43
Most Impacted and Distressed Expended	\$0.00	\$0.00
Match Contributed	\$0.00	\$0.00

Activity Description:

The funding will allow the hire of employees needed to implement recovery efforts - 8 full time Community Services Team positions.

Location Description:

1300 Perdido Street, New Orleans, LA 70112

Activity Progress Narrative:

No expenditures this quarter, only a change in DRGR Action Plan.

Accomplishments Performance Measures

No Accomplishments Performance Measures



	Beneficiaries	Beneficiaries - Area Benefit Census Method		
	Low	Mod	Total	Low/Mod
# of Persons	175621	79523	467013	54.63
LMI%:				54.63

Activity Locations

No Activity Locations found.

Other Funding Sources Budgeted - Detail

No Other Match Funding Sources Found

Other Funding Sources

No Other Funding Sources Found Total Other Funding Sources



ILTR - 00051 City Park Festival and Restoration Complex NO1078

Activitiy Category:	Activity Status:
Rehabilitation/reconstruction of a public improvement	Under Way
Project Number:	Project Title:
0021	Infrastructure - Long Term Community Recovery
Projected Start Date:	Projected End Date:
12/18/2008	12/31/2019
Benefit Type: Area Benefit (Census)	Completed Activity Actual End Date:
National Objective:	Responsible Organization:
Low/Mod	City of New Orleans - K/R

Overall	Apr 1 thru Jun 30, 2019	To Date
Total Projected Budget from All Sources	N/A	\$3,996,040.23
Total Budget	\$0.00	\$3,996,040.23
Total Obligated	\$0.00	\$3,996,040.23
Total Funds Drawdown	\$0.00	\$3,996,040.23
Program Funds Drawdown	\$0.00	\$3,996,040.23
Program Income Drawdown	\$0.00	\$0.00
Program Income Received	\$0.00	\$0.00
Total Funds Expended	\$0.00	\$3,996,040.23
City of New Orleans - K/R	\$0.00	\$3,996,040.23
Most Impacted and Distressed Expended	\$0.00	\$0.00
Match Contributed	\$0.00	\$0.00

Activity Description:

Demolition/construction of 4 soccer fields, construct multi-purpose path, install electrical distribution system, and deliver electrical services to site through Entergy, construct parking lot, picnic shelter and restroom for the City Park Festival and Recreation Complex.

Location Description:

1 Palm Drive, New Orleans, LA 70124

Activity Progress Narrative:

No expenditures this quarter, only an update to the Projected End Date.

Accomplishments Performance Measures

This Report Period

Total

Cumulative Actual Total / Expected

Total



	Beneficiaries - Area Benefit Census Method		l i	
	Low	Mod	Total	Low/Mod
# of Persons	175621	79523	467013	54.63
LMI%:				54.63

Activity Locations

No Activity Locations found.

Other Funding Sources Budgeted - Detail

No Other Match Funding Sources Found

Other Funding Sources

No Other Funding Sources Found Total Other Funding Sources Amount

Community Development Systems Disaster Recovery Grant Reporting System (DRGR)



ILTR - 00054 Collaborative Nuisance Abatement

Activitiy Category:	Activity Status:
Public services	Under Way
Project Number:	Project Title:
0021	Infrastructure - Long Term Community Recovery
Projected Start Date:	Projected End Date:
04/22/2009	12/31/2019
Benefit Type: Area Benefit (Census)	Completed Activity Actual End Date:
National Objective:	Responsible Organization:
Slums and Blight	City of New Orleans - K/R

Overall	Apr 1 thru Jun 30, 2019	To Date
Total Projected Budget from All Sources	N/A	\$3,000,000.00
Total Budget	\$0.00	\$3,000,000.00
Total Obligated	\$0.00	\$3,000,000.00
Total Funds Drawdown	\$0.00	\$3,000,000.00
Program Funds Drawdown	\$0.00	\$3,000,000.00
Program Income Drawdown	\$0.00	\$0.00
Program Income Received	\$0.00	\$0.00
Total Funds Expended	\$0.00	\$3,000,000.00
City of New Orleans - K/R	\$0.00	\$3,000,000.00
Most Impacted and Distressed Expended	\$0.00	\$0.00
Match Contributed	\$0.00	\$0.00

Activity Description:

Collaborative assistance activity intended to alleviate an emergency condition of slum and blight on vacant lots within the City of New Orleans that threatens the public health and safety in post-Katrina New Orleans. This activity also funds four positions to coordinate and monitor this activity for the city.

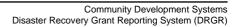
This project includes admin for Return to Commerce (I36S-00002).

Location Description:

1300 Perdido Street, New Orleans, LA 70112

Activity Progress Narrative:

No expenditures this quarter, only an update to the Projected End Date.





Accomplishments Performance Measures

No Accomplishments Performance Measures

Beneficiaries Performance Measures

	Beneficiaries	Beneficiaries - Area Benefit Census Method		d
	Low	Mod	Total	Low/Mod
# of Persons	175621	79523	467013	54.63
LMI%:				54.63

Activity Locations

No Activity Locations found.

Other Funding Sources Budgeted - Detail

No Other Match Funding Sources Found

Other Funding Sources

No Other Funding Sources Found Total Other Funding Sources



ILTR - 00059

Activitiy Category:	Activity Status:
Rehabilitation/reconstruction of a public improvement	Under Way
Project Number:	Project Title:
0021	Infrastructure - Long Term Community Recovery
Projected Start Date:	Projected End Date:
12/15/2008	09/30/2019
Benefit Type: Area Benefit (Census)	Completed Activity Actual End Date:
National Objective:	Responsible Organization:
Slums and Blight	St. Bernard Parish Government

Overall	Apr 1 thru Jun 30, 2019	To Date
Total Projected Budget from All Sources	N/A	\$11,506,773.51
Total Budget	\$0.00	\$11,506,773.51
Total Obligated	\$0.00	\$11,506,773.51
Total Funds Drawdown	\$20,907.20	\$11,461,414.52
Program Funds Drawdown	\$20,907.20	\$11,461,414.52
Program Income Drawdown	\$0.00	\$0.00
Program Income Received	\$0.00	\$0.00
Total Funds Expended	\$20,907.20	\$11,461,414.52
St. Bernard Parish Government	\$20,907.20	\$11,461,414.52
Most Impacted and Distressed Expended	\$0.00	\$0.00
Match Contributed	\$0.00	\$0.00

Activity Description:

Reconstruct and expand Val Reiss Park consisting of roads, utilities, parking, sports fields, concessions, restrooms, playgrounds, trails, and multi-purpose building to be more in line with the new pattern of land use expected of St. Bernard due to population shifts after the storm. Additionally, basketball/volleyball courts are included as well.

Location Description:

1101 Magistrate St., Chalmette, LA 70043

Activity Progress Narrative:

Expenditures in this quarter were for Clerk of Court fees and a final payment to Gym Flooring.

Accomplishments Performance Measures

	This Report Period	Cumulative Actual Total / Expected
	Total	Total
# of Linear miles of Public	0	0/5280



	Beneficiarie	Beneficiaries - Area Benefit Census Method		
	Low	Mod	Total	Low/Mod
# of Persons	14577	12650	66442	40.98
LMI%:				40.98

Activity Locations

No Activity Locations found.

Other Funding Sources Budgeted - Detail

No Other Match Funding Sources Found

Other Funding Sources

No Other Funding Sources Found Total Other Funding Sources



ILTR - 00075 West Jefferson Medical Center-Patient Room Windows

Activitiy Category:	Activity Status:
Rehabilitation/reconstruction of public facilities	Completed
Project Number:	Project Title:
0021	Infrastructure - Long Term Community Recovery
Projected Start Date:	Projected End Date:
05/01/2012	12/31/2018
Benefit Type: Area Benefit (Census)	Completed Activity Actual End Date:
National Objective:	Responsible Organization:
Slums and Blight	Jefferson Parish

Overall Total Projected Budget from All Sources	Apr 1 thru Jun 30, 2019 N/A	To Date \$2,358,500.00
Total Budget	\$0.00	\$2,358,500.00
Total Obligated	\$0.00	\$2,358,500.00
Total Funds Drawdown	\$0.00	\$2,358,500.00
Program Funds Drawdown	\$0.00	\$2,358,500.00
Program Income Drawdown	\$0.00	\$0.00
Program Income Received	\$0.00	\$0.00
Total Funds Expended	\$0.00	\$2,358,500.00
Jefferson Parish	\$0.00	\$2,358,500.00
Most Impacted and Distressed Expended	\$0.00	\$0.00
Match Contributed	\$0.00	\$0.00

Activity Description:

Replacement of 350 patient room windows w/high strength frames & glazing to meet International Building Codes. Additionally hurricane screens will be provided to selected windows and storefront systems, upgrades to manual and automatic exterior doors to impact resistant, strengthening of skylight glazing, and associated work.

Location Description:

1101 Medical Center Drive, Marrero, LA 70072

Activity Progress Narrative:

No expenditures this quarter, only a change in DRGR Action Plan.

Accomplishments Performance Measures

This Report Period

Total

Cumulative Actual Total / Expected

Total



	Beneficiaries - Area Benefit Census Method			
	Low	Mod	Total	Low/Mod
# of Persons	51187	35534	195618	44.33
LMI%:				43.4

Activity Locations

No Activity Locations found.

Other Funding Sources Budgeted - Detail

No Other Match Funding Sources Found

Other	Funding	Sources
-------	---------	---------

FEMA Public Assistance

Total Other Funding Sources

Amount \$400,000.00

\$400,000.00





ILTR - 00076 Wall Boulevard (Willowbrook Dr.) Drainage Improvem

Activitiy Category:	Activity Status:
Rehabilitation/reconstruction of public facilities	Under Way
Project Number:	Project Title:
0021	Infrastructure - Long Term Community Recovery
Projected Start Date:	Projected End Date:
07/01/2012	09/30/2019
Benefit Type: Area Benefit (Census)	Completed Activity Actual End Date:
National Objective:	Responsible Organization:
Urgent Need	Jefferson Parish

Overall Total Projected Budget from All Sources	Apr 1 thru Jun 30, 2019 N/A	To Date \$2,363,488.44
Total Budget	\$0.00	\$2,363,488.44
Total Obligated	\$0.00	\$2,363,488.44
Total Funds Drawdown	\$0.00	\$2,363,488.44
Program Funds Drawdown	\$0.00	\$2,363,488.44
Program Income Drawdown	\$0.00	\$0.00
Program Income Received	\$0.00	\$0.00
Total Funds Expended	\$0.00	\$2,363,488.44
Jefferson Parish	\$0.00	\$2,363,488.44
Most Impacted and Distressed Expended	\$0.00	\$0.00
Match Contributed	\$0.00	\$0.00

Activity Description:

Drainage Improvements; construction of subsurface drainages, pipes, street cuts, driveway replacements, utility adjustments, street restoration. Additional funding (and performance measures) for this project comes from 26PARA3424 in the Gustav/Ike grant.

Location Description:

Wall Boulevard (Willowbrook Dr.), between Surfwood and Mt. Laurel and along Mt. Laurel between Willowbrook to Oakwood Canal, Gretna, Jefferson Parish, LA 70056

Activity Progress Narrative:

No expenditures this quarter, only an update to the Projected End Date.



Accomplishments Performance Measures

No Accomplishments Performance Measures

Beneficiaries Performance Measures

	Beneficiaries - A	Beneficiaries - Area Benefit Census Method		
	Low	Mod	Total	Low/Mod
# of Persons	229	274	1325	37.96
LMI%:				37.09

Activity Locations

No Activity Locations found.

Other Funding Sources Budgeted - Detail

No Other Match Funding Sources Found

Other Funding Sources

No Other Funding Sources Found Total Other Funding Sources



ILTR - 00083 City of Gretna Emergency Generators- Sewer Lift St

Activitiy	Category:
-----------	-----------

Construction/reconstruction of water/sewer lines or systems

Project Number:

0021

Projected Start Date:

05/05/2009

Benefit Type: Area Benefit (Census)

National Objective:

Low/Mod

Activity Status: Completed Project Title: Infrastructure - Long Term Community Recovery Projected End Date: 03/15/2012 Completed Activity Actual End Date:

Responsible Organization:

Jefferson Parish

Overall	Apr 1 thru Jun 30, 2019	To Date
Total Projected Budget from All Sources	N/A	\$212,410.00
Total Budget	\$0.00	\$212,410.00
Total Obligated	\$0.00	\$212,410.00
Total Funds Drawdown	\$0.00	\$212,410.00
Program Funds Drawdown	\$0.00	\$212,410.00
Program Income Drawdown	\$0.00	\$0.00
Program Income Received	\$0.00	\$0.00
Total Funds Expended	\$0.00	\$212,410.00
Jefferson Parish	\$0.00	\$212,410.00
Most Impacted and Distressed Expended	\$0.00	\$0.00
Match Contributed	\$0.00	\$0.00

Activity Description:

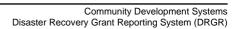
4 portable generators, generator connection plugs, concrete pads at all 11 lift stations. Other Funds include \$22,760.15 in local City of Gretna budgeted funds.

Location Description:

Lift Station #2 Intersection Oconnor and Solon Streets; Lift Station #3 intersection Stumpf and New England Ct.; Lift Station #4 intersection Smithway Dr. and Gretna Blvd.; Lift Station #5 intersection Smithway and Marie Dr.; Lift Station #6 intersection Marie Dr. and Gretna Blvd.; Lift Station #8 Mason St. between Maple St. and Cedar Ln.; Lift Station #9 intersection 35th St. and Claire Ave.; Lift Station #10 intersection 31st St. and Claire Ave.; Lift Station #11 intersection 25th St. and Rose Dr.; Lift Station #12 intersection 23rd St. and Newton St.; Lift Station #13 intersection Ocean Ave at the Railroad; Gretna, LA 70053

Activity Progress Narrative:

No expenditures this quarter, only a change in DRGR Action Plan.





Accomplishments Performance Measures

	This Report Period	Cumulative Actual Total / Expected
	Total	Total
# of public facilities	0	0/1

Beneficiaries Performance Measures

	Beneficiaries - Area Benefit Census Method			
	Low	Mod	Total	Low/Mod
# of Households	0	0	0	0
# of Persons	9287	5150	24736	58.36

LMI%:	58.36

Activity Locations

No Activity Locations found.

Other Funding Sources Budgeted - Detail

No Other Match Funding Sources Found

Other Funding Sources

No Other Funding Sources Found Total Other Funding Sources



Activitiy Category:	Activity Status:
Public services	Completed
Project Number:	Project Title:
0021	Infrastructure - Long Term Community Recovery
Projected Start Date:	Projected End Date:
03/03/2009	06/09/2010
Benefit Type: Area Benefit (Census)	Completed Activity Actual End Date:
National Objective:	Responsible Organization:
Urgent Need	Tangipahoa Parish

Overall	Apr 1 thru Jun 30, 2019	To Date
Total Projected Budget from All Sources	N/A	\$625,000.00
Total Budget	\$0.00	\$625,000.00
Total Obligated	\$0.00	\$625,000.00
Total Funds Drawdown	\$0.00	\$625,000.00
Program Funds Drawdown	\$0.00	\$625,000.00
Program Income Drawdown	\$0.00	\$0.00
Program Income Received	\$0.00	\$0.00
Total Funds Expended	\$0.00	\$625,000.00
Tangipahoa Parish	\$0.00	\$625,000.00
Most Impacted and Distressed Expended	\$0.00	\$0.00
Match Contributed	\$0.00	\$0.00

Activity Description:

Purchase ~338 radios to allow for total interoperability parish & state-wide & to maintain communications during future storms.

Location Description:

42271 South Morrison Drive, Hammond, LA 70403

Activity Progress Narrative:

No expenditures this quarter, only a change in DRGR Action Plan.

Accomplishments Performance Measures

No Accomplishments Performance Measures



	Beneficiaries - Area Benefi	Beneficiaries - Area Benefit Census Method		
	Low Mod	Total	Low/Mod	
# of Persons	27050 15174	97321	43.39	
LMI%:			43.39	

Activity Locations

No Activity Locations found.

Other Funding Sources Budgeted - Detail

No Other Match Funding Sources Found

Other Funding Sources

No Other Funding Sources Found Total Other Funding Sources





ILTR - 00090 Housing Counseling and Credit Program

Activitiy Category:	Activity Status:
Public services	Completed
Project Number:	Project Title:
0021	Infrastructure - Long Term Community Recovery
Projected Start Date:	Projected End Date:
06/08/2009	01/03/2013
Benefit Type: Area Benefit (Census)	Completed Activity Actual End Date:
National Objective:	Responsible Organization:
Low/Mod	Washington Parish

Overall	Apr 1 thru Jun 30, 2019	To Date
Total Projected Budget from All Sources	N/A	\$99,990.00
Total Budget	\$0.00	\$99,990.00
Total Obligated	\$0.00	\$99,990.00
Total Funds Drawdown	\$0.00	\$99,990.00
Program Funds Drawdown	\$0.00	\$99,990.00
Program Income Drawdown	\$0.00	\$0.00
Program Income Received	\$0.00	\$0.00
Total Funds Expended	\$0.00	\$99,990.00
Washington Parish	\$0.00	\$99,990.00
Most Impacted and Distressed Expended	\$0.00	\$0.00
Match Contributed	\$0.00	\$0.00

Activity Description:

Housing and credit counseling program

Location Description:

909 Pearl Street, Franklinton, LA 70438

Activity Progress Narrative:

No expenditures this quarter, only a change in DRGR Action Plan.

Accomplishments Performance Measures

No Accomplishments Performance Measures

	Beneficiaries	Beneficiaries - Area Benefit Census Method		
	Low	Mod	Total	Low/Mod
# of Persons	11920	8136	42134	47.60
LMI%:				47.99

Activity Locations

No Activity Locations found.

Other Funding Sources Budgeted - Detail

No Other Match Funding Sources Found

Other Funding Sources

No Other Funding Sources Found **Total Other Funding Sources**





Activitiy Category:	Activity Status:
Public services	Completed
Project Number:	Project Title:
0021	Infrastructure - Long Term Community Recovery
Projected Start Date:	Projected End Date:
03/03/2009	01/25/2010
Benefit Type: Area Benefit (Census)	Completed Activity Actual End Date:
National Objective:	Responsible Organization:
Urgent Need	Washington Parish

Overall	Apr 1 thru Jun 30, 2019	To Date
Total Projected Budget from All Sources	N/A	\$1,333,098.28
Total Budget	\$0.00	\$1,333,098.28
Total Obligated	\$0.00	\$1,333,098.28
Total Funds Drawdown	\$0.00	\$1,333,098.28
Program Funds Drawdown	\$0.00	\$1,333,098.28
Program Income Drawdown	\$0.00	\$0.00
Program Income Received	\$0.00	\$0.00
Total Funds Expended	\$0.00	\$1,333,098.28
Washington Parish	\$0.00	\$1,333,098.28
Most Impacted and Distressed Expended	\$0.00	\$0.00
Match Contributed	\$0.00	\$0.00

Activity Description:

Purchase ~563 radios to allow for total interoperability parish & state-wide & to maintain communications during future storms.

Location Description:

909 Pearl Street, Franklinton, LA 70438

Activity Progress Narrative:

No expenditures this quarter, only a change in DRGR Action Plan.

Accomplishments Performance Measures

No Accomplishments Performance Measures



	Beneficiaries - Area Benefit Census Method			
	Low	Mod	Total	Low/Mod
# of Persons	11920	8136	42134	47.60
LMI%:				47.6

Activity Locations

No Activity Locations found.

Other Funding Sources Budgeted - Detail

No Other Match Funding Sources Found

Other Funding Sources

No Other Funding Sources Found **Total Other Funding Sources**





ILTR - 00099 Water Treatment Plant Improvements

Activitiy Category:	Activity Status:
Construction/reconstruction of water/sewer lines or systems	Under Way
Project Number:	Project Title:
0021	Infrastructure - Long Term Community Recovery
Projected Start Date:	Projected End Date:
11/10/2009	12/31/2019
Benefit Type: Area Benefit (Census)	Completed Activity Actual End Date:
National Objective:	Responsible Organization:
Urgent Need	St. Bernard Parish Government

Overall	Apr 1 thru Jun 30, 2019	To Date
Total Projected Budget from All Sources	N/A	\$29,259,041.26
Total Budget	\$0.00	\$29,259,041.26
Total Obligated	\$0.00	\$29,259,041.26
Total Funds Drawdown	\$0.00	\$29,259,041.26
Program Funds Drawdown	\$0.00	\$29,259,041.26
Program Income Drawdown	\$0.00	\$0.00
Program Income Received	\$0.00	\$0.00
Total Funds Expended	\$0.00	\$29,259,041.26
St. Bernard Parish Government	\$0.00	\$29,259,041.26
Most Impacted and Distressed Expended	\$0.00	\$0.00
Match Contributed	\$0.00	\$0.00

Activity Description:

Water Treatment Plant and pump station. In the Other Funds section, \$800,000 in State funds is also included, for a total of \$2,963,491.00 in Other Funds.

Location Description:

1111 East St. Bernard Highway, Chalmette, LA 70043

Activity Progress Narrative:

No expenditures this quarter, only an update to the Projected End Date.

Accomplishments Performance Measures

	This Report Period	Cumulative Actual Total / Expected	
	Total	Total	
# of public facilities	0	0/1	



	Beneficiarie	Beneficiaries - Area Benefit Census Method		
	Low	Mod	Total	Low/Mod
# of Persons	14577	12650	66442	40.98
LMI%:				40.98

Activity Locations

No Activity Locations found.

Other Funding Sources Budgeted - Detail

No Other Match Funding Sources Found

Other Funding Sources	Amount
FEMA Public Assistance	\$2,163,491.00
Total Other Funding Sources	\$2,163,491.00



ILTR - 00102 Press Drive Landscape Project New Orleans

Activitiy Category:	Activity Status:
Rehabilitation/reconstruction of a public improvement	Completed
Project Number:	Project Title:
0021	Infrastructure - Long Term Community Recovery
Projected Start Date:	Projected End Date:
11/06/2008	09/14/2016
Benefit Type: Area Benefit (Census)	Completed Activity Actual End Date:
National Objective:	Responsible Organization:
Slums and Blight	City of New Orleans - K/R

Overall	Apr 1 thru Jun 30, 2019	To Date
Total Projected Budget from All Sources	N/A	\$231,159.69
Total Budget	\$0.00	\$231,159.69
Total Obligated	\$0.00	\$231,159.69
Total Funds Drawdown	\$0.00	\$231,159.69
Program Funds Drawdown	\$0.00	\$231,159.69
Program Income Drawdown	\$0.00	\$0.00
Program Income Received	\$0.00	\$0.00
Total Funds Expended	\$0.00	\$231,159.69
City of New Orleans - K/R	\$0.00	\$231,159.69
Most Impacted and Distressed Expended	\$0.00	\$0.00
Match Contributed	\$0.00	\$0.00

Activity Description:

Replanting in Pontchartrain Park and Gentilly Woods. Planted over 800 trees and repaired existing turf.

Location Description:

Press Drive, New Orleans, LA 70126

Activity Progress Narrative:

No expenditures this quarter, only a change in DRGR Action Plan.

	This Report Period	Cumulative Actual Total / Expected
	Total	Total
# of Linear feet of Public	0	0/9504





	Beneficiaries - A	Beneficiaries - Area Benefit Census Method		
	Low	Mod	Total	Low/Mod
# of Persons	4141	2557	14835	45.15
LMI%:				45.15

Activity Locations

No Activity Locations found.

Other Funding Sources Budgeted - Detail

No Other Match Funding Sources Found

Other Funding Sources

No Other Funding Sources Found Total Other Funding Sources



ILTR - 00132

Activitiy Category:	Activity Status:
Rehabilitation/reconstruction of public facilities	Completed
Project Number:	Project Title:
0021	Infrastructure - Long Term Community Recovery
Projected Start Date:	Projected End Date:
08/14/2009	02/10/2016
Benefit Type: Area Benefit (Census)	Completed Activity Actual End Date:
National Objective:	Responsible Organization:
Low/Mod	City of New Orleans - K/R

Overall	Apr 1 thru Jun 30, 2019	To Date
Total Projected Budget from All Sources	N/A	\$3,220,188.23
Total Budget	\$0.00	\$3,220,188.23
Total Obligated	\$0.00	\$3,220,188.23
Total Funds Drawdown	\$0.00	\$3,220,188.23
Program Funds Drawdown	\$0.00	\$3,220,188.23
Program Income Drawdown	\$0.00	\$0.00
Program Income Received	\$0.00	\$0.00
Total Funds Expended	\$0.00	\$3,220,188.23
City of New Orleans - K/R	\$0.00	\$3,220,188.23
Most Impacted and Distressed Expended	\$0.00	\$0.00
Match Contributed	\$0.00	\$0.00

Activity Description:

The project funded construction of a new library in place of the damaged one.

Location Description:

2098 Foy Street, (Gentilly) New Orleans, La. 70122

Activity Progress Narrative:

No expenditures this quarter, only a change in DRGR Action Plan.

	This Report Period	Cumulative Actual Total / Expected
	Total	Total
# of public facilities	0	0/1
# of Non-business Organizations	0	0/1



	Beneficiaries - Area Benefit Census Method			
	Low	Mod	Total	Low/Mod
# of Persons	38424	17106	93353	59.48
LMI%:				59.16

Activity Locations

No Activity Locations found.

Other Funding Sources Budgeted - Detail

No Other Match Funding Sources Found

Other Funding Sources	Amount
FEMA Public Assistance	\$2,233,390.54
Private Funds	\$644,550.00
Total Other Funding Sources	\$2,877,940.54



ILTR - 00138 St. Roch Market New Orleans

Activitiy Category:	Activity Status:
Rehabilitation/reconstruction of public facilities	Under Way
Project Number:	Project Title:
0021	Infrastructure - Long Term Community Recovery
Projected Start Date:	Projected End Date:
05/29/2012	12/31/2019
Benefit Type: Area Benefit (Census)	Completed Activity Actual End Date:
National Objective:	Responsible Organization:
Low/Mod	City of New Orleans - K/R

Overall	Apr 1 thru Jun 30, 2019	To Date
Total Projected Budget from All Sources	N/A	\$1,534,368.26
Total Budget	\$0.00	\$1,534,368.26
Total Obligated	\$0.00	\$1,534,368.26
Total Funds Drawdown	\$0.00	\$1,534,368.26
Program Funds Drawdown	\$0.00	\$1,534,368.26
Program Income Drawdown	\$0.00	\$0.00
Program Income Received	\$0.00	\$0.00
Total Funds Expended	\$0.00	\$1,534,368.26
City of New Orleans - K/R	\$0.00	\$1,534,368.26
Most Impacted and Distressed Expended	\$0.00	\$0.00
Match Contributed	\$0.00	\$0.00

Activity Description:

Improvements to market, will provide access to and economic benefit from food to the neighborhood; supplements and enhances FEMA repairs.

Location Description:

2381 St. Claude Avenue, NO, LA 70117

Activity Progress Narrative:

No expenditures this quarter, only an update to the Projected End Date.

	This Report Period	Cumulative Actual Total / Expected
	Total	Total
# of public facilities	0	0/1



	Beneficiaries - Area E	Beneficiaries - Area Benefit Census Method		
	Low	Mod	Total	Low/Mod
# of Persons	14051	5916	28456	70.17
LMI%:				70.17

Activity Locations

No Activity Locations found.

Other Funding Sources Budgeted - Detail

No Other Match Funding Sources Found

Other Funding Sources	Amount
FEMA Public Assistance	\$1,225,087.08
Total Other Funding Sources	\$1,225,087.08



ILTR - 00141

Activitiy Category:	Activity Status:
Rehabilitation/reconstruction of a public improvement	Completed
Project Number:	Project Title:
0021	Infrastructure - Long Term Community Recovery
Projected Start Date:	Projected End Date:
02/26/2009	06/27/2016
Benefit Type: Area Benefit (Census)	Completed Activity Actual End Date:
National Objective:	Responsible Organization:
Low/Mod	City of New Orleans - K/R

Overall	Apr 1 thru Jun 30, 2019	To Date
Total Projected Budget from All Sources	N/A	\$4,195,000.00
Total Budget	\$0.00	\$4,195,000.00
Total Obligated	\$0.00	\$4,195,000.00
Total Funds Drawdown	\$0.00	\$4,195,000.00
Program Funds Drawdown	\$0.00	\$4,195,000.00
Program Income Drawdown	\$0.00	\$0.00
Program Income Received	\$0.00	\$0.00
Total Funds Expended	\$0.00	\$4,195,000.00
City of New Orleans - K/R	\$0.00	\$4,195,000.00
Most Impacted and Distressed Expended	\$0.00	\$0.00
Match Contributed	\$0.00	\$0.00

Activity Description:

The project funded improvements to the park facilities, including the creation of a multi-use field and a new parking lot.

Location Description:

5601 Read Boulevard New Orleans, La. 70127

Activity Progress Narrative:

No expenditures this quarter, only a change in DRGR Action Plan.

	This Report Period	Cumulative Actual Total / Expected
	Total	Total
# of Linear feet of Public	0	0/5000



	Beneficiaries	Beneficiaries - Area Benefit Census Method		k
	Low	Mod	Total	Low/Mod
# of Persons	175621	79523	467013	54.63
LMI%:				54.63

Activity Locations

No Activity Locations found.

Other Funding Sources Budgeted - Detail

No Other Match Funding Sources Found

Other Funding Sources

No Other Funding Sources Found Total Other Funding Sources



ILTR - 00152 Oretha C. Haley Commercial Corridor Revitalization

Activitiy Category:

Rehabilitation/reconstruction of other non-residential

Project Number:

0021

Projected Start Date: 10/05/2009

Benefit Type: Area Benefit (Census)

National Objective: Slums and Blight

Activity Status: Completed Project Title: Infrastructure - Long Term Community Recovery Projected End Date: 04/05/2016 Completed Activity Actual End Date:

Responsible Organization: City of New Orleans - K/R

Overall	Apr 1 thru Jun 30, 2019	To Date
Total Projected Budget from All Sources	N/A \$0.00	\$3,075,000.00
Total Budget Total Obligated	\$0.00	\$3,075,000.00 \$3,075,000.00
Total Funds Drawdown	\$0.00	\$3,075,000.00
Program Funds Drawdown	\$0.00	\$3,075,000.00
Program Income Drawdown	\$0.00	\$0.00
Program Income Received	\$0.00	\$0.00
Total Funds Expended	\$0.00	\$3,075,000.00
City of New Orleans - K/R	\$0.00	\$3,075,000.00
Most Impacted and Distressed Expended	\$0.00	\$0.00
Match Contributed	\$0.00	\$0.00

Activity Description:

Streetscape to benefit OCHaley area, as well as extending along Broad Street in New Orleans.

Location Description:

1349 Poydras Street New Orleans, LA 70112

Activity Progress Narrative:

No expenditures this quarter, only a change in DRGR Action Plan.

	This Report Period	Cumulative Actual Total / Expected
	Total	Total
# of buildings (non-residential)	0	0/5



	Beneficiari	Beneficiaries - Area Benefit Census Method		
	Low	Mod	Total	Low/Mod
# of Persons	4588	1338	8014	73.95
LMI%:				73.95

Activity Locations

No Activity Locations found.

Other Funding Sources Budgeted - Detail

No Other Match Funding Sources Found

Other Funding Sources

No Other Funding Sources Found Total Other Funding Sources



Activitiy Category:	Activity Status:
Rehabilitation/reconstruction of a public improvement	Completed
Project Number:	Project Title:
0021	Infrastructure - Long Term Community Recovery
Projected Start Date:	Projected End Date:
06/16/2009	09/25/2018
Benefit Type: Area Benefit (Census)	Completed Activity Actual End Date:
National Objective:	Responsible Organization:
Slums and Blight	Jefferson Parish

Overall	Apr 1 thru Jun 30, 2019	To Date
Total Projected Budget from All Sources	N/A	\$3,486,815.83
Total Budget	\$0.00	\$3,486,815.83
Total Obligated	\$0.00	\$3,486,815.83
Total Funds Drawdown	\$0.00	\$3,486,815.83
Program Funds Drawdown	\$0.00	\$3,486,815.83
Program Income Drawdown	\$0.00	\$0.00
Program Income Received	\$0.00	\$0.00
Total Funds Expended	\$0.00	\$3,486,815.83
Jefferson Parish	\$0.00	\$3,486,815.83
Most Impacted and Distressed Expended	\$0.00	\$0.00
Match Contributed	\$0.00	\$0.00

Activity Description:

Improvements to drainage

Location Description:

W. Metairie Ave. & Canal #5, Cross Canal, Earhart Expwy, Jefferson , LA 70123

Activity Progress Narrative:

No expenditures this quarter. Activity status changed to completed.

	This Report Period	Cumulative Actual Total / Expected
	Total	Total
# of Linear feet of Public	0	0/600



	Beneficiaries	Beneficiaries - Area Benefit Census Method		
	Low	Mod	Total	Low/Mod
# of Persons	1817	1861	6695	54.94
LMI%:				32.71

Activity Locations

No Activity Locations found.

Other Funding Sources Budgeted - Detail

No Other Match Funding Sources Found

Other Funding Sources	Amount
Private Funds	\$640,000.00
Total Other Funding Sources	\$640,000.00



ILTR - 00164

Robert E. Smith Library Project

Activitiy Category:	Activity Status:
Rehabilitation/reconstruction of public facilities	Under Way
Project Number:	Project Title:
0021	Infrastructure - Long Term Community Recovery
Projected Start Date:	Projected End Date:
07/16/2009	12/31/2019
Benefit Type: Area Benefit (Census)	Completed Activity Actual End Date:
National Objective:	Responsible Organization:
Slums and Blight	City of New Orleans - K/R

Overall	Apr 1 thru Jun 30, 2019	To Date
Total Projected Budget from All Sources	N/A	\$1,670,654.98
Total Budget	\$0.00	\$1,670,654.98
Total Obligated	\$0.00	\$1,670,654.98
Total Funds Drawdown	\$0.00	\$1,670,654.98
Program Funds Drawdown	\$0.00	\$1,670,654.98
Program Income Drawdown	\$0.00	\$0.00
Program Income Received	\$0.00	\$0.00
Total Funds Expended	\$0.00	\$1,670,654.98
City of New Orleans - K/R	\$0.00	\$1,670,654.98
Most Impacted and Distressed Expended	\$0.00	\$0.00
Match Contributed	\$0.00	\$0.00

Activity Description:

Construction of a new library to benefit Lakeview neighborhood.

Location Description:

6301 Canal Blvd. New Orleans, LA 70124

Activity Progress Narrative:

No expenditures this quarter, only an update to the Projected End Date.

	This Report Period	Cumulative Actual Total / Expected		
	Total	Total		
# of public facilities	0	0/1		
# of Non-business Organizations	0	0/1		



	Beneficiaries -	Beneficiaries - Area Benefit Census Method		
	Low	Mod	Total	Low/Mod
# of Persons	11413	5965	45526	38.17
LMI%:				38.17

Activity Locations

No Activity Locations found.

Other Funding Sources Budgeted - Detail

No Other Match Funding Sources Found

Other Funding Sources	Amount
FEMA Public Assistance	\$2,148,013.75
Private Funds	\$714,217.00
Total Other Funding Sources	\$2,862,230.75



Activitiy Category:	Activity Status:
Acquisition - general	Under Way
Project Number:	Project Title:
0021	Infrastructure - Long Term Community Recovery
Projected Start Date:	Projected End Date:
05/15/2009	06/30/2019
Benefit Type: Area Benefit (Census)	Completed Activity Actual End Date:
National Objective:	Responsible Organization:
Urgent Need	City of New Orleans - K/R

Overall	Apr 1 thru Jun 30, 2019	To Date
Total Projected Budget from All Sources	N/A	\$16,593,720.52
Total Budget	\$0.00	\$16,593,720.52
Total Obligated	\$0.00	\$16,593,720.52
Total Funds Drawdown	\$0.00	\$16,593,720.52
Program Funds Drawdown	\$0.00	\$16,593,720.52
Program Income Drawdown	\$0.00	\$0.00
Program Income Received	\$0.00	\$0.00
Total Funds Expended	\$0.00	\$16,593,720.52
City of New Orleans - K/R	\$0.00	\$16,593,720.52
Most Impacted and Distressed Expended	\$0.00	\$0.00
Match Contributed	\$0.00	\$0.00

Activity Description:

The funding provided for the acquisition of Methodist Hospital, Lakeland Hospital and the Surgical Center in New Orleans, all a part of the Methodist Hospital Campus.

Location Description:

5620 Read Boulevard New Orleans, La.

Activity Progress Narrative:

No expenditures this quarter, only an update to the Projected End Date.

	This Report Period	Cumulative Actual Total / Expected	
	Total	Total	
# of Parcels acquired voluntarily	0	0/1	





	Beneficiaries	Beneficiaries - Area Benefit Census Method		
	Low	Mod	Total	Low/Mod
# of Persons	175621	79523	467013	54.63
LMI%:				54.63

Activity Locations

No Activity Locations found.

Other Funding Sources Budgeted - Detail

No Other Match Funding Sources Found

Other Funding Sources

No Other Funding Sources Found Total Other Funding Sources



ILTR - 00167B Methodist Hospital Acq. and Develop. - Public Fac.

Activitiy Category:	Activity Status:
Rehabilitation/reconstruction of public facilities	Under Way
Project Number:	Project Title:
0021	Infrastructure - Long Term Community Recovery
Projected Start Date:	Projected End Date:
05/15/2009	06/30/2019
Benefit Type: Area Benefit (Census)	Completed Activity Actual End Date:
National Objective:	Responsible Organization:
Urgent Need	City of New Orleans - K/R

Overall Total Projected Budget from All Sources	Apr 1 thru Jun 30, 2019 N/A	To Date \$20,116,033.44
Total Budget	\$0.00	\$20,116,033.44
Total Obligated	\$0.00	\$20,116,033.44
Total Funds Drawdown	\$0.00	\$20,116,033.44
Program Funds Drawdown	\$0.00	\$20,116,033.44
Program Income Drawdown	\$0.00	\$0.00
Program Income Received	\$0.00	\$0.00
Total Funds Expended	\$0.00	\$20,116,033.38
City of New Orleans - K/R	\$0.00	\$20,116,033.38
Most Impacted and Distressed Expended	\$0.00	\$0.00
Match Contributed	\$0.00	\$0.00

Activity Description:


This activity is Phase II (Methodist Hospital Campus Master Planning and Programming, Feasibility Assessment, Staffing, and Professional Services), Phase IV (Design and construction of a Primary Care and Inpatient Facility on the Methodist Hospital Campus), and Phase V (Development of an Inpatient Facility on the Methodist Hospital Campus) of the Methodist Hospital project. Other funds being contributed (besides the FEMA - HMGP and other Private funds), includes \$15,120,000 in Louisiana Capital Outlay and \$96,770,737.19 in Other Federal funds.

Location Description:

5620 Read Boulevard New Orleans, La.

Activity Progress Narrative:

No expenditures this quarter, only an update to the Projected End Date.





Accomplishments Performance Measures

	This Report Period	Cumulative Actual Total / Expected
	Total	Total
# of public facilities	0	0/1

Beneficiaries Performance Measures

	Beneficiarie	Beneficiaries - Area Benefit Census Method			
	Low	Mod	Total	Low/Mod	
# of Persons	175621	79523	467013	54.63	

LMI%:	54.63

Activity Locations

No Activity Locations found.

Other Funding Sources Budgeted - Detail

No Other Match Funding Sources Found

Other Funding Sources	Amount
HMGP	\$10,162,103.84
Private Funds	\$12,043,636.00
Total Other Funding Sources	\$22,205,739.84



ILTR - 00167C Methodist Hospital Acq. and Dev. - Public Services

Activitiy Category:	Activity Status:
Public services	Under Way
Project Number:	Project Title:
0021	Infrastructure - Long Term Community Recovery
Projected Start Date:	Projected End Date:
05/15/2009	06/30/2019
Benefit Type: Area Benefit (Census)	Completed Activity Actual End Date:
National Objective:	Responsible Organization:
Urgent Need	City of New Orleans - K/R

Overall	Apr 1 thru Jun 30, 2019	To Date
Total Projected Budget from All Sources	N/A	\$15,092,979.09
Total Budget	\$0.00	\$15,092,979.09
Total Obligated	\$0.00	\$15,092,979.09
Total Funds Drawdown	\$0.00	\$15,092,979.09
Program Funds Drawdown	\$0.00	\$15,092,979.09
Program Income Drawdown	\$0.00	\$0.00
Program Income Received	\$0.00	\$0.00
Total Funds Expended	\$0.00	\$15,092,979.09
City of New Orleans - K/R	\$0.00	\$15,092,979.09
Most Impacted and Distressed Expended	\$0.00	\$0.00
Match Contributed	\$0.00	\$0.00

Activity Description:

This activity is Phase III - creation and operation for one year of Temporary Urgent Care Facility located at 5640 Read Boulevard immediately adjacent to the Methodist Hospital Campus.

Location Description:

5640 Read Boulevard New Orleans, La.

Activity Progress Narrative:

No expenditures this quarter, only an update to the Projected End Date.

Accomplishments Performance Measures



	This F	This Report Period		Cumulative A	Cumulative Actual Total / Expected		
	Low	Mod	Total	Low	Mod	Total	Low/Mod%
# of Cases opened	0	0	0	0/0	0/0	0/6500	0.00
# of Cases closed	0	0	0	0/0	0/0	0/6500	0.00

	Beneficiaries - Area Benefit Census			
	Low	Low Mod		
# of Persons	175621	79523	467013	54.63
LMI%:				54.63

Activity Locations

No Activity Locations found.

Other Funding Sources Budgeted - Detail

No Other Match Funding Sources Found

Other Funding Sources

No Other Funding Sources Found Total Other Funding Sources



ILTR - 00173 Revitalization of Old Arabi

Activitiy Category:

Rehabilitation/reconstruction of a public improvement

Project Number:

0021

Projected Start Date:

11/01/2011

Benefit Type: Area Benefit (Census)

National Objective:

Urgent Need

Activity Status: Under Way Project Title: Infrastructure - Long Term Community Recovery Projected End Date: 12/31/2020 Completed Activity Actual End Date:

Responsible Organization: St. Bernard Parish Government

Overall	Apr 1 thru Jun 30, 2019	To Date
Total Projected Budget from All Sources	N/A	\$3,050,000.00
Total Budget	\$0.00	\$3,050,000.00
Total Obligated	\$0.00	\$3,050,000.00
Total Funds Drawdown	\$7,520.56	\$1,172,288.93
Program Funds Drawdown	\$7,520.56	\$1,172,288.93
Program Income Drawdown	\$0.00	\$0.00
Program Income Received	\$0.00	\$0.00
Total Funds Expended	\$7,520.56	\$1,172,288.93
St. Bernard Parish Government	\$7,520.56	\$1,172,288.93
Most Impacted and Distressed Expended	\$0.00	\$0.00
Match Contributed	\$0.00	\$0.00

Activity Description:

The intent of this project is to provide a revitalization plan for the continued recovery and redevelopment of Old Arabi and to proceed with improvement projects identified in the St. Bernard Parish Planning report. In addition, this project will fund the land acquisition and survey of property at the entrance of Old Arabi.

Location Description:

St. Claude Avenue commercial corrdior and Friscoville Street in St. Bernard Parish, LA, 70043

Activity Progress Narrative:

Expenditures in this quarter were for project management and clerical work for Old Arabi Planning and Streetscape Improvements.

	This Report Period	Cumulative Actual Total / Expected
	Total	Total
# of Linear feet of Public	0	0/4000



	Beneficiarie	Beneficiaries - Area Benefit Census Method			
	Low	Mod	Total	Low/Mod	
# of Persons	706	560	5597	22.62	
LMI%:				22.62	

Activity Locations

No Activity Locations found.

Other Funding Sources Budgeted - Detail

No Other Match Funding Sources Found

Other Funding Sources

No Other Funding Sources Found Total Other Funding Sources



Activitiy Category:	Activity Status:	
Clearance and Demolition	Under Way	
Project Number:	Project Title:	
0021	Infrastructure - Long Term Community Recovery	
Projected Start Date:	Projected End Date:	
08/24/2009	12/31/2019	
Benefit Type: Area Benefit (Census)	Completed Activity Actual End Date:	
National Objective:	Responsible Organization:	
Slums and Blight	City of New Orleans - K/R	

Overall	Apr 1 thru Jun 30, 2019	To Date
Total Projected Budget from All Sources	N/A	\$8,022,937.85
Total Budget	\$0.00	\$8,022,937.85
Total Obligated	\$0.00	\$8,022,937.85
Total Funds Drawdown	\$70,453.90	\$7,063,653.03
Program Funds Drawdown	\$70,453.90	\$7,063,653.03
Program Income Drawdown	\$0.00	\$0.00
Program Income Received	\$0.00	\$0.00
Total Funds Expended	\$70,453.90	\$7,063,653.03
City of New Orleans - K/R	\$70,453.90	\$7,063,653.03
Most Impacted and Distressed Expended	\$0.00	\$0.00
Match Contributed	\$0.00	\$0.00

Activity Description:

Demolish approximately 400 vacant blighted commercial and residential properties that have been identified for demolition within the City of New Orleans' Housing Opportunity Zones and along the most highly traveled commercial corridors of New Orleans.

Location Description:

Approximately 50 commercial corridors and specified Housing Opportunity Zones throughout the City of New Orleans, LA

Activity Progress Narrative:

Expenditures in this quarter were for DRC Emergency Services and Hamp's Enterprises/Advance Environmental consulting.

	This Report Period	Cumulative Actual Total / Expected
	Total	Total
# of Properties	0	0/400
# of buildings (non-residential)	0	0/400



	Beneficiaries	Beneficiaries - Area Benefit Census Method		k
	Low	Mod	Total	Low/Mod
# of Persons	175621	79523	467013	54.63
LMI%:				54.63

Activity Locations

No Activity Locations found.

Other Funding Sources Budgeted - Detail

No Other Match Funding Sources Found

Other Funding Sources

No Other Funding Sources Found Total Other Funding Sources



ILTR - 00205S St. Claude Ave. Commercial Corridor Revitalization

Activitiy Category:

Rehabilitation/reconstruction of other non-residential

Project Number:

0021

Projected Start Date:

05/11/2010

Benefit Type: Area Benefit (Census)

National Objective:

Slums and Blight

Activity Status: Completed Project Title: Infrastructure - Long Term Community Recovery Projected End Date: 07/16/2010 Completed Activity Actual End Date:

Responsible Organization:

City of New Orleans - K/R

Overall	Apr 1 thru Jun 30, 2019	To Date
Total Projected Budget from All Sources	N/A	\$1,500,000.00
Total Budget	\$0.00	\$1,500,000.00
Total Obligated	\$0.00	\$1,500,000.00
Total Funds Drawdown	\$0.00	\$1,500,000.00
Program Funds Drawdown	\$0.00	\$1,500,000.00
Program Income Drawdown	\$0.00	\$0.00
Program Income Received	\$0.00	\$0.00
Total Funds Expended	\$0.00	\$1,500,000.00
City of New Orleans - K/R	\$0.00	\$1,500,000.00
Most Impacted and Distressed Expended	\$0.00	\$0.00
Match Contributed	\$0.00	\$0.00

Activity Description:

The project funded the acquisition and either clearing or rehabilitation of commercial and residential property in the St. Claude area of New Orleans. One organization that has received funding is the Healing Center in New Orleans.

Location Description:

St. Claude Avenue, bounded by Elysian Fields and Delery Street, including all properties within one block of St. Claude Avenue. Additionally, the project footprint includes North Claiborne Avenue - from Tennessee Street to Delery Street in the Lower 9th Ward. Healing Center address; 2372 St. Claude Ave., New Orleans, LA 70117

Activity Progress Narrative:

No expenditures this quarter, only a change in DRGR Action Plan.





Accomplishments Performance Measures

	This Report Period	Cumulative Actual Total / Expected
	Total	Total
# of buildings (non-residential)	0	0/1
# of Businesses	0	0/9
# of Non-business Organizations	0	0/5

Beneficiaries Performance Measures

	Beneficiaries - Area Benefit Census Method		t l	
	Low	Mod	Total	Low/Mod
# of Persons	15387	6742	32021	69.11
LMI%:				69.11

Activity Locations

No Activity Locations found.

Other Funding Sources Budgeted - Detail

No Other Match Funding Sources Found

Other Funding Sources

No Other Funding Sources Found Total Other Funding Sources



ILTR - 00248 Public Greenspace Tree Replacement Phase II

Activitiy Category:	Activity Status:
Rehabilitation/reconstruction of a public improvement	Completed
Project Number:	Project Title:
0021	Infrastructure - Long Term Community Recovery
Projected Start Date:	Projected End Date:
08/16/2010	05/04/2017
Benefit Type:	Completed Activity Actual End Date:
Area Benefit (Census)	05/04/2017
National Objective:	Responsible Organization:
Slums and Blight	City of New Orleans - K/R

Overall	Apr 1 thru Jun 30, 2019	To Date
Total Projected Budget from All Sources	N/A	\$1,250,030.38
Total Budget	\$0.00	\$1,250,030.38
Total Obligated	\$0.00	\$1,250,030.38
Total Funds Drawdown	\$0.00	\$1,250,030.38
Program Funds Drawdown	\$0.00	\$1,250,030.38
Program Income Drawdown	\$0.00	\$0.00
Program Income Received	\$0.00	\$0.00
Total Funds Expended	\$0.00	\$1,250,030.38
City of New Orleans - K/R	\$0.00	\$1,250,030.38
Most Impacted and Distressed Expended	\$0.00	\$0.00
Match Contributed	\$0.00	\$0.00

Activity Description:

This project will fund the planting of approximately 1,520 trees, turf refurbishment, arboreal care for 212 trees, 19,200 square feet of walking path restoration and ornamental planting beds consisting of 4,471 shrubs and 41,188 ground covers along the neutral grounds and rights-of-way of strategic corridors and in parks throughout the City of New Orleans.

Location Description:

Alcee Fortier Blvd. (Canal to Dwyer); Almonaster Blvd. (Franklin to Law); Bundy Rd. (I-10 to Chef Menteur); Canal Street (Claiborne to Carrollton); Carrollton Avenue (Claiborne to Orleans Avenue); Desaix Boulevard (Moss to Gentilly); Earhart Boulevard (Hamilton St. to Broadway); Esplanade Avenue (from Moss to Rampart); Jefferson Avenue (Claiborne to Tonti); Higgans Boulevard (Almonaster to Alvar); Holiday Drive (Gen. DeGaulle to Gen. Meyer); Mayo Dr. (I-10 to Dwyer); Orleans Avenue (City Park Avenue to Claiborne); Pontchartrain Park Golf Course; Poydras Street (from S. Peters Street to the I-10 overpass), New Orleans, LA

Activity Progress Narrative:

No expenditures this quarter. Activity status changed to completed.



Accomplishments Performance Measures

	This Report Period	Cumulative Actual Total / Expected
	Total	Total
# of Linear feet of Public	0	0/5000

Beneficiaries Performance Measures

	Beneficiaries - Area Benefit Census Method			
	Low	Mod	Total	Low/Mod
# of Persons	76614	34749	188569	59.06

LMI%:	59.06
-------	-------

Activity Locations

No Activity Locations found.

Other Funding Sources Budgeted - Detail

No Other Match Funding Sources Found

Other Funding Sources

No Other Funding Sources Found Total Other Funding Sources



Activitiy Category:	Activity Status:
Public services	Completed
Project Number:	Project Title:
0021	Infrastructure - Long Term Community Recovery
Projected Start Date:	Projected End Date:
09/21/2010	09/15/2015
Benefit Type: Area Benefit (Census)	Completed Activity Actual End Date:
National Objective:	Responsible Organization:
Low/Mod	City of New Orleans - K/R

Overall	Apr 1 thru Jun 30, 2019	To Date
Total Projected Budget from All Sources	N/A	\$164,883.62
Total Budget	\$0.00	\$164,883.62
Total Obligated	\$0.00	\$164,883.62
Total Funds Drawdown	\$0.00	\$164,883.62
Program Funds Drawdown	\$0.00	\$164,883.62
Program Income Drawdown	\$0.00	\$0.00
Program Income Received	\$0.00	\$0.00
Total Funds Expended	\$0.00	\$164,883.62
City of New Orleans - K/R	\$0.00	\$164,883.62
Most Impacted and Distressed Expended	\$0.00	\$0.00
Match Contributed	\$0.00	\$0.00

Activity Description:

This project will fund the operations costs and purchase books, equipment and furnishings for a neighborhood/storefront library in Central City, New Orleans.

Location Description:

2405 Jackson Avenue New Orleans, LA 70113

Activity Progress Narrative:

No expenditures this quarter, only a change in DRGR Action Plan.

Accomplishments Performance Measures



	Beneficiaries - Area Benefit Census Method		ł	
	Low	Mod	Total	Low/Mod
# of Persons	19334	5189	31992	76.65
LMI%:				76.65

Activity Locations

No Activity Locations found.

Other Funding Sources Budgeted - Detail

No Other Match Funding Sources Found

Other Funding Sources

No Other Funding Sources Found **Total Other Funding Sources**





ILTR - 00260 Street Light Repairs

Activitiy Category:	Activity Status:
Construction/reconstruction of streets	Under Way
Project Number:	Project Title:
0021	Infrastructure - Long Term Community Recovery
Projected Start Date:	Projected End Date:
12/23/2010	12/31/2019
Benefit Type: Area Benefit (Census)	Completed Activity Actual End Date:
National Objective:	Responsible Organization:
Low/Mod	City of New Orleans - K/R

Overall	Apr 1 thru Jun 30, 2019	To Date
Total Projected Budget from All Sources	N/A	\$22,036,022.60
Total Budget	\$0.00	\$22,036,022.60
Total Obligated	\$0.00	\$22,036,022.60
Total Funds Drawdown	\$0.00	\$22,036,022.60
Program Funds Drawdown	\$0.00	\$22,036,022.60
Program Income Drawdown	\$0.00	\$0.00
Program Income Received	\$0.00	\$0.00
Total Funds Expended	\$0.00	\$22,036,022.60
City of New Orleans - K/R	\$0.00	\$22,036,022.60
Most Impacted and Distressed Expended	\$0.00	\$0.00
Match Contributed	\$0.00	\$0.00

Activity Description:

This project reimburses the City of New Orleans for repairs and replacements of wirings and light fixtures for the streetlights spread throughout the city. In addition, this activity includes project management services.

Location Description:

New Orleans, citywide

Activity Progress Narrative:

No expenditures this quarter, only an update to the Projected End Date.

	This Report Period	Cumulative Actual Total / Expected
	Total	Total
# of Linear feet of Public	0	0/894538



	Beneficiaries	Beneficiaries - Area Benefit Census Method		k
	Low	Mod	Total	Low/Mod
# of Persons	175621	79523	467013	54.63
LMI%:				54.63

Activity Locations

No Activity Locations found.

Other Funding Sources Budgeted - Detail

No Other Match Funding Sources Found

Other Funding Sources

No Other Funding Sources Found Total Other Funding Sources



ILTR - 00267 NORA D-CDBG Administration and Project Delivery

Activitiy Category:	Activity Status:
Administration	Under Way
Project Number:	Project Title:
0021	Infrastructure - Long Term Community Recovery
Projected Start Date:	Projected End Date:
08/03/2011	12/31/2019
Benefit Type: N/A	Completed Activity Actual End Date:
National Objective:	Responsible Organization:
N/A	City of New Orleans - K/R

Overall Total Projected Budget from All Sources	Apr 1 thru Jun 30, 2019 N/A	To Date \$2,112,062.58
Total Budget	\$0.00	\$2,112,062.58
Total Obligated Total Funds Drawdown	\$0.00 \$52,501.13	\$2,112,062.58 \$2,001,223.19
Program Funds Drawdown	\$52,501.13	\$2,001,223.19
Program Income Drawdown Program Income Received	\$0.00 \$0.00	\$0.00 \$0.00
Total Funds Expended	\$52,501.13	\$0.00 \$2,001,223.19
City of New Orleans - K/R	\$52,501.13	\$2,001,223.19
Most Impacted and Distressed Expended Match Contributed	\$0.00 \$0.00	\$0.00 \$0.00

Activity Description:

This project covers costs of the New Orleans Redevelopment Authority (NORA) for project designs, implementation, staff time and administrative costs associated with administration of the Disaster CDBG funding and delivery.

Location Description:

1340 Poydras Street, New Orleans, LA 70112

Activity Progress Narrative:

Expenditures in this quarter were for delivery and administrative costs associated with OC Haley Ave., Commercial Corridor, St. Claude Commercial Corridor and Gentilly Woods Commercial Corridor.

Accomplishments Performance Measures



No Beneficiaries Performance Measures found.

Activity Locations

No Activity Locations found.

Other Funding Sources Budgeted - Detail

No Other Match Funding Sources Found

Other Funding Sources No Other Funding Sources Found Total Other Funding Sources



ILTR - 00271 Public Facilities Environ. Testing & Remediation

Activitiy Category:	Activity Status:
Clearance and Demolition	Under Way
Project Number:	Project Title:
0021	Infrastructure - Long Term Community Recovery
Projected Start Date:	Projected End Date:
10/21/2011	12/31/2019
Benefit Type: Area Benefit (Census)	Completed Activity Actual End Date:
National Objective:	Responsible Organization:
Low/Mod	City of New Orleans - K/R

Overall	Apr 1 thru Jun 30, 2019	To Date
Total Projected Budget from All Sources	N/A	\$2,958,365.04
Total Budget	\$0.00	\$2,958,365.04
Total Obligated	\$0.00	\$2,958,365.04
Total Funds Drawdown	\$145,021.98	\$2,647,738.87
Program Funds Drawdown	\$145,021.98	\$2,647,738.87
Program Income Drawdown	\$0.00	\$0.00
Program Income Received	\$0.00	\$0.00
Total Funds Expended	\$145,021.98	\$2,647,738.87
City of New Orleans - K/R	\$145,021.98	\$2,647,738.87
Most Impacted and Distressed Expended	\$0.00	\$0.00
Match Contributed	\$0.00	\$0.00

Activity Description:

This project will use funds for environmental testing and contaminant remediation for parks and playgrounds throughout the city of New Orleans, as well as for public facility recovery project with insufficient funding for these purposes.

Location Description:

Palmer Park, S. Claiborne @ S. Carrollton, New Orleans, LA 70118; Evans Playground, 5100 LaSalle St., New Orleans, LA 70115; Danneel Playground 5501 St. Charles Ave., New Orleans 70115; Taylor Playground 3101 Washington Ave., New Orleans, LA 70125; Burke Playground, 2524 Annunciation St., New Orleans, LA 70130; Annunciation Playground, 800 Race St., New Orleans, LA 70130; Van McMurray Playground, 2000 Phillip St., New Orleans, LA 70113; A.L. Davis Playground, 2600 LaSalle St., New Orleans, LA 70113; Hunterfield Playground, 1600 N. Claiborne Ave., New Orleans, LA 70116; Treme Center Playground, 1400 St. Phillip St., New Orleans, LA 70116; Lemann II Playground, 1600 Lafitte St., New Orleans, LA 70112; Easton Playground 600 N. Lopez St., New Orleans 70119; Stallings Center Playground, 1900 Desire St., New Orleans, LA 70117; Sam Bonart Playground, Forstall & Marias St., New Orleans, LA 70117; Village De L'est Playground, 13512 Granville St., New Orleans, LA 70129

Activity Progress Narrative:

Expenditures this quarter were for demolition services at NOFD Headquarters (Big Yellow).



Accomplishments Performance Measures

	This Report Period	Cumulative Actual Total / Expected
	Total	Total
# of Properties	0	2/18

Beneficiaries Performance Measures

	Beneficiaries - Area Benefit Census Method			
	Low	Mod	Total	Low/Mod
# of Persons	175621	79523	467013	54.63
LMI%:				54.63

Activity Locations

No Activity Locations found.

Other Funding Sources Budgeted - Detail

No Other Match Funding Sources Found

Other Funding Sources

No Other Funding Sources Found Total Other Funding Sources



Activitiy Category:	Activity Status:
Rehabilitation/reconstruction of a public improvement	Completed
Project Number:	Project Title:
0021	Infrastructure - Long Term Community Recovery
Projected Start Date:	Projected End Date:
12/06/2011	05/05/2016
Benefit Type: Area Benefit (Census)	Completed Activity Actual End Date:
National Objective:	Responsible Organization:
Low/Mod	City of New Orleans - K/R

Overall Total Projected Budget from All Sources	Apr 1 thru Jun 30, 2019 N/A	To Date \$3,328,672.55
Total Budget	\$0.00	\$3,328,672.55
Total Obligated	\$0.00	\$3,328,672.55
Total Funds Drawdown	\$0.00	\$3,328,672.55
Program Funds Drawdown	\$0.00	\$3,328,672.55
Program Income Drawdown	\$0.00	\$0.00
Program Income Received	\$0.00	\$0.00
Total Funds Expended	\$0.00	\$3,328,672.55
City of New Orleans - K/R	\$0.00	\$3,328,672.55
Most Impacted and Distressed Expended	\$0.00	\$0.00
Match Contributed	\$0.00	\$0.00

Activity Description:

This project undertakes infrastructure improvements to facilitate the development of the new University Medical Center (UMC). This includes site clearance, drainage improvements, ATT fiber relocation, sewer improvements, utility connections, and street improvements in the footprint of the UMC..

Location Description:

UMC footprint bounded by Canal Street, South Claiborne Avenue, Tulane Avenue and South Galvez Street, New Orleans, 70112

Activity Progress Narrative:

No expenditures this quarter, only a change in DRGR Action Plan.

Accomplishments Performance Measures

This Report Period Total Cumulative Actual Total / Expected Total



	Beneficiarie	Beneficiaries - Area Benefit Census Method		
	Low	Mod	Total	Low/Mod
# of Persons	175621	79523	467013	54.63
LMI%:				54.63

Activity Locations

No Activity Locations found.

Other Funding Sources Budgeted - Detail

No Other Match Funding Sources Found

Other Funding Sources

No Other Funding Sources Found Total Other Funding Sources





ILTR - 00275 - UN Iberville Soft Second Mortgage - UN

Activitiy Category: Rehabilitation/reconstruction of residential structures Project Number: 0021 Projected Start Date: 12/19/2011 Benefit Type: Direct Benefit (Households) National Objective:

Urgent Need

Activity Status: Under Way Project Title: Infrastructure - Long Term Community Recovery Projected End Date: 12/31/2019 Completed Activity Actual End Date:

Responsible Organization: City of New Orleans - K/R

Overall	Apr 1 thru Jun 30, 2019	To Date
Total Projected Budget from All Sources	N/A	\$980,000.00
Total Budget	\$0.00	\$980,000.00
Total Obligated	\$0.00	\$980,000.00
Total Funds Drawdown	\$60,000.00	\$168,500.00
Program Funds Drawdown	\$60,000.00	\$168,500.00
Program Income Drawdown	\$0.00	\$0.00
Program Income Received	\$0.00	\$0.00
Total Funds Expended	\$60,000.00	\$193,500.00
City of New Orleans - K/R	\$60,000.00	\$193,500.00
Most Impacted and Distressed Expended	\$0.00	\$0.00
Match Contributed	\$0.00	\$0.00

Activity Description:

See Activity Description for ILTR - 00275 - LMI.

Location Description:

Area bounded by Broad Street to the north, Rampart Street to the south, St. Bernard Avenue to the ast and Tulane Avenue to the west, New Orleans, LA 70112

Activity Progress Narrative:

Expenditures this quarter were for reimbursement to complete purchase of property.

Accomplishments Performance Measures

	This Report Period	Cumulative Actual Total / Expected
	Total	Total
# of Properties	0	1/16



	This Report Period	Cumulative Actual Total / Expected
	Total	Total
# of Housing Units	0	1/16
# of Singlefamily Units	0	1/16

	Th	nis Report Perio	d	Cumulati	ve Actual Total	/ Expected	
	Low	Mod	Total	Low	Mod	Total	Low/Mod
# of Households	0	0	0	0/0	0/0	1/16	0.00
# Owner Households	0	0	0	0/0	0/0	1/16	0.00

Activity Locations

No Activity Locations found.

Other Funding Sources Budgeted - Detail

No Other Match Funding Sources Found

Other Funding Sources

No Other Funding Sources Found Total Other Funding Sources



Activitiy	Category:
-----------	-----------

Rehabilitation/reconstruction of a public improvement

Project Number:

0021

Projected Start Date:

01/09/2013

Benefit Type: Area Benefit (Census)

National Objective: Urgent Need

Activity Status: Under Way Project Title: Infrastructure - Long Term Community Recovery Projected End Date: 12/30/2019 Completed Activity Actual End Date:

Responsible Organization: St. Bernard Parish Government

Overall	Apr 1 thru Jun 30, 2019	To Date
Total Projected Budget from All Sources	N/A	\$182,974.95
Total Budget	\$0.00	\$182,974.95
Total Obligated	\$0.00	\$182,974.95
Total Funds Drawdown	\$1,655.53	\$34,832.35
Program Funds Drawdown	\$1,655.53	\$34,832.35
Program Income Drawdown	\$0.00	\$0.00
Program Income Received	\$0.00	\$0.00
Total Funds Expended	\$1,655.53	\$34,832.35
St. Bernard Parish Government	\$1,655.53	\$34,832.35
Most Impacted and Distressed Expended	\$0.00	\$0.00
Match Contributed	\$0.00	\$0.00

Activity Description:

This project is an 80/20 match with CDBG - DR funds being used as the 20 % match. The concept is for the CDBG funds to finance the design and inspection services as required by FHWA/LaDOTD. The remaining portion of the CDBG funds will be used for the construction match. The recovery efforts of the roadway systems in St. Bernard Parish are critical to the overall welfare of the parish. The thirteen roadway improvements included in the target area have been devastated since Hurricane Katrina and Rita. The roadway reconstruction will allow for a systematic recovery for the entire St. Bernard Parish. Due to a DRGR difference in the 2nd grant, the Other Funds section does not include the same identity of funds sources as the 1st grant. This activity is also funded by \$3,956,238.81 in Federal Highway Administration (FHWA) funds.

Location Description:

Mehle St. (from N. Peters St. to LA 46, and LA 39 to Patricia St.), Aycock St. (LA 46 to LA 39), Friscoville Ave. (N. Peters St. to LA 46, and LA 46 to Alexander Dr.), Packenham Dr. (LA 39 to N. Derbigny St.), Patricia St. (Schnell Dr. to Cougar Dr., Kings Dr. to De La Ronde Dr., Delaronde Dr. to Juno Dr., and Juno Dr. to Packenham Dr.), W. Genie St. (Packenham Dr. to Parish Rd.), Palmisano Blvd (E. Genie St. to LA 39), St. Bernard Parish, 70043



Activity Progress Narrative:

Expenditures this quarter were for construction testing.

Accomplishments Performance Measures

	This Report Period	Cumulative Actual Total / Expected
	Total	Total
# of Linear feet of Public	0	0/23918

Beneficiaries Performance Measures

	Beneficiaries	Beneficiaries - Area Benefit Census Method		
	Low	Mod	Total	Low/Mod
# of Persons	14577	12650	66442	40.98

Activity Locations

LMI%:

No Activity Locations found.

Other Funding Sources Budgeted - Detail

No Other Match Funding Sources Found

Other Funding Sources

No Other Funding Sources Found Total Other Funding Sources





Activitiy Category:

Rehabilitation/reconstruction of residential structures

Project Number:

0021

Projected Start Date:

03/01/2014

Benefit Type: Direct Benefit (Households)

National Objective:

Low/Mod

Activity Status: Under Way Project Title: Infrastructure - Long Term Community Recovery Projected End Date: 12/31/2019 Completed Activity Actual End Date:

Responsible Organization: City of New Orleans - K/R

Overall Total Projected Budget from All Sources	Apr 1 thru Jun 30, 2019 N/A	To Date \$1,550,000.00
Total Budget	\$0.00	\$1,550,000.00
Total Obligated Total Funds Drawdown	\$0.00 \$48,312.42	\$1,550,000.00 \$1,219,110.41
Program Funds Drawdown	\$48,312.42	\$1,219,110.41
Program Income Drawdown Program Income Received	\$0.00 \$0.00	\$0.00 \$0.00
Total Funds Expended	\$48,312.42	\$1,219,110.41
City of New Orleans - K/R	\$48,312.42	\$1,219,110.41
Most Impacted and Distressed Expended Match Contributed	\$0.00 \$0.00	\$0.00 \$0.00

Activity Description:

Redevelopment program designed to revitalize residential neighborhoods affected by the constructiion of the VA Hospital and medical research center. The program will finance the rehabilitation or demolition of fifteen (15) structures relocated from the project footprint under the VA Medical Center Land Acquisition & Relocation grant (ILTR - 00122) to lots primarily in the Hoffman Triangle neighborhood, where approximately 53% of the residents meet HUD's Low to Moderate Income (LMI) criteria. In the case of any relocated structures found to be in an imminent danger of collapse, funds will be used to pay demolition costs. ILTR - 00287B holds remaining funds for the demolition piece of this project.

Location Description:

3600 Second Street, 3626 Second Street, 3328 Third Street, 3619 Fourth Street, 3914 Erato Street, 2420 Gravier Street, 3024 Jackson Avenue, 3219 Jackson Avenue, 1323 S. Derbigny Street, 3614 Washington Avenue, New Orleans, LA

Activity Progress Narrative:

Expenditures this quarter were for audit/accounting services, construction management services, and construction costs.



Accomplishments Performance Measures

	This Report Period	Cumulative Actual Total / Expected
	Total	Total
# of Properties	0	1/10
	This Report Period	Cumulative Actual Total / Expected
	Total	Total
# of Housing Units	0	1/10

0

Beneficiaries Performance Measures

	Т	his Report Period	l i i i i i i i i i i i i i i i i i i i	Cumulative	Actual Total / E	xpected	
	Low	Mod	Total	Low	Mod	Total	Low/Mod
# of Households	0	0	0	0/0	0/0	0/0	0
# Owner Households	0	0	0	0/0	0/0	0/0	0

Activity Locations

of Singlefamily Units

No Activity Locations found.

Other Funding Sources Budgeted - Detail

No Other Match Funding Sources Found

Other Funding Sources

No Other Funding Sources Found Total Other Funding Sources Amount

1/10



ILTR - 00287B Veterans Admin. (VA) Home Restoration -Clearance

Activitiy Category:

Rehabilitation/reconstruction of residential structures

Project Number:

0021

Projected Start Date:

03/01/2014

Benefit Type: Direct Benefit (Households)

National Objective:

Slums and Blight

Activity Status: Under Way Project Title: Infrastructure - Long Term Community Recovery Projected End Date: 12/31/2019 Completed Activity Actual End Date:

Responsible Organization: City of New Orleans - K/R

Overall Total Projected Budget from All Sources	Apr 1 thru Jun 30, 2019 N/A	To Date \$450,000.00
Total Budget	\$0.00	\$450,000.00
Total Obligated	\$0.00	\$450,000.00
Total Funds Drawdown	\$27,679.17	\$435,025.53
Program Funds Drawdown	\$27,679.17	\$435,025.53
Program Income Drawdown	\$0.00	\$0.00
Program Income Received	\$0.00	\$0.00
Total Funds Expended	\$27,679.17	\$435,025.53
City of New Orleans - K/R	\$27,679.17	\$435,025.53
Most Impacted and Distressed Expended	\$0.00	\$0.00
Match Contributed	\$0.00	\$0.00

Activity Description:

See Activity Description for ILTR - 00287A. When necessary, Disaster CDBG funds wil pay the cost of demolishing those buildings found to be in slum/blighted condition, as determined by the City of New Orleans Code Enforcement and Safety and Permits Department. These structures will be inspected to see if there is danger of collapse. It will be the responsibility of the Housing Construction Department and Code Enforcement Bureau to certify which properties/structures are to be demolished.

Location Description:

3221 Second Street, 3234 Jackson Avenue, 3626 Fourth Street, New Orleans, LA

Activity Progress Narrative:

Expenditures this quarter were for construction costs and final developer's fees (3619 Fourth Street).

Accomplishments Performance Measures

This Report Period

Cumulative Actual Total / Expected Total



	This	Report Period		Cumulative	Actual Total / Ex	cpected	
	Low	Mod	Total	Low	Mod	Total	Low/Mod
# of Households	0	0	0	0/0	0/0	0/0	0

Activity Locations

No Activity Locations found.

Other Funding Sources Budgeted - Detail No Other Match Funding Sources Found

Other Funding Sources

No Other Funding Sources Found Total Other Funding Sources





ILTR - 00291

Activitiy Category:	Activity Status:		
Rehabilitation/reconstruction of public facilities	Under Way		
Project Number:	Project Title:		
0021	Infrastructure - Long Term Community Recovery		
Projected Start Date:	Projected End Date:		
01/27/2014	09/30/2019		
Benefit Type: Area Benefit (Census)	Completed Activity Actual End Date:		
National Objective:	Responsible Organization:		
Urgent Need	Jefferson Parish		

Overall	Apr 1 thru Jun 30, 2019	To Date
Total Projected Budget from All Sources	N/A	\$41,298.21
Total Budget	\$0.00	\$41,298.21
Total Obligated	\$0.00	\$41,298.21
Total Funds Drawdown	\$0.00	\$41,298.21
Program Funds Drawdown	\$0.00	\$41,298.21
Program Income Drawdown	\$0.00	\$0.00
Program Income Received	\$0.00	\$0.00
Total Funds Expended	\$0.00	\$41,298.21
Jefferson Parish	\$0.00	\$41,298.21
Most Impacted and Distressed Expended	\$0.00	\$0.00
Match Contributed	\$0.00	\$0.00

Activity Description:

Rehabilitation/reconstruction of public facilities.Recondition one effluent pump and replace another effluent pump. Recondition two 40 hp motors. Additional funding (and performance measures) for this project comes from 26PARA2302 in the Gustav/Ike grant.

Location Description:

1000 Dickory Ave. Harahan, LA 70123

Activity Progress Narrative:

No expenditures this quarter, only an update to the Projected End Date.

Accomplishments Performance Measures

No Accomplishments Performance Measures



	Beneficiaries	Beneficiaries - Area Benefit Census Method		
	Low	Mod	Total	Low/Mod
# of Persons	1005	1428	9648	25.22
LMI%:				25.22

Activity Locations

No Activity Locations found.

Other Funding Sources Budgeted - Detail

No Other Match Funding Sources Found

Other Funding Sources

No Other Funding Sources Found Total Other Funding Sources



ILTR - 00292 Grand Isle Roads Rehabilitation/Repair

Activitiy Category:	Activity Status:		
Rehabilitation/reconstruction of a public improvement	Under Way		
Project Number:	Project Title:		
0021	Infrastructure - Long Term Community Recovery		
Projected Start Date:	Projected End Date:		
01/27/2014	09/30/2019		
Benefit Type: Area Benefit (Census)	Completed Activity Actual End Date:		
National Objective:	Responsible Organization:		
Urgent Need	Jefferson Parish		

Overall	Apr 1 thru Jun 30, 2019	To Date
Total Projected Budget from All Sources	N/A	\$27,703.52
Total Budget	\$0.00	\$27,703.52
Total Obligated	\$0.00	\$27,703.52
Total Funds Drawdown	\$0.00	\$27,703.52
Program Funds Drawdown	\$0.00	\$27,703.52
Program Income Drawdown	\$0.00	\$0.00
Program Income Received	\$0.00	\$0.00
Total Funds Expended	\$0.00	\$27,703.52
Jefferson Parish	\$0.00	\$27,703.52
Most Impacted and Distressed Expended	\$0.00	\$0.00
Match Contributed	\$0.00	\$0.00

Activity Description:

Repair and resurface 127 streets, which encompasses approxiamtely 17.7 miles. In the Other Funds section, \$35,000.00 in local funds and \$2,915,892.00 in other state funds is also included, for a total of \$6,137,376.00 in Other Funds. Additional funding (and performance measures) for this project comes from 26PARA2101 in the Gustav/Ike grant.

Location Description:

Town of Grand Isle (127 streets)

Activity Progress Narrative:

No expenditures this quarter, only an update to the Projected End Date.

Accomplishments Performance Measures

	This Report Period	Cumulative Actual Total / Expected
	Total	Total
# of Linear miles of Public	0	0/4673



	Beneficiaries - A	Beneficiaries - Area Benefit Census Method		
	Low	Mod	Total	Low/Mod
# of Persons	339	321	1529	43.17
LMI%:				43.17

Activity Locations

No Activity Locations found.

Other Funding Sources Budgeted - Detail

No Other Match Funding Sources Found

Other Funding Sources	Amount
FEMA Public Assistance	\$3,186,484.00
Total Other Funding Sources	\$3,186,484.00



ILTR - 00294A Nora Navra Library Renovation/Expansion

Activitiy Category:	Activity Status:
Rehabilitation/reconstruction of public facilities	Under Way
Project Number:	Project Title:
0021	Infrastructure - Long Term Community Recovery
Projected Start Date:	Projected End Date:
09/01/2015	12/31/2019
Benefit Type: Area Benefit (Census)	Completed Activity Actual End Date:
National Objective:	Responsible Organization:
Low/Mod	City of New Orleans - K/R

Overall	Apr 1 thru Jun 30, 2019	To Date
Total Projected Budget from All Sources	N/A	\$1,176,890.53
Total Budget	\$0.00	\$1,176,890.53
Total Obligated	\$0.00	\$1,176,890.53
Total Funds Drawdown	\$0.00	\$1,176,890.53
Program Funds Drawdown	\$0.00	\$1,176,890.53
Program Income Drawdown	\$0.00	\$0.00
Program Income Received	\$0.00	\$0.00
Total Funds Expended	\$0.00	\$1,176,890.53
City of New Orleans - K/R	\$0.00	\$1,176,890.53
Most Impacted and Distressed Expended	\$0.00	\$0.00
Match Contributed	\$0.00	\$0.00

Activity Description:

The Nora Navra Library has remained closed since Hurricane Katrina. The New Orleans Public Library has decided to construct a new facility at 1902 St. Bernard Avenue within the footprint of the existing site. The proposed plan will increase the size of the facility from 2700 to more than 6000 square feet. Project delivery will be through the traditional Design-Bid-Build method of procurement. Plans for the new library include the addition of an 880 square foot multi-purpose meeting facility. The restored facility will provide patron reading areas; a children's room; a small meeting space; a collection of lending materials including books, music CDs, DVDs, audiobooks, eBooks, magazines and newspapers; public computers; and internet and Wi-Fi access. Remaining funds for this activity are included in the 2nd Katrina/Rita grant on ILT2 - 00295B, along with the performance measure. Other sources of funds includes \$126,427.34 of bonds, in addition to the FEMA funds seen in the DRGR Action Plan for this activity.

Location Description:

1902 St. Bernard Avenue, New Orleans, LA 70116

Activity Progress Narrative:

No expenditures this quarter, only an update to the Projected End Date.



Accomplishments Performance Measures

No Accomplishments Performance Measures

Beneficiaries Performance Measures No Beneficiaries Performance Measures found.

Activity Locations

No Activity Locations found.

Other Funding Sources Budgeted - Detail

No Other Match Funding Sources Found

Other Funding Sources	Amount
FEMA Public Assistance	\$56,672.72
Total Other Funding Sources	\$56,672.72



Activitiy Category:	Activity Status:
Rehabilitation/reconstruction of public facilities	Under Way
Project Number:	Project Title:
0021	Infrastructure - Long Term Community Recovery
Projected Start Date:	Projected End Date:
06/30/2017	09/30/2019
Benefit Type: Area Benefit (Census)	Completed Activity Actual End Date:
National Objective:	Responsible Organization:
Low/Mod	Lafourche Parish Council

Overall	Apr 1 thru Jun 30, 2019	To Date
Total Projected Budget from All Sources	N/A	\$233,861.40
Total Budget	\$0.00	\$233,861.40
Total Obligated	\$0.00	\$233,861.40
Total Funds Drawdown	\$0.00	\$233,861.40
Program Funds Drawdown	\$0.00	\$233,861.40
Program Income Drawdown	\$0.00	\$0.00
Program Income Received	\$0.00	\$0.00
Total Funds Expended	\$0.00	\$233,861.40
Lafourche Parish Council	\$0.00	\$233,861.40
Most Impacted and Distressed Expended	\$0.00	\$0.00
Match Contributed	\$0.00	\$0.00

Activity Description:

When complete, the new facility will house offices of the Lafourche Parish Department of Parks and Recreation, the Department of Community Services, and Community Action Office. A comprehensive review of the clientele served by these agencies reveals that more than 56% are at or below the low-moderate income limits for Lafourche Parish.

Location Description:

Lockport, Louisiana 70374

Activity Progress Narrative:

No expenditures this quarter, only an update to the Projected End Date.

Accomplishments Performance Measures

	This Report Period	Cumulative Actual Total / Expected
	Total	Total
# of public facilities	0	0/1



	Beneficiaries - Area Benefit Census Method			
	Low	Mod	Total	Low/Mod
# of Persons	2249	1629	6853	56.59

LMI%:

Activity Locations

No Activity Locations found.

Other Funding Sources Budgeted - Detail

No Other Match Funding Sources Found

Community Development Block Grant Local Funds Total Other Funding Sources Amount \$3,384,639.97 \$1,500,000.00 \$4,884,639.97



ILTR - 00298 Consolidated Commercial Corridors Revitalization

Activitiy Category:	Activity Status:
Rehabilitation/reconstruction of other non-residential	Under Way
Project Number:	Project Title:
0021	Infrastructure - Long Term Community Recovery
Projected Start Date:	Projected End Date:
04/17/2018	04/30/2020
Benefit Type: Area Benefit (Survey)	Completed Activity Actual End Date:
National Objective:	Responsible Organization:
Slums and Blight	City of New Orleans - K/R

Overall	Apr 1 thru Jun 30, 2019	To Date
Total Projected Budget from All Sources	N/A	\$2,058,100.00
Total Budget	\$0.00	\$2,058,100.00
Total Obligated	\$0.00	\$1,250,000.00
Total Funds Drawdown	\$131,254.23	\$1,094,282.25
Program Funds Drawdown	\$131,254.23	\$1,094,282.25
Program Income Drawdown	\$0.00	\$0.00
Program Income Received	\$0.00	\$0.00
Total Funds Expended	\$131,254.23	\$1,094,282.25
City of New Orleans - K/R	\$131,254.23	\$1,094,282.25
Most Impacted and Distressed Expended	\$0.00	\$0.00
Match Contributed	\$0.00	\$0.00

Activity Description:

This grant application proposes to combine 3 current Commercial Gap Finance Programs to provide financial assistance to private developers (non- and/or for-profits) that are rehabilitating or redeveloping commercial properties along 3 targeted areas. Those areas include Gentilly Blvd, St Claude Ave, and OC Haley Blvd.

Location Description:

City of New Orleans, Orleans Parish

Activity Progress Narrative:

Expenditures this quarter were for eligible hard costs (Gideon Community Development Corp).

Accomplishments Performance Measures

No Accomplishments Performance Measures



od
0
0

.. .

.....

. . . .

Activity Locations

No Activity Locations found.

Other Funding Sources Budgeted - Detail

No Other Match Funding Sources Found

Other Funding Sources	Amount
Community Development Block Grant	\$2,058,100.00
Total Other Funding Sources	\$2,058,100.00



ILTR - Budget for Acadia Parish Proj. In Rev. ILTR - Budget for Acadia Parish Proj. In Rev.

Activitiy Category:	Activity Status:
Planning	Planned
Project Number:	Project Title:
0021	Infrastructure - Long Term Community Recovery
Projected Start Date:	Projected End Date:
06/10/2008	12/31/2019
Benefit Type: Area Benefit (Census)	Completed Activity Actual End Date:
National Objective:	Responsible Organization:
N/A	Acadia Parish Police Jury

Overall Total Projected Budget from All Sources	Apr 1 thru Jun 30, 2019 N/A	To Date \$0.00
Total Budget	(\$1,295.15)	\$0.00
Total Obligated	(\$1,295.15)	\$0.00
Total Funds Drawdown	\$0.00	\$0.00
Program Funds Drawdown	\$0.00	\$0.00
Program Income Drawdown	\$0.00	\$0.00
Program Income Received	\$0.00	\$0.00
Total Funds Expended	\$0.00	\$0.00
Acadia Parish Police Jury	\$0.00	\$0.00
Most Impacted and Distressed Expended	\$0.00	\$0.00
Match Contributed	\$0.00	\$0.00

Activity Description:

This activity holds funds for Acadia Parish for Long Term Community Recovery Infrastructure. Funds are obligated for this purpose and will be broken out into individual activities as they are approved.

Location Description:

Acadia Parish

Activity Progress Narrative:

No APA necessary. Moving unspent funds from various unobligated parishes' buckets so that they could be closed (Acadia \$1295.15, Beauregard \$341.48, Vermilion \$7.01, Lafayette \$14916.44) into this general activity to be used for any parish. Note also that the Activity Number and Activity Title was changed (rather than new activity being created) from ILTR - Budget for Lafayette Parish in Rev. to the generic ILTR - Budget for Projects in Review

Accomplishments Performance Measures

No Accomplishments Performance Measures



No Beneficiaries Performance Measures found.

Activity Locations

No Activity Locations found.

Other Funding Sources Budgeted - Detail

No Other Match Funding Sources Found

Other Funding Sources No Other Funding Sources Found Total Other Funding Sources



Grantee Activity Number:

ILTR - Budget for Jefferson Parish Proj. in Review

Activity Title:

ILTR - Budget for Jefferson Parish Proj. in Review

Activitiy Category:	Activity Status:
Rehabilitation/reconstruction of public facilities	Planned
Project Number:	Project Title:
0021	Infrastructure - Long Term Community Recovery
Projected Start Date:	Projected End Date:
11/04/2008	12/31/2019
Benefit Type: Area Benefit (Census)	Completed Activity Actual End Date:
National Objective:	Responsible Organization:
Urgent Need	Jefferson Parish

Overall	Apr 1 thru Jun 30, 2019	To Date
Total Projected Budget from All Sources	N/A	\$12,765.68
Total Budget	(\$1,280,766.52)	\$12,765.68
Total Obligated	(\$1,280,766.52)	\$12,765.68
Total Funds Drawdown	\$0.00	\$0.00
Program Funds Drawdown	\$0.00	\$0.00
Program Income Drawdown	\$0.00	\$0.00
Program Income Received	\$0.00	\$0.00
Total Funds Expended	\$0.00	\$0.00
Jefferson Parish	\$0.00	\$0.00
Most Impacted and Distressed Expended	\$0.00	\$0.00
Match Contributed	\$0.00	\$0.00

Activity Description:

This activity holds funds for Jefferson Parish for Long Term Community Recovery Infrastructure. Funds are obligated for this purpose and will be broken out into indivdual activities as they are approved.

Location Description:

Jefferson Parish

Activity Progress Narrative:

No APA necessary. New UN activity created to fund the rehabilitation of Lafreniere Park in Jefferson Parish. Funds from Jefferson Parishes' unallocated dollars. Activity ILTR - Budget for Jefferson Parish Proj. in Review to activity ILT200289





Accomplishments Performance Measures

No Accomplishments Performance Measures

Beneficiaries Performance Measures

No Beneficiaries Performance Measures found.

Activity Locations

No Activity Locations found.

Other Funding Sources Budgeted - Detail

No Other Match Funding Sources Found

Other Funding Sources

No Other Funding Sources Found Total Other Funding Sources



ILTR - Budget for Vermilion Parish Projects ILTR - Budget for Vermilion Parish Projects

Activitiy Category:	Activity Status:
Rehabilitation/reconstruction of a public improvement	Planned
Project Number:	Project Title:
0021	Infrastructure - Long Term Community Recovery
Projected Start Date:	Projected End Date:
06/03/2008	12/31/2019
Benefit Type: N/A	Completed Activity Actual End Date:
National Objective:	Responsible Organization:
Urgent Need	Vermilion Parish Police Jury

Overall	Apr 1 thru Jun 30, 2019	To Date
Total Projected Budget from All Sources	N/A	\$0.00
Total Budget	(\$7.01)	\$0.00
Total Obligated	(\$7.01)	\$0.00
Total Funds Drawdown	\$0.00	\$0.00
Program Funds Drawdown	\$0.00	\$0.00
Program Income Drawdown	\$0.00	\$0.00
Program Income Received	\$0.00	\$0.00
Total Funds Expended	\$0.00	\$0.00
Vermilion Parish Police Jury	\$0.00	\$0.00
Most Impacted and Distressed Expended	\$0.00	\$0.00
Match Contributed	\$0.00	\$0.00

Activity Description:

This activity holds remaining funds for Vermilion Parish for Long Term Community Recovery Infrastructure. Funds are obligated for this purpose and will be broken out into individual activities as they are approved.

Location Description:

Vermilion Parish

Activity Progress Narrative:

No APA necessary. Moving unspent funds from various unobligated parishes' buckets so that they could be closed (Acadia \$1295.15, Beauregard \$341.48, Vermilion \$7.01, Lafayette \$14916.44) into this general activity to be used for any parish. Note also that the Activity Number and Activity Title was changed (rather than new activity being created) from ILTR - Budget for Lafayette Parish in Rev. to the generic ILTR - Budget for Projects in Review

Accomplishments Performance Measures

No Accomplishments Performance Measures



No Beneficiaries Performance Measures found.

Activity Locations

No Activity Locations found.

Other Funding Sources Budgeted - Detail

No Other Match Funding Sources Found

Other Funding Sources No Other Funding Sources Found Total Other Funding Sources



Activitiy Category:	Activity Status:
Rehabilitation/reconstruction of a public improvement	Under Way
Project Number:	Project Title:
0021	Infrastructure - Long Term Community Recovery
Projected Start Date:	Projected End Date:
07/01/2014	06/30/2021
Benefit Type: N/A	Completed Activity Actual End Date:
National Objective:	Responsible Organization:
Slums and Blight	Pan American Engineers Inc

Overall	Apr 1 thru Jun 30, 2019	To Date
Total Projected Budget from All Sources	N/A	\$139,100.23
Total Budget	(\$75,583.49)	\$139,100.23
Total Obligated	(\$75,583.49)	\$139,100.23
Total Funds Drawdown	\$4,155.00	\$91,203.98
Program Funds Drawdown	\$4,155.00	\$91,203.98
Program Income Drawdown	\$0.00	\$0.00
Program Income Received	\$0.00	\$0.00
Total Funds Expended	\$4,155.00	\$91,203.98
Jefferson Parish	\$0.00	\$0.00
Pan American Engineers Inc	\$4,155.00	\$91,203.98
St. Bernard Parish Government	\$0.00	\$0.00
St. Tammany Parish Government	\$0.00	\$0.00
Most Impacted and Distressed Expended	\$0.00	\$0.00
Match Contributed	\$0.00	\$0.00

Activity Description:

This activity is grants management for Rehabilitation/reconstruction of a Public Improvement, Slum and Blight on behalf of St. Bernard Parish, St. Tammany Parish, and Jefferson Parish for the Infrastructure Long Term Community Recovery program.

Location Description:

See Location Description for ILTR - 00059 in St. Bernard Parish, ILTR - 00117, 00212, 00213, 00214, and 00217 in St. Tammany Parish, and ILTR - 00071, 00112, 00121, 00134, 00135, and 00157 in Jefferson Parish.

Activity Progress Narrative:

No APA necessary. Funds moved among eleven activities within the same program with zero net result - for PAE budget. Expenditures this quarter were for program delivery for Long Term Community Recovery Project (Pam American).



Accomplishments Performance Measures

No Accomplishments Performance Measures

Beneficiaries Performance Measures

No Beneficiaries Performance Measures found.

Activity Locations

No Activity Locations found.

Other Funding Sources Budgeted - Detail

No Other Match Funding Sources Found

Other Funding Sources

No Other Funding Sources Found Total Other Funding Sources



Activitiy Category:	Activity Status:
Rehabilitation/reconstruction of a public improvement	Under Way
Project Number:	Project Title:
0021	Infrastructure - Long Term Community Recovery
Projected Start Date:	Projected End Date:
07/01/2014	06/30/2021
Benefit Type: N/A	Completed Activity Actual End Date:
National Objective:	Responsible Organization:
Urgent Need	Pan American Engineers Inc

Overall	Apr 1 thru Jun 30, 2019	To Date
Total Projected Budget from All Sources	N/A	\$199,125.15
Total Budget	\$27,300.51	\$199,125.15
Total Obligated	\$27,300.51	\$199,125.15
Total Funds Drawdown	\$11,817.50	\$134,813.90
Program Funds Drawdown	\$11,817.50	\$134,813.90
Program Income Drawdown	\$0.00	\$0.00
Program Income Received	\$0.00	\$0.00
Total Funds Expended	\$11,817.50	\$134,813.90
Pan American Engineers Inc	\$11,817.50	\$134,813.90
St. Bernard Parish Government	\$0.00	\$0.00
Most Impacted and Distressed Expended	\$0.00	\$0.00
Match Contributed	\$0.00	\$0.00

Activity Description:

This activity is grants management for Public Improvements, Urgent Need on behalf of St. Bernard Parish for the Infrastructure Long Term Community Recovery program.

Location Description:

See Location Descriptions for ILTR - 00173 and ILT2 - 00279.

Activity Progress Narrative:

No APA necessary. Funds moved among eleven activities within the same program with zero net result - for PAE budget. Expenditures this quarter were for program delivery for Long Term Community Recovery Project (Pam American).

Accomplishments Performance Measures

No Accomplishments Performance Measures



No Beneficiaries Performance Measures found.

Activity Locations

No Activity Locations found.

Other Funding Sources Budgeted - Detail

No Other Match Funding Sources Found

Other Funding Sources No Other Funding Sources Found Total Other Funding Sources



Activitiy Category:

Construction/reconstruction of water/sewer lines or systems

Project Number: 0021 Projected Start Date:

07/01/2014

Benefit Type: N/A

National Objective: Urgent Need Activity Status: Under Way Project Title: Infrastructure - Long Term Community Recovery Projected End Date: 06/30/2021 Completed Activity Actual End Date:

Responsible Organization: Pan American Engineers Inc

Overall	Apr 1 thru Jun 30, 2019	To Date
Total Projected Budget from All Sources	N/A	\$124,256.58
Total Budget	(\$9,313.12)	\$124,256.58
Total Obligated	(\$9,313.12)	\$124,256.58
Total Funds Drawdown	\$507.50	\$107,160.33
Program Funds Drawdown	\$507.50	\$107,160.33
Program Income Drawdown	\$0.00	\$0.00
Program Income Received	\$0.00	\$0.00
Total Funds Expended	\$507.50	\$107,160.33
Pan American Engineers Inc	\$507.50	\$107,160.33
St. Bernard Parish Government	\$0.00	\$0.00
Most Impacted and Distressed Expended	\$0.00	\$0.00
Match Contributed	\$0.00	\$0.00

Activity Description:

This activity is grants management for Construction/reconstruction of water/sewer lines or systems, Urgent Need on behalf of St. Bernard Parish for the Infrastructure Long Term Community Recovery program.

Location Description:

See Location Descriptions for ILTR - 00099 and ILT2 - 00259.

Activity Progress Narrative:

No APA necessary. Funds moved among eleven activities within the same program with zero net result - for PAE budget. Expenditures this quarter were for program delivery for Long Term Community Recovery Project (Pam American).





Accomplishments Performance Measures

No Accomplishments Performance Measures

Beneficiaries Performance Measures

No Beneficiaries Performance Measures found.

Activity Locations

No Activity Locations found.

Other Funding Sources Budgeted - Detail

No Other Match Funding Sources Found

Other Funding Sources

No Other Funding Sources Found Total Other Funding Sources



Activitiy Category:	Activity Status:
Rehabilitation/reconstruction of public facilities	Under Way
Project Number:	Project Title:
0021	Infrastructure - Long Term Community Recovery
Projected Start Date:	Projected End Date:
07/01/2014	06/30/2021
Benefit Type: N/A	Completed Activity Actual End Date:
National Objective:	Responsible Organization:
Urgent Need	Pan American Engineers Inc

Overall	Apr 1 thru Jun 30, 2019	To Date
Total Projected Budget from All Sources	N/A	\$240,790.35
Total Budget	\$40,828.57	\$240,790.35
Total Obligated	\$40,828.57	\$240,790.35
Total Funds Drawdown	\$7,307.50	\$184,324.10
Program Funds Drawdown	\$7,307.50	\$184,324.10
Program Income Drawdown	\$0.00	\$0.00
Program Income Received	\$0.00	\$0.00
Total Funds Expended	\$7,307.50	\$184,324.10
Jefferson Parish	\$0.00	\$0.00
Lafourche Parish Council	\$0.00	\$0.00
Pan American Engineers Inc	\$7,307.50	\$184,324.10
St. Bernard Parish Government	\$0.00	\$0.00
Most Impacted and Distressed Expended	\$0.00	\$0.00
Match Contributed	\$0.00	\$0.00

Activity Description:

This activity is grants management for Rehabilitation/reconstruction of public facilities, Urgent Need on behalf of St. Bernard, Jefferson, and Lafourche Parishes for the Infrastructure Long Term Community Recovery program.

Location Description:

See Location Description for ILTR - 00115 for St. Bernard Parish, ILTR - 00076, 00097, 00113, 00181, 00182, 00184, 00185, 00186, and 00291 for Jefferson Parish, and ILTR 00232 and 00252 for Lafourche Parish.

Activity Progress Narrative:

No APA necessary. Funds moved among eleven activities within the same program with zero net result - for PAE budget. Expenditures this quarter were for program delivery for Long Term Community Recovery Project (Pam American).



Accomplishments Performance Measures

No Accomplishments Performance Measures

Beneficiaries Performance Measures

No Beneficiaries Performance Measures found.

Activity Locations

No Activity Locations found.

Other Funding Sources Budgeted - Detail

No Other Match Funding Sources Found

Other Funding Sources

No Other Funding Sources Found Total Other Funding Sources



Activitiy Category:	Activity Status:
Econ. development or recovery activity that creates/retains	Under Way
Project Number:	Project Title:
0021	Infrastructure - Long Term Community Recovery
Projected Start Date:	Projected End Date:
07/01/2014	06/30/2021
Benefit Type: N/A	Completed Activity Actual End Date:
National Objective:	Responsible Organization:
Urgent Need	Pan American Engineers Inc

Overall	Apr 1 thru Jun 30, 2019	To Date
Total Projected Budget from All Sources	N/A	\$49,700.36
Total Budget	\$0.00	\$49,700.36
Total Obligated	\$0.00	\$49,700.36
Total Funds Drawdown	\$2,392.50	\$41,105.62
Program Funds Drawdown	\$2,392.50	\$41,105.62
Program Income Drawdown	\$0.00	\$0.00
Program Income Received	\$0.00	\$0.00
Total Funds Expended	\$2,392.50	\$41,105.62
Pan American Engineers Inc	\$2,392.50	\$41,105.62
St. Bernard Parish Government	\$0.00	\$0.00
Most Impacted and Distressed Expended	\$0.00	\$0.00
Match Contributed	\$0.00	\$0.00

Activity Description:

This activity is grants management for Economic Development or recovery activity that creates/retains jobs, Urgent Need on behalf of St. Bernard Parish for the Infrastructure Long Term Community Recovery program.

Location Description:

See Location Description for ILTR - 00289.

Activity Progress Narrative:

Expenditures this quarter were for program delivery for Long Term Community Recovery Project (Pam American).

Accomplishments Performance Measures

No Accomplishments Performance Measures



No Beneficiaries Performance Measures found.

Activity Locations

No Activity Locations found.

Other Funding Sources Budgeted - Detail

No Other Match Funding Sources Found

Other Funding Sources No Other Funding Sources Found Total Other Funding Sources



Activitiy Category:	Activity Status:
Planning	Under Way
Project Number:	Project Title:
0021	Infrastructure - Long Term Community Recovery
Projected Start Date:	Projected End Date:
07/01/2014	06/30/2021
Benefit Type: Area Benefit (Census)	Completed Activity Actual End Date:
National Objective:	Responsible Organization:
Urgent Need	Pan American Engineers Inc

Overall	Apr 1 thru Jun 30, 2019	To Date
Total Projected Budget from All Sources	N/A	\$23,218.73
Total Budget	(\$1,740.77)	\$23,218.73
Total Obligated	(\$1,740.77)	\$23,218.73
Total Funds Drawdown	\$0.00	\$23,218.73
Program Funds Drawdown	\$0.00	\$23,218.73
Program Income Drawdown	\$0.00	\$0.00
Program Income Received	\$0.00	\$0.00
Total Funds Expended	\$0.00	\$23,218.73
Pan American Engineers Inc	\$0.00	\$23,218.73
St. Bernard Parish Government	\$0.00	\$0.00
Most Impacted and Distressed Expended	\$0.00	\$0.00
Match Contributed	\$0.00	\$0.00

Activity Description:

This + activity + is + grants + management + for + Planning, + Urgent + Need + on + behalf + of + St. + Bernard + Parish + for + the + Infrastructure + Long + Term + Community + Recovery + program.

Location Description:

See+Location+Description+for+ILT2+-+00278.

Activity Progress Narrative:

No APA necessary. Budget funds moved from ITPD - 00007 to ITPD - 00023

Accomplishments Performance Measures

No Accomplishments Performance Measures



No Beneficiaries Performance Measures found.

Activity Locations

No Activity Locations found.

Other Funding Sources Budgeted - Detail

No Other Match Funding Sources Found

Other Funding Sources No Other Funding Sources Found Total Other Funding Sources



Activitiy Category:

Construction/reconstruction of water/sewer lines or systems

Project Number: 0021 Projected Start Date:

07/01/2014

Benefit Type: N/A

National Objective: Low/Mod Activity Status: Under Way Project Title: Infrastructure - Long Term Community Recovery Projected End Date: 06/30/2021 Completed Activity Actual End Date:

Responsible Organization: Pan American Engineers Inc

Overall	Apr 1 thru Jun 30, 2019	To Date
Total Projected Budget from All Sources	N/A	\$125,651.57
Total Budget	\$18,644.54	\$125,651.57
Total Obligated	\$18,644.54	\$125,651.57
Total Funds Drawdown	\$7,082.50	\$96,637.82
Program Funds Drawdown	\$7,082.50	\$96,637.82
Program Income Drawdown	\$0.00	\$0.00
Program Income Received	\$0.00	\$0.00
Total Funds Expended	\$7,082.50	\$96,637.82
Jefferson Parish	\$0.00	\$0.00
Pan American Engineers Inc	\$7,082.50	\$96,637.82
St. Tammany Parish Government	\$0.00	\$0.00
Most Impacted and Distressed Expended	\$0.00	\$0.00
Match Contributed	\$0.00	\$0.00

Activity Description:

This activity is grants management for Construction/reconstruction of water/sewer lines or systems, Low to Moderate Income on behalf of St. Tammany and Jefferson Parishes for the Infrastructure Long Term Community Recovery program.

Location Description:

See Location Description for ILTR - 00209 for St. Tammany Parish, and ILTR - 00068, 00069, 00070, 00074, 00079, 00082, 00083, 00084, and ILT2 - 00266 for Jefferson Parish

Activity Progress Narrative:

No APA necessary. Funds moved among eleven activities within the same program with zero net result - for PAE budget. Expenditures this quarter were for program delivery for Long Term Community Recovery Project (Pam American).



Accomplishments Performance Measures

No Accomplishments Performance Measures

Beneficiaries Performance Measures

No Beneficiaries Performance Measures found.

Activity Locations

No Activity Locations found.

Other Funding Sources Budgeted - Detail

No Other Match Funding Sources Found

Other Funding Sources

No Other Funding Sources Found Total Other Funding Sources



Activitiy Category:

Construction/reconstruction of water/sewer lines or systems

Project Number: 0021 Projected Start Date: 07/01/2014 Benefit Type:

N/A

National Objective: Slums and Blight Activity Status: Under Way Project Title: Infrastructure - Long Term Community Recovery Projected End Date: 06/30/2021 Completed Activity Actual End Date:

Responsible Organization: Pan American Engineers Inc

Overall	Apr 1 thru Jun 30, 2019	To Date
Total Projected Budget from All Sources	N/A	\$341,815.43
Total Budget	\$6,000.00	\$341,815.43
Total Obligated	\$6,000.00	\$341,815.43
Total Funds Drawdown	\$2,175.00	\$328,547.93
Program Funds Drawdown	\$2,175.00	\$328,547.93
Program Income Drawdown	\$0.00	\$0.00
Program Income Received	\$0.00	\$0.00
Total Funds Expended	\$2,175.00	\$328,547.93
Jefferson Parish	\$0.00	\$0.00
Pan American Engineers Inc	\$2,175.00	\$328,547.93
St. Tammany Parish Government	\$0.00	\$0.00
Most Impacted and Distressed Expended	\$0.00	\$0.00
Match Contributed	\$0.00	\$0.00

Activity Description:

This activity is grants management for Construction/reconstruction of water/sewer lines or systems, Slum and Blight on behalf of St. Tammany and Jefferson Parishes for the Infrastructure Long Term Community Recovery program.

Location Description:

See Location Description for ILTR - 00208, 00281, and 00282 for St. Tammany Parish, and ILTR - 00057, 00098, and 00136 for Jefferson Parish.

Activity Progress Narrative:

No APA necessary. Funds moved among eleven activities within the same program with zero net result - for PAE budget. Expenditures this quarter were for program delivery for Long Term Community Recovery Project (Pam American).



Accomplishments Performance Measures

No Accomplishments Performance Measures

Beneficiaries Performance Measures

No Beneficiaries Performance Measures found.

Activity Locations

No Activity Locations found.

Other Funding Sources Budgeted - Detail

No Other Match Funding Sources Found

Other Funding Sources

No Other Funding Sources Found Total Other Funding Sources



ITPD - 00018 ITPD-SB-Public Facilities

Activitiy Category:	Activity Status:
Rehabilitation/reconstruction of public facilities	Under Way
Project Number:	Project Title:
0021	Infrastructure - Long Term Community Recovery
Projected Start Date:	Projected End Date:
07/01/2014	06/30/2021
Benefit Type: N/A	Completed Activity Actual End Date:
National Objective:	Responsible Organization:
Slums and Blight	Pan American Engineers Inc

Overall	Apr 1 thru Jun 30, 2019	To Date
Total Projected Budget from All Sources	N/A	\$87,074.25
Total Budget	\$55,003.75	\$87,074.25
Total Obligated	\$55,003.75	\$87,074.25
Total Funds Drawdown	\$6,586.25	\$38,656.75
Program Funds Drawdown	\$6,586.25	\$38,656.75
Program Income Drawdown	\$0.00	\$0.00
Program Income Received	\$0.00	\$0.00
Total Funds Expended	\$6,586.25	\$38,656.75
Jefferson Parish	\$0.00	\$0.00
Pan American Engineers Inc	\$6,586.25	\$38,656.75
Most Impacted and Distressed Expended	\$0.00	\$0.00
Match Contributed	\$0.00	\$0.00

Activity Description:

This activity is grants management for Rehabilitation/reconstruction of public facilities, Slum and Blight on behalf of Jefferson Parish for the Infrastructure Long Term Community Recovery program.

Location Description:

See Location Description for ILTR - 00075.

Activity Progress Narrative:

No APA necessary. Funds moved among eleven activities within the same program with zero net result - for PAE budget. Expenditures this quarter were for program delivery for Long Term Community Recovery Project (Pam American).

Accomplishments Performance Measures

No Accomplishments Performance Measures



No Beneficiaries Performance Measures found.

Activity Locations

No Activity Locations found.

Other Funding Sources Budgeted - Detail

No Other Match Funding Sources Found

Other Funding Sources No Other Funding Sources Found Total Other Funding Sources



Activitiy Category:	Activity Status:
Rehabilitation/reconstruction of public facilities	Under Way
Project Number:	Project Title:
0021	Infrastructure - Long Term Community Recovery
Projected Start Date:	Projected End Date:
07/01/2014	06/30/2021
Benefit Type: N/A	Completed Activity Actual End Date:
National Objective:	Responsible Organization:
Low/Mod	Pan American Engineers Inc

Overall	Apr 1 thru Jun 30, 2019	To Date
Total Projected Budget from All Sources	N/A	\$85,132.50
Total Budget	\$8,273.45	\$85,132.50
Total Obligated	\$8,273.45	\$85,132.50
Total Funds Drawdown	\$5,080.00	\$39,735.00
Program Funds Drawdown	\$5,080.00	\$39,735.00
Program Income Drawdown	\$0.00	\$0.00
Program Income Received	\$0.00	\$0.00
Total Funds Expended	\$5,080.00	\$39,735.00
Jefferson Parish	\$0.00	\$0.00
Pan American Engineers Inc	\$5,080.00	\$39,735.00
Most Impacted and Distressed Expended	\$0.00	\$0.00
Match Contributed	\$0.00	\$0.00

Activity Description:

This activity is grants management for Rehabilitation/reconstruction of public facilities, Low to Moderate Income on behalf of Jefferson Parish for the Infrastructure Long Term Community Recovery program.

Location Description:

See Location Description for ILTR - 00290.

Activity Progress Narrative:

No APA necessary. Funds moved among eleven activities within the same program with zero net result - for PAE budget. Expenditures this quarter were for program delivery for Long Term Community Recovery Project (Pam American).

Accomplishments Performance Measures

No Accomplishments Performance Measures



No Beneficiaries Performance Measures found.

Activity Locations

No Activity Locations found.

Other Funding Sources Budgeted - Detail

No Other Match Funding Sources Found

Other Funding Sources No Other Funding Sources Found Total Other Funding Sources



ITPD - 00020 ITPD-SB-Construct/reconstruct streets

Activitiy Category:	Activity Status:
Construction/reconstruction of streets	Under Way
Project Number:	Project Title:
0021	Infrastructure - Long Term Community Recovery
Projected Start Date:	Projected End Date:
07/01/2014	06/30/2021
Benefit Type: N/A	Completed Activity Actual End Date:
National Objective:	Responsible Organization:
Slums and Blight	Pan American Engineers Inc

Overall	Apr 1 thru Jun 30, 2019	To Date
Total Projected Budget from All Sources	N/A	\$2,521.00
Total Budget	(\$27,039.33)	\$2,521.00
Total Obligated	(\$27,039.33)	\$2,521.00
Total Funds Drawdown	\$0.00	\$2,521.00
Program Funds Drawdown	\$0.00	\$2,521.00
Program Income Drawdown	\$0.00	\$0.00
Program Income Received	\$0.00	\$0.00
Total Funds Expended	\$0.00	\$2,521.00
Jefferson Parish	\$0.00	\$0.00
Pan American Engineers Inc	\$0.00	\$2,521.00
Most Impacted and Distressed Expended	\$0.00	\$0.00
Match Contributed	\$0.00	\$0.00

Activity Description:

This activity is grants management for Construction/reconstruction of streets, Slum and Blight on behalf of Jefferson Parish for the Infrastructure Long Term Community Recovery program.

Location Description:

See Location Description for ILTR - 00078.

Activity Progress Narrative:

No APA necessary. Funds moved among among eleven activities within the same program with zero net result - for PAE budget.

Accomplishments Performance Measures

No Accomplishments Performance Measures

No Beneficiaries Performance Measures found.

Activity Locations

No Activity Locations found.

Other Funding Sources Budgeted - Detail

No Other Match Funding Sources Found

Other Funding Sources No Other Funding Sources Found Total Other Funding Sources



Activitiy Category:	Activity Status:
Rehabilitation/reconstruction of a public improvement	Under Way
Project Number:	Project Title:
0021	Infrastructure - Long Term Community Recovery
Projected Start Date:	Projected End Date:
07/01/2014	06/30/2021
Benefit Type: N/A	Completed Activity Actual End Date:
National Objective:	Responsible Organization:
Low/Mod	Pan American Engineers Inc

Overall	Apr 1 thru Jun 30, 2019	To Date
Total Projected Budget from All Sources	N/A	\$25,051.25
Total Budget	(\$16,578.15)	\$25,051.25
Total Obligated	(\$16,578.15)	\$25,051.25
Total Funds Drawdown	\$0.00	\$18,051.25
Program Funds Drawdown	\$0.00	\$18,051.25
Program Income Drawdown	\$0.00	\$0.00
Program Income Received	\$0.00	\$0.00
Total Funds Expended	\$0.00	\$18,051.25
Jefferson Parish	\$0.00	\$0.00
Pan American Engineers Inc	\$0.00	\$18,051.25
Most Impacted and Distressed Expended	\$0.00	\$0.00
Match Contributed	\$0.00	\$0.00

Activity Description:

This activity is grants management for Rehabilitation/reconstruction of public improvements, Low to Moderate Income on behalf of Jefferson Parish for the Infrastructure Long Term Community Recovery program.

Location Description:

See Location Descriptions for ILTR - 00077, 00120, and 00137.

Activity Progress Narrative:

No APA necessary. Funds moved among among eleven activities within the same program with zero net result - for PAE budget.

Accomplishments Performance Measures

No Accomplishments Performance Measures

No Beneficiaries Performance Measures found.

Activity Locations

No Activity Locations found.

Other Funding Sources Budgeted - Detail

No Other Match Funding Sources Found

Other Funding Sources No Other Funding Sources Found Total Other Funding Sources



Activity Status:
Under Way
Project Title:
Infrastructure - Long Term Community Recovery
Projected End Date:
06/30/2021
Completed Activity Actual End Date:
Responsible Organization:
Pan American Engineers Inc

Overall	Apr 1 thru Jun 30, 2019	To Date
Total Projected Budget from All Sources	N/A	\$76,589.06
Total Budget	(\$27,536.73)	\$76,589.06
Total Obligated	(\$27,536.73)	\$76,589.06
Total Funds Drawdown	\$4,205.00	\$62,000.13
Program Funds Drawdown	\$4,205.00	\$62,000.13
Program Income Drawdown	\$0.00	\$0.00
Program Income Received	\$0.00	\$0.00
Total Funds Expended	\$4,205.00	\$62,000.13
Jefferson Parish	\$0.00	\$0.00
Lafourche Parish Council	\$0.00	\$0.00
Pan American Engineers Inc	\$4,205.00	\$62,000.13
Most Impacted and Distressed Expended	\$0.00	\$0.00
Match Contributed	\$0.00	\$0.00

Activity Description:

This activity is grants management for Rehabilitation/reconstruction of public improvements, Urgent Need on behalf of Jefferson and Lafourche Parishes for the Infrastructure Long Term Community Recovery program.

Location Description:

See Location Descriptions for ILTR - 00292 and 00293 for Jefferson Parish, and ILTR - 00250 for Lafourche Parish.

Activity Progress Narrative:

No APA necessary. Funds moved among eleven activities within the same program with zero net result - for PAE budget. Expenditures this quarter were for program delivery for Long Term Community Recovery Project (Pam American).





Accomplishments Performance Measures

No Accomplishments Performance Measures

Beneficiaries Performance Measures

No Beneficiaries Performance Measures found.

Activity Locations

No Activity Locations found.

Other Funding Sources Budgeted - Detail

No Other Match Funding Sources Found

Other Funding Sources

No Other Funding Sources Found Total Other Funding Sources



ITPD - 00023 ITPD-N/A-Planning

Activitiy Category:	Activity Status:
Planning	Under Way
Project Number:	Project Title:
0021	Infrastructure - Long Term Community Recovery
Projected Start Date:	Projected End Date:
07/01/2014	06/30/2021
Benefit Type: Area Benefit (Census)	Completed Activity Actual End Date:
National Objective:	Responsible Organization:
N/A	Pan American Engineers Inc

Overall	Apr 1 thru Jun 30, 2019	To Date
Total Projected Budget from All Sources	N/A	\$39,909.47
Total Budget	\$1,740.77	\$39,909.47
Total Obligated	\$1,740.77	\$39,909.47
Total Funds Drawdown	\$2,030.00	\$12,309.00
Program Funds Drawdown	\$2,030.00	\$12,309.00
Program Income Drawdown	\$0.00	\$0.00
Program Income Received	\$0.00	\$0.00
Total Funds Expended	\$2,030.00	\$12,309.00
Lafourche Parish Council	\$0.00	\$0.00
Pan American Engineers Inc	\$2,030.00	\$12,309.00
Most Impacted and Distressed Expended	\$0.00	\$0.00
Match Contributed	\$0.00	\$0.00

Activity Description:

This activity is grants management for Planning on behalf of Lafourche Parish for the Infrastructure Long Term Community Recovery program.

Location Description:

See Location Description for ILTR - 00142.

Activity Progress Narrative:

No APA necessary. Budget funds moved from ITPD - 00007 to ITPD - 00023. Expenditures this quarter were for program delivery for Long Term Community Recovery Project (Pam American).

Accomplishments Performance Measures

No Accomplishments Performance Measures

No Beneficiaries Performance Measures found.

Activity Locations

No Activity Locations found.

Other Funding Sources Budgeted - Detail

No Other Match Funding Sources Found

Other Funding Sources No Other Funding Sources Found Total Other Funding Sources Amount

Project # / Title: 0022 / Infrastructure - Local Government

Grantee Activity Number:	ILOC - 00002
Activity Title:	NRCS - Match Program

Activitiy Category:	Activity Status:
Rehabilitation/reconstruction of a public improvement	Completed
Project Number:	Project Title:
0022	Infrastructure - Local Government
Projected Start Date:	Projected End Date:
05/27/2008	12/31/2018
Benefit Type: Area Benefit (Census)	Completed Activity Actual End Date:
National Objective:	Responsible Organization:
Urgent Need	St. Tammany Parish Government

Overall Total Projected Budget from All Sources Total Budget Total Obligated Total Funds Drawdown Program Funds Drawdown Program Income Drawdown	Apr 1 thru Jun 30, 2019 N/A \$0.00 \$0.00 \$0.00 \$0.00 \$0.00 \$0.00	To Date \$774,167.32 \$774,167.32 \$774,167.32 \$774,167.32 \$774,167.32 \$0.00 \$0.00
Total Funds Expended	\$0.00	\$774,167.32
Most Impacted and Distressed Expended	\$0.00	\$0.00



Match Contributed

Activity Description:

This project removes storm debris from various waterways throughout St. Tammany Parish.

Location Description:

St. Tammany Parish: parish-wide

Activity Progress Narrative:

Accomplishments Performance Measures

	This Report Period	Cumulative Actual Total / Expected
	Total	Total
# of Linear feet of Public	0	0/1650965
# of Linear miles of Public	0	0/0

Beneficiaries Performance Measures

	Beneficiaries - Area Benefit Census Method		d	
	Low	Mod	Total	Low/Mod
# of Persons	30440	26063	188926	29.91
· · · · · · · · · · · · · · · · · · ·				
LMI%:				29.91

Activity Locations

No Activity Locations found.

Other Funding Sources Budgeted - Detail

No Other Match Funding Sources Found

Other Funding Sources

No Other Funding Sources Found Total Other Funding Sources



Activitiy Category:	Activity Status:
Rehabilitation/reconstruction of public facilities	Under Way
Project Number:	Project Title:
0022	Infrastructure - Local Government
Projected Start Date:	Projected End Date:
10/30/2008	10/30/2019
Benefit Type: Area Benefit (Census)	Completed Activity Actual End Date:
National Objective:	Responsible Organization:
Low/Mod	Orleans Parish School Board

Overall	Apr 1 thru Jun 30, 2019	To Date
Total Projected Budget from All Sources	N/A	\$4,413,255.43
Total Budget	\$0.00	\$4,413,255.43
Total Obligated	\$0.00	\$4,413,255.43
Total Funds Drawdown	\$0.00	\$4,413,255.43
Program Funds Drawdown	\$0.00	\$4,413,255.43
Program Income Drawdown	\$0.00	\$0.00
Program Income Received	\$0.00	\$0.00
Total Funds Expended	\$0.00	\$4,413,255.43
Orleans Parish School Board	\$0.00	\$4,413,255.43
Most Impacted and Distressed Expended	\$0.00	\$0.00
Match Contributed	\$0.00	\$0.00

Activity Description:

This project will fund interior and exterior renovations to buildings A, B, C & D including installation of a reflected ceiling; and new construction of additional facilities such as a greenhouse, an exterior elevator and bridge, basketball court and playground equipment in four areas, and a new laundry facility for Mahalia Jackson Education Facility. The remaining funds for this activity are held in the 2nd grant Katrina/Rita, under I2OC - 000003. Additional funds for this project (and performance measures) are under IEDU - 00049 and ILTR - 00056 in the 1st Katrina/Rita grant.

Location Description:

2101 Freret Street, New Orleans, LA 70113

Activity Progress Narrative:

No expenditures this quarter, only a change in DRGR Action Plan.



Accomplishments Performance Measures

	This Report Period	Cumulative Actual Total / Expected
	Total	Total
# of public facilities	0	0/4

Beneficiaries Performance Measures

	Beneficiarie	Beneficiaries - Area Benefit Census Method		
	Low	Mod	Total	Low/Mod
# of Persons	0	0	32839	0.00
LMI%:				77.4

Activity Locations

No Activity Locations found.

Other Funding Sources Budgeted - Detail

No Other Match Funding Sources Found

Other Funding Sources	Amount
FEMA Public Assistance	\$3,737,293.00
Private Funds	\$3,408,067.00
Total Other Funding Sources	\$7,145,360.00



ILOC - 00014A Pres. Resource Cntr. - Operation Comeback -Rehab.

Activitiy Category:

Rehabilitation/reconstruction of residential structures

Project Number:

0022

Projected Start Date:

03/08/2010

Benefit Type: Direct Benefit (Households)

National Objective:

Slums and Blight

Activity Status: Under Way Project Title: Infrastructure - Local Government Projected End Date: 09/16/2019 Completed Activity Actual End Date:

Responsible Organization: New Orleans Redevelopment Authority

Overall	Apr 1 thru Jun 30, 2019	To Date
Total Projected Budget from All Sources	N/A	\$828,753.49
Total Budget	\$0.00	\$828,753.49
Total Obligated	\$0.00	\$828,753.49
Total Funds Drawdown	\$0.00	\$828,753.49
Program Funds Drawdown	\$0.00	\$828,753.49
Program Income Drawdown	\$0.00	\$0.00
Program Income Received	\$0.00	\$0.00
Total Funds Expended	\$0.00	\$828,753.49
New Orleans Redevelopment Authority	\$0.00	\$828,753.49
Most Impacted and Distressed Expended	\$0.00	\$0.00
Match Contributed	\$0.00	\$0.00

Activity Description:

This project centers on the historic preservation of 3 residential locations. These locations were chosen with an eye toward revitalizing the residential areas and rebuilding the neighborhood community. Typical purchasers of the residential properties under this program are low-moderate income and new to homeownership, and providing these populations with reasonable housing is a good way to begin increasing occupancy in an area where only about 50% of the residents have returned.

Location Description:

5450-52 Dauphine St., 1423 N. Claiborne Ave., 2404-06 St. Ann St.

Activity Progress Narrative:

No expenditures this quarter, only a change in DRGR Action Plan.





Accomplishments Performance Measures

	This Report Period	Cumulative Actual Total / Expected
	Total	Total
# of Properties	0	0/3
	This Report Period	Cumulative Actual Total / Expected
	Total	Total
# of Housing Units	0	0/3
# of Singlefamily Units	0	0/3

Beneficiaries Performance Measures

	This Report Period		Cumulative Actual Total / Expected				
	Low	Mod	Total	Low	Mod	Total	Low/Mod
# of Households	0	0	0	0/0	0/0	0/3	0
# Owner Households	0	0	0	0/0	0/0	0/3	0

Activity Locations

No Activity Locations found.

Other Funding Sources Budgeted - Detail

No Other Match Funding Sources Found

Other Funding Sources

No Other Funding Sources Found Total Other Funding Sources



Activitiy Category:	Activity Status:
Planning	Under Way
Project Number:	Project Title:
0022	Infrastructure - Local Government
Projected Start Date:	Projected End Date:
10/06/2010	06/30/2019
Benefit Type: Area Benefit (Census)	Completed Activity Actual End Date:
National Objective:	Responsible Organization:
N/A	Southeast Louisiana Flood Protection Authority East

Overall Total Projected Budget from All Sources	Apr 1 thru Jun 30, 2019 N/A	To Date
Total Budget	\$0.00	\$900,000.00 \$900,000.00
Total Obligated	\$0.00	\$900,000.00
Total Funds Drawdown	\$225,012.50	\$899,092.14
Program Funds Drawdown	\$225,012.50 \$0.00	\$899,092.14
Program Income Drawdown Program Income Received	\$0.00 \$0.00	\$0.00 \$0.00
Total Funds Expended	\$225,012.50	\$899,092.14
Southeast Louisiana Flood Protection Authority East	\$225,012.50	\$899,092.14
Most Impacted and Distressed Expended	\$0.00	\$0.00
Match Contributed	\$0.00	\$0.00

Activity Description:

This activity conducts planning and study activities related to flood protection for several risk-prone areas in St. Charles, Jefferson, and Orleans Parishes. Additionally, a "Levee Information Management System" will added to the project studies for the development and implementation of a Document Management System to manage and store electronic documents to the Southeast Louisiana Flood Protection Authority assets.

Location Description:

This area covers several areas in St. Charles, Jefferson, and Orleans Parishes.

Activity Progress Narrative:

Expenditures for this quarter were for professional services by VInformatix including software architecture, internal and external kick-off meetings, client communications and status updates, web software, database development and analysis, project management performed.

Accomplishments Performance Measures

This Report Period

Total

Cumulative Actual Total / Expected Total



	Beneficiaries	Beneficiaries - Area Benefit Census Method		
	Low	Mod	Total	Low/Mod
# of Persons	9098	4970	26894	52.31
LMI%:				52.31

Activity Locations

No Activity Locations found.

Other Funding Sources Budgeted - Detail

No Other Match Funding Sources Found

Other Funding Sources

No Other Funding Sources Found Total Other Funding Sources



ILOC - 00019 O.C. Haley Corridor Anchor Building

Activitiy Category:	Activity Status:
Econ. development or recovery activity that creates/retains	Under Way
Project Number:	Project Title:
0022	Infrastructure - Local Government
Projected Start Date:	Projected End Date:
08/13/2010	09/16/2019
Benefit Type: Area Benefit (Census)	Completed Activity Actual End Date:
National Objective:	Responsible Organization:
Slums and Blight	New Orleans Redevelopment Authority

Overall	Apr 1 thru Jun 30, 2019	To Date
Total Projected Budget from All Sources	N/A	\$2,120,000.00
Total Budget	\$0.00	\$2,120,000.00
Total Obligated	\$0.00	\$2,120,000.00
Total Funds Drawdown	\$0.00	\$2,120,000.00
Program Funds Drawdown	\$0.00	\$2,120,000.00
Program Income Drawdown	\$0.00	\$0.00
Program Income Received	\$0.00	\$0.00
Total Funds Expended	\$0.00	\$2,120,000.00
New Orleans Redevelopment Authority	\$0.00	\$2,120,000.00
Most Impacted and Distressed Expended	\$0.00	\$0.00
Match Contributed	\$0.00	\$0.00

Activity Description:

The disaster recovery CDBG funds will be used by the New Orleans Redevelopment Authority (NORA) as gap financing for the construction of a new mixed-use building at 1409 Oretha Castle Haley Boulevard. This project, in partnership with the non-profit developer Gulf Coast Housing Partnership, will construct an 83,000 square foot building, including 20,000 square feet of commercial space for NORA offices and three retailers and 63,000 square for a 70 unit multi-family housing development for low-moderate income seniors age 55 and over.

Location Description:

1409 Oretha Castle Haley Blvd., New Orleans, LA 70113

Activity Progress Narrative:

No expenditures this quarter, only a change in DRGR Action Plan.

Accomplishments Performance Measures

This Report Period Total Cumulative Actual Total / Expected Total



0

Beneficiaries Performance Measures

	Beneficiaries - Area Benefit Census Method			
	Low	Mod	Total	Low/Mod
# of Persons	3601	1568	7452	69.36
LMI%:				69.36

Activity Locations

No Activity Locations found.

Other Funding Sources Budgeted - Detail

No Other Match Funding Sources Found

Community Development Block Grant Private Funds Total Other Funding Sources Amount \$8,181,036.00 \$8,468,595.00

\$16,649,631.00





ILOC - 00020 Delgado Comm. Coll. Maintenance & Warehouse Bldng.

Activitiy Category:	Activity Status:
Rehabilitation/reconstruction of public facilities	Under Way
Project Number:	Project Title:
0022	Infrastructure - Local Government
Projected Start Date:	Projected End Date:
10/06/2010	12/31/2019
Benefit Type: Area Benefit (Census)	Completed Activity Actual End Date:
National Objective:	Responsible Organization:
Urgent Need	Division of Administration Facility Planning

Overall Total Projected Budget from All Sources	Apr 1 thru Jun 30, 2019 N/A	To Date \$3,070,287.84
Total Budget	\$0.00	\$3,070,287.84
Total Obligated	\$0.00	\$3,070,287.84
Total Funds Drawdown	\$164,652.47	\$3,070,287.84
Program Funds Drawdown	\$164,652.47	\$3,070,287.84
Program Income Drawdown	\$0.00	\$0.00
Program Income Received	\$0.00	\$0.00
Total Funds Expended	\$164,652.47	\$3,070,287.84
Division of Administration Facility Planning	\$164,652.47	\$3,070,287.84
Most Impacted and Distressed Expended	\$0.00	\$0.00
Match Contributed	\$0.00	\$0.00

Activity Description:

The object of this project is to build a new maintenance/warehouse building which will house the entire Maintenance Dept., Grounds Crew, and Property Control for Delgado Community College.

Location Description:

615 City Park Avenue, New Orleans, LA 70119

Activity Progress Narrative:

Draw also includes prime contractor One Construction's request for retainage. This is the final payment request for the project and will zero out the CDBG-DR budget.

Accomplishments Performance Measures

	This Report Period	Cumulative Actual Total / Expected
	Total	Total
# of public facilities	0	0/1
# of Non-business Organizations	0	0/1



	Beneficiarie	Beneficiaries - Area Benefit Census Method		
	Low	Mod	Total	Low/Mod
# of Persons	175621	79523	467013	54.63
LMI%:				54.63

Activity Locations

No Activity Locations found.

Other Funding Sources Budgeted - Detail

No Other Match Funding Sources Found

Other Funding Sources	Amount
FEMA Public Assistance	\$1,001,300.00
Local Funds	\$117,916.61
Total Other Funding Sources	\$1,119,216.61



Grantee Activity Number:	ILOC - 00032
Activity Title:	Greater New Orleans Community Health Connection
Activitiy Category:	Activity Status:
Public services	Completed
Project Number:	Project Title:
0022	Infrastructure - Local Government
Projected Start Date:	Projected End Date:
12/17/2010	01/09/2015
Benefit Type:	Completed Activity Actual End Date:

Direct Benefit (Persons)
National Objective:

Low/Mod

Responsible Organization: Louisiana Department of Health and Hospitals

Overall Total Projected Budget from All Sources	Apr 1 thru Jun 30, 2019 N/A	To Date \$32,500,000.00
Total Budget	\$0.00	\$32,500,000.00
Total Obligated	\$0.00	\$32,500,000.00
Total Funds Drawdown	\$0.00	\$32,500,000.00
Program Funds Drawdown	\$0.00	\$32,500,000.00
Program Income Drawdown	\$0.00	\$0.00
Program Income Received	\$0.00	\$0.00
Total Funds Expended	\$0.00	\$32,500,000.00
Most Impacted and Distressed Expended	\$0.00	\$0.00
Match Contributed	\$0.00	\$0.00

Activity Description:

The Greater New Orleans Community Health Connection (GNOCHC) is a new Medicaid Section 1115 Waiver Demonstration program to provide primary and behavioral health care services to low-income, uninsured adults in the Greater New Orleans area between October 1, 2010 and Deember 31, 2013. This program is an outgrowth of a three-year Primary Care Access and Stabilization Grant (PCASG) that ended in September 2010. This program (GNOCHC) will transition PCASG providers to a financially sustainability model that incorporates Medicaid, LaCHIP, and other payor sources as the revenue base by January 1, 2014, when a majority of low-income uninsured adults will have health care coverage either through Medicaid or the State Health Benefits Exchange as mandated by the federal health care reform Affordable Care Act (ACA). The direct beneficiaries benefitting from this program will be reported once this activity goes through closeout.

Location Description:

Greater New Orleans area, including Orleans, St. Bernard, Plaquemines, and Jefferson Parishes

Activity Progress Narrative:



Accomplishments Performance Measures

	This Report Period	Cumulative Actual Total / Expected
	Total	Total
# of public facilities	0	0/25
# of Non-business Organizations	0	0/25

Beneficiaries Performance Measures

	This Report Period		Cumulative Actual Total / Expected				
	Low	Mod	Total	Low	Mod	Total	Low/Mod
# of Persons	0	0	0	0/0	0/0	0/0	0

Activity Locations

No Activity Locations found.

Other Funding Sources Budgeted - Detail

No Other Match Funding Sources Found

Other Funding Sources	Amount
Private Funds	\$54,774,086.00
Total Other Funding Sources	\$54,774,086.00



Activitiy Category:	Activity Status:
Public services	Completed
Project Number:	Project Title:
0022	Infrastructure - Local Government
Projected Start Date:	Projected End Date:
05/12/2011	12/28/2011
Benefit Type: Area Benefit (Census)	Completed Activity Actual End Date:
National Objective:	Responsible Organization:
Urgent Need	Capital Area Transit System

Overall	Apr 1 thru Jun 30, 2019	To Date
Total Projected Budget from All Sources	N/A	\$500,000.00
Total Budget	\$0.00	\$500,000.00
Total Obligated	\$0.00	\$500,000.00
Total Funds Drawdown	\$0.00	\$500,000.00
Program Funds Drawdown	\$0.00	\$500,000.00
Program Income Drawdown	\$0.00	\$0.00
Program Income Received	\$0.00	\$0.00
Total Funds Expended	\$0.00	\$500,000.00
Capital Area Transit System	\$0.00	\$500,000.00
Most Impacted and Distressed Expended	\$0.00	\$0.00
Match Contributed	\$0.00	\$0.00

Activity Description:

This project provides subsidy funds in the amount of \$500,000 to address the urgent need created by the relocation of thousands of low-income persons to Baton Rouge thereby creating severe stress on the transit system budget. The projected performance measure is persons benefitting from the target area of the City of Baton Rouge.

Location Description:

City of Baton Rouge

Activity Progress Narrative:

No expenditures this quarter. Activity status changed to completed.

Accomplishments Performance Measures

This Report Period Total Cumulative Actual Total / Expected Total



0

0/0

Beneficiaries Performance Measures

	Beneficiaries - Area Benefit Census Method			
	Low	Mod	Total	Low/Mod
# of Persons	75317	36919	215370	52.11
LMI%:				52.11

Activity Locations

No Activity Locations found.

Other Funding Sources Budgeted - Detail

No Other Match Funding Sources Found

Other Funding Sources

No Other Funding Sources Found Total Other Funding Sources



ILOC - 00055

Activitiy Category:	Activity Status:
Rehabilitation/reconstruction of a public improvement	Under Way
Project Number:	Project Title:
0022	Infrastructure - Local Government
Projected Start Date:	Projected End Date:
09/04/2013	09/30/2019
Benefit Type: Area Benefit (Census)	Completed Activity Actual End Date:
National Objective:	Responsible Organization:
Low/Mod	Jefferson Parish

Overall	Apr 1 thru Jun 30, 2019	To Date
Total Projected Budget from All Sources	N/A	\$1,744,265.00
Total Budget	\$0.00	\$1,744,265.00
Total Obligated	\$0.00	\$1,744,265.00
Total Funds Drawdown	\$0.00	\$1,744,265.00
Program Funds Drawdown	\$0.00	\$1,744,265.00
Program Income Drawdown	\$0.00	\$0.00
Program Income Received	\$0.00	\$0.00
Total Funds Expended	\$0.00	\$1,744,265.00
Jefferson Parish	\$0.00	\$1,744,265.00
Most Impacted and Distressed Expended	\$0.00	\$0.00
Match Contributed	\$0.00	\$0.00

Activity Description:

This project funds improvements to drainage of the 17th Street Canal, which forms a portion of the border between Jefferson and Orleans Parish, Louisiana. The project will involve widening, deepening, and lining the canal to increase its drainage conveyance. Additional funds includes \$2,312,825.70 in Jefferson Parish Capital projects and \$7,528,910.92 from the Orleans Parish Sewerage and Water Board budget.

Location Description:

Airline Highway & Hoey Canal, Metairie, LA 70002

Activity Progress Narrative:

No expenditures this quarter, only a change in DRGR Action Plan.

Accomplishments Performance Measures

	This Report Period	Cumulative Actual Total / Expected
	Total	Total
# of Linear feet of Public	0	0/730



	Beneficiaries - A	Beneficiaries - Area Benefit Census Method		
	Low	Mod	Total	Low/Mod
# of Persons	14647	6893	39192	54.96
LMI%:				54.96

Activity Locations

No Activity Locations found.

Other Funding Sources Budgeted - Detail

No Other Match Funding Sources Found

Other Funding Sources	Amount
Local Funds	\$9,841,736.62
Total Other Funding Sources	\$9,841,736.62

Project # / Title: 0024 / Infrastructure - Primary and Secondary Education

Grantee Activity Number:	IEDU - 00002	
Activity Title:	Walter L. Cohen Senior High	
Activitiy Category:	Activity Status:	
Rehabilitation/reconstruction of public facilities	Completed	
Project Number:	Project Title:	
0024	Infrastructure - Primary and Secondary Education	
Projected Start Date:	Projected End Date:	
10/29/2007	09/26/2018	
Benefit Type: Area Benefit (Census)	Completed Activity Actual End Date:	
National Objective:	Responsible Organization:	
Low/Mod	Louisiana Department of Education/Recovery School	

Overall	Apr 1 thru Jun 30, 2019	To Date
Total Projected Budget from All Sources	N/A	\$1,034,541.00
Total Budget	\$0.00	\$1,034,541.00



Total Obligated Total Funds Drawdown	\$0.00 \$0.00	\$1,034,541.00 \$1,034,541.00
Program Funds Drawdown	\$0.00	\$1,034,541.00
Program Income Drawdown Program Income Received	\$0.00 \$0.00	\$0.00 \$0.00
Total Funds Expended	\$0.00	\$1,034,541.00
Louisiana Department of Education/Recovery School	\$0.00	\$1,034,541.00
Most Impacted and Distressed Expended	\$0.00	\$0.00
Match Contributed	\$0.00	\$0.00

Activity Description:

This project repairs and restores Walter L. Cohen Senior High to its pre-Katrina condition.

Location Description:

3520 Dryades Street, New Orleans, LA 70115

Activity Progress Narrative:

No expenditures this quarter. Activity status changed to completed.

Accomplishments Performance Measures

	This Report Period	Cumulative Actual Total / Expected
	Total	Total
# of public facilities	0	0/1

Beneficiaries Performance Measures

	Beneficiaries - A	Beneficiaries - Area Benefit Census Method			
	Low	Mod	Total	Low/Mod	
# of Persons	175621	79523	467013	54.63	
LMI%:				54.63	

Activity Locations

No Activity Locations found.

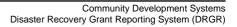
Other Funding Sources Budgeted - Detail

No Other Match Funding Sources Found

Other Funding Sources

Total Other Funding Sources

\$3,503,664.00





Private Funds

Total Other Funding Sources



IEDU - 00004 A. D. Crossman Elementary

Activitiy Category:	Activity Status:
Rehabilitation/reconstruction of public facilities	Completed
Project Number:	Project Title:
0024	Infrastructure - Primary and Secondary Education
Projected Start Date:	Projected End Date:
10/27/2007	06/03/2008
Benefit Type: Area Benefit (Census)	Completed Activity Actual End Date:
National Objective:	Responsible Organization:
Low/Mod	Louisiana Department of Education/Recovery School

Overall	Apr 1 thru Jun 30, 2019	To Date
Total Projected Budget from All Sources	N/A	\$1,537,520.88
Total Budget	\$0.00	\$1,537,520.88
Total Obligated	\$0.00	\$1,537,520.88
Total Funds Drawdown	\$0.00	\$1,537,520.88
Program Funds Drawdown	\$0.00	\$1,537,520.88
Program Income Drawdown	\$0.00	\$0.00
Program Income Received	\$0.00	\$0.00
Total Funds Expended	\$0.00	\$1,537,520.88
Louisiana Department of Education/Recovery School	\$0.00	\$1,537,520.88
Most Impacted and Distressed Expended	\$0.00	\$0.00
Match Contributed	\$0.00	\$0.00

Activity Description:

This project repairs and restores A. D. Crossman Elementary to its pre-Katrina condition.

Location Description:

4407 S. Carrollton Ave., New Orleans, LA 70117

Activity Progress Narrative:

No expenditures this quarter, only a change in DRGR Action Plan.

	This Report Period	Cumulative Actual Total / Expected
	Total	Total
# of public facilities	0	0/1



	Beneficiaries	Beneficiaries - Area Benefit Census Method		
	Low	Mod	Total	Low/Mod
# of Persons	175621	79523	467013	54.63
LMI%:				54.63

Activity Locations

No Activity Locations found.

Other Funding Sources Budgeted - Detail

Other Funding Sources	Amount
FEMA Public Assistance	\$198,725.00
Private Funds	\$55,000.00
Total Other Funding Sources	\$253,725.00



Grantee Activity Number: Activity Title:

Activitiy Category:	Activity Status:
Rehabilitation/reconstruction of public facilities	Completed
Project Number:	Project Title:
0024	Infrastructure - Primary and Secondary Education
Projected Start Date:	Projected End Date:
10/29/2007	06/13/2014
Benefit Type: Area Benefit (Census)	Completed Activity Actual End Date:
National Objective:	Responsible Organization:
Low/Mod	Louisiana Department of Education/Recovery School

Overall	Apr 1 thru Jun 30, 2019	To Date
Total Projected Budget from All Sources	N/A	\$2,506,522.26
Total Budget	\$0.00	\$2,506,522.26
Total Obligated	\$0.00	\$2,506,522.26
Total Funds Drawdown	\$0.00	\$2,506,522.26
Program Funds Drawdown	\$0.00	\$2,506,522.26
Program Income Drawdown	\$0.00	\$0.00
Program Income Received	\$0.00	\$0.00
Total Funds Expended	\$0.00	\$2,506,522.26
Louisiana Department of Education/Recovery School	\$0.00	\$2,506,522.26
Most Impacted and Distressed Expended	\$0.00	\$0.00
Match Contributed	\$0.00	\$0.00

Activity Description:

This project repairs and restores Dr. Charles Drew Elementary to its pre-Katrina condition.

Location Description:

3819 St. Claude Ave., New Orleans, LA 70117

Activity Progress Narrative:

No expenditures this quarter, only updates to the performance metrics and activity status for close-out.

	This Report Period	Cumulative Actual Total / Expected
	Total	Total
# of public facilities	1	1/1



	Beneficiarie	Beneficiaries - Area Benefit Census Method		
	Low	Mod	Total	Low/Mod
# of Persons	175621	79523	467013	54.63
LMI%:				54.63

Activity Locations

No Activity Locations found.

Other Funding Sources Budgeted - Detail

Other Funding Sources	Amount
FEMA Public Assistance	\$177,043.00
Total Other Funding Sources	\$177,043.00



NOCCA/Live Oak Middle

Activitiy Category:	Activity Status:
Rehabilitation/reconstruction of public facilities	Completed
Project Number:	Project Title:
0024	Infrastructure - Primary and Secondary Education
Projected Start Date:	Projected End Date:
06/13/2008	06/13/2014
Benefit Type: Area Benefit (Census)	Completed Activity Actual End Date:
National Objective:	Responsible Organization:
Low/Mod	Louisiana Department of Education/Recovery School

Overall	Apr 1 thru Jun 30, 2019	To Date
Total Projected Budget from All Sources	N/A	\$1,906,089.83
Total Budget	\$0.00	\$1,906,089.83
Total Obligated	\$0.00	\$1,906,089.83
Total Funds Drawdown	\$0.00	\$1,906,089.83
Program Funds Drawdown	\$0.00	\$1,906,089.83
Program Income Drawdown	\$0.00	\$0.00
Program Income Received	\$0.00	\$0.00
Total Funds Expended	\$0.00	\$1,906,089.83
Louisiana Department of Education/Recovery School	\$0.00	\$1,906,089.83
Most Impacted and Distressed Expended	\$0.00	\$0.00
Match Contributed	\$0.00	\$0.00

Ancillary Activities

Responsible Organization	Activity Type	Project #	Grantee Activity #	Activity Title	Program Income Account
Louisiana Department of Education/Recovery School District	Rehabilitation/reconstru ction of public facilities		IEDU - 00065	Live Oak Elementary (2)	General Account

Association Description:

IEDU - 00065 continues repairs started in IEDU - 00011 for the Live Oak Elementary School in the City of New Orleans.

Activity Description:

This project repaired such things as the fire alarm, PA system, Fire/Life safety systems, and air conditioning of NOCCA/Live Oak Middle. The performance measure is counted in this activity, as IEDU - 00065 continues repairs of Live Oak.

Location Description:

3128 Constance Street, New Orleans, LA 70115



Activity Progress Narrative:

No expenditures this quarter, only a change in DRGR Action Plan.

Accomplishments Performance Measures

	This Report Period	Cumulative Actual Total / Expected
	Total	Total
# of public facilities	0	0/1

Beneficiaries Performance Measures

	Beneficiarie	Beneficiaries - Area Benefit Census Method			
	Low	Mod	Total	Low/Mod	
# of Persons	175621	79523	467013	54.63	
LMI%:				54.63	

Activity Locations

No Activity Locations found.

Other Funding Sources Budgeted - Detail

Other Funding Sources	Amount
FEMA Public Assistance	\$313,098.46
Total Other Funding Sources	\$313,098.46



Activitiy Category:	Activity Status:
Rehabilitation/reconstruction of public facilities	Completed
Project Number:	Project Title:
0024	Infrastructure - Primary and Secondary Education
Projected Start Date:	Projected End Date:
10/29/2007	01/24/2018
Benefit Type: Area Benefit (Census)	Completed Activity Actual End Date:
National Objective:	Responsible Organization:
Low/Mod	Louisiana Department of Education/Recovery School

Overall	Apr 1 thru Jun 30, 2019	To Date
Total Projected Budget from All Sources	N/A	\$3,334,646.00
Total Budget	\$0.00	\$3,334,646.00
Total Obligated	\$0.00	\$3,334,646.00
Total Funds Drawdown	\$0.00	\$3,334,646.00
Program Funds Drawdown	\$0.00	\$3,334,646.00
Program Income Drawdown	\$0.00	\$0.00
Program Income Received	\$0.00	\$0.00
Total Funds Expended	\$0.00	\$3,334,646.00
Louisiana Department of Education/Recovery School	\$0.00	\$3,334,646.00
Most Impacted and Distressed Expended	\$0.00	\$0.00
Match Contributed	\$0.00	\$0.00

Activity Description:

This project repairs and restores Martin Luther King Elementary to its pre-Katrina condition.

Location Description:

1617 Caffin Street, New Orleans, LA 70117

Activity Progress Narrative:

No expenditures this quarter, only updates to the performance metrics and activity status for close-out.

	This Report Period	Cumulative Actual Total / Expected
	Total	Total
# of public facilities	1	1/1



	Beneficiaries	Beneficiaries - Area Benefit Census Method			
	Low	Mod	Total	Low/Mod	
# of Persons	175621	79523	467013	54.63	
LMI%:				54.63	

Activity Locations

No Activity Locations found.

Other Funding Sources Budgeted - Detail

Other Funding Sources	Amount
FEMA Public Assistance	\$2,519,989.00
Private Funds	\$3,000.00
Total Other Funding Sources	\$2,522,989.00



Village de L'est Elementary

Activitiy Category:	Activity Status:
Rehabilitation/reconstruction of public facilities	Completed
Project Number:	Project Title:
0024	Infrastructure - Primary and Secondary Education
Projected Start Date:	Projected End Date:
06/13/2008	09/30/2008
Benefit Type: Area Benefit (Census)	Completed Activity Actual End Date:
National Objective:	Responsible Organization:
Low/Mod	Louisiana Department of Education/Recovery School

Overall	Apr 1 thru Jun 30, 2019	To Date
Total Projected Budget from All Sources	N/A	\$1,494,287.00
Total Budget	\$0.00	\$1,494,287.00
Total Obligated	\$0.00	\$1,494,287.00
Total Funds Drawdown	\$0.00	\$1,494,287.00
Program Funds Drawdown	\$0.00	\$1,494,287.00
Program Income Drawdown	\$0.00	\$0.00
Program Income Received	\$0.00	\$0.00
Total Funds Expended	\$0.00	\$1,494,287.00
Louisiana Department of Education/Recovery School	\$0.00	\$1,494,287.00
Most Impacted and Distressed Expended	\$0.00	\$0.00
Match Contributed	\$0.00	\$0.00

Ancillary Activities

Responsible Organization	Activity Type	Project #	Grantee Activity #	Activity Title	Program Income Account
Louisiana Department of Education/Recovery School District	Rehabilitation/reconstru ction of public facilities	0024	IEDU - 00114	Master Plan Refurb. /Village De L'est Elementary	General Account

Association Description:

IEDU - 00114 refurbishes the same school as this activity (IEDU - 00017), but is a different phase of rehabilitation work.

Activity Description:

This project repairs electrical wiring and hardware, air conditioning and heating infrastructure, as well as door repairs and rekeying, code upgrades and fire alarm system repairs for Village de L'est Elementary School. The performance measure is counted in this activity, as IEDU - 00114 continues repairs of Village de L'est.

Location Description:

5100 Cannes St., New Orleans, LA 70129



Activity Progress Narrative:

No expenditures this quarter, only a change in DRGR Action Plan.

Accomplishments Performance Measures

	This Report Period	Cumulative Actual Total / Expected
	Total	Total
# of public facilities	0	0/1

Beneficiaries Performance Measures

Beneficiaries - Area Benefit C			ensus Method	
	Low	Mod	Total	Low/Mod
# of Persons	175621	79523	467013	54.63
LMI%:				54.63

Activity Locations

No Activity Locations found.

Other Funding Sources Budgeted - Detail

Other Funding Sources	Amount
FEMA Public Assistance	\$153,087.20
Total Other Funding Sources	\$153,087.20





Activitiy Category:	Activity Status:
Rehabilitation/reconstruction of public facilities	Completed
Project Number:	Project Title:
0024	Infrastructure - Primary and Secondary Education
Projected Start Date:	Projected End Date:
10/29/2007	06/13/2014
Benefit Type: Area Benefit (Census)	Completed Activity Actual End Date:
National Objective:	Responsible Organization:
Low/Mod	Louisiana Department of Education/Recovery School

Overall	Apr 1 thru Jun 30, 2019	To Date
Total Projected Budget from All Sources	N/A	\$10,703,395.00
Total Budget	\$0.00	\$10,703,395.00
Total Obligated	\$0.00	\$10,703,395.00
Total Funds Drawdown	\$0.00	\$10,703,395.00
Program Funds Drawdown	\$0.00	\$10,703,395.00
Program Income Drawdown	\$0.00	\$0.00
Program Income Received	\$0.00	\$0.00
Total Funds Expended	\$0.00	\$10,703,395.00
Louisiana Department of Education/Recovery School	\$0.00	\$10,703,395.00
Most Impacted and Distressed Expended	\$0.00	\$0.00
Match Contributed	\$0.00	\$0.00

Activity Description:

This project repairs and restores Booker T. Washington Senior High to its pre-Katrina condition.

Location Description:

2101 South Roman St., New Orleans, LA 70125

Activity Progress Narrative:

No expenditures this quarter, only a change in DRGR Action Plan.

	This Report Period	Cumulative Actual Total / Expected
	Total	Total
# of public facilities	0	0/1



	Beneficiaries	Beneficiaries - Area Benefit Census Method		
	Low	Mod	Total	Low/Mod
# of Persons	175621	79523	467013	54.63
LMI%:				54.63

Activity Locations

No Activity Locations found.

Other Funding Sources Budgeted - Detail

Other Funding Sources	Amount
FEMA Public Assistance	\$1,286,742.00
Total Other Funding Sources	\$1,286,742.00



Activitiy Category:	Activity Status:
Rehabilitation/reconstruction of public facilities	Completed
Project Number:	Project Title:
0024	Infrastructure - Primary and Secondary Education
Projected Start Date:	Projected End Date:
10/29/2007	12/12/2017
Benefit Type: Area Benefit (Census)	Completed Activity Actual End Date:
National Objective:	Responsible Organization:
Low/Mod	Louisiana Department of Education/Recovery School

Overall	Apr 1 thru Jun 30, 2019	To Date
Total Projected Budget from All Sources	N/A	\$896,091.00
Total Budget	\$0.00	\$896,091.00
Total Obligated	\$0.00	\$896,091.00
Total Funds Drawdown	\$0.00	\$896,091.00
Program Funds Drawdown	\$0.00	\$896,091.00
Program Income Drawdown	\$0.00	\$0.00
Program Income Received	\$0.00	\$0.00
Total Funds Expended	\$0.00	\$896,091.00
Louisiana Department of Education/Recovery School	\$0.00	\$896,091.00
Most Impacted and Distressed Expended	\$0.00	\$0.00
Match Contributed	\$0.00	\$0.00

Activity Description:

This project repairs and restores Sylvanie Williams Elementary to its pre-Katrina condition.

Location Description:

3127 M. L. King Jr. Blvd., New Orleans, LA 70125

Activity Progress Narrative:

No expenditures this quarter, only a change in DRGR Action Plan.

	This Report Period	Cumulative Actual Total / Expected
	Total	Total
# of public facilities	0	0/1



	Beneficiaries	Beneficiaries - Area Benefit Census Method		
	Low	Mod	Total	Low/Mod
# of Persons	175621	79523	467013	54.63
LMI%:				54.63

Activity Locations

No Activity Locations found.

Other Funding Sources Budgeted - Detail

Other Funding Sources	Amount
FEMA Public Assistance	\$1,642,121.00
Private Funds	\$55,000.00
Total Other Funding Sources	\$1,697,121.00



IEDU - 00040 Thurgood Marshall Middle School

Activitiy Category:	Activity Status:
Rehabilitation/reconstruction of public facilities	Completed
Project Number:	Project Title:
0024	Infrastructure - Primary and Secondary Education
Projected Start Date:	Projected End Date:
06/13/2008	06/13/2014
Benefit Type: Area Benefit (Census)	Completed Activity Actual End Date:
National Objective:	Responsible Organization:
Low/Mod	Louisiana Department of Education/Recovery School

Overall	Apr 1 thru Jun 30, 2019	To Date
Total Projected Budget from All Sources	N/A	\$7,488,618.03
Total Budget	\$0.00	\$7,488,618.03
Total Obligated	\$0.00	\$7,488,618.03
Total Funds Drawdown	\$0.00	\$7,488,618.03
Program Funds Drawdown	\$0.00	\$7,488,618.03
Program Income Drawdown	\$0.00	\$0.00
Program Income Received	\$0.00	\$0.00
Total Funds Expended	\$0.00	\$7,488,618.03
Louisiana Department of Education/Recovery School	\$0.00	\$7,488,618.03
Most Impacted and Distressed Expended	\$0.00	\$0.00
Match Contributed	\$0.00	\$0.00

Activity Description:

This project repairs FEMA ineligible repairs for Thurgood Marshall Middle using CDBG funding. This includes replacement of remainder of HVAC system, modernization of undamaged areas of 2nd and 3rd floors, as well as new roof, bathrooms, and electrical.

Location Description:

4621 Canal St., New Orleans, LA 70119

Activity Progress Narrative:

No expenditures this quarter, only a change in DRGR Action Plan.

	This Report Period	Cumulative Actual Total / Expected
	Total	Total
# of public facilities	0	0/1



	Beneficiaries	Beneficiaries - Area Benefit Census Method		
	Low	Mod	Total	Low/Mod
# of Persons	175621	79523	467013	54.63
LMI%:				54.63

Activity Locations

No Activity Locations found.

Other Funding Sources Budgeted - Detail

Other Funding Sources	Amount
FEMA Public Assistance	\$884,345.72
Private Funds	\$25,000.00
Total Other Funding Sources	\$909,345.72



Activitiy Category:	Activity Status:
Rehabilitation/reconstruction of public facilities	Completed
Project Number:	Project Title:
0024	Infrastructure - Primary and Secondary Education
Projected Start Date:	Projected End Date:
06/13/2008	01/05/2018
Benefit Type: Area Benefit (Census)	Completed Activity Actual End Date:
National Objective:	Responsible Organization:
Low/Mod	Louisiana Department of Education/Recovery School

Overall	Apr 1 thru Jun 30, 2019	To Date
Total Projected Budget from All Sources	N/A	\$11,196,285.27
Total Budget	\$0.00	\$11,196,285.27
Total Obligated	\$0.00	\$11,196,285.27
Total Funds Drawdown	\$0.00	\$11,196,285.27
Program Funds Drawdown	\$0.00	\$11,196,285.27
Program Income Drawdown	\$0.00	\$0.00
Program Income Received	\$0.00	\$0.00
Total Funds Expended	\$0.00	\$11,196,285.27
Louisiana Department of Education/Recovery School	\$0.00	\$11,196,285.27
Most Impacted and Distressed Expended	\$0.00	\$0.00
Match Contributed	\$0.00	\$0.00

Activity Description:

This project repairs FEMA ineligible repairs of William J. Guste Elementary School using CDBG funding. This includes replacement of HVAC system, modernization of 2nd floor, walls and ceilings, exterior and interior (courtyard) windows, and installation of modern IT and infrastructure, remodeled kitchen and lavatories, ADA compliance, replacement of doors and hardware, and new chase system for courtyard windows. Additionally, this project will fund science tables, stools, a refrigerator, and peg boards.

Location Description:

2825 Thalia St., New Orleans, LA 70113

Activity Progress Narrative:

No expenditures this quarter, only a change in DRGR Action Plan.

Accomplishments Performance Measures

This Report Period Total Cumulative Actual Total / Expected Total



	Beneficiaries	Beneficiaries - Area Benefit Census Method		
	Low	Mod	Total	Low/Mod
# of Persons	175621	79523	467013	54.63
LMI%:				54.63

Activity Locations

No Activity Locations found.

Other Funding Sources Budgeted - Detail

Other Funding Sources	Amount
FEMA Public Assistance	\$923,884.44
Private Funds	\$55,000.00
Total Other Funding Sources	\$978,884.44



Activitiy Category:	Activity Status:
Rehabilitation/reconstruction of public facilities	Under Way
Project Number:	Project Title:
0024	Infrastructure - Primary and Secondary Education
Projected Start Date:	Projected End Date:
10/30/2008	12/31/2019
Benefit Type: Area Benefit (Census)	Completed Activity Actual End Date:
National Objective:	Responsible Organization:
Low/Mod	Orleans Parish School Board

Overall	Apr 1 thru Jun 30, 2019	To Date
Total Projected Budget from All Sources	N/A	\$3,000,000.00
Total Budget	\$0.00	\$3,000,000.00
Total Obligated	\$0.00	\$3,000,000.00
Total Funds Drawdown	\$0.00	\$3,000,000.00
Program Funds Drawdown	\$0.00	\$3,000,000.00
Program Income Drawdown	\$0.00	\$0.00
Program Income Received	\$0.00	\$0.00
Total Funds Expended	\$0.00	\$3,000,000.00
Orleans Parish School Board	\$0.00	\$3,000,000.00
Most Impacted and Distressed Expended	\$0.00	\$0.00
Match Contributed	\$0.00	\$0.00

Activity Description:

This project will fund interior and exterior renovations to the buildings of the Mahalia Jackson Early Childhood and Family Learning Center, including installation of a reflected ceiling; new floors, walls, and fixtures; site work for new concrete curbs and walkways, asphalt paving, and new metal fencing and gates; repairs to existing roofs and exterior paint; replacing all systems components, such as HVAC, plumbing, electrical, and fire sprinkler systems. New construction for this project will include a greenhouse, an exterior elevator and bridge, a new basketball court, playground equipment, and a new laundry facility. Additional funding (and performance measures) for this project comes from ILOC - 00003 and ILTR - 00056 in the 1st Katrina/Rita grant.

Location Description:

2101 Freret Street, New Orleans, LA 70113

Activity Progress Narrative:

No expenditures this quarter, only a change in DRGR Action Plan.



Accomplishments Performance Measures

	This Report Period	Cumulative Actual Total / Expected
	Total	Total
# of public facilities	0	0/2

Beneficiaries Performance Measures

	Beneficiaries	Beneficiaries - Area Benefit Census Method		
	Low	Mod	Total	Low/Mod
# of Persons	19936	5217	32622	77.10
LMI%:				77.1

Activity Locations

No Activity Locations found.

Other Funding Sources Budgeted - Detail

Other Funding Sources	Amount
FEMA Public Assistance	\$6,249,867.82
Private Funds	\$3,492,574.00
Total Other Funding Sources	\$9,742,441.82



IEDU - 00059 Luling Elementary School Land Lab

Activitiy Category:	Activity Status:
Rehabilitation/reconstruction of public facilities	Completed
Project Number:	Project Title:
0024	Infrastructure - Primary and Secondary Education
Projected Start Date:	Projected End Date:
09/03/2010	12/23/2014
Benefit Type: Area Benefit (Census)	Completed Activity Actual End Date:
National Objective:	Responsible Organization:
Slums and Blight	St. Charles Parish School Board

Overall	Apr 1 thru Jun 30, 2019	To Date
Total Projected Budget from All Sources	N/A	\$924,155.98
Total Budget	\$0.00	\$924,155.98
Total Obligated	\$0.00	\$924,155.98
Total Funds Drawdown	\$0.00	\$924,155.98
Program Funds Drawdown	\$0.00	\$924,155.98
Program Income Drawdown	\$0.00	\$0.00
Program Income Received	\$0.00	\$0.00
Total Funds Expended	\$0.00	\$924,155.98
St. Charles Parish School Board	\$0.00	\$924,155.98
Most Impacted and Distressed Expended	\$0.00	\$0.00
Match Contributed	\$0.00	\$0.00

Activity Description:

This project will fund the design and construction of a new permanent building [approximately thirty-five hundred (3500) square feet] to house the St. Charles Luling Elementary School Land Lab and replace the portable structure that was severely damaged by Hurricane Katrina.

Location Description:

904 Sugarhouse Road, Luling, LA 70070

Activity Progress Narrative:

No expenditures this quarter, only a change in DRGR Action Plan.

	This Report Period	Cumulative Actual Total / Expected
	Total	Total
# of public facilities	0	0/1



	Beneficiaries	Beneficiaries - Area Benefit Census Method		k
	Low	Mod	Total	Low/Mod
# of Persons	8617	7101	47643	32.99
LMI%:				32.99

Activity Locations

No Activity Locations found.

Other Funding Sources Budgeted - Detail

No Other Match Funding Sources Found

Other Funding Sources	Amount
FEMA Public Assistance	\$19,528.00
Total Other Funding Sources	\$19,528.00

Community Development Systems Disaster Recovery Grant Reporting System (DRGR)



IEDU - 00065 Live Oak Elementary (2)

Activitiy Category:	Activity Status:
Rehabilitation/reconstruction of public facilities	Completed
Project Number:	Project Title:
0024	Infrastructure - Primary and Secondary Education
Projected Start Date:	Projected End Date:
09/29/2009	07/19/2016
Benefit Type: Area Benefit (Census)	Completed Activity Actual End Date:
National Objective:	Responsible Organization:
Low/Mod	Louisiana Department of Education/Recovery School

Overall	Apr 1 thru Jun 30, 2019	To Date
Total Projected Budget from All Sources	N/A	\$1,191,566.02
Total Budget	\$0.00	\$1,191,566.02
Total Obligated	\$0.00	\$1,191,566.02
Total Funds Drawdown	\$0.00	\$1,191,566.02
Program Funds Drawdown	\$0.00	\$1,191,566.02
Program Income Drawdown	\$0.00	\$0.00
Program Income Received	\$0.00	\$0.00
Total Funds Expended	\$0.00	\$1,272,447.17
Louisiana Department of Education/Recovery School	\$0.00	\$1,272,447.17
Most Impacted and Distressed Expended	\$0.00	\$0.00
Match Contributed	\$0.00	\$0.00

Activity Description:

This project continues the repairs and restoration of Live Oak Elementary and brings it back to its pre-Katrina condition. Work conducted includes skylights and auditorium floor replacement and door replacements. This continues the work started in IEDU - 00011 (performance measure is given there).

Location Description:

3128 Constance Street, New Orleans, LA 70115

Activity Progress Narrative:

No expenditures this quarter, only a change in DRGR Action Plan.

Accomplishments Performance Measures



	Beneficiaries - Area Benefit Census Method			
	Low	Mod	Total	Low/Mod
# of Persons	175621	79523	467013	54.63
LMI%:				54.63

Activity Locations

No Activity Locations found.

Other Funding Sources Budgeted - Detail

Other Funding Sources	Amount
Private Funds	\$76,154.00
Total Other Funding Sources	\$76,154.00



Belle Chasse Middle School

Activitiy Category:	Activity Status:
Rehabilitation/reconstruction of public facilities	Completed
Project Number:	Project Title:
0024	Infrastructure - Primary and Secondary Education
Projected Start Date:	Projected End Date:
09/02/2010	06/05/2013
Benefit Type: Area Benefit (Census)	Completed Activity Actual End Date:
National Objective:	Responsible Organization:
Urgent Need	Plaquemines Parish School Board

Overall	Apr 1 thru Jun 30, 2019	To Date
Total Projected Budget from All Sources	N/A	\$268,582.58
Total Budget	\$0.00	\$268,582.58
Total Obligated	\$0.00	\$268,582.58
Total Funds Drawdown	\$0.00	\$268,582.58
Program Funds Drawdown	\$0.00	\$268,582.58
Program Income Drawdown	\$0.00	\$0.00
Program Income Received	\$0.00	\$0.00
Total Funds Expended	\$0.00	\$268,582.58
Plaquemines Parish School Board	\$0.00	\$268,582.58
Most Impacted and Distressed Expended	\$0.00	\$0.00
Match Contributed	\$0.00	\$0.00

Activity Description:

This CDBG project completes FEMA-ineligible renovations at the Belle Chasse Middle School. The purpose of this project is to provide this school essential repairs needed to maintain educational and health standards.

Location Description:

13476 Highway 23, Belle Chasse, LA 70037

Activity Progress Narrative:

No expenditures this quarter, only a change in DRGR Action Plan.

	This Report Period	Cumulative Actual Total / Expected
	Total	Total
# of public facilities	0	0/1



	Beneficiaries - Area Benefit Census Method			k
	Low	Mod	Total	Low/Mod
# of Persons	2474	2034	12950	34.81
LMI%:				34.81

Activity Locations

No Activity Locations found.

Other Funding Sources Budgeted - Detail

No Other Match Funding Sources Found

Other Funding Sources

No Other Funding Sources Found Total Other Funding Sources Amount



IEDU - 00091 Renovation of Existing Bldg. for Wkfc. Development

Activitiy Category:	Activity Status:
Rehabilitation/reconstruction of public facilities	Completed
Project Number:	Project Title:
0024	Infrastructure - Primary and Secondary Education
Projected Start Date:	Projected End Date:
05/28/2010	06/19/2015
Benefit Type: Area Benefit (Census)	Completed Activity Actual End Date:
National Objective:	Responsible Organization:
Urgent Need	Calcasieu Parish School Board

Overall Total Projected Budget from All Sources	Apr 1 thru Jun 30, 2019 N/A	To Date \$1,893,327.00
Total Budget	\$0.00	\$1,893,327.00
Total Obligated	\$0.00	\$1,893,327.00
Total Funds Drawdown	\$0.00	\$1,893,327.00
Program Funds Drawdown	\$0.00	\$1,893,327.00
Program Income Drawdown	\$0.00	\$0.00
Program Income Received	\$0.00	\$0.00
Total Funds Expended	\$0.00	\$1,893,327.00
Calcasieu Parish School Board	\$0.00	\$1,893,327.00
Most Impacted and Distressed Expended	\$0.00	\$0.00
Match Contributed	\$0.00	\$0.00

Activity Description:

The goal of this project is to provide additional space for the expansion of the workforce development training program offered by the Calcasieu Parish School Board. This will be accomplished by renovating the vacated school lunch administration offices for use for an automotive maintenance program, automotive body shop program and the outdoor equipment repair program. Other funds are from the Calcasieu Parish School Board.

Location Description:

726 East College Street, Lake Charles, LA 70607

Activity Progress Narrative:

No expenditures this quarter, only a change in DRGR Action Plan.

Accomplishments Performance Measures

This Report Period Total Cumulative Actual Total / Expected Total



	Beneficiaries - Area Benefit Census Method			ł
	Low	Mod	Total	Low/Mod
# of Persons	44528	29366	183577	40.25
LMI%:				41.28

Activity Locations

No Activity Locations found.

Other Funding Sources Budgeted - Detail

Other Funding Sources	Amount
Local Funds	\$562,760.00
Total Other Funding Sources	\$562,760.00





Activitiy Category:	Activity Status:
Rehabilitation/reconstruction of public facilities	Under Way
Project Number:	Project Title:
0024	Infrastructure - Primary and Secondary Education
Projected Start Date:	Projected End Date:
10/12/2010	09/30/2019
Benefit Type: Area Benefit (Census)	Completed Activity Actual End Date:
National Objective:	Responsible Organization:
Urgent Need	Plaquemines Parish School Board

Overall	Apr 1 thru Jun 30, 2019	To Date
Total Projected Budget from All Sources	N/A	\$4,296,271.29
Total Budget	\$0.00	\$4,296,271.29
Total Obligated	\$0.00	\$4,296,271.29
Total Funds Drawdown	\$243,991.87	\$3,486,666.60
Program Funds Drawdown	\$243,991.87	\$3,486,666.60
Program Income Drawdown	\$0.00	\$0.00
Program Income Received	\$0.00	\$0.00
Total Funds Expended	\$243,991.87	\$3,486,666.60
Plaquemines Parish School Board	\$243,991.87	\$3,486,666.60
Most Impacted and Distressed Expended	\$0.00	\$0.00
Match Contributed	\$0.00	\$0.00

Ancillary Activities

Responsible Organization	Activity Type	Project #	Grantee Activity #	Activity Title	Program Income Account
Plaquemines Parish School Board	Rehabilitation/reconstru ction of public facilities	0024	IEDU - 00053	Belle Chasse Primary Parking Lot	General Account
Plaquemines Parish School Board	Rehabilitation/reconstru ction of public facilities	0024	IEDU - 00057	Head Start Facility Improvements	General Account
Plaquemines Parish School Board	Rehabilitation/reconstru ction of public facilities	0024	IEDU - 00070	Belle Chasse Primary School Renovations	General Account

Association Description:

The associated activities involve various phases of rehabilitation of the Primary School facility in Belle Chasse, Plaquemines Parish.

Activity Description:

The purpose of this project is to provide the Belle Chasse Primary School with essential infrastructure and site preparation needed to facilitate the new Pre-K through Grade 1 facility and maintain educational and health standards at the existing primary school. This project would include site preparation to include clearing and



grading, elevation and drainage, and construction of a sewer treatment plant, extension of utilities to the facility, driveway, parking, sidewalks, site lighting, covered areas, playground equipment, and landscaping. This project is also part of a larger project located at Belle Chase Primary School, which includes IEDU - 00053, IEDU - 00057, IEDU - 00070 and IEDU - 00100. The public facility is reported in this activity.

Location Description:

539 F. Edward Hebert Boulevard, Belle Chasse, LA 70037

Activity Progress Narrative:

Expenditures this quarter were for construction services performed by Icon Contractors and basic engineering services performed by Verges Rome.

Accomplishments Performance Measures

	This Report Period	Cumulative Actual Total / Expected
	Total	Total
# of public facilities	0	0/1

Beneficiaries Performance Measures

	Beneficiaries - Area Benefit Census Method			
	Low	Mod	Total	Low/Mod
# of Persons	2474	2034	12950	34.81

Activity Locations

LMI%:

No Activity Locations found.

Other Funding Sources Budgeted - Detail

No Other Match Funding Sources Found

Other Funding Sources

No Other Funding Sources Found Total Other Funding Sources Amount

34.81



IEDU - 00103 **Pupil Appraisal Center**

Activitiy Category:	Activity Status:
Rehabilitation/reconstruction of public facilities	Under Way
Project Number:	Project Title:
0024	Infrastructure - Primary and Secondary Education
Projected Start Date:	Projected End Date:
11/08/2010	03/31/2020
Benefit Type: Area Benefit (Census)	Completed Activity Actual End Date:
National Objective:	Responsible Organization:

Urgent Need

St. Tammany Parish School Board

Overall	Apr 1 thru Jun 30, 2019	To Date
Total Projected Budget from All Sources	N/A	\$1,522,838.77
Total Budget	(\$191,117.90)	\$1,522,838.77
Total Obligated	(\$191,117.90)	\$1,522,838.77
Total Funds Drawdown	\$15,635.85	\$1,454,592.46
Program Funds Drawdown	\$15,635.85	\$1,454,592.46
Program Income Drawdown	\$0.00	\$0.00
Program Income Received	\$0.00	\$0.00
Total Funds Expended	\$15,635.85	\$1,454,592.46
St. Tammany Parish School Board	\$15,635.85	\$1,454,592.46
Most Impacted and Distressed Expended	\$0.00	\$0.00
Match Contributed	\$0.00	\$0.00

Activity Description:

The School Board is proposing to demolish the existing building owned by the School Board at the site and construct a new 6,576 square foot building, site survey, parking and sidewalks, Architecture and Engineering fees, geotechnical services, construction of the new building and construction contingencies. The proposed new Pupil Appraisal Center will provide working facilities for existing employees that were displaced. The new Pupil Appraisal Center will house offices, testing rooms, conference rooms and support facilities for approximately 43 personnel for the St. Tammany Parish School Pupil Appraisal Department.

Location Description:

224 Brakefield Street, Slidell, LA 70458

Activity Progress Narrative:

Expenditure this quarter were for work performed by Grillot Construction.

Accomplishments Performance Measures

This Report Period Total

Cumulative Actual Total / Expected Total



	Beneficiaries	Beneficiaries - Area Benefit Census Method		
	Low	Mod	Total	Low/Mod
# of Persons	4555	3954	25804	32.98
LMI%:				32.98

Activity Locations

No Activity Locations found.

Other Funding Sources Budgeted - Detail

Other Funding Sources	Amount
Local Funds	\$112,206.00
Total Other Funding Sources	\$112,206.00





Activitiy Category:	Activity Status:
Rehabilitation/reconstruction of public facilities	Under Way
Project Number:	Project Title:
0024	Infrastructure - Primary and Secondary Education
Projected Start Date:	Projected End Date:
03/23/2011	12/31/2019
Benefit Type: Area Benefit (Census)	Completed Activity Actual End Date:
National Objective:	Responsible Organization:
Low/Mod	Orleans Parish School Board

Overall	Apr 1 thru Jun 30, 2019	To Date
Total Projected Budget from All Sources	N/A	\$18,275,819.00
Total Budget	\$0.00	\$18,275,819.00
Total Obligated	\$0.00	\$18,275,819.00
Total Funds Drawdown	\$0.00	\$18,275,819.00
Program Funds Drawdown	\$0.00	\$18,275,819.00
Program Income Drawdown	\$0.00	\$0.00
Program Income Received	\$0.00	\$0.00
Total Funds Expended	\$0.00	\$18,275,819.00
Orleans Parish School Board	\$0.00	\$18,275,819.00
Most Impacted and Distressed Expended	\$0.00	\$0.00
Match Contributed	\$0.00	\$0.00

Activity Description:

This project constructs a new public school facility for Alice Harte Elementary School. CDBG Disaster funding is being requested for the construction of a new 110,000 square foot facility, in accordance with specifications set forth in the Master Facilities Plan adopted by the Orleans Parish School Board. Alice Harte is identified in the Master Plan as a Phase I school project. The design will be based on standards and guidelines for school sites (new and remodeled buildings) as outlined in the Master Plan. All new schools within the master plan will be built to LEED Silver standards, and fully ADA compliant, consisting of over thirty (30) classrooms, with four (4) classrooms dedicated to Special Education.

Location Description:

5300 Berkley Drive New Orleans, LA 70131

Activity Progress Narrative:

No expenditures this quarter, only a change in DRGR Action Plan.



Accomplishments Performance Measures

	This Report Period	Cumulative Actual Total / Expected
	Total	Total
# of public facilities	0	0/1

Beneficiaries Performance Measures

	Beneficiarie	Beneficiaries - Area Benefit Census Method		
	Low	Mod	Total	Low/Mod
# of Persons	175621	79523	467013	54.63

Activity Locations

LMI%:

No Activity Locations found.

Other Funding Sources Budgeted - Detail

No Other Match Funding Sources Found

Other Funding Sources	Amount
FEMA Public Assistance	\$10,633,611.70
Total Other Funding Sources	\$10,633,611.70

54.63



IEDU - 00110 Master Plan Refurbishment/Laurel Elementary School

Activitiy Category:	Activity Status:
Rehabilitation/reconstruction of public facilities	Under Way
Project Number:	Project Title:
0024	Infrastructure - Primary and Secondary Education
Projected Start Date:	Projected End Date:
03/01/2014	12/31/2019
Benefit Type: Area Benefit (Census)	Completed Activity Actual End Date:
National Objective:	Responsible Organization:
Low/Mod	Louisiana Department of Education/Recovery School

Overall	Apr 1 thru Jun 30, 2019	To Date
Total Projected Budget from All Sources	N/A	\$6,902,400.00
Total Budget	\$0.00	\$6,902,400.00
Total Obligated	\$0.00	\$6,902,400.00
Total Funds Drawdown	\$36,844.25	\$6,069,422.89
Program Funds Drawdown	\$36,844.25	\$6,069,422.89
Program Income Drawdown	\$0.00	\$0.00
Program Income Received	\$0.00	\$0.00
Total Funds Expended	\$36,844.25	\$6,069,422.89
Louisiana Department of Education/Recovery School	\$36,844.25	\$6,069,422.89
Most Impacted and Distressed Expended	\$0.00	\$0.00
Match Contributed	\$0.00	\$0.00

Activity Description:

The project replaces the roof on main bldg and doors and windows; upgrade HVAC system; tuck-pointing exterior of facility and kitchen upgrades to correct DHH violations. In addition, restroom renovations, acoustic ceiling tile and grid replacement, and replacement of VCT flooring will be carried out.

Location Description:

820 Jackson Avenue, New Orleans, LA 70130

Activity Progress Narrative:

This is the final payment request the grantee submitted for the project and includes the entire amount of retainage that has been withheld from the prime contractor's contract.

	This Report Period	Cumulative Actual Total / Expected
	Total	Total
# of public facilities	0	0/1



	Beneficiaries	Beneficiaries - Area Benefit Census Method		
	Low	Mod	Total	Low/Mod
# of Persons	175621	79523	467013	54.63
LMI%:				54.63

Activity Locations

No Activity Locations found.

Other Funding Sources Budgeted - Detail

No Other Match Funding Sources Found

Other Funding Sources	Amount
FEMA Public Assistance	\$210,009.00
Total Other Funding Sources	\$210,009.00



Activitiy Category:	Activity Status:
Rehabilitation/reconstruction of public facilities	Under Way
Project Number:	Project Title:
0024	Infrastructure - Primary and Secondary Education
Projected Start Date:	Projected End Date:
07/01/2018	03/31/2021
Benefit Type: Area Benefit (Census)	Completed Activity Actual End Date:
National Objective:	Responsible Organization:
Low/Mod	Louisiana Department of Education/Recovery School

Overall Total Projected Budget from All Sources	Apr 1 thru Jun 30, 2019 N/A	To Date \$0.00
Total Budget	(\$12,121,176.15)	\$0.00
Total Obligated	(\$12,121,176.15)	\$0.00
Total Funds Drawdown	\$0.00	\$0.00
Program Funds Drawdown	\$0.00	\$0.00
Program Income Drawdown	\$0.00	\$0.00
Program Income Received	\$0.00	\$0.00
Total Funds Expended	\$0.00	\$0.00
Louisiana Department of Education/Recovery School	\$0.00	\$0.00
Most Impacted and Distressed Expended	\$0.00	\$0.00
Match Contributed	\$0.00	\$0.00

Activity Description:

The grantee is requesting the CDBG-DR funding to convert the former McDonogh No. 35 Senior High School into a state-ofthe-art complex to house a career and technical education facility. The facility will provide physical infrastructure to support career readiness programming, and educational experience which will result in career readiness and ensure students are successful in pursuing college or career after graduation. The District's goal is to build a structure that will minimize damages caused by future storms and will provide a safe, high quality learning facility for future students.

Location Description:

1331 Kerlerec Street, New Orleans, La 70116

Activity Progress Narrative:

No APA necessary. Funds moved between two activities within same program - \$12,121,176.15 from IEDU - 00117 and the same amount to IEDU - Budget for RSD Proj. In REv)



Accomplishments Performance Measures

No Accomplishments Performance Measures

Beneficiaries Performance Measures No Beneficiaries Performance Measures found.

Activity Locations No Activity Locations found.

Other Funding Sources Budgeted - Detail

No Other Match Funding Sources Found

Other Funding Sources

No Other Funding Sources Found Total Other Funding Sources





IEDU - Budget for RSD Proj. in Rev. IEDU - Budget for RSD Proj. in Rev.

Activitiy Category:	Activity Status:
Planning	Planned
Project Number:	Project Title:
0024	Infrastructure - Primary and Secondary Education
Projected Start Date:	Projected End Date:
12/31/2017	12/31/2019
Benefit Type: Area Benefit (Census)	Completed Activity Actual End Date:
National Objective:	Responsible Organization:
N/A	Louisiana Department of Education/Recovery School

Overall	Apr 1 thru Jun 30, 2019	To Date
Total Projected Budget from All Sources	N/A	\$12,274,393.13
Total Budget	\$12,121,176.15	\$12,274,393.13
Total Obligated	\$12,121,176.15	\$12,274,393.13
Total Funds Drawdown	\$0.00	\$0.00
Program Funds Drawdown	\$0.00	\$0.00
Program Income Drawdown	\$0.00	\$0.00
Program Income Received	\$0.00	\$0.00
Total Funds Expended	\$0.00	\$0.00
Louisiana Department of Education/Recovery School	\$0.00	\$0.00
Most Impacted and Distressed Expended	\$0.00	\$0.00
Match Contributed	\$0.00	\$0.00

Activity Description:

This project holds funds for Primary and Secondary Education projects not yet approved by OCD/DRU.

Location Description:

Louisiana disaster-impacted parishes

Activity Progress Narrative:

No APA necessary. Funds moved between two activities within same program - \$12,121,176.15 from IEDU - 00117 and the same amount to IEDU - Budget for RSD Proj. In REv)

Accomplishments Performance Measures

No Accomplishments Performance Measures



No Beneficiaries Performance Measures found.

Activity Locations

No Activity Locations found.

Other Funding Sources Budgeted - Detail

No Other Match Funding Sources Found

Other Funding Sources No Other Funding Sources Found Total Other Funding Sources



Grantee Activity Number: Activity Title:

IEPD - 00001 IEPD-LM-Public Facilities

Activitiy Category:	Activity Status:
Rehabilitation/reconstruction of public facilities	Under Way
Project Number:	Project Title:
0024	Infrastructure - Primary and Secondary Education
Projected Start Date:	Projected End Date:
02/01/2015	06/30/2021
Benefit Type: Area Benefit (Census)	Completed Activity Actual End Date:
National Objective:	Responsible Organization:
Low/Mod	Pan American Engineers Inc

Overall	Apr 1 thru Jun 30, 2019	To Date
Total Projected Budget from All Sources	N/A	\$505,329.75
Total Budget	\$0.00	\$505,329.75
Total Obligated	\$0.00	\$505,329.75
Total Funds Drawdown	\$25,258.75	\$407,595.50
Program Funds Drawdown	\$25,258.75	\$407,595.50
Program Income Drawdown	\$0.00	\$0.00
Program Income Received	\$0.00	\$0.00
Total Funds Expended	\$25,258.75	\$407,595.50
Louisiana Department of Education/Recovery School	\$0.00	\$0.00
Orleans Parish School Board	\$0.00	\$0.00
Pan American Engineers Inc	\$25,258.75	\$407,595.50
Plaquemines Parish School Board	\$0.00	\$0.00
Most Impacted and Distressed Expended	\$0.00	\$0.00
Match Contributed	\$0.00	\$0.00

Activity Description:

This activity is grant administration (program delivery) charges for the Louisiana Recovery School District allocation, the Plaquemines Parish School Board allocation and the Orleans Parish School Board allocation for the Infrastructure - Primary and Secondary School program.

Location Description:

See Location Descriptions for IEDU - 00001 through 00019, IEDU - 00040, 41, 44, 65, 110, 112, 113, 114, 115, and 116 for the Louisiana Department of Education/Recovery School Board. See Location Descriptions for IEDU - 00057, 0058, 00076, and 00080 for the Plaquemines Parish School Board. Also, see Location Description for IEDU - 00107 for Orleans Parish School Board.

Activity Progress Narrative:

Expenditures this quarter were for program delivery/professional services for Recovery School Districts.



Accomplishments Performance Measures

No Accomplishments Performance Measures

Beneficiaries Performance Measures No Beneficiaries Performance Measures found.

Activity Locations No Activity Locations found.

Other Funding Sources Budgeted - Detail

No Other Match Funding Sources Found

Other Funding Sources

No Other Funding Sources Found Total Other Funding Sources





Grantee Activity Number: Activity Title:

IEPD - 00004 IEPD-UN-Public Facilities

Activitiy Category:	Activity Status:
Rehabilitation/reconstruction of public facilities	Under Way
Project Number:	Project Title:
0024	Infrastructure - Primary and Secondary Education
Projected Start Date:	Projected End Date:
02/01/2015	06/30/2021
Benefit Type: N/A	Completed Activity Actual End Date:
National Objective:	Responsible Organization:
Urgent Need	Pan American Engineers Inc

Overall	Apr 1 thru Jun 30, 2019	To Date
Total Projected Budget from All Sources	N/A	\$444,107.00
Total Budget	\$46,915.00	\$444,107.00
Total Obligated	\$46,915.00	\$444,107.00
Total Funds Drawdown	\$9,490.00	\$363,361.25
Program Funds Drawdown	\$9,490.00	\$363,361.25
Program Income Drawdown	\$0.00	\$0.00
Program Income Received	\$0.00	\$0.00
Total Funds Expended	\$9,490.00	\$363,361.25
Cameron Parish School Board	\$0.00	\$0.00
Pan American Engineers Inc	\$9,490.00	\$363,361.25
Plaquemines Parish School Board	\$0.00	\$0.00
St. Tammany Parish School Board	\$0.00	\$0.00
Most Impacted and Distressed Expended	\$0.00	\$0.00
Match Contributed	\$0.00	\$0.00

Activity Description:

This activity is grants management for Rehabilitation/reconstruction of public facilities, Urgent Need on behalf of the Plaquemines Parish School Board, the Cameron Parish School Board, and the St. Tammany Parish School Board for the Infrastructure - Primary and Secondary School program.

Location Description:

See Location Descriptions for IEDU - 00053, 00070, 00071, 00072, 00073, 00075, 00081, 00084, 00087, and 00100 for the Plaquemines Parish School Board, IEDU - 00060, 00083, 00089, 00092, 00095, 00096, 00097, and 00098 for the Cameron Parish School Board, and IEDU - 00068, 00078, and IEDU - 00103 for St. Tammany Parish School Board.

Activity Progress Narrative:

Expenditures this quarter were for program delivery/professional services for Recovery School Districts.



Accomplishments Performance Measures

No Accomplishments Performance Measures

Beneficiaries Performance Measures

No Beneficiaries Performance Measures found.

Activity Locations

No Activity Locations found.

Other Funding Sources Budgeted - Detail

No Other Match Funding Sources Found

Other Funding Sources No Other Funding Sources Found Total Other Funding Sources Amount

Project # / Title: 0025 / Infrastructure - Fisheries Assistance

Grantee Activity Number:	IFIS - 00001	
Activity Title:	Cameron Square Waterfront Development	
Activitiy Category:	Activity Status:	
Rehabilitation/reconstruction of public facilities	Under Way	
Project Number:	Project Title:	
0025	Infrastructure - Fisheries Assistance	
Projected Start Date:	Projected End Date:	
07/01/2009	09/30/2019	
Benefit Type: Area Benefit (Census)	Completed Activity Actual End Date:	
National Objective:	Responsible Organization:	
Slums and Blight	Cameron Parish Police Jury	

Overall	Apr 1 thru Jun 30, 2019	To Date
Total Projected Budget from All Sources	N/A	\$3,299,539.48
Total Budget	\$0.00	\$3,299,539.48
Total Obligated	\$0.00	\$3,299,539.48
Total Funds Drawdown	\$0.00	\$3,299,539.48



Program Funds Drawdown	\$0.00	\$3,299,539.48
Program Income Drawdown	\$0.00	\$0.00
Program Income Received	\$0.00	\$0.00
Total Funds Expended	\$0.00	\$3,299,539.48
Cameron Parish Police Jury	\$0.00	\$3,299,539.48
Most Impacted and Distressed Expended	\$0.00	\$0.00
Match Contributed	\$0.00	\$0.00

Ancillary Activities

Responsible Organization	Activity Type	Project #	Grantee Activity #	Activity Title	Program Income Account
Cameron Parish Police Jury	Rehabilitation/reconstru ction of public facilities	0012P	012P - I12P - 00001	Cameron Square Waterfront Development	Cameron Parish Revitalization - Parish PIA

Association Description:

This Louisiana Land Trust program income activity for Cameron Parish is contributing funds for the Cameron Square Waterfront Development (IFIS - 00001).

Activity Description:

This fisheries project accomplishes the construction of a 6,000 s.f. seafood processing facility, a dock, and purchase of seafood processing equipment. Additional funding for this project comes from F12P - 00001 in the 1st Katrina/Rita grant and 12FSCC3501 in the Gustav/Ike grant.

Location Description:

Hwy 82, Cameron, LA 70631

Activity Progress Narrative:

No expenditures this quarter, only a change in DRGR Action Plan.

Accomplishments Performance Measures

	This Report Period	Cumulative Actual Total / Expected
	Total	Total
# of public facilities	0	0/1

Beneficiaries Performance Measures

	Beneficiarie	Beneficiaries - Area Benefit Census Method		
		Mod	Total	Low/Mod
# of Persons	2316	2081	9926	44.30
LMI%:				44.3



Activity Locations

No Activity Locations found.

Other Funding Sources Budgeted - Detail No Other Match Funding Sources Found

Other Funding Sources

No Other Funding Sources Found Total Other Funding Sources



IFIS - 00002

Activitiy Category:	Activity Status:
Rehabilitation/reconstruction of public facilities	Completed
Project Number:	Project Title:
0025	Infrastructure - Fisheries Assistance
Projected Start Date:	Projected End Date:
02/02/2009	02/09/2015
Benefit Type: Area Benefit (Census)	Completed Activity Actual End Date:
National Objective:	Responsible Organization:
Urgent Need	Twin Parish Port District

Overall	Apr 1 thru Jun 30, 2019	To Date
Total Projected Budget from All Sources	N/A	\$2,200,000.00
Total Budget	\$0.00	\$2,200,000.00
Total Obligated	\$0.00	\$2,200,000.00
Total Funds Drawdown	\$0.00	\$2,200,000.00
Program Funds Drawdown	\$0.00	\$2,200,000.00
Program Income Drawdown	\$0.00	\$0.00
Program Income Received	\$0.00	\$0.00
Total Funds Expended	\$0.00	\$2,200,000.00
Twin Parish Port District	\$0.00	\$2,200,000.00
Most Impacted and Distressed Expended	\$0.00	\$0.00
Match Contributed	\$0.00	\$0.00

Ancillary Activities

Responsible Organization	Activity Type	Project #	Grantee Activity #	Activity Title	Program Income Account
Iberia Parish	Rehabilitation/reconstru ction of public facilities	0021	ILTR - 00038	Delcambre Redevelopment Project-Fisheries Infrastr	General Account

Association Description:

This ILTR - 00038 activity funds the acquisition and a portion of construction of the Delcambre Redevelopment Project under IFIS - 00001.

Activity Description:

This fisheries project develops a staging area for commercial dockside sales and constructs a new boat launch and fishing/observation pier. Additional funding for this project comes from ILTR - 00038 in the 1st Katrina Rita grant (and performance measures), and 23FSCC3501 in the Gustav/Ike grant. \$667,208.16 was also provided in Other Private Funds.

Location Description:



Railroad Street, Delcambre, LA

Activity Progress Narrative:

No expenditures this quarter, only updates to the performance metrics and activity status for close-out.

Accomplishments Performance Measures

	This Report Period	Cumulative Actual Total / Expected
	Total	Total
# of public facilities	3	6/3

Beneficiaries Performance Measures

	Beneficiaries - A	Beneficiaries - Area Benefit Census Method		
	Low	Mod	Total	Low/Mod
# of Persons	12387	9230	62972	34.33
LMI%:				34.33

Activity Locations

No Activity Locations found.

Other Funding Sources Budgeted - Detail

No Other Match Funding Sources Found

Other Funding Sources	Amount
Private Funds	\$667,208.16
Total Other Funding Sources	\$667,208.16





IFIS - 00008

Activitiy Category:	Activity Status:
Rehabilitation/reconstruction of a public improvement	Completed
Project Number:	Project Title:
0025	Infrastructure - Fisheries Assistance
Projected Start Date:	Projected End Date:
06/15/2010	05/24/2013
Benefit Type: Area Benefit (Census)	Completed Activity Actual End Date:
National Objective:	Responsible Organization:
Urgent Need	Terrebonne Parish

Overall	Apr 1 thru Jun 30, 2019	To Date
Total Projected Budget from All Sources	N/A	\$938,165.50
Total Budget	(\$1,457.50)	\$938,165.50
Total Obligated	(\$1,457.50)	\$938,165.50
Total Funds Drawdown	(\$1,457.50)	\$938,165.50
Program Funds Drawdown	(\$1,457.50)	\$938,165.50
Program Income Drawdown	\$0.00	\$0.00
Program Income Received	\$0.00	\$0.00
Total Funds Expended	(\$1,457.50)	\$938,165.50
Terrebonne Parish	(\$1,457.50)	\$938,165.50
Most Impacted and Distressed Expended	\$0.00	\$0.00
Match Contributed	\$0.00	\$0.00

Activity Description:

This fisheries project facilitates repairs, renovations and improvements to three boating facilities owned and maintained by the Terrebonne Parish Consolidated Government.

Location Description:

South Houma Fire Station Boat Launch, Houma, LA 70360: Ashland Boat Launch, Ashland, LA 70363: Texas Gulf Road Boat Launch, Bourg, LA 70343

Activity Progress Narrative:

Return of funds. No APA necessary. Funds moved between two activities within same program - \$1457.50 from IFIS - Budget for Terrebonne Parish Proj. in Rev. to IFIS - 00008 (due to a ROF).

Accomplishments Performance Measures

	This Report Period	Cumulative Actual Total / Expected
	Total	Total
# of Linear feet of Public	0	659/659



	Beneficiari	es - Area Benefit	Census Method	d
	Low	Mod	Total	Low/Mod
# of Persons	26615	16003	103096	41.34
LMI%:				41.34

Activity Locations

No Activity Locations found.

Other Funding Sources Budgeted - Detail

No Other Match Funding Sources Found

Other Funding Sources	Amount
Private Funds	\$106,000.00
Total Other Funding Sources	\$106,000.00



IFIS - 00009

Activitiy Category:

Rehabilitation/reconstruction of a public improvement

Project Number:

0025

Projected Start Date:

02/25/2010

Benefit Type: Area Benefit (Census)

National Objective:

Urgent Need

Activity Status: Completed Project Title: Infrastructure - Fisheries Assistance Projected End Date: 08/20/2018 Completed Activity Actual End Date:

Responsible Organization: Plaquemines Parish Government

Overall	Apr 1 thru Jun 30, 2019	To Date
Total Projected Budget from All Sources	N/A	\$1,099,972.10
Total Budget	\$0.00	\$1,099,972.10
Total Obligated	\$0.00	\$1,099,972.10
Total Funds Drawdown	\$0.00	\$1,099,972.10
Program Funds Drawdown	\$0.00	\$1,099,972.10
Program Income Drawdown	\$0.00	\$0.00
Program Income Received	\$0.00	\$0.00
Total Funds Expended	\$0.00	\$1,099,972.10
Plaquemines Parish Government	\$0.00	\$1,099,972.10
Most Impacted and Distressed Expended	\$0.00	\$0.00
Match Contributed	\$0.00	\$0.00

Activity Description:

This project consists of engineering and installation of 16 oyster unloading conveyors, 4 each at 4 parish-owned boat harbors.

Location Description:

Buras Boat Harbor, 172 Buras Boat Harbor Road: Empire Boat Harbor, 33373 LA Hwy 23: Venice Boat Harbor, 138 Tiger Pass Road: Pointe a la Hache Boat Harbor, 134 Beshel Road

Activity Progress Narrative:

No expenditures this quarter, only a change in DRGR Action Plan.

Accomplishments Performance Measures

	This Report Period	Cumulative Actual Total / Expected
	Total	Total
# of Linear feet of Public	0	0/900



	Beneficiarie	s - Area Benefit C	Census Method	ł
	Low	Mod	Total	Low/Mod
# of Persons	3349	1529	10351	47.13
LMI%:				47.13

Activity Locations

No Activity Locations found.

Other Funding Sources Budgeted - Detail

No Other Match Funding Sources Found

Other Funding Sources

No Other Funding Sources Found Total Other Funding Sources



IFIS - 00010

Activitiy Category:	Activity Status:
Rehabilitation/reconstruction of public facilities	Under Way
Project Number:	Project Title:
0025	Infrastructure - Fisheries Assistance
Projected Start Date:	Projected End Date:
06/01/2012	06/30/2019
Benefit Type: Area Benefit (Census)	Completed Activity Actual End Date:
National Objective:	Responsible Organization:
Urgent Need	City of Morgan City

Overall	Apr 1 thru Jun 30, 2019	To Date
Total Projected Budget from All Sources	N/A	\$1,241,070.00
Total Budget	\$0.00	\$1,241,070.00
Total Obligated	\$0.00	\$1,241,070.00
Total Funds Drawdown	\$0.00	\$1,241,070.00
Program Funds Drawdown	\$0.00	\$1,241,070.00
Program Income Drawdown	\$0.00	\$0.00
Program Income Received	\$0.00	\$0.00
Total Funds Expended	\$0.00	\$1,241,070.00
City of Morgan City	\$0.00	\$1,241,070.00
Most Impacted and Distressed Expended	\$0.00	\$0.00
Match Contributed	\$0.00	\$0.00

Ancillary Activities

Responsible Organization	Activity Type	Project #	Grantee Activity #	Activity Title	Program Income Account
St. Bernard Parish Government	Rehabilitation/reconstru ction of public facilities	0025	IFIS - 00020	Yscloskey Ice House	General Account
Town of Jean Lafitte	Rehabilitation/reconstru ction of public facilities	0025	IFIS - 00021	Jean Lafitte Fisheries Market	General Account
Pan American Engineers Inc	Rehabilitation/reconstru ction of public facilities	0025	IFPD - 00001	IFPD - Public Facilities - UN	General Account

Association Description:

IFPD - 00001 is the program delivery activity for IFIS - 00010 (Morgan City-Ice and Cold Storage Facility), IFIS - 00020 (Yscloskey Ice House), and IFIS - 00021

Activity Description:

Improvements will consist of repair and rehabilitation of approximately 1000 feet of wharf and waterfront. As part of the development, the timber, pile-supported structure will be rehabilitated, and the timber retaining walls will replaced with steel sheet piling. Fenders and mooring points will be included to facilitate use by recreational



watercraft, and a portable restroom with shower facilities will be provided. Other funds include \$335,118 in City of Morgan City funding.

Location Description:

Morgan City Waterfront, Front Street & Railroad Avenue, Morgan City, LA 70380

Activity Progress Narrative:

No expenditures this quarter, only a change in DRGR Action Plan.

Accomplishments Performance Measures

	This Report Period	Cumulative Actual Total / Expected
	Total	Total
# of public facilities	0	0/1

Beneficiaries Performance Measures

	Beneficiaries - A	rea Benefit Ce	nsus Methoo	I
	Low	Mod	Total	Low/Mod
# of Persons	14792	8170	52874	43.43
LMI%:				43.43

Activity Locations

No Activity Locations found.

Other Funding Sources Budgeted - Detail

No Other Match Funding Sources Found

Other Funding Sources

No Other Funding Sources Found Total Other Funding Sources





IFIS - 00016

Empire Shipyard

Activitiy Category:	Activity Status:
Rehabilitation/reconstruction of public facilities	Completed
Project Number:	Project Title:
0025	Infrastructure - Fisheries Assistance
Projected Start Date:	Projected End Date:
06/01/2012	08/20/2018
Benefit Type: Area Benefit (Census)	Completed Activity Actual End Date:
National Objective:	Responsible Organization:
Urgent Need	Plaquemines Parish Government

Overall	Apr 1 thru Jun 30, 2019	To Date
Total Projected Budget from All Sources	N/A	\$1,000,000.00
Total Budget	\$0.00	\$1,000,000.00
Total Obligated	\$0.00	\$1,000,000.00
Total Funds Drawdown	\$0.00	\$1,000,000.00
Program Funds Drawdown	\$0.00	\$1,000,000.00
Program Income Drawdown	\$0.00	\$0.00
Program Income Received	\$0.00	\$0.00
Total Funds Expended	\$0.00	\$1,000,000.00
Plaquemines Parish Government	\$0.00	\$1,000,000.00
Most Impacted and Distressed Expended	\$0.00	\$0.00
Match Contributed	\$0.00	\$0.00

Activity Description:

This project constructs a shipyard to facilitate the on-land repair of marine vessels, and serve as the site of the idle boat hoist donated to the parish by Saudi Aramco. This facility includes a marine lift slip, site improvements, dredging, and yard surfaces.

Location Description:

Highway 23, Empire, LA

Activity Progress Narrative:

No expenditures this quarter, only updates to the performance metrics and activity status for close-out.

Accomplishments Performance Measures

	This Report Period	Cumulative Actual Total / Expected
	Total	Total
# of public facilities	1	1/1



	Beneficiar	Beneficiaries - Area Benefit Census Method		
	Low	/ Mod	Total	Low/Mod
# of Persons	786	6 261	2075	50.46
LMI%:				50.46

Activity Locations

No Activity Locations found.

Other Funding Sources Budgeted - Detail

No Other Match Funding Sources Found

Other Funding Sources	Amount
Private Funds	\$1,500,000.00
Total Other Funding Sources	\$1,500,000.00



IFIS - 00021

Activitiy Category:	Activity Status:
Rehabilitation/reconstruction of public facilities	Under Way
Project Number:	Project Title:
0025	Infrastructure - Fisheries Assistance
Projected Start Date:	Projected End Date:
03/01/2012	11/14/2021
Benefit Type: Area Benefit (Census)	Completed Activity Actual End Date:
National Objective:	Responsible Organization:
Urgent Need	Town of Jean Lafitte

Overall	Apr 1 thru Jun 30, 2019	To Date
Total Projected Budget from All Sources	N/A	\$1,230,000.00
Total Budget	\$0.00	\$1,230,000.00
Total Obligated	\$0.00	\$1,230,000.00
Total Funds Drawdown	\$0.00	\$1,230,000.00
Program Funds Drawdown	\$0.00	\$1,230,000.00
Program Income Drawdown	\$0.00	\$0.00
Program Income Received	\$0.00	\$0.00
Total Funds Expended	\$0.00	\$1,230,000.00
Town of Jean Lafitte	\$0.00	\$1,230,000.00
Most Impacted and Distressed Expended	\$0.00	\$0.00
Match Contributed	\$0.00	\$0.00

Activity Description:

This project funds the construction of a covered, open air market pavilion & assembly space (approximately 29,800 sq ft), which includes a fresh fish market area, restaurant sales area, wharf, pavilion & stage areas. Additional funding for this project comes from 26FSCC3502 in the Gustav/Ike grant.

Location Description:

865 Jean Lafitte Blvd., Jean Lafitte, La 70037

Activity Progress Narrative:

No expenditures this quarter, only a change in DRGR Action Plan.

Accomplishments Performance Measures

	This Report Period	Cumulative Actual Total / Expected
	Total	Total
# of public facilities	0	0/1



	This Report Period	Cumulative Actual Total / Expected
	Total	Total
# of Housing Units	0	0/0

	Beneficiarie	Beneficiaries - Area Benefit Census Method		
	Low	Mod	Total	Low/Mod
# of Households	0	0	0	0
# of Persons	96707	74423	451104	37.94
LMI%:				37.94

Activity Locations

No Activity Locations found.

Other Funding Sources Budgeted - Detail

No Other Match Funding Sources Found

Other Funding Sources	Amount
Private Funds	\$1,497,000.00
Total Other Funding Sources	\$1,497,000.00



Activitiy	Category:
-----------	-----------

Rehabilitation/reconstruction of a public improvement

Project Number:

0025

Projected Start Date: 01/05/2011

Benefit Type: Area Benefit (Census)

National Objective: Urgent Need Activity Status: Under Way Project Title: Infrastructure - Fisheries Assistance Projected End Date: 12/22/2019 Completed Activity Actual End Date:

Responsible Organization: Plaquemines Parish Government

Overall Total Projected Budget from All Sources	Apr 1 thru Jun 30, 2019 N/A	To Date \$750,000.00
Total Budget	\$0.00	\$750,000.00
Total Obligated	\$0.00	\$750,000.00
Total Funds Drawdown	\$651,079.18	\$746,117.55
Program Funds Drawdown	\$651,079.18	\$746,117.55
Program Income Drawdown	\$0.00	\$0.00
Program Income Received	\$0.00	\$0.00
Total Funds Expended	\$651,079.18	\$746,117.55
Plaquemines Parish Government	\$651,079.18	\$746,117.55
Most Impacted and Distressed Expended	\$0.00	\$0.00
Match Contributed	\$0.00	\$0.00

Activity Description:

This project constructs a docking facility, includes a bulkhead, mooring facility, and associated infrastructure. The goal of the project is to provide a more accessible and affordable facility for the small commercial fishermen to unload and market their products.

Location Description:

Grand Bayou Road, Port Sulphur, LA 70083

Activity Progress Narrative:

Expenditures this quarter were for professional, construction, and salvage services.

Accomplishments Performance Measures

	This Report Period	Cumulative Actual Total / Expected
	Total	Total
# of Linear feet of Public	0	0/520



	Beneficiarie	s - Area Benefit C	Census Method	ł
	Low	Mod	Total	Low/Mod
# of Persons	4331	2238	13544	48.50
LMI%:				48.5

Activity Locations

No Activity Locations found.

Other Funding Sources Budgeted - Detail

No Other Match Funding Sources Found

Other Funding Sources

No Other Funding Sources Found Total Other Funding Sources



Grantee Activity Number:

IFIS - Budget for Terrebonne Parish Proj. in Rev.

Activity Title:

IFIS - Budget for Terrebonne Parish Proj. in Rev.

Activitiy Category:	Activity Status:
Rehabilitation/reconstruction of a public improvement	Planned
Project Number:	Project Title:
0025	Infrastructure - Fisheries Assistance
Projected Start Date:	Projected End Date:
02/25/2010	03/09/2020
Benefit Type: N/A	Completed Activity Actual End Date:
National Objective:	Responsible Organization:
Urgent Need	Terrebonne Parish

Overall	Apr 1 thru Jun 30, 2019	To Date
Total Projected Budget from All Sources	N/A	\$1,457.50
Total Budget	\$1,457.50	\$1,457.50
Total Obligated	\$1,457.19	\$1,457.50
Total Funds Drawdown	\$0.00	\$0.00
Program Funds Drawdown	\$0.00	\$0.00
Program Income Drawdown	\$0.00	\$0.00
Program Income Received	\$0.00	\$0.00
Total Funds Expended	\$0.00	\$0.00
Terrebonne Parish	\$0.00	\$0.00
Most Impacted and Distressed Expended	\$0.00	\$0.00
Match Contributed	\$0.00	\$0.00

Activity Description:

This activity holds remaining funds for Terrebonne Parish fisheries.

Location Description:

Terrebonne Parish

Activity Progress Narrative:

No APA necessary. Funds moved between two activities within same program - \$1457.50 from IFIS - Budget for Terrebonne Parish Proj. in Rev. to IFIS - 00008 (due to a ROF).

Accomplishments Performance Measures

No Accomplishments Performance Measures



No Beneficiaries Performance Measures found.

Activity Locations

No Activity Locations found.

Other Funding Sources Budgeted - Detail

No Other Match Funding Sources Found

Other Funding Sources No Other Funding Sources Found Total Other Funding Sources



IFIS - Budget of Projects Not Yet Approved IFIS - Budget of Projects Not Yet Approved

Activitiy Category:	Activity Status:
Planning	Under Way
Project Number:	Project Title:
0025	Infrastructure - Fisheries Assistance
Projected Start Date:	Projected End Date:
06/30/2008	06/30/2019
Benefit Type: Area Benefit (Census)	Completed Activity Actual End Date:
National Objective:	Responsible Organization:
Urgent Need	Office of Community Development (OCD), Disaster

Overall	Apr 1 thru Jun 30, 2019	To Date
Total Projected Budget from All Sources	N/A	\$6,330.31
Total Budget	\$0.00	\$6,330.31
Total Obligated	\$0.31	\$6,330.31
Total Funds Drawdown	\$0.00	\$0.00
Program Funds Drawdown	\$0.00	\$0.00
Program Income Drawdown	\$0.00	\$0.00
Program Income Received	\$0.00	\$0.00
Total Funds Expended	\$0.00	\$0.00
Greater Lafourche Port Commission	\$0.00	\$0.00
Office of Community Development (OCD), Disaster	\$0.00	\$0.00
Most Impacted and Distressed Expended	\$0.00	\$0.00
Match Contributed	\$0.00	\$0.00

Activity Description:

This activity holds the balance of the remaining funds of the Greater Lafourche Port Commission from IFIS - 00023, which are under contract with the State of Louisiana.

Location Description:

Louisiana Coastal Fisheries in Lafourche Parish

Activity Progress Narrative:

No expenditures this quarter, only a change in DRGR Action Plan.

Accomplishments Performance Measures

No Accomplishments Performance Measures



No Beneficiaries Performance Measures found.

Activity Locations

No Activity Locations found.

Other Funding Sources Budgeted - Detail

No Other Match Funding Sources Found

Other Funding Sources No Other Funding Sources Found Total Other Funding Sources



IFIS - Fisheries Startup & Consulting Fees Fisheries Startup & Consulting Fees

Activitiy Category:	Activity Status:
Rehabilitation/reconstruction of public facilities	Completed
Project Number:	Project Title:
0025	Infrastructure - Fisheries Assistance
Projected Start Date:	Projected End Date:
05/06/2008	05/20/2008
Benefit Type: Area Benefit (Census)	Completed Activity Actual End Date:
National Objective:	Responsible Organization:
Urgent Need	Charles Pistis

Overall		Apr 1 thru Jun 30, 2019	To Date
Total Pro	pjected Budget from All Sources	N/A	\$30,296.19
Total Bu	dget	\$0.00	\$30,296.19
Total Ob	ligated	\$0.00	\$30,296.19
Total Fui	nds Drawdown	\$0.00	\$30,296.19
Progr	am Funds Drawdown	\$0.00	\$30,296.19
Progr	am Income Drawdown	\$0.00	\$0.00
Program	Income Received	\$0.00	\$0.00
Total Fu	nds Expended	\$0.00	\$30,296.19
Ch	narles Marcus Adams	\$0.00	\$2,678.34
Ch	narles Pistis	\$0.00	\$3,037.99
Fla	axen D. L. Conway	\$0.00	\$2,744.16
Gl	enn Haight	\$0.00	\$3,350.61
Hu	ugh S Cowperthwaite	\$0.00	\$1,840.74
Je	nnifer Litteral	\$0.00	\$3,439.81
Ke	enneth J. Roberts	\$0.00	\$1,500.00
Lis	sa C. Schiavineto	\$0.00	\$2,347.49
Pa	aula J. Cullenberg	\$0.00	\$2,776.17
Ra	aymond J. Rhodes	\$0.00	\$2,376.64
Rie	chard K. Wallace	\$0.00	\$1,877.74
Th	nomas J. Murray	\$0.00	\$2,326.50
Most Imp	pacted and Distressed Expended	\$0.00	\$0.00
Match Co	ontributed	\$0.00	\$0.00

Activity Description:

Consultation fees paid to nation-wide fisheries experts brought to Louisiana to evaluate program proposals.



Location Description:

Planning for all state-wide Fisheries projects, generally for coastal parishes.

Activity Progress Narrative:

No expenditures this quarter, only a change in DRGR Action Plan.

Accomplishments Performance Measures

No Accomplishments Performance Measures

Beneficiaries Performance Measures

	Beneficiaries	Beneficiaries - Area Benefit Census Method		
	Low	Mod	Total	Low/Mod
# of Persons	829141	515639	3133533	42.92
LMI%:				42.92

Activity Locations

No Activity Locations found.

Other Funding Sources Budgeted - Detail

No Other Match Funding Sources Found

Other Funding Sources

No Other Funding Sources Found Total Other Funding Sources



Activitiy Category:	Activity
Rehabilitation/reconstruction of a public improvement	Under Wa
Project Number:	Project
0025	Infrastruc
Projected Start Date:	Projecte
10/05/2011	06/30/202
Benefit Type: Area Benefit (Census)	Complet
National Objective:	Respon

Urgent Need

Activity Status: Under Way Project Title: Infrastructure - Fisheries Assistance Projected End Date: 06/30/2021 Completed Activity Actual End Date:

Responsible Organization: Hunt, Guillot, & Associates, LLC

Overall	Apr 1 thru Jun 30, 2019	To Date
Total Projected Budget from All Sources	N/A	\$998,730.00
Total Budget	\$0.00	\$998,730.00
Total Obligated	\$0.00	\$998,730.00
Total Funds Drawdown	\$0.00	\$998,730.00
Program Funds Drawdown	\$0.00	\$998,730.00
Program Income Drawdown	\$0.00	\$0.00
Program Income Received	\$0.00	\$0.00
Total Funds Expended	\$0.00	\$998,730.00
Hunt, Guillot, & Associates, LLC	\$0.00	\$998,730.00
Most Impacted and Distressed Expended	\$0.00	\$0.00
Match Contributed	\$0.00	\$0.00

Activity Description:

Hunt Guillot program delivery charges for Fisheries programs.

Location Description:

N/A

Activity Progress Narrative:

No expenditures this quarter, only a change in DRGR Action Plan.

Accomplishments Performance Measures

No Accomplishments Performance Measures



Beneficiaries - Area Benefit Cens			ensus Method	sus Method	
	Low	Mod	Total	Low/Mod	
# of Persons	1177322	713210	4332884	43.63	
LMI%:				43.63	

Activity Locations

No Activity Locations found.

Other Funding Sources Budgeted - Detail

No Other Match Funding Sources Found

Other Funding Sources

No Other Funding Sources Found Total Other Funding Sources





IFPD - 00001

Activitiy Category:	Activity Status:
Rehabilitation/reconstruction of public facilities	Under Way
Project Number:	Project Title:
0025	Infrastructure - Fisheries Assistance
Projected Start Date:	Projected End Date:
02/23/2015	06/30/2021
Benefit Type: Area Benefit (Census)	Completed Activity Actual End Date:
National Objective:	Responsible Organization:
Urgent Need	Pan American Engineers Inc

Overall	Apr 1 thru Jun 30, 2019	To Date
Total Projected Budget from All Sources	N/A	\$142,430.00
Total Budget	\$0.00	\$142,430.00
Total Obligated	\$0.00	\$142,430.00
Total Funds Drawdown	\$4,365.00	\$104,766.00
Program Funds Drawdown	\$4,365.00	\$104,766.00
Program Income Drawdown	\$0.00	\$0.00
Program Income Received	\$0.00	\$0.00
Total Funds Expended	\$4,365.00	\$104,766.00
City of Morgan City	\$0.00	\$0.00
Pan American Engineers Inc	\$4,365.00	\$104,766.00
St. Bernard Parish Government	\$0.00	\$0.00
Town of Jean Lafitte	\$0.00	\$0.00
Most Impacted and Distressed Expended	\$0.00	\$0.00
Match Contributed	\$0.00	\$0.00

Activity Description:

This activity is grant administration (program delivery) charges for the Rehabilitation/reconstruction of public facilities, Urgent Need on behalf of Morgan City, St. Bernard Parish Government, and the Town of Jean Lafitte for the Fisheries program.

Location Description:

See Location Descriptions for IFIS - 00010 for Morgan City, IFIS - 00020 for St. Bernard Parish, and IFIS - 00021 for the Town of Jean Lafitte.

Activity Progress Narrative:

Expenditures this quarter were for program delivery for this Urgent Need project.





Accomplishments Performance Measures

No Accomplishments Performance Measures

Beneficiaries Performance Measures

No Beneficiaries Performance Measures found.

Activity Locations

No Activity Locations found.

Other Funding Sources Budgeted - Detail

No Other Match Funding Sources Found

Other Funding Sources

No Other Funding Sources Found Total Other Funding Sources



r: IFPD - 00002

Grantee Activity Number: Activity Title:

IFPD - Public Facilities - SB

Activitiy Category:	Activity Status:
Rehabilitation/reconstruction of public facilities	Under Way
Project Number:	Project Title:
0025	Infrastructure - Fisheries Assistance
Projected Start Date:	Projected End Date:
04/08/2015	06/30/2021
Benefit Type: N/A	Completed Activity Actual End Date:
National Objective:	Responsible Organization:
Slums and Blight	Pan American Engineers Inc

Overall	Apr 1 thru Jun 30, 2019	To Date
Total Projected Budget from All Sources	N/A	\$67,875.00
Total Budget	\$0.00	\$67,875.00
Total Obligated	\$0.00	\$67,875.00
Total Funds Drawdown	\$2,030.00	\$25,727.50
Program Funds Drawdown	\$2,030.00	\$25,727.50
Program Income Drawdown	\$0.00	\$0.00
Program Income Received	\$0.00	\$0.00
Total Funds Expended	\$2,030.00	\$25,727.50
Jefferson Parish	\$0.00	\$0.00
Pan American Engineers Inc	\$2,030.00	\$25,727.50
Most Impacted and Distressed Expended	\$0.00	\$0.00
Match Contributed	\$0.00	\$0.00

Activity Description:

This activity is grant administration (program delivery) charges for the Jefferson Parish Bucktown Harbor Marina.

Location Description:

Bucktown Harbor Marina, 200 Hammond, Metairie, LA 70005

Activity Progress Narrative:

Expenditures this quarter were for program delivery for this Slum & Blight project.

Accomplishments Performance Measures

No Accomplishments Performance Measures



Beneficiaries Performance Measures

No Beneficiaries Performance Measures found.

Activity Locations

No Activity Locations found.

Other Funding Sources Budgeted - Detail

No Other Match Funding Sources Found

Other Funding Sources No Other Funding Sources Found Total Other Funding Sources Amount

Project # / Title: 0026 / Recovery Workforce Training Program

Grantee Activity Number:IRWF - SOWELA Regional Training CenterActivity Title:IRWF - SOWELA Regional Training Center

Activitiy Category:	Activity Status:
Rehabilitation/reconstruction of public facilities	Under Way
Project Number:	Project Title:
0026	Recovery Workforce Training Program
Projected Start Date:	Projected End Date:
04/01/2013	12/31/2019
Benefit Type: Area Benefit (Census)	Completed Activity Actual End Date:
National Objective:	Responsible Organization:
Urgent Need	LCTCS Facilities Corporation

Overall	Apr 1 thru Jun 30, 2019	To Date
Total Projected Budget from All Sources	N/A	\$2,525,554.90
Total Budget	\$0.00	\$2,525,554.90
Total Obligated	\$0.00	\$2,525,554.90
Total Funds Drawdown	\$0.00	\$2,525,554.90
Program Funds Drawdown	\$0.00	\$2,525,554.90
Program Income Drawdown	\$0.00	\$0.00
Program Income Received	\$0.00	\$0.00
Total Funds Expended	\$0.00	\$2,525,554.90
LCTCS Facilities Corporation	\$0.00	\$2,525,554.90



Most Impacted and Distressed Expended	\$0.00	\$0.00
Match Contributed	\$0.00	\$0.00

Activity Description:

Construction of a approximately 80,000 square foot regional training facility on approximately 12 acre parcel of land directly across the street from the SOWELA campus. Training center will deliver high-quality non-credit and credit educational programming geared to support the burgeoning petrochemical sector brought about as a result of abundant and affordable natural gas throughout the United States. Training is needed as SASOL and siimilar industry is expanding in the Lake Charles area. Additional funding for the Recovery Worforce Training Program is in the following disaster grants, activities, and the following budget amounts:

Katrina-Rita Grant 2:I2WF - SOWELA Regional Training Center (construction), \$11,325,934.00 Gustav-Ike grant: 10DRLG2901 - SOWELA (environmental and construction), \$4,848,511.00 Gustav-Ike grant: 10WBDI2901 - SOWELA Acquisition (survey, appraisal, property taxes, title), \$16,982.92 Gustav-Ike grant: 10WBDI2902 - SOWELA URA (relocation), \$1,283,017.00

Location Description:

3749 Senator J. Bennett Johnston Avenue, Lake Charles, LA 70605

Activity Progress Narrative:

No expenditures this quarter, only a change in DRGR Action Plan.

Accomplishments Performance Measures

	This Report Period	Cumulative Actual Total / Expected
	Total	Total
# of public facilities	0	0/1

Beneficiaries Performance Measures

	Low	Mod	Total	Low/Mod
# of Persons	112204	69657	417641	43.54

Activity Locations

LMI%:

No Activity Locations found.

Other Funding Sources Budgeted - Detail

No Other Match Funding Sources Found

Other Funding Sources

No Other Funding Sources Found Total Other Funding Sources Amount

43.54

Project # / Title: 0030 / Economic Development

Grantee Activity Number:EPRO1010 - Community GreenActivity Title:Community Green (EPRO)

Activitiy Category:	Activity Status:
Rehabilitation/reconstruction of other non-residential	Completed
Project Number:	Project Title:
0030	Economic Development
Projected Start Date:	Projected End Date:
07/01/2011	01/18/2013
Benefit Type: Area Benefit (Census)	Completed Activity Actual End Date:
National Objective:	Responsible Organization:
Slums and Blight	GCE Leverage Lender

Overall	Apr 1 thru Jun 30, 2019	To Date
Total Projected Budget from All Sources	N/A	\$1,000,000.00
Total Budget	\$0.00	\$1,000,000.00
Total Obligated	\$0.00	\$1,000,000.00
Total Funds Drawdown	\$0.00	\$1,000,000.00
Program Funds Drawdown	\$0.00	\$1,000,000.00
Program Income Drawdown	\$0.00	\$0.00
Program Income Received	\$0.00	\$0.00
Total Funds Expended	\$0.00	\$1,000,000.00
GCE Leverage Lender	\$0.00	\$1,000,000.00
Most Impacted and Distressed Expended	\$0.00	\$0.00
Match Contributed	\$0.00	\$0.00

Activity Description:

Green Coast Enterprises, along with its partners, is undertaking a transformative redevelopment that will create a Community Green at the intersection of Washington Avenue and South Broad Street in New Orleans. The project will serve as a model for sustainable neighborhood redevelopment: we will build smarter structures that respond to local hazards, and create places that encourage healthier living. This is a true triple-bottom-line project – it includes the environmentally-sound redevelopment of several buildings, increased access to medical services for the surrounding community, office space for non-profits and social innovators, and considerable value for investors.

Location Description:

Washington and Broad, New Orleans, LA 29.9508903175592 -90.1008497178555

Activity Progress Narrative:



No expenditures this quarter, only a change in DRGR Action Plan.

Accomplishments Performance Measures

	This Report Period	Cumulative Actual Total / Expected
	Total	Total
# of buildings (non-residential)	0	0/4

Beneficiaries Performance Measures

	Beneficiaries - Area Benefit Census Method			
	Low	Mod	Total	Low/Mod
# of Persons	4000	1233	7805	67.05
LMI%:				67.05

Activity Locations

No Activity Locations found.

Other Funding Sources Budgeted - Detail

No Other Match Funding Sources Found

Other Funding Sources

No Other Funding Sources Found Total Other Funding Sources Amount



EPRO1015/EI15 - Circle Foods Circle Foods (EPRO/EI15)

Activitiy Category:	Activity Status:
Rehabilitation/reconstruction of other non-residential	Under Way
Project Number:	Project Title:
0030	Economic Development
Projected Start Date:	Projected End Date:
10/30/2012	12/24/2042
Benefit Type: Area Benefit (Census)	Completed Activity Actual End Date:
National Objective:	Responsible Organization:
Slums and Blight	Circle Food Store Inc.

Overall	Apr 1 thru Jun 30, 2019	To Date
Total Projected Budget from All Sources	N/A	\$2,000,000.00
Total Budget	\$0.00	\$2,000,000.00
Total Obligated	\$0.00	\$2,000,000.00
Total Funds Drawdown	\$0.00	\$2,000,000.00
Program Funds Drawdown	\$0.00	\$1,000,000.00
Program Income Drawdown	\$0.00	\$1,000,000.00
Program Income Received	\$0.00	\$1,000,000.00
Total Funds Expended	\$0.00	\$2,000,000.00
Circle Food Store Inc.	\$0.00	\$2,000,000.00
Most Impacted and Distressed Expended	\$0.00	\$0.00
Match Contributed	\$0.00	\$0.00

Activity Description:

PROP funds will be used for rehab and construction costs as well as equipment acquisition for this grocery store which has been closed since Hurricane Katina.

Location Description:

1522 St. Bernard Avenue New Orleans, LA 70116

Activity Progress Narrative:

No expenditures this quarter, only a change in DRGR Action Plan.

Accomplishments Performance Measures

	This Report Period	Cumulative Actual Total / Expected
	Total	Total
# of buildings (non-residential)	0	0/1
# of Businesses	0	0/1



Beneficiaries Performance Measures

	Beneficiaries - Are	Beneficiaries - Area Benefit Census Method		
	Low	Mod	Total	Low/Mod
# of Persons	1040	380	1959	72.49
LMI%:				72.49


Activity Locations

No Activity Locations found.

Other Funding Sources Budgeted - Detail

No Other Match Funding Sources Found

Other Funding Sources	Amount
Private Funds	\$7,717,000.00
Total Other Funding Sources	\$7,717,000.00





Grantee Activity Number: Activity Title:

Activitiy Category:	Activity Status:
Rehabilitation/reconstruction of other non-residential	Completed
Project Number:	Project Title:
0030	Economic Development
Projected Start Date:	Projected End Date:
11/26/2013	03/20/2014
Benefit Type: N/A	Completed Activity Actual End Date:
National Objective:	Responsible Organization:
Slums and Blight	GCHP Housing Finance Inc

Overall	Apr 1 thru Jun 30, 2019	To Date
Total Projected Budget from All Sources	N/A	\$1,000,000.00
Total Budget	\$0.00	\$1,000,000.00
Total Obligated	\$0.00	\$1,000,000.00
Total Funds Drawdown	\$0.00	\$1,000,000.00
Program Funds Drawdown	\$0.00	\$1,000,000.00
Program Income Drawdown	\$0.00	\$0.00
Program Income Received	\$0.00	\$0.00
Total Funds Expended	\$0.00	\$1,000,000.00
GCHP Housing Finance Inc	\$0.00	\$1,000,000.00
Most Impacted and Distressed Expended	\$0.00	\$0.00
Match Contributed	\$0.00	\$0.00

Activity Description:

Renovation of two historic structures on Baronne Street in Central City, New Orleans. Two businesses will be housed in the structures - the Ash Cultural Center and the Tulane City Center. The Ashe Cultural Center will be a performing arts facility - an expansion of it's current operations on O.C. haley Blvd. The Tylane City Center is a community design studio that offers probono design services to community based organizations.

Location Description:

Renovation of two historic structures on Baronne Street in Central City, New Orleans.

Activity Progress Narrative:

No expenditures this quarter, only a change in DRGR Action Plan.

Accomplishments Performance Measures

	This Report Period	Cumulative Actual Total / Expected	
	Total	Total	
# of buildings (non-residential)	0	0/2	



Beneficiaries Performance Measures

No Beneficiaries Performance Measures found.

Activity Locations

No Activity Locations found.

Other Funding Sources Budgeted - Detail

No Other Match Funding Sources Found

Other Funding Sources

No Other Funding Sources Found Total Other Funding Sources Amount





Activitiy Category:	Activity Status:
Rehabilitation/reconstruction of other non-residential	Under Way
Project Number:	Project Title:
0030	Economic Development
Projected Start Date:	Projected End Date:
05/01/2017	04/30/2038
Benefit Type: Area Benefit (Census)	Completed Activity Actual End Date:
National Objective:	Responsible Organization:
Slums and Blight	BTC Leverage Lender

Overall	Apr 1 thru Jun 30, 2019	To Date
Total Projected Budget from All Sources	N/A	\$1,800,000.00
Total Budget	\$0.00	\$1,800,000.00
Total Obligated	\$0.00	\$1,800,000.00
Total Funds Drawdown	\$0.00	\$1,800,000.00
Program Funds Drawdown	\$0.00	\$1,800,000.00
Program Income Drawdown	\$0.00	\$0.00
Program Income Received	\$0.00	\$0.00
Total Funds Expended	\$0.00	\$1,800,000.00
BTC Leverage Lender	\$0.00	\$1,800,000.00
Louisiana Department of Economic Development	\$0.00	\$0.00
Most Impacted and Distressed Expended	\$0.00	\$0.00
Match Contributed	\$0.00	\$0.00

Activity Description:

The redevelopment of three longvacant and deteriorating historic properties as the Bayou Treme Center, a new hub for the arts, education and community in the former St Rose de Lima church building and schoolhouses totaling 47,300 square feet on 1.5 acres straddling New Orleans' 7th Ward and Tremé /Lafitte neighborhoods. The campus will create an inclusive performing arts venue for diverse programming, a preK through 8th grade school, and office space for creative economy workers and organizations.

Location Description:

2541 Bayou Road & 2533-2539 Columbus Street New Orleans, LA 70119 Orleans Parish

Activity Progress Narrative:

No expenditures this quarter, only a change in DRGR Action Plan.



Accomplishments Performance Measures

	This Report Period	Cumulative Actual Total / Expected
	Total	Total
# of buildings (non-residential)	0	0/3

Beneficiaries Performance Measures

No Beneficiaries Performance Measures found.

Activity Locations

No Activity Locations found.

Other Funding Sources Budgeted - Detail

No Other Match Funding Sources Found

Other Funding Sources	Amount
Community Development Block Grant	\$1,553,193.00
Local Funds	\$750,000.00
NMTC (New Markets)	\$2,476,000.00
Private Funds	\$2,413,019.00
Total Other Funding Sources	\$7,192,212.00

Project # / Title: 0099 / Administrative Costs

Grantee Activity Number:	SAAD - Admin
Activity Title:	Admin (SAAD)

Activitiy Category:	Activity Status:
Administration	Under Way
Project Number:	Project Title:
0099	Administrative Costs
Projected Start Date:	Projected End Date:
05/09/2006	12/31/2023
Benefit Type: N/A	Completed Activity Actual End Date:
National Objective:	Responsible Organization:
N/A	Office of Community Development (OCD), Disaster



Overall	Apr 1 thru Jun 30, 2019	To Date
Total Projected Budget from All Sources	N/A	\$132,674,810.65
Total Budget	\$0.00	\$132,674,810.65
Total Obligated	\$0.00 \$2.400.22	\$132,674,810.65
Total Funds Drawdown Program Funds Drawdown	\$3,108.32 \$3,108.32	\$129,795,077.10 \$129,793,306.75
Program Income Drawdown	\$0.00	\$1,770.35
Program Income Received	\$0.00	\$0.00
Total Funds Expended	\$3,108.32	\$131,556,189.73
ACL Services LTD ACL Software	\$0.00	\$4,389.00
Allfax Specialties Inc.	\$0.00	\$472.76
American Office Machines, Inc.	\$0.00	\$67.13
American Planning Association	\$0.00	\$645.00
Andrus Security Co #786	\$0.00	\$530.90
Applied Language Solutions	\$0.00	\$325.84
Associated Time Instruments Co.	\$0.00	\$90.40
AT&T Computer Sciences Corporation	\$0.00	\$14,269.76
AT&T Corporation	\$0.00	\$915.32
AT&T Mobility II LLC DBA AT&T Mobility	\$0.00	\$130,006.03
Beau Box Property Management LLC	\$0.00	\$335.56
Bellsouth Communication Systems LLC	\$0.00	\$1,056.05
Brian K. Sennett Jr.	\$0.00	\$180.00
Brookwood Properties LLC DBA The Storage Center	\$0.00	\$146.00
Business Cards Tommorow "BCT"	\$0.00	\$28.00
Call One Inc.	\$0.00	\$1,236.18
Capital City Press The Advocate	\$0.00	\$5,715.55
Capital Glass & Mirror LLC	\$0.00	\$92.64
CB&I GOVERNMENT SOLUTIONS INC (HMGP)	\$0.00	\$4,833,588.30
Cellco Partnership, DBA Verizon Wireless	\$0.00	\$1,047.49
Central Parking System of Louisiana Inc.	\$0.00	\$3,079.51
CGI Technologies and Solutions	\$0.00	\$2,048,272.81
Chevron USA	\$0.00	\$11,711.08
Cintas Corporation #2	\$0.00	\$955.00
Civigenics Inc. DBA Secon	\$0.00	\$1,344.00
Clerk U.S. District Court Eastern District of Louisiana	\$0.00	\$22.50
CohnrReznick LLP Operating Account	\$0.00	\$749,736.33
Com-Net Services Inc.	\$0.00	\$72,000.52
Comet Press Newspapers Inc., DBA Daily Comet	\$0.00	\$194.40
Commercial Design Interiors LLC	\$0.00	\$43,500.00
Community Coffee Co. LLC	\$0.00	\$368.90
Contract Furniture Group LLC	\$0.00	\$1,106.43



Council of State Community Development Agencies	\$0.00	\$27,418.57
Covalent Logic, LLC	\$0.00	\$2,250.00
Crockett's Security Guard Service, Inc.	\$0.00	\$1,609.49
Dell Marketing LP State & Local Governments	\$0.00	\$86,595.74
Division of Administration Facility Planning	\$0.00	\$92,270.28
DPS&C Public Safety Services Office of State Police	\$0.00	\$24,380.85
EAN Holdings, LLC DBA Enterprise Rent A Car	\$0.00	\$1,775.44
East Skelly LLC	\$0.00	\$81,383.77
Education Research & Information Services Inc.	\$0.00	\$2,000.00
Enterprise Holdings Inc. EAN Services, LLC	\$0.00	\$344.05
Environmental Systems Research Institute Inc.	\$0.00	\$35,811.36
Exxon Mobil Corp.	\$0.00	\$4,246.74
Federal Express Corp.	\$0.00	\$36,187.04
FGS Building Venture LLC	\$0.00	\$30,316.56
FIA Card Services NA DBA Bank of America	\$0.00	\$476.62
Frost-Barber Inc.	\$0.00	\$11,335.00
FuelTrac Inc.	\$0.00	\$4,862.66
Gannett River States Pub. Corp. DBA The Times, DBA	\$0.00	\$3,787.66
Gannett River States Publishing Co. DBA Gannett	\$0.00	\$584.00
Global Data Systems Inc.	\$0.00	\$1,111.30
Gordon, Arata, Mccollam, Duplantis & Eagan, LLP	\$0.00	\$293,600.71
Gregory C. Rigamer & Assoc. Inc.	\$0.00	\$30,240.00
Halifax Media Holdings LLC DBA The Courier	\$0.00	\$145.80
Hazel R. Bowser	\$0.00	\$210.00
Housing & Development Services, Inc.	\$0.00	\$229,554.97
Hunt, Guillot, & Associates, LLC	\$0.00	\$7,088,259.87
International Consulting Acquisition Co/STA Consulting	\$0.00	\$2,576,795.00
International Right of Way Association	\$0.00	\$1,510.00
Joseph K Gautreau	\$0.00	\$0.00
Judicial Expense Fund for Civil District Court	\$0.00	\$225.00
Konica Minolta Business Solutions USA Inc.	\$0.00	\$21,148.40
KPMG LLP	\$0.00	\$2,222,990.60
LA Electric Co.	\$0.00	\$8,184.75
Lamar Construction & Development LLC	\$0.00	\$5,200.00
Lantec of Louisiana LLC DBA Lantec Computer Trng Ctr	\$0.00	\$4,972.50
Laporte, Sehrt, Romig, & Hand, APAC	\$0.00	\$25,000.00
Louisiana Association of Affordable Housing Provider	\$0.00	\$87.50
Louisiana Attorney Disciplinary Board	\$0.00	\$1,821.25
Louisiana Department of Culture, Recreation and	\$0.00	\$236,884.85
Louisiana Housing Corporation	\$0.00	\$2,092,244.32
Louisiana Municipal Association	\$0.00	\$570.35



Louisiana Office of Finance and Support Services	\$0.00	\$167,727.34
Louisiana Office of Risk Management	\$0.00	\$215,814.77
Louisiana Office of Technology Services	\$0.00	\$2,684,574.71
Louisiana Secretary of State	\$0.00	\$60.00
Louisiana Solutions, LLC	\$0.00	\$1,976,950.69
Louisiana State Bar Association	\$0.00	\$1,550.00
Louisiana State Mail	\$0.00	\$18,727.74
Louisiana State Printing	\$0.00	\$592.46
Louisiana State Senate	\$0.00	\$75.00
Louisiana Weekly Publishing Co., DBA The Louisiana	\$0.00	\$397.95
Louisiana Workforce Commission	\$0.00	\$39,637.46
Mac Paper Converters Inc.	\$0.00	\$412.03
Michael Business Machines Corp.	\$0.00	\$290.00
National Center for Housing Management	\$0.00	\$1,950.00
National Council for Community Development	\$0.00	\$1,560.00
O'neill J. Vappie III	\$0.00	\$2,010.00
Office Facilities Corporation Division of Administration	\$0.00	\$596,041.44
Office of Community Development (OCD), Disaster	\$3,108.32	\$87,880,830.96
Office of Computing Services	\$0.00	\$1,264,935.82
Office Telecommunications Mgmt	\$0.00	\$189,057.28
Open Text, Inc.	\$0.00	\$25,020.23
Pan American Engineers Inc	\$0.00	\$305,473.50
Police Jury Association of Louisiana	\$0.00	\$483.33
Postlethwaite & Netterville	\$0.00	\$63,660.00
Providence Technical Services LLC	\$0.00	\$2,100,016.49
Quadel Consulting Corp.	\$0.00	\$504,810.71
Quality Movers of Louisiana	\$0.00	\$500.00
Quill Corporation	\$0.00	\$116.72
Reznick Group P. C.	\$0.00	\$7,835,130.25
RN Expertise Inc	\$0.00	\$26.50
Safeguard Business Systems	\$0.00	\$98.13
Salvaggio & Teal LTD Salvaggio, Teal & Associates	\$0.00	\$1,777,917.50
Sharp Electronics Corp. Government Sales	\$0.00	\$47,128.71
Shearman Company, LLC DBA American Press	\$0.00	\$1,129.72
SHI International Inc.	\$0.00	\$17,124.33
Signature Destination Management, LLC	\$0.00	\$120.00
Standard Parking Corporation Heal Garage	\$0.00	\$7,965.78
State Buildings IAT	\$0.00	\$46,135.14
Steffes, Vingiello & McKenzie	\$0.00	\$3,553.71
Technical Assistance Collaborative Inc. (DRU)	\$0.00	\$105,960.27
Tele-Communication Inc.	\$0.00	\$410.46



	Tembua, Inc.	\$0.00	\$3,895.69
	The Hon Company C/O Frost-Barber Inc.	\$0.00	\$11,280.49
	The Houma Courier Newspaper Corp.	\$0.00	\$679.58
	The Moody Company	\$0.00	\$30.00
	The Risk Management Association	\$0.00	\$312.00
	The St. Tammany Farmer	\$0.00	\$305.07
	The Times-Picayune, LLC	\$0.00	\$4,640.25
	Tone Commander Systems Inc.	\$0.00	\$783.82
	Troy Gibson	\$0.00	\$1,650.00
	U.S. Courts AO-Pacer Service Center	\$0.00	\$32.24
	Unisource Worldwide, Inc.	\$0.00	\$20,714.49
	Valassis Direct Mail Inc. One Targeting Centre	\$0.00	\$30,250.00
	Venyu Solutions Inc.	\$0.00	\$8,182.85
	Verizon Wireless Services LLC	\$0.00	\$32.62
	Voyager Fleet Systems Inc.	\$0.00	\$1,979.01
	West Publishing Group	\$0.00	\$45,684.56
	Westaff (USA) Inc.	\$0.00	\$6,482.48
	Western Economic Services LLC	\$0.00	\$307,559.98
	Xerox Corp.	\$0.00	\$9,538.02
	Zelia LLC	\$0.00	\$222.57
	Zinsel Glass and Mirror LLC DBA Capital Glass and	\$0.00	\$134.49
	Impacted and Distressed Expended	\$0.00	\$0.00
Match	Contributed	\$0.00	\$0.00

Ancillary Activities

Responsible Organization	Activity Type	Project #	Grantee Activity #	Activity Title	Program Income Account
Office of Community Development (OCD), Disaster Recovery Unit (DRU) - Admin	Administration	0099	SAPI - Admin	- Admin Program Income used for State Admin	General Account

Association Description:

Program income used on administration costs for the State of Louisiana.

Activity Description:

Supports the administrative work conducted to implement disaster recovery projects funded with these resources. This includes technical assistance as well as general administrative costs.

Location Description:

Office of Community Development (OCD)

Activity Progress Narrative:

The Disaster Recovery Unit (DRU) of the Office of Community Development (OCD), Division of Administration (DOA), was created in the aftermath of the 2005 hurricanes Katrina and Rita. The DRU administers the CDBG Disaster



Recovery funds approved by Congress on December 23, 2005, June 30, 2007, and January 15, 2008. Personnel were hired from around the United States, as well as within Louisiana, with experience in all aspects of CDBG programs. Managers and staff were retained in the areas of homeownership housing, multifamily, rental, and supportive housing, infrastructure, economic development, policy and reporting, legal, finance and auditing.

Experienced employees of the OCD-CDBG Program provide training as needed to newly hired. In addition, the OCD continues to supply CDBG training in partnership with the Council of State Community Development Agencies. The DOA's resources are available to augment the DRU with expertise in budgeting, accounting, contract review, and legal matters. The DRU is in close contact with the Louisiana Legislative Auditors, although the last contract (Agreed Upon Procedures) the DRU had with the Legislative Auditor Recovery Assistance Services (RAS) expired June 30, 2010. This contract was for RAS to review contractor invoices. RAS elected not to extend the services. The Division of Administration is currently conducting internal audits of the OCD/DRU.

At the close of this quarter, the OCD-DRU had 3 student interns, 97 full-time and 6 part-time employees. In July 2010, the DRU was authorized for a total of 118 positions. In July 2011, the Division of Administration reduced the number of positions to 115. In July of 2012, the Division of Administration once again reduced the number of positions, this time to 113. In October of 2015, the Division of Administration authorized DRU for a total of 127 positions. In June 2018, the Division of Administration authorized an additional 16 positions, bringing the total number of positions to 143. In October of 2018, the Division of Administration authorized DRU for a total of 142 positions. This leaves 45 positions not currently filled. Included in the full-time employee count are 36 positions not in the State's Table of Organization.

Accomplishments Performance Measures

No Accomplishments Performance Measures

Beneficiaries Performance Measures

No Beneficiaries Performance Measures found.

Activity Locations

No Activity Locations found.

Other Funding Sources Budgeted - Detail

No Other Match Funding Sources Found

Other Funding Sources

No Other Funding Sources Found Total Other Funding Sources

Amount

Monitoring, Audit, and Technical Assistance

Event Type	This Report Period	To Date
Monitoring, Audits, and Technical Assistance	20	1055
Monitoring Visits	0	1
Audit Visits	0	5
Technical Assistance Visits	20	1044



Monitoring/Technical Assistance Visits	0	5
Report/Letter Issued	0	18

