# Grantee: Louisiana

# Grant: B-13-DS-22-0001

# April 1, 2020 thru June 30, 2020 Performance Report

Grant Number: B-13-DS-22-0001

Grantee Name: Louisiana

**Grant Award Amount:** \$64,379,084.00

LOCCS Authorized Amount: \$64,379,084.00

**Total Budget:** \$64,379,084.00

# **Disasters:**

#### **Declaration Number**

FEMA-4041-LA FEMA-4080-LA FEMA-4015-LA

#### **Narratives**

**Disaster Damage:** 

**Recovery Needs:** 

Obligation	Date:
------------	-------

Contract End Date: 02/11/2016

Grant Status: Active

Estimated PI/RL Funds:

#### Award Date:

Review by HUD: Original - In Progress

**QPR Contact:** No QPR Contact Found

**This Report Period Overall To Date Total Projected Budget from All Sources** N/A \$142,350,811.36 **Total Budget** (\$229,354.81) \$64,149,729.19 **Total Obligated** (\$829,354.81) \$63,549,729.19 **Total Funds Drawdown** \$589,527.47 \$59,072,592.89 **Program Funds Drawdown** \$589,527.47 \$59,072,592.89 **Program Income Drawdown** \$0.00 \$0.00 **Program Income Received** \$0.00 \$0.00 **Total Funds Expended** \$515,168.01 \$58,718,546.83 Most Impacted and Distressed Expended \$722,564.82 \$45,219,607.38 **Match Contributed** \$0.00 \$0.00



# **Progress Toward Required Numeric Targets**

Requirement	Target	Actual
Overall Benefit Percentage (Projected)		76.76%
Overall Benefit Percentage (Actual)		79.74%
Minimum Non-Federal Match	\$0.00	\$0.00
Limit on Public Services	\$9,656,862.60	\$6,191,596.82
Limit on Admin/Planning	\$12,875,816.80	\$2,185,102.12
Limit on Admin	\$3,218,954.20	\$2,160,881.88
Most Impacted and Distressed Threshold (Projected)	\$41,588,888.26	\$51,517,003.52



# **Overall Progress Narrative:**

In 2020 Q2, LHC and OCD-DRU continued to provide technical assistance to Plaquemines and St. John the Baptist Parish Housing Programs as they continued with construction and elevation for households.

#### St. John the Baptist Parish

Homeowner Rehabilitation Program: Drawdowns in this quarter were for project delivery, construction and completion of homes.

-Garyville Redevelopment Project: Program Manager is drafting Closeout for the Demolition and the New St. John Partnership projects.

#### **Plaquemines Parish**

Homeowner Assistance: Drawdowns in this quarter were for project delivery, construction and completion of homes.
Elevation Cost-Share: Drawdowns in this quarter were for project delivery and elevation construction costs.
End of Quarter Program Housing Reports obtained with Construction timelines and estimated completion dates for each property.

#### Soft Second Mortgage

Drawdowns in this quarter were for loan/closing cost assistance to households and administrative costs at LHC.

Isaac Guidelines/Policies: OCD-DRU continued to keep grantees abreast of regulatory requirements and new state/OCD-DRU policy and procedural requirements via direct e-mails, with attachments, or OCD-DRU's E-Blast system.

# **Project Summary**

Project #, Project Title	This Report	To Dat	e
	Program Funds Drawdown	Project Funds Budgeted	Program Funds Drawdown
3060-R01, State Admin and Planning-R1	\$0.00	\$726,908.63	\$726,908.63
3060-R02, State Admin and Planning-R2	\$0.00	\$25,041.64	\$25,041.64
3060-R04, State Admin and Planning-R4	\$0.00	\$101,211.91	\$101,211.91
3060-R06, State Admin and Planning-R6	\$0.00	\$85,482.41	\$85,482.41
3060-R10, State Admin and Planning-R10	\$0.00	\$337,867.75	\$337,867.75
3060-R14, State Admin and Planning-R14	\$0.00	\$78,329.17	\$78,329.17
3060-R15, State Admin and Planning-R15	\$0.00	\$366,194.56	\$366,194.56
3060-R15 (Ext), State Admin and Planning-R15 (Ext)	\$71,402.99	\$628,926.43	\$300,411.55
3061-R01, St. John the Baptist Allocation-R1	\$0.00	\$56,806.87	\$56,806.87
3061-R02, St. John the Baptist Allocation-R2	\$0.00	\$1,942,520.96	\$1,942,520.96
3061-R04, St. John the Baptist Allocation-R4	\$0.00	\$497,623.16	\$497,623.16
3061-R05, St. John the Baptist Allocation-R5	\$0.00	\$607,731.09	\$607,731.09
3061-R06, St. John the Baptist Allocation-R6	\$0.00	\$6,430,107.73	\$6,430,107.73
3061-R09, St. John the Baptist Allocation-R09	\$0.00	\$934,523.28	\$934,523.28
3061-R10, St. John the Baptist Allocation-R10	\$0.00	\$512,133.15	\$512,133.15
3061-R11, St. John the Baptist Allocation-R11	\$0.00	\$5,000,000.00	\$5,000,000.00
3061-R12, St. John the Baptist Allocation-R12	\$0.00	\$255,245.76	\$255,245.76
3061-R13, St. John the Baptist Allocation-R13	\$0.00	\$3,754,062.37	\$3,754,062.37
3061-R14, St. John The Baptist Allocation-R14	\$0.00	\$8,490,551.34	\$8,490,551.34
3061-R14 (Ext), St. John The Baptist Allocation-R14 (Ext)	\$112,328.74	\$4,252,793.26	\$3,320,743.91
3062-R01, Plaquemines Parish Allocation - R1	\$0.00	\$284.50	\$284.50
3062-R02, Plaquemines Parish Allocation-R2	\$0.00	\$358,715.50	\$358,715.50
3062-R03, Plaquemines Parish Allocation-R3	\$0.00	\$800,000.00	\$800,000.00
3062-R06, Plaquemines Parish Allocation - R6	\$0.00	\$1,010,003.86	\$1,010,003.86
3062-R07, Plaquemines Parish Allocation-R7	\$0.00	\$987,837.50	\$987,837.50
3062-R09, Plaquemines Parish Allocation-R9	\$0.00	\$1,959,996.14	\$1,959,996.14
3062-R12, Plaquemines Parish Allocation-R12	\$0.00	\$3,729,986.10	\$3,729,986.10



3062-R13, Plaquemines Parish Allocation-R13	\$0.00	\$28,820.98	\$28,820.98
3062-R14, Plaquemines Parish Allocation-R14	\$0.00	\$3,235,244.10	\$3,235,244.10
3062-R14 (Ext), Plaquemines Parish Allocation-R14 (Ext)	\$0.00	\$2,501,686.66	\$2,212,281.50
3062-R15, Plaquemines Parish Allocation-R15	\$0.00	\$258,405.43	\$258,405.43
3062-R15 (Ext), Plaquemines Parish Allocation-R15 (Ext)	\$380,121.43	\$4,032,764.23	\$552,693.34
3063-R02, State Programs-R2	\$0.00	\$6,399,721.90	\$6,399,721.90
3063-R04, State Programs-R4	\$0.00	\$484,562.93	\$484,562.93
3063-R05, State Programs-R5	\$0.00	\$104,768.91	\$104,768.91
3063-R06, State Programs-R6	\$0.00	\$0.00	\$0.00
3063-R07, State Programs-R07	\$0.00	\$22,062.50	\$22,062.50
3063-R08, State Programs-R8	\$0.00	\$346,278.00	\$346,278.00
3063-R09, State Programs-R09	\$0.00	\$105,480.58	\$105,480.58
3063-R10, State Programs-R10	\$0.00	\$84,277.10	\$84,277.10
3063-R12, State Programs-R12	\$0.00	\$314,768.14	\$314,768.14
3063-R13, State Programs-R13	\$0.00	\$640,116.65	\$640,116.65
3063-R14, State Programs-R14	\$0.00	\$610,796.89	\$610,796.89
3063-R14 (Ext), State Programs-R14 (Ext)	\$25,674.31	\$998,200.25	\$721,749.42
3063-R15, State Programs-R15	\$0.00	\$127,352.78	\$127,352.78
3063-R15 (Ext), State Programs-R15 (Ext)	\$0.00	\$152,890.90	\$152,890.90
9999, Restricted Balance	\$0.00	\$0.00	\$0.00



# Activities

# Project # / 3060-R01 / State Admin and Planning-R1

# Grantee Activity Number:65TADM1001 - State Administration - R1Activity Title:State Administration - R1

Activitiy Category:	Activity Status:
Administration	Under Way
Project Number:	Project Title:
3060-R01	State Admin and Planning-R1
Projected Start Date:	Projected End Date:
06/01/2013	12/31/2020
Benefit Type: N/A	Completed Activity Actual End Date:
National Objective:	Responsible Organization:
N/A	Office of Community Development (OCD), Disaster

Overall	Apr 1 thru Jun 30, 2020	To Date
Total Projected Budget from All Sources	N/A	\$704,528.85
Total Budget	\$0.00	\$704,528.85
Total Obligated	\$0.00	\$704,528.85
Total Funds Drawdown	\$0.00	\$704,528.85
Program Funds Drawdown	\$0.00	\$704,528.85
Program Income Drawdown	\$0.00	\$0.00
Program Income Received	\$0.00	\$0.00
Total Funds Expended	\$0.00	\$711,542.18
Office of Community Development (OCD), Disaster	\$0.00	\$711,542.18
Most Impacted and Distressed Expended	\$0.00	\$0.00
Match Contributed	\$0.00	\$0.00

#### **Ancillary Activities**

Responsible Organization	Activity Type	Project #	Grantee Activity #	Activity Title	Program Income Account
Office of Community Development (OCD), Disaster Recovery Unit (DRU) - Admin	Administration	3060-R02	65TADM1002 - State Administration - R2	State Administration - R2	General Account
Office of Community Development (OCD), Disaster Recovery Unit (DRU) - Admin	Administration	3060-R04	65TADM1004 - State Administration - R4	State Administration - R4	General Account
Office of Community Development (OCD), Disaster Recovery Unit (DRU) - Admin	Administration	3060-R06	65TADM1006- State Administration - R6	State Administration - R6	General Account
Office of Community Development (OCD),	Administration	3060-R10	65TADM1010 - State Administration - R10	State Administration -	General Account



Responsible Organization	Activity Type	Project #	Grantee Activity #	Activity Title	Program Income Account
Disaster Recovery Unit (DRU) - Admin	Administration	3060-R10	65TADM1010 - State Administration - R10	R10	General Account

This activity is for overall state administration of the Isaac D-CDBG grant.

#### **Location Description:**

Across the affected and declared parishes from Isaac in the state

#### **Activity Progress Narrative:**

There were no expenditures this quarter.

## **Accomplishments Performance Measures**

## **No Accomplishments Performance Measures**

#### **Beneficiaries Performance Measures**

No Beneficiaries Performance Measures found.

## **Activity Locations**

No Activity Locations found.

## **Other Funding Sources Budgeted - Detail**

#### No Other Match Funding Sources Found

Other Funding Sources No Other Funding Sources Found Total Other Funding Sources



## **Activity Title:**

## **State Technical Assistance - R1**

Activitiy Category:	Activity Status:
Planning	Under Way
Project Number:	Project Title:
3060-R01	State Admin and Planning-R1
Projected Start Date:	Projected End Date:
06/01/2013	12/31/2020
Benefit Type: Area Benefit (Census)	Completed Activity Actual End Date:
National Objective:	Responsible Organization:
N/A	Office of Community Development (OCD), Disaster

Overall	Apr 1 thru Jun 30, 2020	To Date
Total Projected Budget from All Sources	N/A	\$22,379.78
Total Budget	\$0.00	\$22,379.78
Total Obligated	\$0.00	\$22,379.78
Total Funds Drawdown	\$0.00	\$22,379.78
Program Funds Drawdown	\$0.00	\$22,379.78
Program Income Drawdown	\$0.00	\$0.00
Program Income Received	\$0.00	\$0.00
Total Funds Expended	\$0.00	\$22,483.57
Office of Community Development (OCD), Disaster	\$0.00	\$22,483.57
Most Impacted and Distressed Expended	\$0.00	\$0.00
Match Contributed	\$0.00	\$0.00

#### **Ancillary Activities**

Organization	Activity Type	Project #	Grantee Activity #	Activity Title	Account
Office of Community Development (OCD), Disaster Recovery Unit (DRU) - Admin	Planning	3060-R04	65TITA1004 - State Technical Assistance - R4	State Technical Assistance - R4	General Account

#### **Activity Description:**

This activity is for overall technical assistance provided to grantees by the state for the establishment of recovery plans from Isaac.

## **Location Description:**

In the affected and presidentially declared parishes from Isaac in the state

## **Activity Progress Narrative:**

There were no expenditures this quarter.



Accomplishments Performance Measures			
	This Report Period	<b>Cumulative Actual Total / Expected</b>	
	Total	Total	
# of Plans or Planning Products	0	0/0	

	Beneficiaries - Area Benefit Census			
	Low	Mod	Total	Low/Mod
# of Persons	360468	226315	1368979	42.86
LMI%:				42.86

#### Activity Locations

No Activity Locations found.

## **Other Funding Sources Budgeted - Detail**

No Other Match Funding Sources Found

Other Funding Sources No Other Funding Sources Found Total Other Funding Sources Amount

# Project # / 3060-R02 / State Admin and Planning-R2

Grantee Activity Number:	65TADM1002 - State Administration - R2
Activity Title:	State Administration - R2

Activitiy Category:	Activity Status:
Administration	Under Way
Project Number:	Project Title:
3060-R02	State Admin and Planning-R2
Projected Start Date:	Projected End Date:
06/01/2013	12/31/2020
Benefit Type: N/A	Completed Activity Actual End Date:
National Objective:	Responsible Organization:
N/A	Office of Community Development (OCD), Disaster

Overall	Apr 1 thru Jun 30, 2020	To Date
Total Projected Budget from All Sources	N/A	\$25,041.64
Total Budget	\$0.00	\$25,041.64
Total Obligated	\$0.00	\$25,041.64
Total Funds Drawdown	\$0.00	\$25,041.64

8



Program Funds Drawdown	\$0.00	\$25,041.64
Program Income Drawdown	\$0.00	\$0.00
Program Income Received	\$0.00	\$0.00
Total Funds Expended	\$0.00	\$25,041.64
Office of Community Development (OCD), Disaster	\$0.00	\$25,041.64
Most Impacted and Distressed Expended	\$0.00	\$0.00
Match Contributed	\$0.00	\$0.00

This activity is for overall state administration of the Isaac D-CDBG grant.

#### **Location Description:**

Across the affected and declared parishes from Isaac in the state

#### **Activity Progress Narrative:**

There were no expenditures this quarter.

#### **Accomplishments Performance Measures**

#### **No Accomplishments Performance Measures**

# Beneficiaries Performance Measures

#### No Beneficiaries Performance Measures found.

#### **Activity Locations**

No Activity Locations found.

## Other Funding Sources Budgeted - Detail No Other Match Funding Sources Found

Other Funding Sources No Other Funding Sources Found Total Other Funding Sources Amount

# Project # / 3060-R04 / State Admin and Planning-R4

Grantee Activity Number:	65TADM1004 - State Administration - R4
Activity Title:	State Administration - R4

Activitiy Category:	Activity Status:
Administration	Under Way
Project Number:	Project Title:
3060-R04	State Admin and Planning-R4
Projected Start Date:	Projected End Date:
06/01/2013	12/31/2020
Benefit Type: N/A	Completed Activity Actual End Date:
National Objective:	Responsible Organization:
N/A	Office of Community Development (OCD), Disaster



Overall	Apr 1 thru Jun 30, 2020	To Date
Total Projected Budget from All Sources	N/A	\$100,253.57
Total Budget	\$0.00	\$100,253.57
Total Obligated	\$0.00	\$100,253.57
Total Funds Drawdown	\$0.00	\$100,253.57
Program Funds Drawdown	\$0.00	\$100,253.57
Program Income Drawdown	\$0.00	\$0.00
Program Income Received	\$0.00	\$0.00
Total Funds Expended	\$0.00	\$100,241.57
Office of Community Development (OCD), Disaster	\$0.00	\$100,241.57
Most Impacted and Distressed Expended	\$0.00	\$0.00
Match Contributed	\$0.00	\$0.00

This activity is for overall state administration of the Isaac D-CDBG grant.

#### **Location Description:**

Across the affected and declared parishes from Isaac in the state

#### **Activity Progress Narrative:**

There were no expenditures this quarter.

## **Accomplishments Performance Measures**

#### **No Accomplishments Performance Measures**

## Beneficiaries Performance Measures

No Beneficiaries Performance Measures found.

#### **Activity Locations**

No Activity Locations found.

## **Other Funding Sources Budgeted - Detail**

#### No Other Match Funding Sources Found

Other Funding Sources No Other Funding Sources Found Total Other Funding Sources



## **Activity Title:**

## **State Technical Assistance - R4**

Activitiy Category:	Activity Status:
Planning	Under Way
Project Number:	Project Title:
3060-R04	State Admin and Planning-R4
Projected Start Date:	Projected End Date:
06/01/2013	12/31/2020
Benefit Type: Area Benefit (Census)	Completed Activity Actual End Date:
National Objective:	Responsible Organization:
N/A	Office of Community Development (OCD), Disaster

Overall	Apr 1 thru Jun 30, 2020	To Date
Total Projected Budget from All Sources	N/A	\$958.34
Total Budget	\$0.00	\$958.34
Total Obligated	\$0.00	\$958.34
Total Funds Drawdown	\$0.00	\$958.34
Program Funds Drawdown	\$0.00	\$958.34
Program Income Drawdown	\$0.00	\$0.00
Program Income Received	\$0.00	\$0.00
Total Funds Expended	\$0.00	\$958.34
Office of Community Development (OCD), Disaster	\$0.00	\$958.34
Most Impacted and Distressed Expended	\$0.00	\$0.00
Match Contributed	\$0.00	\$0.00

#### **Activity Description:**

This activity is for overall technical assistance provided to grantees by the state for the establishment of recovery plans from Isaac.

#### **Location Description:**

In the affected and presidentially declared parishes from Isaac in the state.

#### **Activity Progress Narrative:**

There were no expenditures this quarter.

# **Accomplishments Performance Measures**

	This Report Period	<b>Cumulative Actual Total / Expected</b>
	Total	Total
# of Plans or Planning Products	0	0/0



No Beneficiaries Performance Measures found.

#### **Activity Locations**

No Activity Locations found.

## Other Funding Sources Budgeted - Detail No Other Match Funding Sources Found

Other Funding Sources No Other Funding Sources Found Total Other Funding Sources Amount

## Project # / 3060-R06 / State Admin and Planning-R6

Grantee Activity Number:	Number: 65TADM1006- State Administration - R6	
Activity Title: State Administration - R6		
Activitiy Category:	Activity Status:	
Administration	Under Way	
Project Number:	Project Title:	
3060-R06	State Admin and Planning-R6	

Projected Start Date:Projected End Date:06/01/201312/31/2020Benefit Type:<br/>N/ACompleted Activity Actual End Date:N/AResponsible Organization:N/AOffice of Community Development (OCD), Disaster

Overall Total Projected Budget from All Sources	<b>Apr 1 thru Jun 30, 2020</b> N/A	<b>To Date</b> \$85,482.41
Total Budget	\$0.00	\$85,482.41
Total Obligated	\$0.00	\$85,482.41
Total Funds Drawdown	\$0.00	\$85,482.41
Program Funds Drawdown	\$0.00	\$85,482.41
Program Income Drawdown	\$0.00	\$0.00
Program Income Received	\$0.00	\$0.00
Total Funds Expended	\$0.00	\$85,482.41



Office of Community Development (OCD), Disaster	\$0.00	\$85,482.41
Most Impacted and Distressed Expended	\$0.00	\$0.00
Match Contributed	\$0.00	\$0.00

This activity is for overall state administration of the Isaac D-CDBG grant.

#### **Location Description:**

Across the affected and declared parishes from Isaac in the state.

#### **Activity Progress Narrative:**

There were no expenditures this quarter.

#### **Accomplishments Performance Measures**

#### **No Accomplishments Performance Measures**

# Beneficiaries Performance Measures

No Beneficiaries Performance Measures found.

## **Activity Locations**

No Activity Locations found.

## **Other Funding Sources Budgeted - Detail**

#### No Other Match Funding Sources Found

Other Funding Sources No Other Funding Sources Found Total Other Funding Sources

#### Amount

# Project # / 3060-R10 / State Admin and Planning-R10

# Grantee Activity Number:65TADM1010 - State Administration - R10Activity Title:State Administration - R10

Activitiy Category:	Activity Status:
Administration	Under Way
Project Number:	Project Title:
3060-R10	State Admin and Planning-R10
Projected Start Date:	Projected End Date:
06/01/2013	12/31/2020
Benefit Type: N/A	Completed Activity Actual End Date:
National Objective:	Responsible Organization:
N/A	Office of Community Development (OCD), Disaster

#### Overall

#### Apr 1 thru Jun 30, 2020 To Date



Total Projected Budget from All Sources	N/A	\$336,985.63
Total Budget	\$0.00	\$336,985.63
Total Obligated	\$0.00	\$336,985.63
Total Funds Drawdown	\$0.00	\$336,985.63
Program Funds Drawdown	\$0.00	\$336,985.63
Program Income Drawdown	\$0.00	\$0.00
Program Income Received	\$0.00	\$0.00
Total Funds Expended	\$0.00	\$338,484.98
Office of Community Development (OCD), Disaster	\$0.00	\$338,484.98
Most Impacted and Distressed Expended	\$0.00	\$0.00
Match Contributed	\$0.00	\$0.00

This activity is for overall state administration of the Isaac D-CDBG grant.

#### **Location Description:**

Across the affected and declared parishes from Isaac in the state

#### **Activity Progress Narrative:**

There were no expenditures this quarter.

# Accomplishments Performance Measures

## **No Accomplishments Performance Measures**

#### **Beneficiaries Performance Measures**

No Beneficiaries Performance Measures found.

Activity Locations No Activity Locations found.

## Other Funding Sources Budgeted - Detail No Other Match Funding Sources Found

Other Funding Sources No Other Funding Sources Found Total Other Funding Sources



## **Activity Title:**

## **State Technical Assistance - R10**

Activitiy Category:	Activity Status:
Planning	Under Way
Project Number:	Project Title:
3060-R10	State Admin and Planning-R10
Projected Start Date:	Projected End Date:
06/01/2013	12/31/2020
Benefit Type: Area Benefit (Census)	Completed Activity Actual End Date:
National Objective:	Responsible Organization:
N/A	Office of Community Development (OCD), Disaster

Overall	Apr 1 thru Jun 30, 2020	To Date
Total Projected Budget from All Sources	N/A	\$882.12
Total Budget	\$0.00	\$882.12
Total Obligated	\$0.00	\$882.12
Total Funds Drawdown	\$0.00	\$882.12
Program Funds Drawdown	\$0.00	\$882.12
Program Income Drawdown	\$0.00	\$0.00
Program Income Received	\$0.00	\$0.00
Total Funds Expended	\$0.00	\$882.12
Office of Community Development (OCD), Disaster	\$0.00	\$882.12
Most Impacted and Distressed Expended	\$0.00	\$0.00
Match Contributed	\$0.00	\$0.00

## **Activity Description:**

This activity is for overall technical assistance provided to grantees by the state for the establishment of recovery plans from Isaac.

#### **Location Description:**

In the affected and presidentially declared parishes from Isaac in the state

#### **Activity Progress Narrative:**

There were no expenditures this quarter.

# **Accomplishments Performance Measures**

	This Report Period	Cumulative Actual Total / Expected
	Total	Total
# of Plans or Planning Products	0	0/0



No Beneficiaries Performance Measures found.

## **Activity Locations**

No Activity Locations found.

# Other Funding Sources Budgeted - Detail No Other Match Funding Sources Found

Other Funding Sources No Other Funding Sources Found Total Other Funding Sources Amount

# Project # / 3060-R14 / State Admin and Planning-R14

Grantee Activity Number:	65TADM1014 - State Administration - R14
Activity Title:	State Administration - R14

Activitiy Category:
Administration
Project Number:
3060-R14
Projected Start Date:
06/01/2013
<b>Benefit Type:</b> N/A
National Objective: N/A

## Activity Status: Under Way Project Title: State Admin and Planning-R14 Projected End Date: 09/30/2020 Completed Activity Actual End Date:

**Responsible Organization:** Office of Community Development (OCD), Disaster

Overall Total Projected Budget from All Sources	<b>Apr 1 thru Jun 30, 2020</b> N/A	<b>To Date</b> \$78,329.17
Total Budget	\$0.00	\$78,329.17
Total Obligated	\$0.00	\$78,329.17
Total Funds Drawdown	\$0.00	\$78,329.17
Program Funds Drawdown	\$0.00	\$78,329.17
Program Income Drawdown	\$0.00	\$0.00
Program Income Received	\$0.00	\$0.00
Total Funds Expended	\$0.00	\$78,329.17



Office of Community Development (OCD), Disaster	\$0.00	\$78,329.17
Most Impacted and Distressed Expended	\$0.00	\$0.00
Match Contributed	\$0.00	\$0.00

This activity is for overall state administration of the Isaac D-CDBG grant.

#### **Location Description:**

Across the affected and declared parishes from Isaac in the state

#### **Activity Progress Narrative:**

There were no expenditures this quarter.

## **Accomplishments Performance Measures**

#### **No Accomplishments Performance Measures**

# Beneficiaries Performance Measures

No Beneficiaries Performance Measures found.

## **Activity Locations**

No Activity Locations found.

## **Other Funding Sources Budgeted - Detail**

#### No Other Match Funding Sources Found

Other Funding Sources No Other Funding Sources Found Total Other Funding Sources

#### Amount

# Project # / 3060-R15 / State Admin and Planning-R15

# Grantee Activity Number:65TADM1015 - State Administration - R15Activity Title:65TADM1015 - State Administration - R15

Activitiy Category:	Activity Status:
Administration	Under Way
Project Number:	Project Title:
3060-R15	State Admin and Planning-R15
Projected Start Date:	Projected End Date:
08/04/2017	06/30/2020
Benefit Type: N/A	Completed Activity Actual End Date:
National Objective:	Responsible Organization:
N/A	Office of Community Development (OCD), Disaster

#### Overall

#### Apr 1 thru Jun 30, 2020 To Date



Total Projected Budget from All Sources	N/A	\$366,194.56
Total Budget	\$0.00	\$366,194.56
Total Obligated	\$0.00	\$366,194.56
Total Funds Drawdown	\$0.00	\$366,194.56
Program Funds Drawdown	\$0.00	\$366,194.56
Program Income Drawdown	\$0.00	\$0.00
Program Income Received	\$0.00	\$0.00
Total Funds Expended	\$0.00	\$366,194.56
Office of Community Development (OCD), Disaster	\$0.00	\$366,194.56
Most Impacted and Distressed Expended	\$0.00	\$0.00
Match Contributed	\$0.00	\$0.00

Admin allocation for the Isaac grant

#### **Location Description:**

Parishes affected by Hurricane Isaac

#### **Activity Progress Narrative:**

There were no expenditures this quarter.

#### **Accomplishments Performance Measures**

#### **No Accomplishments Performance Measures**

### **Beneficiaries Performance Measures**

No Beneficiaries Performance Measures found.

## Activity Locations No Activity Locations found.

## **Other Funding Sources Budgeted - Detail**

#### **No Other Match Funding Sources Found**

Other Funding Sources No Other Funding Sources Found Total Other Funding Sources Amount

## Project # / 3060-R15 (Ext) / State Admin and Planning-R15 (Ext)

## Grantee Activity Number: 65TADM1015 - State Administration - R15 (Ext)

#### **Activity Title:**

# 65TADM1015 - State Administration - R15 (Ext)

Activitiy Category: Administration Project Number: 3060-R15 (Ext)

#### Activity Status: Under Way Project Title: State Admin and Planning-R15 (Ext)



# Projected Start Date: 04/01/2019

Benefit Type:

N/A

National Objective: N/A

# Projected End Date: 09/30/2022

Completed Activity Actual End Date:

#### Responsible Organization:

Apr 1 thru Jun 30, 2020

Office of Community Development (OCD), Disaster

**To Date** 

#### Overall

Total Projected Budget from All Sources	N/A	\$628,926.43
Total Budget	\$0.00	\$628,926.43
Total Obligated	\$0.00	\$628,926.43
Total Funds Drawdown	\$71,402.99	\$300,411.55
Program Funds Drawdown	\$71,402.99	\$300,411.55
Program Income Drawdown	\$0.00	\$0.00
Program Income Received	\$0.00	\$0.00
Total Funds Expended	\$71,402.99	\$300,411.55
Office of Community Development (OCD), Disaster	\$71,402.99	\$300,411.55
Most Impacted and Distressed Expended	\$0.00	\$0.00
Match Contributed	\$0.00	\$0.00

#### **Activity Description:**

Isaac Extension Activity: Admin allocation for the Isaac grant

#### **Location Description:**

Parishes affected by Hurricane Isaac

#### **Activity Progress Narrative:**

Expenditures this quarter were for state administrative expenses of the Isaac grant for Round 15 (Ext).

## **Accomplishments Performance Measures**

**No Accomplishments Performance Measures** 

## **Beneficiaries Performance Measures**

No Beneficiaries Performance Measures found.

## **Activity Locations**

No Activity Locations found.



# Other Funding Sources Budgeted - Detail No Other Match Funding Sources Found

Other Funding Sources No Other Funding Sources Found Total Other Funding Sources



# Grantee Activity Number: Activity Title:

## 65TITA1015 - State TA - R15 (Ext) 65TITA1015 - State TA - R15 (Ext

## Activitiy Category: Planning Project Number:

3060-R15 (Ext) Projected Start Date: 08/14/2017 Benefit Type:

Area Benefit (Census)
National Objective:

N/A

## Activity Status: Under Way Project Title: State Admin and Planning-R15 (Ext) Projected End Date: 06/30/2020 Completed Activity Actual End Date:

## **Responsible Organization:**

Office of Community Development (OCD), Disaster

Overall	Apr 1 thru Jun 30, 2020	To Date
Total Projected Budget from All Sources	N/A	\$0.00
Total Budget	\$0.00	\$0.00
Total Obligated	\$0.00	\$0.00
Total Funds Drawdown	\$0.00	\$0.00
Program Funds Drawdown	\$0.00	\$0.00
Program Income Drawdown	\$0.00	\$0.00
Program Income Received	\$0.00	\$0.00
Total Funds Expended	\$0.00	\$0.00
Office of Community Development (OCD), Disaster	\$0.00	\$0.00
Most Impacted and Distressed Expended	\$0.00	\$0.00
Match Contributed	\$0.00	\$0.00

## **Activity Description:**

Isaac Extension Activity: Technical assistance to subrecipients

## **Location Description:**

Throughout parishes affected by Hurricane Isaac

## **Activity Progress Narrative:**

There were no expenditures this quarter.

# Accomplishments Performance Measures

**No Accomplishments Performance Measures** 



No Beneficiaries Performance Measures found.

#### **Activity Locations**

No Activity Locations found.

## **Other Funding Sources Budgeted - Detail**

## No Other Match Funding Sources Found

Other Funding Sources No Other Funding Sources Found Total Other Funding Sources Amount

# Project # / 3061-R01 / St. John the Baptist Allocation-R1

Grantee Activity Number:	48USJB1001 - St. John - Admin - R1
Activity Title:	St. John the Baptist - Administration - R1

Activitiy Category:	Activity Status:
Administration	Under Way
Project Number:	Project Title:
3061-R01	St. John the Baptist Allocation-R1
Projected Start Date:	Projected End Date:
05/01/2013	09/30/2020
Benefit Type: N/A	Completed Activity Actual End Date:
National Objective:	Responsible Organization:
N/A	St. John the Baptist Parish

Overall	Apr 1 thru Jun 30, 2020	To Date
Total Projected Budget from All Sources	N/A	\$56,806.87
Total Budget	\$0.00	\$56,806.87
Total Obligated	\$0.00	\$56,806.87
Total Funds Drawdown	\$0.00	\$56,806.87
Program Funds Drawdown	\$0.00	\$56,806.87
Program Income Drawdown	\$0.00	\$0.00
Program Income Received	\$0.00	\$0.00
Total Funds Expended	\$0.00	\$56,806.87
St. John the Baptist Parish	\$0.00	\$56,806.87
Most Impacted and Distressed Expended	\$0.00	\$56,806.87
Match Contributed	\$0.00	\$0.00



#### **Ancillary Activities**

Responsible Organization	Activity Type	Project #	Grantee Activity #	Activity Title	Program Income Account
St. John the Baptist Parish	Administration	3061-R02	48USJB1002 - St. John - Admin - R2	St. John the Baptist - Administration - R2	General Account
St. John the Baptist Parish	Administration	3061-R04	48USJB1004 - St. John - Admin - R4	St. John the Baptist - Administration - R4	General Account
St. John the Baptist Parish	Administration	3061-R06	48USJB1006 - St. John - Admin - R6	St. John the Baptist - Administration - R6	General Account

## **Activity Description:**

This activity is for overall parish administration of the St. John the Baptist Isaac D-CDBG grant.

#### **Location Description:**

Across St. John the Baptist Parish

#### **Activity Progress Narrative:**

There were no expenditures this quarter.

#### **Accomplishments Performance Measures**

**No Accomplishments Performance Measures** 

#### **Beneficiaries Performance Measures**

No Beneficiaries Performance Measures found.

#### **Activity Locations**

No Activity Locations found.

#### **Other Funding Sources Budgeted - Detail**

#### No Other Match Funding Sources Found

**Other Funding Sources** No Other Funding Sources Found **Total Other Funding Sources** 

Amount

#### Project # / 3061-R02 / St. John the Baptist Allocation-R2

Grantee Activity Number:	48USJB1002 - St. John - Admin - R2
Activity Title:	St. John the Baptist - Administration - R2

**Activitiy Category:** Administration **Project Number:** 3061-R02 **Projected Start Date:** 05/01/2013 **Benefit Type:** N/A National Objective:

**Activity Status:** Under Way **Project Title:** St. John the Baptist Allocation-R2 **Projected End Date:** 09/30/2020 **Completed Activity Actual End Date:** 

#### **Responsible Organization:**



Overall	Apr 1 thru Jun 30, 2020	To Date
Total Projected Budget from All Sources	N/A	\$49,908.73
Total Budget	\$0.00	\$49,908.73
Total Obligated	\$0.00	\$49,908.73
Total Funds Drawdown	\$0.00	\$49,908.73
Program Funds Drawdown	\$0.00	\$49,908.73
Program Income Drawdown	\$0.00	\$0.00
Program Income Received	\$0.00	\$0.00
Total Funds Expended	\$0.00	\$49,908.73
St. John the Baptist Parish	\$0.00	\$49,908.73
Most Impacted and Distressed Expended	\$0.00	\$49,908.73
Match Contributed	\$0.00	\$0.00

This activity is for overall parish administration of the St. John the Baptist Isaac D-CDBG grant.

#### **Location Description:**

Across St. John the Baptist Parish

#### **Activity Progress Narrative:**

There were no expenditures this quarter.

#### **Accomplishments Performance Measures**

**No Accomplishments Performance Measures** 

#### **Beneficiaries Performance Measures**

No Beneficiaries Performance Measures found.

#### **Activity Locations**

No Activity Locations found.

## **Other Funding Sources Budgeted - Detail**

#### No Other Match Funding Sources Found

#### **Other Funding Sources**

No Other Funding Sources Found Total Other Funding Sources





# Activity Title:

## St. John - Homeowner Rehab - LMI - 48USJB1101

Activitiy Category:	Activity Status:
Rehabilitation/reconstruction of residential structures	Under Way
Project Number:	Project Title:
3061-R02	St. John the Baptist Allocation-R2
Projected Start Date:	Projected End Date:
12/30/2014	09/30/2020
<b>Benefit Type:</b> Direct Benefit (Households)	Completed Activity Actual End Date:
National Objective:	Responsible Organization:
Low/Mod	St. John the Baptist Parish

Overall	Apr 1 thru Jun 30, 2020	To Date
Total Projected Budget from All Sources	N/A	\$476,316.00
Total Budget	\$0.00	\$476,316.00
Total Obligated	\$0.00	\$476,316.00
Total Funds Drawdown	\$0.00	\$476,316.00
Program Funds Drawdown	\$0.00	\$476,316.00
Program Income Drawdown	\$0.00	\$0.00
Program Income Received	\$0.00	\$0.00
Total Funds Expended	\$0.00	\$476,316.00
St. John the Baptist Parish	\$0.00	\$476,316.00
Most Impacted and Distressed Expended	\$0.00	\$476,316.00
Match Contributed	\$0.00	\$0.00

#### **Ancillary Activities**

Responsible Organization	Activity Type	Project #	Grantee Activity #	Activity Title	Program Income Account
St. John the Baptist Parish	Rehabilitation/reconstru ction of residential structures	3061-R02	48USJB1102 - St. John - Homeowner Rehab - UN	St. John - Homeowner Rehab - UN - 48USJB1102	General Account
St. John the Baptist Parish	Rehabilitation/reconstru ction of residential structures	3061-R02	48USJB1105 - Home Rehab LMI 2 - St. John	St. John - Home Rehab LMI 2 - 48USJB1105	General Account
St. John the Baptist Parish	Rehabilitation/reconstru ction of residential structures	3061-R02	48USJB1106 - Home Rehab UN 2 - St. John	St. John - Home Rehab UN 2 - 48USJB1106	General Account
St. John the Baptist Parish	Rehabilitation/reconstru ction of residential structures	3061-R06	48USJB1109 - Home Rehab LMI 3 -St.John	St. John - Home Rehab LMI 3- 48USJB1109	General Account
St. John the Baptist Parish	Rehabilitation/reconstru ction of residential structures	3061-R06	48USJB1110 - Home Rehab UN 3 - St. John	St. John - Home Rehab UN 3 - 48USJB1110	General Account
St. John the Baptist Parish	Rehabilitation/reconstru ction of residential structures	3061-R04	48USJB1113 - Home Rehab LMI 4 - St. John	St. John - Home Rehab LMI 4 - 48USJB1113	General Account
St. John the Baptist Parish	Rehabilitation/reconstru ction of residential	3061-R05	48USJB1114 - Home Rehab LMI 3 -St.John	St. John - Home Rehab LMI 3-	General Account



Responsible Organization	Activity Type	Project #	Grantee Activity #	Activity Title	Program Income Account
St. John the Baptist Parish	structures	3061-R05	48USJB1114 - Home Rehab LMI 3 -St.John	48USJB1114	General Account

This Program will provide rehabilition and reconstruction to homeowners who sustained property damage during Hurricane Isaac. These obligated funds are for program development and application intake for the part of the program for LMI beneficiaries.

#### **Location Description:**

Throughout St. John the Baptist Parish

#### **Activity Progress Narrative:**

There were no expenditures this quarter.

## **Accomplishments Performance Measures**

	This Report Period	<b>Cumulative Actual Total / Expected</b>
	Total	Total
# of Properties	0	0/0
	This Report Period	Cumulative Actual Total / Expected
	Total	Total
# of Housing Units	0	0/0
# of Singlefamily Units	0	0/0

#### **Beneficiaries Performance Measures**

	Т	This Report Period		Cumulative	Cumulative Actual Total / Expected		
	Low	Mod	Total	Low	Mod	Total	Low/Mod
# of Households	0	0	0	0/0	0/0	0/0	0
# Owner Households	0	0	0	0/0	0/0	0/0	0

## **Activity Locations**

No Activity Locations found.

## Other Funding Sources Budgeted - Detail No Other Match Funding Sources Found

#### **Other Funding Sources**

No Other Funding Sources Found Total Other Funding Sources



# **Activity Title:**

## St. John - Homeowner Rehab - UN - 48USJB1102

Activitiy Category:	Activity Status:
Rehabilitation/reconstruction of residential structures	Cancelled
Project Number:	Project Title:
3061-R02	St. John the Baptist Allocation-R2
Projected Start Date:	Projected End Date:
12/30/2014	09/01/2019
<b>Benefit Type:</b> Direct Benefit (Households)	Completed Activity Actual End Date:
National Objective:	Responsible Organization:
Urgent Need	St. John the Baptist Parish

Overall	Apr 1 thru Jun 30, 2020	To Date
Total Projected Budget from All Sources	N/A	\$0.00
Total Budget	\$0.00	\$0.00
Total Obligated	\$0.00	\$0.00
Total Funds Drawdown	\$0.00	\$0.00
Program Funds Drawdown	\$0.00	\$0.00
Program Income Drawdown	\$0.00	\$0.00
Program Income Received	\$0.00	\$0.00
Total Funds Expended	\$0.00	\$0.00
St. John the Baptist Parish	\$0.00	\$0.00
Most Impacted and Distressed Expended	\$0.00	\$0.00
Match Contributed	\$0.00	\$0.00

#### **Activity Description:**

This Program will provide rehabilition and reconstruction to homeowners who sustained property damage during Hurricane Isaac. These obligated funds are for program development and application intake for the part of the program for Urgent Need beneficiaries.

#### **Location Description:**

Throughout St. John the Baptist Parish

#### **Activity Progress Narrative:**

There were no expenditures this quarter.

#### **Accomplishments Performance Measures**

	This Report Period	Cumulative Actual Total / Expected
	Total	Total
# of Properties	0	0/0



	This Report Period	<b>Cumulative Actual Total / Expected</b>
	Total	Total
# of Housing Units	0	0/0
# of Singlefamily Units	0	0/0

		This Report Period		Cumula	Cumulative Actual Total / Expected		
	Low	Mod	Total	Low	Mod	Total	Low/Mod
# of Households	0	0	0	0/0	0/0	0/0	0
# Owner Households	0	0	0	0/0	0/0	0/0	0

## **Activity Locations**

No Activity Locations found.

# Other Funding Sources Budgeted - Detail

## No Other Match Funding Sources Found

#### **Other Funding Sources**

No Other Funding Sources Found Total Other Funding Sources



Grantee Activity Number: Activity Title:

#### Activitiy Category:

Rehabilitation/reconstruction of residential structures

#### **Project Number:**

3061-R02

Projected Start Date:

12/30/2014

Benefit Type: Direct Benefit (Households)

# National Objective:

Low/Mod

### Activity Status:

Under Way **Project Title:** St. John the Baptist Allocation-R2 **Projected End Date:** 09/30/2020 **Completed Activity Actual End Date:** 

## Responsible Organization:

St. John the Baptist Parish

Overall	Apr 1 thru Jun 30, 2020	To Date
Total Projected Budget from All Sources	N/A	\$86,483.00
Total Budget	\$0.00	\$86,483.00
Total Obligated	\$0.00	\$86,483.00
Total Funds Drawdown	\$0.00	\$86,483.00
Program Funds Drawdown	\$0.00	\$86,483.00
Program Income Drawdown	\$0.00	\$0.00
Program Income Received	\$0.00	\$0.00
Total Funds Expended	\$20,791.25	\$86,483.00
St. John the Baptist Parish	\$20,791.25	\$86,483.00
Most Impacted and Distressed Expended	\$86,483.00	\$86,483.00
Match Contributed	\$0.00	\$0.00

#### **Ancillary Activities**

Responsible Organization	Activity Type	Project #	Grantee Activity #	Activity Title	Program Income Account
St. John the Baptist Parish	Rehabilitation/reconstru ction of residential structures	3061-R02	48USJB1104 -St. John - Elevation - UN	St. John - Elevation - UN - 48USJB1104	General Account
St. John the Baptist Parish	Rehabilitation/reconstru ction of residential structures	3061-R02	48USJB1107 - Elevation LMI 2 - St. John	St. John - Elevation LMI 2 - 48USB1107	General Account
St. John the Baptist Parish	Rehabilitation/reconstru ction of residential structures	3061-R02	48USJB1108 - Elevation UN 2 - St. John	St. John - Elevation UN 2 - 48USJB1108	General Account
St. John the Baptist Parish	Rehabilitation/reconstru ction of residential structures	3061-R06	48USJB1111 - Elevation LMI 3 - St. John	St. John - Elevation LMI 3 - 48USJB1111	General Account
St. John the Baptist Parish	Rehabilitation/reconstru ction of residential structures	3061-R06	48USJB1115- Elevation UN 3 - St. John	St. John - Elevation UN 3 - 48USJB1115	General Account

#### **Activity Description:**

This Program is designed to elevate properties that were damaged during Hurrican Isaac by at least 1 foot above the latest flood elevation issued by FEMA. These obligated funds are for program development and application intake for LMI beneficiaries.



## **Location Description:**

Throughout St. John the Baptist Parish

#### **Activity Progress Narrative:**

There were no expenditures in this activity this quarter. To Date Drawdowns and MID numbers were entered to reconcile the "To Date" expended numbers in the QPR.

## **Accomplishments Performance Measures**

	This Report Period	Cumulative Actual Total / Expected
	Total	Total
# of Properties	0	0/0
# of Elevated Structures	0	0/0

	This Report Period	<b>Cumulative Actual Total / Expected</b>
	Total	Total
# of Housing Units	0	0/0
# of Singlefamily Units	0	0/0

#### **Beneficiaries Performance Measures**

		This Report Period		Cumula	Cumulative Actual Total / Expected		
	Low	Mod	Total	Low	Mod	Total	Low/Mod
# of Households	0	0	0	0/0	0/0	0/0	0
# Owner Households	0	0	0	0/0	0/0	0/0	0

## **Activity Locations**

No Activity Locations found.

## **Other Funding Sources Budgeted - Detail**

### No Other Match Funding Sources Found

#### **Other Funding Sources**

No Other Funding Sources Found Total Other Funding Sources





Grantee Activity Number: Activity Title:

#### Activitiy Category:

Rehabilitation/reconstruction of residential structures

#### Project Number:

3061-R02

Projected Start Date:

12/30/2014

Benefit Type: Direct Benefit (Households)

# National Objective:

Urgent Need

## Activity Status: Cancelled Project Title: St. John the Baptist Allocation-R2 Projected End Date: 09/01/2019 Completed Activity Actual End Date:

## Responsible Organization:

St. John the Baptist Parish

Overall	Apr 1 thru Jun 30, 2020	To Date
Total Projected Budget from All Sources	N/A	\$0.00
Total Budget	\$0.00	\$0.00
Total Obligated	\$0.00	\$0.00
Total Funds Drawdown	\$0.00	\$0.00
Program Funds Drawdown	\$0.00	\$0.00
Program Income Drawdown	\$0.00	\$0.00
Program Income Received	\$0.00	\$0.00
Total Funds Expended	\$0.00	\$0.00
St. John the Baptist Parish	\$0.00	\$0.00
Most Impacted and Distressed Expended	\$0.00	\$0.00
Match Contributed	\$0.00	\$0.00

#### **Activity Description:**

This Program is designed to elevate properties that were damaged during Hurrican Isaac by at least 1 foot above the latest flood elevation issued by FEMA. These obligated funds are for program development and application intake for Urgent Need beneficiaries.

#### **Location Description:**

Throughout St. John the Baptist Parish

#### **Activity Progress Narrative:**

There were no expenditures this quarter.

## **Accomplishments Performance Measures**

	This Report Period	<b>Cumulative Actual Total / Expected</b>
	Total	Total
# of Properties	0	0/0
# of Elevated Structures	0	0/0



	This Report Period	<b>Cumulative Actual Total / Expected</b>
	Total	Total
# of Housing Units	0	0/0
# of Singlefamily Units	0	0/0

		This Report Pe	riod	Cumula	ative Actual Tota	al / Expected	
	Low	Mod	Total	Low	Mod	Total	Low/Mod
# of Households	0	0	0	0/0	0/0	0/0	0
# Owner Households	0	0	0	0/0	0/0	0/0	0

## **Activity Locations**

No Activity Locations found.

# **Other Funding Sources Budgeted - Detail**

## No Other Match Funding Sources Found

#### **Other Funding Sources**

No Other Funding Sources Found Total Other Funding Sources



Grantee Activity Number: Activity Title:

#### Activitiy Category:

Rehabilitation/reconstruction of residential structures

#### Project Number:

3061-R02

Projected Start Date:

02/12/2014

Benefit Type: Direct Benefit (Households)

# National Objective:

Low/Mod

## Activity Status:

Under Way **Project Title:** St. John the Baptist Allocation-R2 **Projected End Date:** 09/30/2020 **Completed Activity Actual End Date:** 

#### **Responsible Organization:**

St. John the Baptist Parish

Overall	Apr 1 thru Jun 30, 2020	To Date
Total Projected Budget from All Sources	N/A	\$815,653.58
Total Budget	\$0.00	\$815,653.58
Total Obligated	\$0.00	\$815,653.58
Total Funds Drawdown	\$0.00	\$815,653.58
Program Funds Drawdown	\$0.00	\$815,653.58
Program Income Drawdown	\$0.00	\$0.00
Program Income Received	\$0.00	\$0.00
Total Funds Expended	\$0.00	\$815,653.58
St. John the Baptist Parish	\$0.00	\$815,653.58
Most Impacted and Distressed Expended	\$0.00	\$815,653.58
Match Contributed	\$0.00	\$0.00

#### **Activity Description:**

This Program will provide rehabilition and reconstruction to homeowners who sustained property damage during Hurricane Isaac. These obligated funds are for program development and application intake for the part of the program for LMI beneficiaries.

#### **Location Description:**

Throughout St. John the Baptist Parish

#### **Activity Progress Narrative:**

There were no expenditures this quarter.

## Accomplishments Performance Measures

	This Report Period	<b>Cumulative Actual Total / Expected</b>
	Total	Total
# of Housing Units	0	0/0
# of Singlefamily Units	0	0/0



		This Report Period		Cumula	Cumulative Actual Total / Expected		
	Low	Mod	Total	Low	Mod	Total	Low/Mod
# of Households	0	0	0	0/0	0/0	0/0	0
# Owner Households	0	0	0	0/0	0/0	0/0	0

## **Activity Locations**

No Activity Locations found.

## **Other Funding Sources Budgeted - Detail**

## No Other Match Funding Sources Found

Other Funding Sources No Other Funding Sources Found Total Other Funding Sources



Grantee Activity Number: Activity Title:

#### Activitiy Category:

Rehabilitation/reconstruction of residential structures

#### Project Number:

3061-R02

Projected Start Date:

02/12/2014

Benefit Type: Direct Benefit (Households)

# National Objective:

Urgent Need

## Activity Status: Cancelled Project Title: St. John the Baptist Allocation-R2 Projected End Date: 09/01/2019 Completed Activity Actual End Date:

## Responsible Organization:

St. John the Baptist Parish

Overall	Apr 1 thru Jun 30, 2020	To Date
Total Projected Budget from All Sources	N/A	\$0.00
Total Budget	\$0.00	\$0.00
Total Obligated	\$0.00	\$0.00
Total Funds Drawdown	\$0.00	\$0.00
Program Funds Drawdown	\$0.00	\$0.00
Program Income Drawdown	\$0.00	\$0.00
Program Income Received	\$0.00	\$0.00
Total Funds Expended	\$0.00	\$0.00
St. John the Baptist Parish	\$0.00	\$0.00
Most Impacted and Distressed Expended	\$0.00	\$0.00
Match Contributed	\$0.00	\$0.00

#### **Activity Description:**

This Program will provide rehabilition and reconstruction to homeowners who sustained property damage during Hurricane Isaac. These obligated funds are for program development and application intake for the part of the program for LMI beneficiaries.

#### **Location Description:**

Throughout St. John the Baptist Parish

## **Activity Progress Narrative:**

There were no expenditures this quarter.

## Accomplishments Performance Measures

	This Report Period	<b>Cumulative Actual Total / Expected</b>
	Total	Total
# of Housing Units	0	0/0
# of Singlefamily Units	0	0/0



		This Report Period		Cumula	Cumulative Actual Total / Expected		
	Low	Mod	Total	Low	Mod	Total	Low/Mod
# of Households	0	0	0	0/0	0/0	0/0	0
# Owner Households	0	0	0	0/0	0/0	0/0	0

### **Activity Locations**

No Activity Locations found.

### **Other Funding Sources Budgeted - Detail**

### No Other Match Funding Sources Found

Other Funding Sources No Other Funding Sources Found Total Other Funding Sources



#### Activitiy Category:

Rehabilitation/reconstruction of residential structures

#### Project Number:

3061-R02

Projected Start Date:

02/12/2014

Benefit Type: Direct Benefit (Households)

## National Objective:

Low/Mod

#### Activity Status:

Under Way **Project Title:** St. John the Baptist Allocation-R2 **Projected End Date:** 09/30/2020 **Completed Activity Actual End Date:** 

#### **Responsible Organization:**

St. John the Baptist Parish

Overall	Apr 1 thru Jun 30, 2020	To Date
Total Projected Budget from All Sources	N/A	\$142,517.39
Total Budget	\$0.00	\$142,517.39
Total Obligated	\$0.00	\$142,517.39
Total Funds Drawdown	\$0.00	\$142,517.39
Program Funds Drawdown	\$0.00	\$142,517.39
Program Income Drawdown	\$0.00	\$0.00
Program Income Received	\$0.00	\$0.00
Total Funds Expended	\$0.00	\$142,517.39
St. John the Baptist Parish	\$0.00	\$142,517.39
Most Impacted and Distressed Expended	\$0.00	\$142,517.39
Match Contributed	\$0.00	\$0.00

#### **Activity Description:**

This program is designed to elevate properties that were damaged during Hurricane Isaac by at least 1 foot above the latest flood elevation issued by FEMA. These obligated funds are for program development and application intake for LMI beneficiaries.

#### **Location Description:**

Throughout St. John the Baptist Parish, LA

#### **Activity Progress Narrative:**

There were no expenditures this quarter.

	This Report Period	<b>Cumulative Actual Total / Expected</b>
	Total	Total
# of Housing Units	0	0/0
# of Singlefamily Units	0	0/0



		This Report Period		Cumula	Cumulative Actual Total / Expected		
	Low	Mod	Total	Low	Mod	Total	Low/Mod
# of Households	0	0	0	0/0	0/0	0/0	0
# Owner Households	0	0	0	0/0	0/0	0/0	0

### **Activity Locations**

No Activity Locations found.

### **Other Funding Sources Budgeted - Detail**

### No Other Match Funding Sources Found

Other Funding Sources No Other Funding Sources Found Total Other Funding Sources



#### Activitiy Category:

Rehabilitation/reconstruction of residential structures

#### Project Number:

3061-R02

Projected Start Date:

02/12/2014

Benefit Type: Direct Benefit (Households)

## National Objective:

Urgent Need

### Activity Status: Cancelled Project Title: St. John the Baptist Allocation-R2 Projected End Date: 09/01/2019 Completed Activity Actual End Date:

### Responsible Organization:

St. John the Baptist Parish

Overall	Apr 1 thru Jun 30, 2020	To Date
Total Projected Budget from All Sources	N/A	\$0.00
Total Budget	\$0.00	\$0.00
Total Obligated	\$0.00	\$0.00
Total Funds Drawdown	\$0.00	\$0.00
Program Funds Drawdown	\$0.00	\$0.00
Program Income Drawdown	\$0.00	\$0.00
Program Income Received	\$0.00	\$0.00
Total Funds Expended	\$0.00	\$0.00
St. John the Baptist Parish	\$0.00	\$0.00
Most Impacted and Distressed Expended	\$0.00	\$0.00
Match Contributed	\$0.00	\$0.00

#### **Activity Description:**

This program is designed to elevate properties that were damaged during Hurricane Isaac by at least 1 foot above the latest flood elevation issued by FEMA. These obligated funds are for program development and application intake for UN beneficiaries.

#### **Location Description:**

Throughout St. John the Baptist Parish

#### **Activity Progress Narrative:**

There were no expenditures this quarter.

	This Report Period	<b>Cumulative Actual Total / Expected</b>
	Total	Total
# of Housing Units	0	0/0
# of Singlefamily Units	0	0/0



		This Report Period		Cumula	Cumulative Actual Total / Expected		
	Low	Mod	Total	Low	Mod	Total	Low/Mod
# of Households	0	0	0	0/0	0/0	0/0	0
# Owner Households	0	0	0	0/0	0/0	0/0	0

### **Activity Locations**

No Activity Locations found.

### **Other Funding Sources Budgeted - Detail**

### No Other Match Funding Sources Found

Other Funding Sources No Other Funding Sources Found Total Other Funding Sources



### **Activity Title:**

### St. John - Homebuyer Assist 2 - 48USJB1202

#### Activitiy Category:

# Homeownership Assistance to low- and moderate-income **Project Number:**

3061-R02

Projected Start Date: 02/12/2014

Benefit Type: Direct Benefit (Households)

National Objective: Low/Mod

### Activity Status: Under Way Project Title: St. John the Baptist Allocation-R2 Projected End Date: 09/30/2020

#### Completed Activity Actual End Date:

### **Responsible Organization:**

St. John the Baptist Parish

Overall	Apr 1 thru Jun 30, 2020	To Date
Total Projected Budget from All Sources	N/A	\$255,928.50
Total Budget	\$0.00	\$255,928.50
Total Obligated	\$0.00	\$255,928.50
Total Funds Drawdown	\$0.00	\$255,928.50
Program Funds Drawdown	\$0.00	\$255,928.50
Program Income Drawdown	\$0.00	\$0.00
Program Income Received	\$0.00	\$0.00
Total Funds Expended	\$0.00	\$255,928.50
St. John the Baptist Parish	\$0.00	\$255,928.50
Most Impacted and Distressed Expended	\$0.00	\$255,928.50
Match Contributed	\$0.00	\$0.00

#### **Ancillary Activities**

Responsible Organization	Activity Type	Project #	Grantee Activity #	Activity Title	Program Income Account
St. John the Baptist Parish	Homeownership Assistance to low- and moderate-income	3061-R04	48USJB1201 - St. John - Homebuyer Assist	St. John - Homebuyer Assist - 48USJB1201	
St. John the Baptist Parish	Homeownership Assistance to low- and moderate-income	3061-R06	48USJB1203 - Housing Assist 3 - St. John	St. John - Housing Assist 3 - 48USJB1203	General Account

#### **Activity Description:**

This activity will provide grants to eligible homeowners to assist in rehabbing their homes from damages caused by Hurricane Isaac. This activity will be administered by the Louisiana Housing Corporation.

#### **Location Description:**

Throughout St. John the Baptist Parish



### **Activity Progress Narrative:**

There were no expenditures this quarter.

### **Accomplishments Performance Measures**

	This Report Period	<b>Cumulative Actual Total / Expected</b>
	Total	Total
# of Housing Units	0	0/0
# of Singlefamily Units	0	0/0

### **Beneficiaries Performance Measures**

		This Report Period		Cumula	Cumulative Actual Total / Expected		
	Low	Mod	Total	Low	Mod	Total	Low/Mod
# of Households	0	0	0	0/0	0/0	0/0	0
# Owner Households	0	0	0	0/0	0/0	0/0	0

### **Activity Locations**

No Activity Locations found.

### **Other Funding Sources Budgeted - Detail**

#### No Other Match Funding Sources Found

#### **Other Funding Sources**

No Other Funding Sources Found Total Other Funding Sources



### 48USJB1502 - Sm Rental LMI 2 - St. John St. John - Sm Rental LMII 2 - 48USJB1502

#### Activitiy Category:

Rehabilitation/reconstruction of residential structures

#### **Project Number:**

3061-R02

Projected Start Date:

02/12/2014

Benefit Type: Direct Benefit (Households)

## National Objective:

Low/Mod

### Activity Status: Completed Project Title: St. John the Baptist Allocation-R2 Projected End Date: 01/15/2016 Completed Activity Actual End Date: 01/15/2016 Responsible Organization: St. John the Baptist Pariab

St. John the Baptist Parish

Overall	Apr 1 thru Jun 30, 2020	To Date
Total Projected Budget from All Sources	N/A	\$115,713.76
Total Budget	\$0.00	\$115,713.76
Total Obligated	\$0.00	\$115,713.76
Total Funds Drawdown	\$0.00	\$115,713.76
Program Funds Drawdown	\$0.00	\$115,713.76
Program Income Drawdown	\$0.00	\$0.00
Program Income Received	\$0.00	\$0.00
Total Funds Expended	\$0.00	\$115,713.76
St. John the Baptist Parish	\$0.00	\$115,713.76
Most Impacted and Distressed Expended	\$0.00	\$115,713.76
Match Contributed	\$0.00	\$0.00

#### **Ancillary Activities**

Responsible Organization	Activity Type	Project #	Grantee Activity #	Activity Title	Program Income Account
St. John the Baptist Parish	Rehabilitation/reconstru ction of residential structures	3061-R04	48USJB1501 - St. John - Sm Rental - LMI	St. John - Sm Rental - LMI - 48USJB1501	General Account
St. John the Baptist Parish	Rehabilitation/reconstru ction of residential structures	3061-R06	48USJB1503 - Sm Rental LMI 3 - St. John	St. John - Sm Rental LMI 3 - 48USJB1503	General Account

#### **Activity Description:**

This Program is designed to provide rehabilitation or reconstruction to Owners of one to four unit rental properties who sustained damage during Hurricane Isaac. These obligated funds are for program development and application intake for LMI beneficiaries.

#### **Location Description:**

Throughout St. John the Baptist Parish, LA

### **Activity Progress Narrative:**

There were no expenditures this quarter.



#### **Accomplishments Performance Measures**

	This Report Period Cumulative Actual Total / Ex	
	Total	Total
# of Housing Units	0	0/0
# of Multifamily Units	0	0/0

#### **Beneficiaries Performance Measures**

		This Report Period		Cumula	Cumulative Actual Total / Expected		
	Low	Mod	Total	Low	Mod	Total	Low/Mod
# of Households	0	0	0	0/0	0/0	0/0	0
# Renter Households	0	0	0	0/0	0/0	0/0	0

#### **Activity Locations**

No Activity Locations found.

### Other Funding Sources Budgeted - Detail No Other Match Funding Sources Found

#### **Other Funding Sources**

No Other Funding Sources Found Total Other Funding Sources Amount

## Project # / 3061-R04 / St. John the Baptist Allocation-R4

Grantee Activity Number:	48USJB1004 - St. John - Admin - R4
Activity Title:	St. John the Baptist - Administration - R4

Activitiy Category:	Activity Status:
Administration	Under Way
Project Number:	Project Title:
3061-R04	St. John the Baptist Allocation-R4
Projected Start Date:	Projected End Date:
12/30/2014	09/30/2020
Benefit Type: N/A	Completed Activity Actual End Date:
National Objective:	Responsible Organization:
N/A	St. John the Baptist Parish

Overall	Apr 1 thru Jun 30, 2020	To Date
Total Projected Budget from All Sources	N/A	\$43,295.16
Total Budget	\$0.00	\$43,295.16
Total Obligated	\$0.00	\$43,295.16
Total Funds Drawdown	\$0.00	\$43,295.16
Program Funds Drawdown	\$0.00	\$43,295.16



Program Income Drawdown	\$0.00	\$0.00
Program Income Received	\$0.00	\$0.00
Total Funds Expended	\$0.00	\$43,295.16
St. John the Baptist Parish	\$0.00	\$43,295.16
Most Impacted and Distressed Expended	\$0.00	\$43,295.16
Match Contributed	\$0.00	\$0.00

### **Activity Description:**

This activity the 2nd obligation of funds is for overall parish administration of the St. John the Baptist Isaac D-CDBG grant.

#### **Location Description:**

Throughout St. John the Baptist Parish

#### **Activity Progress Narrative:**

There were no expenditures this quarter.

### **Accomplishments Performance Measures**

**No Accomplishments Performance Measures** 

#### **Beneficiaries Performance Measures**

No Beneficiaries Performance Measures found.

#### **Activity Locations**

No Activity Locations found.

### **Other Funding Sources Budgeted - Detail**

No Other Match Funding Sources Found

Other Funding Sources No Other Funding Sources Found Total Other Funding Sources



48USJB1113 - Home Rehab LMI 4 - St. John
St. John - Home Rehab LMI 4 - 48USJB1113

#### **Activitiy Category:**

Rehabilitation/reconstruction of residential structures

#### **Project Number:**

3061-R04

**Projected Start Date:** 

12/30/2014 **Benefit Type:** 

Direct Benefit (Households)

## National Objective:

Low/Mod

### **Activity Status:**

Under Way **Project Title:** St. John the Baptist Allocation-R4 **Projected End Date:** 09/30/2020 **Completed Activity Actual End Date:** 

#### **Responsible Organization:**

St. John the Baptist Parish

Overall	Apr 1 thru Jun 30, 2020	To Date
Total Projected Budget from All Sources	N/A	\$42,014.21
Total Budget	\$0.00	\$42,014.21
Total Obligated	\$0.00	\$42,014.21
Total Funds Drawdown	\$0.00	\$42,014.21
Program Funds Drawdown	\$0.00	\$42,014.21
Program Income Drawdown	\$0.00	\$0.00
Program Income Received	\$0.00	\$0.00
Total Funds Expended	\$0.00	\$42,014.21
St. John the Baptist Parish	\$0.00	\$42,014.21
Most Impacted and Distressed Expended	\$0.00	\$42,014.21
Match Contributed	\$0.00	\$0.00

#### **Activity Description:**

Allocation for homeowner rehabilitation program for St. John the Baptist Parish

#### **Location Description:**

Throughout St. John the Baptist Parish

#### **Activity Progress Narrative:**

There were no expenditures this quarter.

	This Report Period	Cumulative Actual Total / Expected
	Total	Total
# of Housing Units	0	0/165
# of Singlefamily Units	0	0/165



		This Report Pe	riod	Cumula	tive Actual Tota	I / Expected	
	Low	Mod	Total	Low	Mod	Total	Low/Mod
# of Households	0	0	0	0/0	0/165	0/165	0
# Owner Households	0	0	0	0/0	0/165	0/165	0

### **Activity Locations**

No Activity Locations found.

### **Other Funding Sources Budgeted - Detail**

### No Other Match Funding Sources Found

Other Funding Sources No Other Funding Sources Found Total Other Funding Sources



48USJB1201 - St. John - Homebuyer Assist
St. John - Homebuyer Assist - 48USJB1201

#### Activitiy Category:

Homeownership Assistance to low- and moderate-income

#### Project Number:

3061-R04

Projected Start Date: 12/30/2014

Benefit Type:

Direct Benefit (Households)

#### National Objective: Low/Mod

### Activity Status:

Under Way **Project Title:** St. John the Baptist Allocation-R4 **Projected End Date:** 09/30/2020 **Completed Activity Actual End Date:** 

#### **Responsible Organization:**

St. John the Baptist Parish

Overall	Apr 1 thru Jun 30, 2020	To Date
Total Projected Budget from All Sources	N/A	\$143,628.00
Total Budget	\$0.00	\$143,628.00
Total Obligated	\$0.00	\$143,628.00
Total Funds Drawdown	\$0.00	\$143,628.00
Program Funds Drawdown	\$0.00	\$143,628.00
Program Income Drawdown	\$0.00	\$0.00
Program Income Received	\$0.00	\$0.00
Total Funds Expended	\$141,560.14	\$143,628.00
St. John the Baptist Parish	\$141,560.14	\$143,628.00
Most Impacted and Distressed Expended	\$143,628.00	\$143,628.00
Match Contributed	\$0.00	\$0.00

#### **Activity Description:**

This program is is to provide CDBG-DR soft second mortgages to eligible homebuyers who wish to purchase an existing single family home in St. John the Baptist Parish. These obligated funds are for program development and application intake.

#### **Location Description:**

Throughout St. John the Baptist Parish

#### **Activity Progress Narrative:**

There were no expenditures in this activity this quarter. To Date Drawdowns and MID numbers were entered to reconcile the "To Date" expended numbers in the QPR.

	This Report Period	<b>Cumulative Actual Total / Expected</b>
	Total	Total
# of Housing Units	0	0/0
# of Singlefamily Units	0	0/0



	This Report Period			Cumula	Cumulative Actual Total / Expected		
	Low	Mod	Total	Low	Mod	Total	Low/Mod
# of Households	0	0	0	0/0	0/0	0/0	0
# Owner Households	0	0	0	0/0	0/0	0/0	0

### **Activity Locations**

No Activity Locations found.

### **Other Funding Sources Budgeted - Detail**

### No Other Match Funding Sources Found

Other Funding Sources No Other Funding Sources Found

Total Other Funding Sources



### 48USJB1501 - St. John - Sm Rental - LMI St. John - Sm Rental - LMI - 48USJB1501

#### Activitiy Category:

Rehabilitation/reconstruction of residential structures

#### Project Number:

3061-R04

Projected Start Date:

12/30/2014 Benefit Type:

Direct Benefit (Households)

## National Objective:

Low/Mod

### Activity Status: Completed Project Title: St. John the Baptist Allocation-R4 Projected End Date: 05/15/2015 Completed Activity Actual End Date: 05/15/2015 Responsible Organization: St. John the Baptist Parish

Overall	Apr 1 thru Jun 30, 2020	To Date
Total Projected Budget from All Sources	N/A	\$218,814.95
Total Budget	\$0.00	\$218,814.95
Total Obligated	\$0.00	\$218,814.95
Total Funds Drawdown	\$0.00	\$218,814.95
Program Funds Drawdown	\$0.00	\$218,814.95
Program Income Drawdown	\$0.00	\$0.00
Program Income Received	\$0.00	\$0.00
Total Funds Expended	\$0.00	\$218,814.95
St. John the Baptist Parish	\$0.00	\$218,814.95
Most Impacted and Distressed Expended	\$0.00	\$218,814.95
Match Contributed	\$0.00	\$0.00

### **Activity Description:**

This Program is designed to provide rehabilitation or reconstruction assistance to Owners of one to four unit rental properties who sustained damage during Hurricane Isaac. These obligated funds are for program development and application intake for LMI beneficiaries.

### **Location Description:**

Throughout St. John the Baptist Parish

### Activity Progress Narrative:

There were no expenditures this quarter.

	This Report Period	Cumulative Actual Total / Expected
	Total	Total
# of Properties	0	0/0





	This Report Period	<b>Cumulative Actual Total / Expected</b>
	Total	Total
# of Housing Units	0	0/0
# of Multifamily Units	0	0/0

		This Report Period			Cumulative Actual Total / Expected		
	Low	Mod	Total	Low	Mod	Total	Low/Mod
# of Households	0	0	0	0/0	0/0	0/0	0
# Renter Households	0	0	0	0/0	0/0	0/0	0

### **Activity Locations**

No Activity Locations found.

### Other Funding Sources Budgeted - Detail

### No Other Match Funding Sources Found

#### **Other Funding Sources**

No Other Funding Sources Found Total Other Funding Sources



### **Activity Title:**

### St. John - Demo and Clearance - SB - 48USJB1701

Activitiy Category:	Activity Status:
Clearance and Demolition	Completed
Project Number:	Project Title:
3061-R04	St. John the Baptist Allocation-R4
Projected Start Date:	Projected End Date:
12/30/2014	11/10/2016
Benefit Type: Direct Benefit (Households)	Completed Activity Actual End Date:
National Objective:	Responsible Organization:
Slums and Blight	St. John the Baptist Parish

Overall	Apr 1 thru Jun 30, 2020	To Date
Total Projected Budget from All Sources	N/A	\$49,870.84
Total Budget	\$0.00	\$49,870.84
Total Obligated	\$0.00	\$49,870.84
Total Funds Drawdown	\$0.00	\$49,870.84
Program Funds Drawdown	\$0.00	\$49,870.84
Program Income Drawdown	\$0.00	\$0.00
Program Income Received	\$0.00	\$0.00
Total Funds Expended	\$0.00	\$49,870.84
St. John the Baptist Parish	\$0.00	\$49,870.84
Most Impacted and Distressed Expended	\$0.00	\$49,870.84
Match Contributed	\$0.00	\$0.00

#### **Ancillary Activities**

Responsible Organization	Activity Type	Project #	Grantee Activity #	Activity Title	Program Income Account
St. John the Baptist Parish	Clearance and Demolition	3061-R04	48USJB1702 - St. John - Demo and Clearance - UN		General Account
St. John the Baptist Parish	Clearance and Demolition	3061-R06	48USJB1703 - St. John - Demo and Clearance - SB		General Account

#### **Activity Description:**

This Program is designed to revitalize neighborhoods by clearing out damaged or destroyed residential units that have a negative impact on the community and to leave land that can be returned to commerce. Initial obligation of funds are for program design serving the national objective of Slum and Blight.

#### **Location Description:**

Throughout St. John the Baptist Parish

#### **Activity Progress Narrative:**



There were no expenditures this quarter.

### **Accomplishments Performance Measures**

	This Report Period	Cumulative Actual Total / Expected
	Total	Total
# of Properties	0	0/0
	This Report Period	Cumulative Actual Total / Expected
	Total	Total
# of Housing Units	0	0/0
# of Singlefamily Units	0	0/0

#### **Beneficiaries Performance Measures**

		This Report Period			Cumulative Actual Total / Expected		
	Low	Mod	Total	Low	Mod	Total	Low/Mod
# of Households	0	0	0	0/0	0/0	0/0	0
# Renter Households	0	0	0	0/0	0/0	0/0	0

### **Activity Locations**

No Activity Locations found.

### **Other Funding Sources Budgeted - Detail**

### No Other Match Funding Sources Found

### Other Funding Sources

No Other Funding Sources Found Total Other Funding Sources



### **Grantee Activity Number:**

### 48USJB1702 - St. John - Demo and Clearance - UN

### **Activity Title:**

#### St. John - Demo and Clearance - UN - 48-USJB1702

Activitiy Category:	Activity Status:
Clearance and Demolition	Cancelled
Project Number:	Project Title:
3061-R04	St. John the Baptist Allocation-R4
Projected Start Date:	Projected End Date:
12/30/2014	05/07/2019
<b>Benefit Type:</b> Direct Benefit (Households)	Completed Activity Actual End Date:
National Objective:	Responsible Organization:
Urgent Need	St. John the Baptist Parish

Overall	Apr 1 thru Jun 30, 2020	To Date
Total Projected Budget from All Sources	N/A	\$0.00
Total Budget	\$0.00	\$0.00
Total Obligated	\$0.00	\$0.00
Total Funds Drawdown	\$0.00	\$0.00
Program Funds Drawdown	\$0.00	\$0.00
Program Income Drawdown	\$0.00	\$0.00
Program Income Received	\$0.00	\$0.00
Total Funds Expended	\$0.00	\$0.00
St. John the Baptist Parish	\$0.00	\$0.00
Most Impacted and Distressed Expended	\$0.00	\$0.00
Match Contributed	\$0.00	\$0.00

#### **Activity Description:**

This Program is designed to revitalize neighborhoods by clearing out damaged or destroyed residential units that have a negative impact on the community and to leave land that can be returned to commerce. Initial obligation of funds are for program design serving the national objective of Urgent Need.

#### **Location Description:**

Throughout St. John the Baptist Parish

#### **Activity Progress Narrative:**

There were no expenditures this quarter.

	This Report Period	Cumulative Actual Total / Expected
	Total	Total
# of Properties	0	0/0



	This Report Period	<b>Cumulative Actual Total / Expected</b>
	Total	Total
# of Housing Units	0	0/0
# of Singlefamily Units	0	0/0

	This Report Period		Cumulative Actual Total / Expected				
	Low	Mod	Total	Low	Mod	Total	Low/Mod
# of Households	0	0	0	0/0	0/0	0/0	0

### **Activity Locations**

No Activity Locations found.

### **Other Funding Sources Budgeted - Detail**

#### No Other Match Funding Sources Found

Other Funding Sources No Other Funding Sources Found Total Other Funding Sources Amount

### Project # / 3061-R05 / St. John the Baptist Allocation-R5

Grantee Activity Number:	48USJB1114 - Home Rehab LMI 3 -St.John
Activity Title:	St. John - Home Rehab LMI 3- 48USJB1114

#### Activitiy Category:

Rehabilitation/reconstruction of residential structures **Project Number:** 3061-R05 **Projected Start Date:** 04/27/2015 **Benefit Type:** Direct Benefit (Households) **National Objective:** Low/Mod

### Activity Status: Under Way Project Title: St. John the Baptist Allocation-R5 Projected End Date: 09/30/2020 Completed Activity Actual End Date:

**Responsible Organization:** St. John the Baptist Parish

Overall	Apr 1 thru Jun 30, 2020	To Date
Total Projected Budget from All Sources	N/A	\$607,731.09
Total Budget	\$0.00	\$607,731.09
Total Obligated	\$0.00	\$607,731.09
Total Funds Drawdown	\$0.00	\$607,731.09
Program Funds Drawdown	\$0.00	\$607,731.09
Program Income Drawdown	\$0.00	\$0.00
Program Income Received	\$0.00	\$0.00



Total Funds Expended	\$0.00	\$607,731.09
St. John the Baptist Parish	\$0.00	\$607,731.09
Most Impacted and Distressed Expended	\$0.00	\$607,731.09
Match Contributed	\$0.00	\$0.00

#### **Activity Description:**

Homeowner rehabilitation program for St. John the Baptist Parish

#### **Location Description:**

Throughout St. John the Baptist Parish

#### **Activity Progress Narrative:**

There were no expenditures this quarter.

#### **Accomplishments Performance Measures**

	This Report Period	Cumulative Actual Total / Expected
	Total	Total
# of Housing Units	0	0/165
# of Singlefamily Units	0	0/165

#### **Beneficiaries Performance Measures**

		This Report Period		Cumula	Cumulative Actual Total / Expected		
	Low	Mod	Total	Low	Mod	Total	Low/Mod
# of Households	0	0	0	0/0	0/165	0/165	0
# Owner Households	0	0	0	0/0	0/165	0/165	0

### **Activity Locations**

No Activity Locations found.

### **Other Funding Sources Budgeted - Detail**

#### No Other Match Funding Sources Found

Other Funding Sources No Other Funding Sources Found Total Other Funding Sources Amount

### Project # / 3061-R06 / St. John the Baptist Allocation-R6

Grantee Activity Number:	48USJB1006 - St. John - Admin - R6
Activity Title:	St. John the Baptist - Administration - R6

Activitiy Category: Administration Project Number: 3061-R06 Projected Start Date: 07/13/2015 Benefit Type: N/A National Objective:

### Activity Status: Under Way Project Title: St. John the Baptist Allocation-R6 Projected End Date: 09/30/2020

## Completed Activity Actual End Date:

### **Responsible Organization:**



Overall	Apr 1 thru Jun 30, 2020	To Date
Total Projected Budget from All Sources	N/A	\$1,226.09
Total Budget	\$0.00	\$1,226.09
Total Obligated	\$0.00	\$1,226.09
Total Funds Drawdown	\$0.00	\$1,226.09
Program Funds Drawdown	\$0.00	\$1,226.09
Program Income Drawdown	\$0.00	\$0.00
Program Income Received	\$0.00	\$0.00
Total Funds Expended	\$0.00	\$1,226.09
St. John the Baptist Parish	\$0.00	\$1,226.09
Most Impacted and Distressed Expended	\$0.00	\$1,226.09
Match Contributed	\$0.00	\$0.00

#### **Activity Description:**

Allocation #3 for overall administrative expenses for St. John the Baptist's allocation.

#### **Location Description:**

St. John the Baptist Parish

#### **Activity Progress Narrative:**

There were no expenditures this quarter.

#### **Accomplishments Performance Measures**

**No Accomplishments Performance Measures** 

#### **Beneficiaries Performance Measures**

No Beneficiaries Performance Measures found.

#### **Activity Locations**

No Activity Locations found.

### **Other Funding Sources Budgeted - Detail**

#### No Other Match Funding Sources Found

#### **Other Funding Sources**

No Other Funding Sources Found Total Other Funding Sources Amount

N/A





48USJB1109 - Home Rehab LMI 3 -St.John	
St. John - Home Rehab LMI 3- 48USJB1109	

#### **Activitiy Category:**

Rehabilitation/reconstruction of residential structures

#### **Project Number:**

3061-R06

**Projected Start Date:** 

07/13/2015 **Benefit Type:** 

Direct Benefit (Households)

## National Objective:

Low/Mod

### **Activity Status:**

Under Way **Project Title:** St. John the Baptist Allocation-R6 **Projected End Date:** 09/30/2020 **Completed Activity Actual End Date:** 

#### **Responsible Organization:**

St. John the Baptist Parish

Overall	Apr 1 thru Jun 30, 2020	To Date
Total Projected Budget from All Sources	N/A	\$4,000,000.00
Total Budget	\$0.00	\$4,000,000.00
Total Obligated	\$0.00	\$4,000,000.00
Total Funds Drawdown	\$0.00	\$4,000,000.00
Program Funds Drawdown	\$0.00	\$4,000,000.00
Program Income Drawdown	\$0.00	\$0.00
Program Income Received	\$0.00	\$0.00
Total Funds Expended	\$0.00	\$4,000,000.00
St. John the Baptist Parish	\$0.00	\$4,000,000.00
Most Impacted and Distressed Expended	\$0.00	\$4,000,000.00
Match Contributed	\$0.00	\$0.00

#### **Activity Description:**

3rd allocation for homeowner rehabilitation program for St. John the Baptist Parish

#### **Location Description:**

Throughout St. John the Baptist Parish

#### **Activity Progress Narrative:**

There were no expenditures this quarter.

	This Report Period	Cumulative Actual Total / Expected
	Total	Total
# of Housing Units	0	125/165
# of Singlefamily Units	0	125/165





		This Report Period		Cumula	Cumulative Actual Total / Expected		
	Low	Mod	Total	Low	Mod	Total	Low/Mod
# of Households	0	0	0	80/0	45/165	125/165	100.00
# Owner Households	0	0	0	80/0	45/165	125/165	100.00

### **Activity Locations**

No Activity Locations found.

### **Other Funding Sources Budgeted - Detail**

### No Other Match Funding Sources Found

Other Funding Sources No Other Funding Sources Found Total Other Funding Sources



48USJB1110 - Home Rehab UN 3 - St. John
St. John - Home Rehab UN 3 - 48USJB1110

#### Activitiy Category:

Rehabilitation/reconstruction of residential structures

#### Project Number:

3061-R06

Projected Start Date:

07/13/2015 Benefit Type:

Direct Benefit (Households)

## National Objective:

Urgent Need

### Activity Status:

Under Way **Project Title:** St. John the Baptist Allocation-R6 **Projected End Date:** 09/30/2020 **Completed Activity Actual End Date:** 

#### **Responsible Organization:**

St. John the Baptist Parish

Overall	Apr 1 thru Jun 30, 2020	To Date
Total Projected Budget from All Sources	N/A	\$943,201.35
Total Budget	\$0.00	\$943,201.35
Total Obligated	\$0.00	\$943,201.35
Total Funds Drawdown	\$0.00	\$943,201.35
Program Funds Drawdown	\$0.00	\$943,201.35
Program Income Drawdown	\$0.00	\$0.00
Program Income Received	\$0.00	\$0.00
Total Funds Expended	\$0.00	\$968,014.27
St. John the Baptist Parish	\$0.00	\$968,014.27
Most Impacted and Distressed Expended	\$0.00	\$26,490.16
Match Contributed	\$0.00	\$0.00

#### **Activity Description:**

3rd allocation for homeowner rehabilitation program in St. John the Baptist Parish

#### **Location Description:**

throughout St. John the Baptist Parish

#### **Activity Progress Narrative:**

There were no expenditures this quarter.

	This Report Period	Cumulative Actual Total / Expected
	Total	Total
# of Housing Units	0	35/0
# of Singlefamily Units	0	35/0





		This Report Period		Cumula	Cumulative Actual Total / Expected		
	Low	Mod	Total	Low	Mod	Total	Low/Mod
# of Households	0	0	0	0/0	0/0	35/0	0.00
# Owner Households	0	0	0	0/0	0/0	35/0	0.00

### **Activity Locations**

No Activity Locations found.

### **Other Funding Sources Budgeted - Detail**

### No Other Match Funding Sources Found

Other Funding Sources No Other Funding Sources Found Total Other Funding Sources



### 48USJB1111 - Elevation LMI 3 - St. John St. John - Elevation LMI 3 - 48USJB1111

#### Activitiy Category:

Rehabilitation/reconstruction of residential structures

#### Project Number:

3061-R06

Projected Start Date: 07/13/2015

Benefit Type:

### Direct Benefit (Households) National Objective:

Low/Mod

### Activity Status:

Under Way **Project Title:** St. John the Baptist Allocation-R6 **Projected End Date:** 09/30/2020 **Completed Activity Actual End Date:** 

### **Responsible Organization:**

St. John the Baptist Parish

Overall	Apr 1 thru Jun 30, 2020	To Date
Total Projected Budget from All Sources	N/A	\$375,396.99
Total Budget	\$0.00	\$375,396.99
Total Obligated	\$0.00	\$375,396.99
Total Funds Drawdown	\$0.00	\$375,396.99
Program Funds Drawdown	\$0.00	\$375,396.99
Program Income Drawdown	\$0.00	\$0.00
Program Income Received	\$0.00	\$0.00
Total Funds Expended	\$0.00	\$375,396.99
St. John the Baptist Parish	\$0.00	\$375,396.99
Most Impacted and Distressed Expended	\$0.00	\$375,396.99
Match Contributed	\$0.00	\$0.00

### **Activity Description:**

Allocation #3 for housing elevation program in St. John the Baptist Parish.

#### **Location Description:**

Throughout St. John the Baptist Parish.

#### **Activity Progress Narrative:**

There were no expenditures this quarter.

	This Report Period	Cumulative Actual Total / Expected
	Total	Total
# of Housing Units	0	3/8
# of Singlefamily Units	0	3/8



		This Report Period		Cumula	Cumulative Actual Total / Expected		
	Low	Mod	Total	Low	Mod	Total	Low/Mod
# of Households	0	0	0	2/0	1/8	3/8	100.00
# Owner Households	0	0	0	2/0	1/8	3/8	100.00

### **Activity Locations**

No Activity Locations found.

### **Other Funding Sources Budgeted - Detail**

### No Other Match Funding Sources Found

Other Funding Sources No Other Funding Sources Found Total Other Funding Sources



48USJB1115-	Elevation	UN 3 - St.	John
St. John - Elev	vation UN	3 - 48USJ	B1115

#### Activitiy Category:

Rehabilitation/reconstruction of residential structures

#### Project Number:

3061-R06

Projected Start Date:

07/13/2015 Benefit Type:

Direct Benefit (Households)

## National Objective:

Urgent Need

#### Activity Status:

Under Way **Project Title:** St. John the Baptist Allocation-R6 **Projected End Date:** 09/30/2020 **Completed Activity Actual End Date:** 

### Responsible Organization:

St. John the Baptist Parish

Overall	Apr 1 thru Jun 30, 2020	To Date
Total Projected Budget from All Sources	N/A	\$0.00
Total Budget	\$0.00	\$0.00
Total Obligated	\$0.00	\$0.00
Total Funds Drawdown	\$0.00	\$0.00
Program Funds Drawdown	\$0.00	\$0.00
Program Income Drawdown	\$0.00	\$0.00
Program Income Received	\$0.00	\$0.00
Total Funds Expended	\$0.00	\$0.00
St. John the Baptist Parish	\$0.00	\$0.00
Most Impacted and Distressed Expended	\$0.00	\$0.00
Match Contributed	\$0.00	\$0.00

#### **Activity Description:**

Allocation #3 for housing elevation program for St. John the Baptist Parish

#### **Location Description:**

Throughout St. John the Baptist parish

#### **Activity Progress Narrative:**

There were no expenditures this quarter.

	This Report Period	Cumulative Actual Total / Expected
	Total	Total
# of Housing Units	0	4/0
# of Singlefamily Units	0	4/0



		This Report Period		Cumula	Cumulative Actual Total / Expected		
	Low	Mod	Total	Low	Mod	Total	Low/Mod
# of Households	0	0	0	0/0	0/0	4/0	0.00
# Owner Households	0	0	0	0/0	0/0	4/0	0.00

### **Activity Locations**

No Activity Locations found.

### **Other Funding Sources Budgeted - Detail**

### No Other Match Funding Sources Found

Other Funding Sources No Other Funding Sources Found Total Other Funding Sources



48USJB1203 - Housing Assist 3 - St. John
St. John - Housing Assist 3 - 48USJB1203

#### Activitiy Category:

Homeownership Assistance to low- and moderate-income **Project Number:** 

3061-R06

Projected Start Date:

07/13/2015 Benefit Type:

Direct Benefit (Households)

#### National Objective: Low/Mod

### Activity Status:

Under Way **Project Title:** St. John the Baptist Allocation-R6 **Projected End Date:** 09/30/2020 **Completed Activity Actual End Date:** 

#### **Responsible Organization:**

St. John the Baptist Parish

Overall	Apr 1 thru Jun 30, 2020	To Date
Total Projected Budget from All Sources	N/A	\$151,308.40
Total Budget	\$0.00	\$151,308.40
Total Obligated	\$0.00	\$151,308.40
Total Funds Drawdown	\$0.00	\$151,308.40
Program Funds Drawdown	\$0.00	\$151,308.40
Program Income Drawdown	\$0.00	\$0.00
Program Income Received	\$0.00	\$0.00
Total Funds Expended	\$0.00	\$151,308.40
St. John the Baptist Parish	\$0.00	\$151,308.40
Most Impacted and Distressed Expended	\$0.00	\$151,308.40
Match Contributed	\$0.00	\$0.00

#### **Activity Description:**

Allocation #3 for homownership assistance program in St. John the Baptist Parish.

#### **Location Description:**

Throughout St. John the Baptist Parish

#### **Activity Progress Narrative:**

There were no expenditures this quarter.

	This Report Period	Cumulative Actual Total / Expected
	Total	Total
# of Housing Units	0	0/24
# of Singlefamily Units	0	0/24



		This Report Period		Cumula	Cumulative Actual Total / Expected			
	Low	Mod	Total	Low	Mod	Total	Low/Mod	
# of Households	0	0	0	0/0	0/24	0/24	0	
# Owner Households	0	0	0	0/0	0/24	0/24	0	

### **Activity Locations**

No Activity Locations found.

### **Other Funding Sources Budgeted - Detail**

### No Other Match Funding Sources Found

Other Funding Sources No Other Funding Sources Found Total Other Funding Sources



### 48USJB1503 - Sm Rental LMI 3 - St. John St. John - Sm Rental LMI 3 - 48USJB1503

#### Activitiy Category:

Rehabilitation/reconstruction of residential structures

#### **Project Number:**

3061-R06

Projected Start Date: 07/13/2015

Benefit Type: Direct Benefit (Households)

National Objective:

Low/Mod

### Activity Status: Completed Project Title: St. John the Baptist Allocation-R6 Projected End Date: 05/04/2018 Completed Activity Actual End Date: 05/04/2018 Responsible Organization: St. John the Baptist Parish

St. John the Baptist Parish

Overall	Apr 1 thru Jun 30, 2020	To Date
Total Projected Budget from All Sources	N/A	\$242,348.76
Total Budget	\$0.00	\$242,348.76
Total Obligated	\$0.00	\$242,348.76
Total Funds Drawdown	\$0.00	\$242,348.76
Program Funds Drawdown	\$0.00	\$242,348.76
Program Income Drawdown	\$0.00	\$0.00
Program Income Received	\$0.00	\$0.00
Total Funds Expended	\$0.00	\$242,348.76
St. John the Baptist Parish	\$0.00	\$242,348.76
Most Impacted and Distressed Expended	\$0.00	\$242,348.76
Match Contributed	\$0.00	\$0.00

### **Activity Description:**

3rd allocation for Small Rental Rehabilitaiton Program in St. John the Baptist Parish

### **Location Description:**

Throughout St. John the Baptist Parish

### Activity Progress Narrative:

There were no expenditures this quarter.

	This Report Period	<b>Cumulative Actual Total / Expected</b>
	Total	Total
# of Housing Units	0	1/11
# of Multifamily Units	0	1/11



	т	This Report Period		Cumula	Cumulative Actual Total / Expected			
	Low	Mod	Total	Low	Mod	Total	Low/Mod	
# of Households	0	0	0	1/2	0/3	1/5	100.00	
# Renter Households	0	0	0	1/2	0/3	1/5	100.00	

### **Activity Locations**

No Activity Locations found.

### **Other Funding Sources Budgeted - Detail**

### No Other Match Funding Sources Found

Other Funding Sources No Other Funding Sources Found Total Other Funding Sources



### **Activity Title:**

### St. John - Demo and Clearance - SB - 48USJB1703

Activitiy Category:	Activity Status:
Clearance and Demolition	Completed
Project Number:	Project Title:
3061-R06	St. John the Baptist Allocation-R6
Projected Start Date:	Projected End Date:
07/13/2015	05/04/2018
Benefit Type: N/A	Completed Activity Actual End Date:
National Objective:	Responsible Organization:
Slums and Blight	St. John the Baptist Parish

Overall	Apr 1 thru Jun 30, 2020	To Date
Total Projected Budget from All Sources	N/A	\$0.00
Total Budget	\$0.00	\$0.00
Total Obligated	\$0.00	\$0.00
Total Funds Drawdown	\$0.00	\$0.00
Program Funds Drawdown	\$0.00	\$0.00
Program Income Drawdown	\$0.00	\$0.00
Program Income Received	\$0.00	\$0.00
Total Funds Expended	\$0.00	\$0.00
St. John the Baptist Parish	\$0.00	\$0.00
Most Impacted and Distressed Expended	\$0.00	\$0.00
Match Contributed	\$0.00	\$0.00

#### **Activity Description:**

This Program is designed to revitalize neighborhoods by clearing out damaged or destroyed residential units that have a negative impact on the community and to leave land that can be returned to commerce. Initial obligation of funds are for program design serving the national objective of Slum and Blight.

#### **Location Description:**

Throughout St. John the Baptist Parish

#### **Activity Progress Narrative:**

There were no expenditures this quarter.

#### **Accomplishments Performance Measures**

This Report Period Total Cumulative Actual Total / Expected Total





No Beneficiaries Performance Measures found.

#### **Activity Locations**

No Activity Locations found.

#### **Other Funding Sources Budgeted - Detail**

#### No Other Match Funding Sources Found

Other Funding Sources No Other Funding Sources Found Total Other Funding Sources





48USJB7003 - LM Small Business GL - St. John

## **Activity Title:**

#### St. John - LM Small Business GL - 48USJB7003

#### **Activitiy Category:**

Econ. development or recovery activity that creates/retains **Project Number:** 

3061-R06

**Projected Start Date:** 02/01/2016

**Benefit Type:** Direct Benefit (Persons)

National Objective: Low/Mod

#### **Activity Status:** Completed **Project Title:** St. John the Baptist Allocation-R6 **Projected End Date:** 12/20/2016 **Completed Activity Actual End Date:**

**Responsible Organization:** 

St. John the Baptist Parish

Overall	Apr 1 thru Jun 30, 2020	To Date
Total Projected Budget from All Sources	N/A	\$716,626.14
Total Budget	\$0.00	\$716,626.14
Total Obligated	\$0.00	\$716,626.14
Total Funds Drawdown	\$0.00	\$716,626.14
Program Funds Drawdown	\$0.00	\$716,626.14
Program Income Drawdown	\$0.00	\$0.00
Program Income Received	\$0.00	\$0.00
Total Funds Expended	\$0.00	\$716,626.14
St. John the Baptist Parish	\$0.00	\$716,626.14
Most Impacted and Distressed Expended	\$0.00	\$716,626.14
Match Contributed	\$0.00	\$0.00

#### **Activity Description:**

Provide grants/loans to existing small businesses and microenterprises impacted by Hurricane Isaac and create a long-term revolving loan fund to support economic development and make capital available for entrepreneurs, expansions, and business retention purposes.

#### **Location Description:**

Across St. John Parish

#### **Activity Progress Narrative:**

There were no expenditures this quarter.

#### **Accomplishments Performance Measures**

	This Report Period		Cumula	Cumulative Actual Total / Expected			
	Low	Mod	Total	Low	Mod	Total	Low/Mod
# of Persons	0	0	0	0/0	0/1	0/1	0

#### **Activity Locations**

No Activity Locations found.

### **Other Funding Sources Budgeted - Detail**

#### No Other Match Funding Sources Found

Other Funding Sources No Other Funding Sources Found Total Other Funding Sources

Amount

#### Project # / 3061-R09 / St. John the Baptist Allocation-R09

Grantee Activity Number:	48USJB1127 - St. John - Elevation - LMI
Activity Title:	St. John - Elevation - LMI - 48USJB1127

#### Activitiy Category:

Rehabilitation/reconstruction of residential structures

Project Number: 3061-R09

# **Projected Start Date:** 12/30/2014

Benefit Type: Direct Benefit (Households)

## National Objective:

Low/Mod

#### Activity Status:

Under Way **Project Title:** St. John the Baptist Allocation-R09 **Projected End Date:** 09/30/2020 **Completed Activity Actual End Date:** 

#### **Responsible Organization:**

St. John the Baptist Parish

Overall	Apr 1 thru Jun 30, 2020	To Date
Total Projected Budget from All Sources	N/A	\$261,900.00
Total Budget	\$0.00	\$261,900.00
Total Obligated	\$0.00	\$261,900.00
Total Funds Drawdown	\$0.00	\$261,900.00
Program Funds Drawdown	\$0.00	\$261,900.00
Program Income Drawdown	\$0.00	\$0.00
Program Income Received	\$0.00	\$0.00
Total Funds Expended	\$0.00	\$261,900.00
St. John the Baptist Parish	\$0.00	\$261,900.00
Most Impacted and Distressed Expended	\$0.00	\$261,900.00
Match Contributed	\$0.00	\$0.00



#### **Activity Description:**

This Program is designed to elevate properties that were damaged during Hurricane Isaac by at least 1 foot above the latest flood elevation issued by FEMA. These obligated funds are for program development and application intake for LMI beneficiaries.

#### **Location Description:**

Throughout St. John the Baptist Parish

#### **Activity Progress Narrative:**

There were no expenditures this quarter.

#### **Accomplishments Performance Measures**

	This Report Period	<b>Cumulative Actual Total / Expected</b>
	Total	Total
# of Housing Units	0	0/0
# of Singlefamily Units	0	0/0

#### **Beneficiaries Performance Measures**

		This Report Period			Cumulative Actual Total / Expected		
	Low	Mod	Total	Low	Mod	Total	Low/Mod
# of Households	0	0	0	0/0	0/0	0/0	0
# Owner Households	0	0	0	0/0	0/0	0/0	0

#### **Activity Locations**

No Activity Locations found.

#### **Other Funding Sources Budgeted - Detail**

#### No Other Match Funding Sources Found

#### **Other Funding Sources**

No Other Funding Sources Found Total Other Funding Sources



Grantee Activity Number: Activity Title:

#### 48USJB1128 - St. John - Elevation - UN St. John - Elevation - UN - 48USJB1128

#### Activitiy Category:

Rehabilitation/reconstruction of residential structures

#### Project Number:

3061-R09

Projected Start Date:

12/30/2014 Benefit Type:

Direct Benefit (Households)

## National Objective:

Urgent Need

#### Activity Status:

Under Way **Project Title:** St. John the Baptist Allocation-R09 **Projected End Date:** 09/30/2020 **Completed Activity Actual End Date:** 

#### **Responsible Organization:**

St. John the Baptist Parish

Overall	Apr 1 thru Jun 30, 2020	To Date
Total Projected Budget from All Sources	N/A	\$469,374.00
Total Budget	\$0.00	\$469,374.00
Total Obligated	\$0.00	\$469,374.00
Total Funds Drawdown	\$0.00	\$469,374.00
Program Funds Drawdown	\$0.00	\$469,374.00
Program Income Drawdown	\$0.00	\$0.00
Program Income Received	\$0.00	\$0.00
Total Funds Expended	\$0.00	\$469,374.00
St. John the Baptist Parish	\$0.00	\$469,374.00
Most Impacted and Distressed Expended	\$0.00	\$469,374.00
Match Contributed	\$0.00	\$0.00

#### **Activity Description:**

This Program is designed to elevate properties that were damaged during Hurricane Isaac by at least 1 foot above the latest flood elevation issued by FEMA. These obligated funds are for program development and application intake for LMI beneficiaries.

#### **Location Description:**

Throughout St. John the Baptist Parish

#### **Activity Progress Narrative:**

There were no expenditures this quarter.

	This Report Period	<b>Cumulative Actual Total / Expected</b>
	Total	Total
# of Housing Units	0	0/0
# of Singlefamily Units	0	0/0



		This Report Period		Cumula	Cumulative Actual Total / Expected		
	Low	Mod	Total	Low	Mod	Total	Low/Mod
# of Households	0	0	0	0/0	0/0	0/0	0
# Owner Households	0	0	0	0/0	0/0	0/0	0

#### **Activity Locations**

No Activity Locations found.

#### **Other Funding Sources Budgeted - Detail**

#### No Other Match Funding Sources Found

Other Funding Sources No Other Funding Sources Found Total Other Funding Sources



Grantee Activity Number: Activity Title:

#### Activitiy Category:

Rehabilitation/reconstruction of residential structures

#### Project Number:

3061-R09

Projected Start Date:

12/30/2014

Benefit Type: Direct Benefit (Households)

## National Objective:

Low/Mod

### Activity Status: Completed Project Title: St. John the Baptist Allocation-R09 Projected End Date: 11/21/2017 Completed Activity Actual End Date: 11/21/2017 Responsible Organization:

St. John the Baptist Parish

Overall	Apr 1 thru Jun 30, 2020	To Date
Total Projected Budget from All Sources	N/A	\$203,249.28
Total Budget	\$0.00	\$203,249.28
Total Obligated	\$0.00	\$203,249.28
Total Funds Drawdown	\$0.00	\$203,249.28
Program Funds Drawdown	\$0.00	\$203,249.28
Program Income Drawdown	\$0.00	\$0.00
Program Income Received	\$0.00	\$0.00
Total Funds Expended	\$0.00	\$203,249.28
St. John the Baptist Parish	\$0.00	\$203,249.28
Most Impacted and Distressed Expended	\$0.00	\$203,249.28
Match Contributed	\$0.00	\$0.00

#### **Activity Description:**

This Program is designed to provide rehabilitation or reconstruction assistance to Owners of one to four unit rental properties who sustained damage during Hurricane Isaac. These obligated funds are for program development and application intake for LMI beneficiaries.

#### **Location Description:**

Throughout St. John the Baptist Parish

#### Activity Progress Narrative:

There were no expenditures this quarter.

	This Report Period	<b>Cumulative Actual Total / Expected</b>
	Total	Total
# of Housing Units	0	0/0
# of Multifamily Units	0	0/0



		This Report Period		Cumula	Cumulative Actual Total / Expected		
	Low	Mod	Total	Low	Mod	Total	Low/Mod
# of Households	0	0	0	0/0	0/0	0/0	0
# Renter Households	0	0	0	0/0	0/0	0/0	0

#### **Activity Locations**

No Activity Locations found.

#### **Other Funding Sources Budgeted - Detail**

#### No Other Match Funding Sources Found

**Other Funding Sources** No Other Funding Sources Found **Total Other Funding Sources** 

Amount

#### Project # / 3061-R10 / St. John the Baptist Allocation-R10

#### 48USJB1010 - St. John - Admin - R10 **Grantee Activity Number: Activity Title:** St. John the Baptist - Administration - R10

**Activitiy Category:** Administration **Project Number:** 3061-R10 **Projected Start Date:** 05/01/2013 **Benefit Type:** N/A National Objective: N/A

**Activity Status:** Under Way **Project Title:** St. John the Baptist Allocation-R10 **Projected End Date:** 06/30/2020 **Completed Activity Actual End Date:** 

## **Responsible Organization:**

St. John the Baptist Parish

Overall	Apr 1 thru Jun 30, 2020	To Date
Total Projected Budget from All Sources	N/A	\$12,133.15
Total Budget	\$0.00	\$12,133.15
Total Obligated	\$0.00	\$12,133.15
Total Funds Drawdown	\$0.00	\$12,133.15
Program Funds Drawdown	\$0.00	\$12,133.15
Program Income Drawdown	\$0.00	\$0.00
Program Income Received	\$0.00	\$0.00
Total Funds Expended	\$0.00	\$12,133.15
St. John the Baptist Parish	\$0.00	\$12,133.15
Most Impacted and Distressed Expended	\$0.00	\$12,133.15



#### Match Contributed

\$0.00

#### **Activity Description:**

This activity is for overall parish administration of the St. John the Baptist Isaac D-CDBG grant.

#### **Location Description:**

Across St. John the Baptist Parish

#### Activity Progress Narrative:

There were no expenditures this quarter.

## **Accomplishments Performance Measures**

No Accomplishments Performance Measures

**Beneficiaries Performance Measures** No Beneficiaries Performance Measures found.

Activity Locations No Activity Locations found.

### **Other Funding Sources Budgeted - Detail**

#### No Other Match Funding Sources Found

Other Funding Sources No Other Funding Sources Found Total Other Funding Sources





**Grantee Activity Number:** 

## Activity Title:

### St. John - LM Small Business GL - 48USJB7001

Activitiy	Category:
-----------	-----------

Econ. development or recovery activity that creates/retains **Project Number:** 

3061-R10

Projected Start Date: 02/01/2016

Benefit Type: Direct Benefit (Persons)

National Objective: Low/Mod

## Activity Status: Completed Project Title: St. John the Baptist Allocation-R10 Projected End Date: 06/14/2018

Completed Activity Actual End Date:

#### Responsible Organization:

St. John the Baptist Parish

Overall	Apr 1 thru Jun 30, 2020	To Date
Total Projected Budget from All Sources	N/A	\$300,000.00
Total Budget	\$0.00	\$300,000.00
Total Obligated	\$0.00	\$300,000.00
Total Funds Drawdown	\$0.00	\$300,000.00
Program Funds Drawdown	\$0.00	\$300,000.00
Program Income Drawdown	\$0.00	\$0.00
Program Income Received	\$0.00	\$0.00
Total Funds Expended	\$0.00	\$300,000.05
St. John the Baptist Parish	\$0.00	\$300,000.05
Most Impacted and Distressed Expended	\$0.00	\$300,000.00
Match Contributed	\$0.00	\$0.00

#### **Ancillary Activities**

Responsible Organization	Activity Type	Project #	Grantee Activity #	Activity Title	Program Income Account
St. John the Baptist Parish	Econ. development or recovery activity that creates/retains jobs	3061-R10	48USJB7002 - UN Small Business GL - St. John	St. John - UN Small Business GL - 48USJB7002	General Account
St. John the Baptist Parish	Econ. development or recovery activity that creates/retains jobs	3061-R06	48USJB7003 - LM Small Business GL - St. John	St. John - LM Small Business GL - 48USJB7003	General Account

#### Activity Description:

Provide grants/loans to existing small businesses and microenterprises impacted by Hurricane Isaac and create a long-term revolving loan fund to support economic development and make capital available for entrepreneurs, expansions, and business retention purposes.

#### **Location Description:**

Across St. John Parish



#### **Activity Progress Narrative:**

There were no expenditures this quarter.

#### **Accomplishments Performance Measures**

This	s Report Period	Cumulative Actual Total / Expected
	Total	Total
# of Businesses	0	14/14

#### **Beneficiaries Performance Measures**

	Th	is Report Period		Cumulative	e Actual Total / E	Expected	
	Low	Mod	Total	Low	Mod	Total	Low/Mod%
# of Permanent Jobs Created	0	0	0	0/0	0/0	21/21	0.00
# of Permanent Jobs	0	0	0	0/0	0/0	50/50	0.00

	This	This Report Period		Cumulative Actual Total / Expected				
	Low	Mod	Total	Low	Mod	Total	Low/Mod	
# of Persons	0	0	0	1/0	39/0	111/71	36.04	

#### **Activity Locations**

No Activity Locations found.

### **Other Funding Sources Budgeted - Detail**

#### No Other Match Funding Sources Found

Other Funding Sources No Other Funding Sources Found Total Other Funding Sources



St. John - UN Small Business GL - 48USJB7002

48USJB7002 - UN Small Business GL - St. John

## Activitiy Category:

**Activity Title:** 

Econ. development or recovery activity that creates/retains **Project Number:** 

3061-R10

Projected Start Date: 02/01/2016

Benefit Type: Direct Benefit (Persons)

National Objective: Urgent Need

#### Activity Status: Completed Project Title: St. John the Baptist Allocation-R10 Projected End Date:

06/13/2018 Completed Activity Actual End Date:

Responsible Organization:

St. John the Baptist Parish

Overall	Apr 1 thru Jun 30, 2020	To Date
Total Projected Budget from All Sources	N/A	\$200,000.00
Total Budget	\$0.00	\$200,000.00
Total Obligated	\$0.00	\$200,000.00
Total Funds Drawdown	\$0.00	\$200,000.00
Program Funds Drawdown	\$0.00	\$200,000.00
Program Income Drawdown	\$0.00	\$0.00
Program Income Received	\$0.00	\$0.00
Total Funds Expended	\$0.00	\$200,000.00
St. John the Baptist Parish	\$0.00	\$200,000.00
Most Impacted and Distressed Expended	\$0.00	\$200,000.00
Match Contributed	\$0.00	\$0.00

#### Activity Description:

Provide grants/loans to existing small businesses and microenterprises impacted by Hurricane Isaac and create a long-term revolving loan fund to support economic development and make capital available for entrepreneurs, expansions, and business retention purposes.

#### **Location Description:**

Across St. John Parish

#### **Activity Progress Narrative:**

There were no expenditures this quarter.

## Accomplishments Performance Measures

This Report Period Total

Cumulative Actual Total / Expected Total



	This	This Report Period		Cumulative	Cumulative Actual Total / Expected		
	Low	Mod	Total	Low	Mod	Total	Low/Mod%
# of Permanent Jobs Created	0	0	0	0/0	0/0	3/3	0.00
# of Permanent Jobs	0	0	0	0/0	0/0	14/14	0.00

	This	This Report Period		<b>Cumulative Actual Total / Expected</b>			
	Low	Mod	Total	Low	Mod	Total	Low/Mod
# of Persons	0	0	0	0/0	0/0	21/17	0.00

#### **Activity Locations**

No Activity Locations found.

## Other Funding Sources Budgeted - Detail

#### No Other Match Funding Sources Found

#### **Other Funding Sources**

No Other Funding Sources Found Total Other Funding Sources Amount

## Project # / 3061-R11 / St. John the Baptist Allocation-R11

Grantee Activity Number:	48USCH2701 - SJB School Board Cost Share

Activity I	itle:
------------	-------

SJB School Board Cost Share - 48USCH2701

Activitiy Category:	Activity Status:
Rehabilitation/reconstruction of public facilities	Completed
Project Number:	Project Title:
3061-R11	St. John the Baptist Allocation-R11
Projected Start Date:	Projected End Date:
07/06/2016	08/30/2016
Benefit Type:	Completed Activity Actual End Date:
Area Benefit (Census)	08/30/2016
National Objective:	Responsible Organization:
Low/Mod	St. John the Baptist Public Schools

Overall	Apr 1 thru Jun 30, 2020	To Date
Total Projected Budget from All Sources	N/A	\$5,000,000.00
Total Budget	\$0.00	\$5,000,000.00
Total Obligated	\$0.00	\$5,000,000.00
Total Funds Drawdown	\$0.00	\$5,000,000.00



Program Funds Drawdown	\$0.00	\$5,000,000.00
Program Income Drawdown	\$0.00	\$0.00
Program Income Received	\$0.00	\$0.00
Total Funds Expended	\$0.00	\$5,000,000.00
St. John the Baptist Public Schools	\$0.00	\$5,000,000.00
Most Impacted and Distressed Expended	\$0.00	\$5,000,000.00
Match Contributed	\$0.00	\$0.00

#### **Activity Description:**

Assist with FEMA cost share for repairs and hardening of Lake Pontchartrain Elementary and East St. John High Schools.

#### **Location Description:**

Lake Pontchartrain Elementary School, 70068 East St. John High School, 70084

#### **Activity Progress Narrative:**

There were no expenditures this quarter.

#### **Accomplishments Performance Measures**

	This Report Period	Cumulative Actual Total / Expected
	Total	Total
# of public facilities	0	2/2

#### **Beneficiaries Performance Measures**

	Benefi	Beneficiaries - Area Benefit Census				
	Low	/ Mod	Total	Low/Mod		
# of Persons	4853	326	5994	86.40		
LMI%:				41.05		

#### **Activity Locations**

No Activity Locations found.

Other Funding Sources Budgeted - Detail	
Match Sources	Amount
FEMA Public Assistance	\$27,567,711.00
Local Funds	\$25,037,713.00
Subtotal Match Sources	\$52,605,424.00
Other Funding Sources No Other Funding Sources Found	Amount
Total Other Funding Sources	\$52,605,424.00

## Project # / 3061-R12 / St. John the Baptist Allocation-R12

# Grantee Activity Number:48USJB1121 - Home Rehab LMI 12 -St.JohnActivity Title:St. John - Home Rehab LMI 12 -



#### 48USJB1121

#### Activitiy Category:

Rehabilitation/reconstruction of residential structures

#### **Project Number:**

3061-R12

Projected Start Date: 07/03/2015

Benefit Type: Direct Benefit (Households)

National Objective: Low/Mod

#### Activity Status:

Under Way **Project Title:** St. John the Baptist Allocation-R12 **Projected End Date:** 09/30/2020 **Completed Activity Actual End Date:** 

#### **Responsible Organization:**

St. John the Baptist Parish

Overall	Apr 1 thru Jun 30, 2020	To Date
Total Projected Budget from All Sources	N/A	\$255,245.76
Total Budget	\$0.00	\$255,245.76
Total Obligated	\$0.00	\$255,245.76
Total Funds Drawdown	\$0.00	\$255,245.76
Program Funds Drawdown	\$0.00	\$255,245.76
Program Income Drawdown	\$0.00	\$0.00
Program Income Received	\$0.00	\$0.00
Total Funds Expended	\$0.00	\$255,245.76
St. John the Baptist Parish	\$0.00	\$255,245.76
Most Impacted and Distressed Expended	\$0.00	\$255,245.76
Match Contributed	\$0.00	\$0.00

#### **Activity Description:**

Allocation for homeowner rehabilitation program for St. John the Baptist Parish

#### **Location Description:**

Throughout St. John the Baptist Parish

#### **Activity Progress Narrative:**

There were no expenditures this quarter.

	This Report Period	Cumulative Actual Total / Expected
	Total	Total
# of Housing Units	0	0/165
# of Singlefamily Units	0	0/165



		This Report Period		Cumula	Cumulative Actual Total / Expected			
	Low	Mod	Total	Low	Mod	Total	Low/Mod	
# of Households	0	0	0	0/0	0/165	0/165	0	
# Owner Households	0	0	0	0/0	0/165	0/165	0	

#### **Activity Locations**

No Activity Locations found.

#### **Other Funding Sources Budgeted - Detail**

#### No Other Match Funding Sources Found

**Other Funding Sources** No Other Funding Sources Found **Total Other Funding Sources** 

Amount

#### Project # / 3061-R13 / St. John the Baptist Allocation-R13

#### 48USJB1129 - St. John - Elevation - LMI **Grantee Activity Number:** St. John - Elevation - LMI - 48USJB1129 **Activity Title:**

#### **Activitiy Category:**

Rehabilitation/reconstruction of residential structures **Project Number:** 

3061-R13

**Projected Start Date:** 12/30/2014

**Benefit Type:** Direct Benefit (Households)

National Objective: Low/Mod

**Activity Status:** Under Way **Project Title:** St. John the Baptist Allocation-R13 **Projected End Date:** 09/30/2020 **Completed Activity Actual End Date:** 

## **Responsible Organization:**

St. John the Baptist Parish

Overall	Apr 1 thru Jun 30, 2020	To Date
Total Projected Budget from All Sources	N/A	\$169,059.98
Total Budget	\$0.00	\$169,059.98
Total Obligated	\$0.00	\$169,059.98
Total Funds Drawdown	\$0.00	\$169,059.98
Program Funds Drawdown	\$0.00	\$169,059.98
Program Income Drawdown	\$0.00	\$0.00
Program Income Received	\$0.00	\$0.00
Total Funds Expended	\$0.00	\$169,059.98
St. John the Baptist Parish	\$0.00	\$169,059.98
Most Impacted and Distressed Expended	\$0.00	\$169,059.98



#### Match Contributed

#### **Activity Description:**

This Program is designed to elevate properties that were damaged during Hurricane Isaac by at least 1 foot above the latest flood elevation issued by FEMA. These obligated funds are for program development and application intake for LMI beneficiaries.

#### **Location Description:**

Throughout St. John the Baptist Parish

#### **Activity Progress Narrative:**

There were no expenditures this quarter.

#### **Accomplishments Performance Measures**

	This Report Period	Cumulative Actual Total / Expected
	Total	Total
# of Housing Units	0	0/0
# of Singlefamily Units	0	0/0

#### **Beneficiaries Performance Measures**

	This Report Period			<b>Cumulative Actual Total / Expected</b>			
	Low	Mod	Total	Low	Mod	Total	Low/Mod
# of Households	0	0	0	0/0	0/0	0/0	0
# Owner Households	0	0	0	0/0	0/0	0/0	0

#### **Activity Locations**

No Activity Locations found.

#### **Other Funding Sources Budgeted - Detail**

#### No Other Match Funding Sources Found

#### **Other Funding Sources**

No Other Funding Sources Found Total Other Funding Sources



Grantee Activity Number: Activity Title:

#### Activitiy Category:

Rehabilitation/reconstruction of residential structures

#### **Project Number:**

3061-R13

Projected Start Date:

12/30/2014 Benefit Type:

Direct Benefit (Households)

## National Objective:

Urgent Need

#### Activity Status:

Under Way **Project Title:** St. John the Baptist Allocation-R13 **Projected End Date:** 09/30/2020 **Completed Activity Actual End Date:** 

#### **Responsible Organization:**

St. John the Baptist Parish

Overall	Apr 1 thru Jun 30, 2020	To Date
Total Projected Budget from All Sources	N/A	\$81,999.80
Total Budget	\$0.00	\$81,999.80
Total Obligated	\$0.00	\$81,999.80
Total Funds Drawdown	\$0.00	\$81,999.80
Program Funds Drawdown	\$0.00	\$81,999.80
Program Income Drawdown	\$0.00	\$0.00
Program Income Received	\$0.00	\$0.00
Total Funds Expended	\$0.00	\$81,999.80
St. John the Baptist Parish	\$0.00	\$81,999.80
Most Impacted and Distressed Expended	\$0.00	\$81,999.80
Match Contributed	\$0.00	\$0.00

#### **Activity Description:**

This Program is designed to elevate properties that were damaged during Hurricane Isaac by at least 1 foot above the latest flood elevation issued by FEMA. These obligated funds are for program development and application intake for LMI beneficiaries.

#### **Location Description:**

Throughout St. John the Baptist Parish

#### **Activity Progress Narrative:**

There were no expenditures this quarter.

	This Report Period	Cumulative Actual Total / Expected
	Total	Total
# of Housing Units	0	0/0
# of Singlefamily Units	0	0/0



		This Report Period		Cumula	Cumulative Actual Total / Expected		
	Low	Mod	Total	Low	Mod	Total	Low/Mod
# of Households	0	0	0	0/0	0/0	0/0	0
# Owner Households	0	0	0	0/0	0/0	0/0	0

#### **Activity Locations**

No Activity Locations found.

#### **Other Funding Sources Budgeted - Detail**

#### No Other Match Funding Sources Found

Other Funding Sources No Other Funding Sources Found Total Other Funding Sources



## **Activity Title:**

#### St. John - Homeowner Rehab - LMI - 48USJB1131

Activitiy Category:	Activity Status:
Rehabilitation/reconstruction of residential structures	Under Way
Project Number:	Project Title:
3061-R13	St. John the Baptist Allocation-R13
Projected Start Date:	Projected End Date:
12/30/2014	09/30/2020
<b>Benefit Type:</b> Direct Benefit (Households)	Completed Activity Actual End Date:
National Objective:	Responsible Organization:
Low/Mod	St. John the Baptist Parish

Overall	Apr 1 thru Jun 30, 2020	To Date
Total Projected Budget from All Sources	N/A	\$3,329,760.09
Total Budget	\$0.00	\$3,329,760.09
Total Obligated	\$0.00	\$3,329,760.09
Total Funds Drawdown	\$0.00	\$3,329,760.09
Program Funds Drawdown	\$0.00	\$3,329,760.09
Program Income Drawdown	\$0.00	\$0.00
Program Income Received	\$0.00	\$0.00
Total Funds Expended	\$0.00	\$3,329,760.09
St. John the Baptist Parish	\$0.00	\$3,329,760.09
Most Impacted and Distressed Expended	\$0.00	\$3,329,760.09
Match Contributed	\$0.00	\$0.00

#### **Activity Description:**

This Program will provide rehabilition and reconstruction to homeowners who sustained property damage during Hurricane Isaac. These obligated funds are for program development and application intake for the part of the program for LMI beneficiaries.

#### **Location Description:**

Throughout St. John the Baptist Parish

#### **Activity Progress Narrative:**

There were no expenditures this quarter.

-	This Report Period	Cumulative Actual Total / Expected
	Total	Total
# of Housing Units	0	0/0



# of Singlefamily Units

0

0/0

#### **Beneficiaries Performance Measures**

	This Report Period		Cumula	Cumulative Actual Total / Expected			
	Low	Mod	Total	Low	Mod	Total	Low/Mod
# of Households	0	0	0	0/0	0/0	0/0	0
# Owner Households	0	0	0	0/0	0/0	0/0	0

#### **Activity Locations**

No Activity Locations found.

## Other Funding Sources Budgeted - Detail No Other Match Funding Sources Found

#### **Other Funding Sources**

No Other Funding Sources Found Total Other Funding Sources





**Grantee Activity Number: Activity Title:** 

#### 48USJB1506 - St. John - Sm Rental - LMI St. John - Sm Rental - LMI - 48USJB1506

#### **Activitiy Category:**

Rehabilitation/reconstruction of residential structures

#### **Project Number:**

3061-R13

**Projected Start Date:** 

12/30/2014 **Benefit Type:** 

Direct Benefit (Households)

## National Objective:

Low/Mod

#### **Activity Status:** Completed **Project Title:** St. John the Baptist Allocation-R13 **Projected End Date:** 05/04/2018 **Completed Activity Actual End Date:** 05/04/2018 **Responsible Organization:** St. John the Baptist Parish

Overall	Apr 1 thru Jun 30, 2020	To Date
Total Projected Budget from All Sources	N/A	\$161,650.00
Total Budget	\$0.00	\$161,650.00
Total Obligated	\$0.00	\$161,650.00
Total Funds Drawdown	\$0.00	\$161,650.00
Program Funds Drawdown	\$0.00	\$161,650.00
Program Income Drawdown	\$0.00	\$0.00
Program Income Received	\$0.00	\$0.00
Total Funds Expended	\$0.00	\$161,650.00
St. John the Baptist Parish	\$0.00	\$161,650.00
Most Impacted and Distressed Expended	\$0.00	\$161,650.00
Match Contributed	\$0.00	\$0.00

#### **Activity Description:**

This Program is designed to provide rehabilitation or reconstruction assistance to Owners of one to four unit rental properties who sustained damage during Hurricane Isaac. These obligated funds are for program development and application intake for LMI beneficiaries.

#### **Location Description:**

Throughout St. John the Baptist Parish

#### **Activity Progress Narrative:**

There were no expenditures this quarter.

	This Report Period	Cumulative Actual Total / Expected
	Total	Total
# of Housing Units	0	0/0
# of Multifamily Units	0	0/0



		This Report Period		Cumula	Cumulative Actual Total / Expected		
	Low	Mod	Total	Low	Mod	Total	Low/Mod
# of Households	0	0	0	0/0	0/0	0/0	0
# Renter Households	0	0	0	0/0	0/0	0/0	0

#### **Activity Locations**

No Activity Locations found.

#### **Other Funding Sources Budgeted - Detail**

#### No Other Match Funding Sources Found

Other Funding Sources No Other Funding Sources Found Total Other Funding Sources



### **Activity Title:**

#### St. John - Demo and Clearance - SB - 48USJB1705

Activitiy Category:	Activity Status:
Clearance and Demolition	Completed
Project Number:	Project Title:
3061-R13	St. John the Baptist Allocation-R13
Projected Start Date:	Projected End Date:
07/13/2015	07/05/2018
Benefit Type: Area Benefit (Census)	Completed Activity Actual End Date:
National Objective:	Responsible Organization:
Slums and Blight	St. John the Baptist Parish

Overall	Apr 1 thru Jun 30, 2020	To Date
Total Projected Budget from All Sources	N/A	\$11,592.50
Total Budget	\$0.00	\$11,592.50
Total Obligated	\$0.00	\$11,592.50
Total Funds Drawdown	\$0.00	\$11,592.50
Program Funds Drawdown	\$0.00	\$11,592.50
Program Income Drawdown	\$0.00	\$0.00
Program Income Received	\$0.00	\$0.00
Total Funds Expended	\$0.00	\$11,592.50
St. John the Baptist Parish	\$0.00	\$11,592.50
Most Impacted and Distressed Expended	\$0.00	\$11,592.50
Match Contributed	\$0.00	\$0.00

#### **Activity Description:**

This Program is designed to revitalize neighborhoods by clearing out damaged or destroyed residential units that have a negative impact on the community and to leave land that can be returned to commerce. Initial obligation of funds are for program design serving the national objective of Slum and Blight.

#### **Location Description:**

Throughout St. John the Baptist Parish

#### **Activity Progress Narrative:**

There were no expenditures this quarter.

	This Report Period	Cumulative Actual Total / Expected
	Total	Total
# of Properties	0	0/11



	This Report Period	<b>Cumulative Actual Total / Expected</b>
	Total	Total
# of Housing Units	0	0/11
# of Multifamily Units	0	0/0
# of Singlefamily Units	0	0/11

	Beneficiaries - Area Benefit Census				
	Low	Mod	Total	Low/Mod	
# of Persons	0	0	11	0.00	
LMI%:					

#### **Activity Locations**

No Activity Locations found.

#### **Other Funding Sources Budgeted - Detail**

#### No Other Match Funding Sources Found

#### **Other Funding Sources**

No Other Funding Sources Found Total Other Funding Sources Amount

Project # / 3061-R14 / 3	St. John The Baptist Allocation-R14	l -		
Grantee Activity Number:	48UGAR1701 - SJB - Garyville De Clearance	mo and		
Activity Title:	SJB - Garyville Demo and Clearance - 48UGAR1701			
Activitiy Category:	Activity Status:			
Clearance and Demolition	Under Way			
Project Number:	Project Title:			
3061-R14	St. John The Baptist Allocation-R14			
Projected Start Date:	Projected End Date:			
09/25/2017	09/30/2020			
<b>Benefit Type:</b> Direct Benefit (Persons)	Completed Activity Actual End Date:			
National Objective:	Responsible Organization:			
Urgent Need	St. John the Baptist Parish Hous	sing Authority		
Overall	Apr 1 thru Jun 30, 2020	To Date		
Total Projected Budget from All Sources	N/A	\$200,000.00		
Total Budget	\$0.00	\$200,000.00		

\$0.00

\$0.00

\$200,000.00

\$200,000.00



**Total Obligated** 

**Total Funds Drawdown** 

Program Funds Drawdown	\$0.00	\$200,000.00
Program Income Drawdown	\$0.00	\$0.00
Program Income Received	\$0.00	\$0.00
Total Funds Expended	\$0.00	\$200,000.00
St. John the Baptist Parish Housing Authority	\$0.00	\$200,000.00
Most Impacted and Distressed Expended	\$0.00	\$200,000.00
Match Contributed	\$0.00	\$0.00

#### **Activity Description:**

This activity will remove 9 dwellings and one non-dwelling building on St. John the Baptist Public Housing Authority (SJBPHA) Garyville public housing site that were damaged by Hurricane Isaac. A portion of the site is being redeveloped with \$5.1 million in CDBG-DR funds. This supplemental activity will be used to demolish storm-damaged units adjacent to, but not on, the portion of the site to be occupied by new construction units.

#### **Location Description:**

This grant will be used to demolish buildings at the following address (all on Historic East Street, Garyville, LA): 356-58, 360-62, 357-59, 363-65, 369-71, 404, 403-07, 409, 411-413 and one non-dwelling building (no address, adjacent to 360-62).

Block Group 1, Census Tract 706, St. John the Baptist Parish; Block Group 2, Census Tract 706, St. John the Baptist Parish

#### **Activity Progress Narrative:**

There were no expenditures this quarter.

#### **Accomplishments Performance Measures**

	This Report Period	Cumulative Actual Total / Expected
	Total	Total
# of Properties	0	0/10
# of buildings (non-residential)	0	0/1

	This Report Period	Cumulative Actual Total / Expected
	Total	Total
# of Housing Units	0	0/9
# of Multifamily Units	0	0/9

#### **Beneficiaries Performance Measures**

	This Report Period		Cumulative Actual Total / Expected				
	Low	Mod	Total	Low	Mod	Total	Low/Mod
# of Persons	0	0	0	0/1020	0/240	0/2685	0

#### **Activity Locations**

No Activity Locations found.

#### **Other Funding Sources Budgeted - Detail**

#### No Other Match Funding Sources Found

Other Funding Sources No Other Funding Sources Found Total Other Funding Sources



## Grantee Activity Number: Activity Title:

### 48UGAR1702 - SJB - Garyville Construction SJB - Garyville Construction - 48UGAR1702

Activitiy	Category:
-----------	-----------

Construction of new housing

#### Project Number:

3061-R14

Projected Start Date: 10/01/2017

Benefit Type: Direct Benefit (Households)

National Objective:

Low/Mod

#### Activity Status: Under Way Project Title: St. John The Baptist Allocation-R14 Projected End Date: 06/30/2020 Completed Activity Actual End Date:

#### Responsible Organization:

New St. John Partnership Phase 1, LLC

Overall	Apr 1 thru Jun 30, 2020	To Date
Total Projected Budget from All Sources	N/A	\$3,276,291.14
Total Budget	\$0.00	\$3,276,291.14
Total Obligated	\$0.00	\$3,276,291.14
Total Funds Drawdown	\$0.00	\$3,276,291.14
Program Funds Drawdown	\$0.00	\$3,276,291.14
Program Income Drawdown	\$0.00	\$0.00
Program Income Received	\$0.00	\$0.00
Total Funds Expended	\$3.65	\$3,276,291.14
New St. John Partnership Phase 1, LLC	\$0.00	\$0.00
St. John the Baptist Parish Housing Authority	\$3.65	\$3,276,291.14
Most Impacted and Distressed Expended Match Contributed	\$3.65 \$0.00	\$3,276,291.14 \$0.00
	<b>\$0.00</b>	<b>\$0.00</b>

#### **Activity Description:**

Construction of 22 new affordable multi-family rental units on Site 1A of the Garyville Redevelopment Project.

#### **Location Description:**

Site 1A of the Garyville Redevelopment Project in Garyville, LA.

#### **Activity Progress Narrative:**

There were no expenditures in this activity this quarter. To Date Drawdowns and MID numbers were entered to reconcile the "To Date" expended numbers in the QPR.

	This Report Period	<b>Cumulative Actual Total / Expected</b>
	Total	Total
# of Housing Units	0	0/22
# of Multifamily Units	0	0/22



	This Report Period		Cumula	Cumulative Actual Total / Expected			
	Low	Mod	Total	Low	Mod	Total	Low/Mod
# of Households	0	0	0	0/11	0/11	0/22	0
# Renter Households	0	0	0	0/11	0/11	0/22	0

#### **Activity Locations**

No Activity Locations found.

#### **Other Funding Sources Budgeted - Detail**

#### No Other Match Funding Sources Found

Other Funding Sources No Other Funding Sources Found

Total Other Funding Sources



#### **Grantee Activity Number:**

## Activity Title:

#### 48USJB1123 - St. John Home Rehab LMI - 14

48USJB1123 - St. John Home Rehab LMI - 14

#### Activitiy Category: Rehabilitation/reconstruction of residential structures **Project Number:** 3061-R14

Projected Start Date: 01/01/2017

Benefit Type: Direct Benefit (Households)

National Objective: Low/Mod

#### Activity Status: Under Way Project Title: St. John The Baptist Allocation-R14 Projected End Date: 09/30/2020 Completed Activity Actual End Date:

#### **Responsible Organization:**

St. John the Baptist Parish

Overall	Apr 1 thru Jun 30, 2020	To Date
Total Projected Budget from All Sources	N/A	\$1,491,646.28
Total Budget	\$0.00	\$1,491,646.28
Total Obligated	\$0.00	\$1,491,646.28
Total Funds Drawdown	\$0.00	\$1,491,646.28
Program Funds Drawdown	\$0.00	\$1,491,646.28
Program Income Drawdown	\$0.00	\$0.00
Program Income Received	\$0.00	\$0.00
Total Funds Expended	\$0.00	\$1,491,646.28
St. John the Baptist Parish	\$0.00	\$1,491,646.28
Most Impacted and Distressed Expended	\$0.00	\$1,491,646.28
Match Contributed	\$0.00	\$0.00

#### **Activity Description:**

Allocation for St. John's Homeowner Rehab program, through grant agreement #14.

#### **Location Description:**

St. John the Baptist Parish

#### Activity Progress Narrative:

There were no expenditures this quarter.

	This Report Period	Cumulative Actual Total / Expected
	Total	Total
# of Housing Units	0	6/1



# of Singlefamily Units

0

#### **Beneficiaries Performance Measures**

		This Report Period		Cumula	Cumulative Actual Total / Expected		
	Low	Mod	Total	Low	Mod	Total	Low/Mod
# of Households	0	0	0	3/1	3/0	6/1	100.00
# Owner Households	0	0	0	3/1	3/0	6/1	100.00

#### **Activity Locations**

No Activity Locations found.

## Other Funding Sources Budgeted - Detail No Other Match Funding Sources Found

#### **Other Funding Sources**

No Other Funding Sources Found Total Other Funding Sources





## Activity Title:

#### 48USJB1124 - St. John Home Rehab UN - 14

48USJB1124 - St. John Home Rehab UN - 14

Activitiy Category:
Rehabilitation/reconstruction of residential structures
Project Number:
3061-R14
Projected Start Date:
01/01/2017
<b>Benefit Type:</b> Direct Benefit (Households)
National Objective:
Urgent Need

#### Activity Status: Under Way Project Title: St. John The Baptist Allocation-R14 Projected End Date: 09/30/2020 Completed Activity Actual End Date:

## Responsible Organization:

St. John the Baptist Parish

Overall	Apr 1 thru Jun 30, 2020	To Date
Total Projected Budget from All Sources	N/A	\$2,050,715.05
Total Budget	\$0.00	\$2,050,715.05
Total Obligated	\$0.00	\$2,050,715.05
Total Funds Drawdown	\$0.00	\$2,050,715.05
Program Funds Drawdown	\$0.00	\$2,050,715.05
Program Income Drawdown	\$0.00	\$0.00
Program Income Received	\$0.00	\$0.00
Total Funds Expended	\$0.00	\$2,050,715.05
St. John the Baptist Parish	\$0.00	\$2,050,715.05
Most Impacted and Distressed Expended	\$0.00	\$2,050,715.05
Match Contributed	\$0.00	\$0.00

#### **Activity Description:**

Allocation for St. John the Baptist's homeowner rehab program for Grant Agreement #14.

#### **Location Description:**

St. John the Baptist Parish

#### Activity Progress Narrative:

There were no expenditures this quarter.

	This Report Period	Cumulative Actual Total / Expected
	Total	Total
# of Housing Units	0	1/1



# of Singlefamily Units

0

#### **Beneficiaries Performance Measures**

	Thi	This Report Period		Cumulative Actual Total / Expected			
	Low	Mod	Total	Low	Mod	Total	Low/Mod
# of Households	0	0	0	0/0	0/0	1/1	0.00
# Owner Households	0	0	0	0/0	0/0	1/1	0.00

#### **Activity Locations**

No Activity Locations found.

## Other Funding Sources Budgeted - Detail No Other Match Funding Sources Found

#### **Other Funding Sources**

No Other Funding Sources Found Total Other Funding Sources



**Grantee Activity Number: Activity Title:** 

#### 48USJB1125 - St. John Elevation LMI - 14 48USJB1125 - St. John Elevation LMI - 14

#### **Activitiy Category:**

Rehabilitation/reconstruction of residential structures

#### **Project Number:**

3061-R14

**Projected Start Date:** 

01/01/2017 Benefit Type:

Direct Benefit (Households)

## National Objective:

Low/Mod

#### **Activity Status:**

Under Way **Project Title:** St. John The Baptist Allocation-R14 **Projected End Date:** 09/30/2020 **Completed Activity Actual End Date:** 

#### **Responsible Organization:**

St. John the Baptist Parish

Overall	Apr 1 thru Jun 30, 2020	To Date
Total Projected Budget from All Sources	N/A	\$477,331.33
Total Budget	\$0.00	\$477,331.33
Total Obligated	\$0.00	\$477,331.33
Total Funds Drawdown	\$0.00	\$477,331.33
Program Funds Drawdown	\$0.00	\$477,331.33
Program Income Drawdown	\$0.00	\$0.00
Program Income Received	\$0.00	\$0.00
Total Funds Expended	\$0.00	\$477,331.33
St. John the Baptist Parish	\$0.00	\$477,331.33
Most Impacted and Distressed Expended	\$0.00	\$477,331.33
Match Contributed	\$0.00	\$0.00

#### **Activity Description:**

Allocation for St. John the Baptist Elevation program through Grant Agreement #14.

#### **Location Description:**

St. John the Baptist Parish

#### **Activity Progress Narrative:**

There were no expenditures this quarter.

	This Report Period	Cumulative Actual Total / Expected
	Total	Total
# of Housing Units	0	1/1
# of Singlefamily Units	0	1/1



		This Report Period		Cumula	Cumulative Actual Total / Expected		
	Low	Mod	Total	Low	Mod	Total	Low/Mod
# of Households	0	0	0	1/1	0/0	1/1	100.00
# Owner Households	0	0	0	1/1	0/0	1/1	100.00

#### **Activity Locations**

No Activity Locations found.

#### **Other Funding Sources Budgeted - Detail**

#### No Other Match Funding Sources Found

Other Funding Sources No Other Funding Sources Found Total Other Funding Sources



Grantee Activity Number: Activity Title:

#### 48USJB1126 - St. John Elevation UN -14 48USJB1126 - St. John Elevation UN -14

#### Activitiy Category:

Rehabilitation/reconstruction of residential structures

#### **Project Number:**

3061-R14

Projected Start Date: 01/01/2017

Benefit Type: Direct Benefit (Households)

## National Objective:

Urgent Need

#### Activity Status:

Under Way **Project Title:** St. John The Baptist Allocation-R14 **Projected End Date:** 09/30/2020 **Completed Activity Actual End Date:** 

#### **Responsible Organization:**

St. John the Baptist Parish

Overall	Apr 1 thru Jun 30, 2020	To Date
Total Projected Budget from All Sources	N/A	\$432,259.80
Total Budget	\$0.00	\$432,259.80
Total Obligated	\$0.00	\$432,259.80
Total Funds Drawdown	\$0.00	\$432,259.80
Program Funds Drawdown	\$0.00	\$432,259.80
Program Income Drawdown	\$0.00	\$0.00
Program Income Received	\$0.00	\$0.00
Total Funds Expended	\$0.00	\$432,259.80
St. John the Baptist Parish	\$0.00	\$432,259.80
Most Impacted and Distressed Expended	\$0.00	\$432,259.80
Match Contributed	\$0.00	\$0.00

#### **Activity Description:**

Allocation for St. John the Baptist elevation cost share program through Grant Agreement #14.

#### **Location Description:**

St. John the Baptist Parish

#### **Activity Progress Narrative:**

There were no expenditures this quarter.

	This Report Period	Cumulative Actual Total / Expected
	Total	Total
# of Housing Units	0	0/1
# of Singlefamily Units	0	0/1



	This Report Period			Cumula	Cumulative Actual Total / Expected		
	Low	Mod	Total	Low	Mod	Total	Low/Mod
# of Households	0	0	0	0/0	0/0	0/1	0
# Owner Households	0	0	0	0/0	0/0	0/1	0

#### **Activity Locations**

No Activity Locations found.

#### **Other Funding Sources Budgeted - Detail**

#### No Other Match Funding Sources Found

Other Funding Sources No Other Funding Sources Found Total Other Funding Sources



## **Activity Title:**

## 48USJB1504 - St. John Small Rental LMI - 14

Activitiy Category:	Act
Rehabilitation/reconstruction of residential structures	Con
Project Number:	Pro
3061-R14	St
Projected Start Date:	Pro
01/01/2017	03/0
Benefit Type:	Со
Direct Benefit (Households)	03/0
National Objective:	Re
Low/Mod	St. J

## Activity Status: Completed Project Title: St. John The Baptist Allocation-R14 Projected End Date: 03/05/2019 Completed Activity Actual End Date: 03/05/2019 Responsible Organization: St. John the Baptist Parish

Overall	Apr 1 thru Jun 30, 2020	To Date
Total Projected Budget from All Sources	N/A	\$178,202.17
Total Budget	\$0.00	\$178,202.17
Total Obligated	\$0.00	\$178,202.17
Total Funds Drawdown	\$0.00	\$178,202.17
Program Funds Drawdown	\$0.00	\$178,202.17
Program Income Drawdown	\$0.00	\$0.00
Program Income Received	\$0.00	\$0.00
Total Funds Expended	\$0.00	\$178,202.17
St. John the Baptist Parish	\$0.00	\$178,202.17
Most Impacted and Distressed Expended	\$0.00	\$178,202.17
Match Contributed	\$0.00	\$0.00

## **Activity Description:**

Allocation for St. John the Baptist Small Rental program through Grant Agreement #14.

## **Location Description:**

St. John the Baptist Parish

## **Activity Progress Narrative:**

There were no expenditures this quarter.

	This Report Period	Cumulative Actual Total / Expected
	Total	Total
# of Housing Units	0	0/0



# of Multifamily Units	0	0/0
# of Singlefamily Units	0	0/0

	This Report Period			Cumula	Cumulative Actual Total / Expected		
	Low	Mod	Total	Low	Mod	Total	Low/Mod
# of Households	0	0	0	0/0	0/0	0/0	0
# Renter Households	0	0	0	0/0	0/0	0/0	0

## **Activity Locations**

No Activity Locations found.

## Other Funding Sources Budgeted - Detail No Other Match Funding Sources Found

#### **Other Funding Sources**

No Other Funding Sources Found Total Other Funding Sources Amount

Community Development Systems Disaster Recovery Grant Reporting System (DRGR)



## **Activity Title:**

## 48USJB1704 - St. John Demo and Clearance SB

Activitiy Category:	Activity Status:
Clearance and Demolition	Completed
Project Number:	Project Title:
3061-R14	St. John The Baptist Allocation-R14
Projected Start Date:	Projected End Date:
01/01/2017	09/10/2018
Benefit Type: Area Benefit (Census)	Completed Activity Actual End Date:
National Objective:	Responsible Organization:
Slums and Blight	St. John the Baptist Parish

Overall	Apr 1 thru Jun 30, 2020	To Date
Total Projected Budget from All Sources	N/A	\$95,912.55
Total Budget	\$0.00	\$95,912.55
Total Obligated	\$0.00	\$95,912.55
Total Funds Drawdown	\$0.00	\$95,912.55
Program Funds Drawdown	\$0.00	\$95,912.55
Program Income Drawdown	\$0.00	\$0.00
Program Income Received	\$0.00	\$0.00
Total Funds Expended	\$0.00	\$95,912.55
St. John the Baptist Parish	\$0.00	\$95,912.55
Most Impacted and Distressed Expended	\$0.00	\$95,912.55
Match Contributed	\$0.00	\$0.00

## **Activity Description:**

Allocation for St. John the Baptist Parish Demo and Clearance program through Grant Agreement #14.

#### **Location Description:**

St. John the Baptist Parish

## **Activity Progress Narrative:**

There were no expenditures this quarter.

## **Accomplishments Performance Measures**



	Benefic	Beneficiaries - Area Benefit Census			
	Low	Mod	Total	Low/Mod	
# of Persons	0	0	1	0.00	
LMI%:					

## **Activity Locations**

No Activity Locations found.

## **Other Funding Sources Budgeted - Detail**

No Other Match Funding Sources Found

### **Other Funding Sources**

No Other Funding Sources Found Total Other Funding Sources



48USJB7005 - St. John Small Business GL LMI - 14

## **Activitiy Category:**

**Activity Title:** 

Econ. development or recovery activity that creates/retains **Project Number:** 

3061-R14 **Projected Start Date:** 

01/01/2017

**Benefit Type:** Direct Benefit (Persons)

National Objective: Low/Mod

## **Activity Status:** Completed **Project Title:** St. John The Baptist Allocation-R14 **Projected End Date:** 01/15/2019 **Completed Activity Actual End Date:**

**Responsible Organization:** 

St. John the Baptist Parish

Overall	Apr 1 thru Jun 30, 2020	To Date
Total Projected Budget from All Sources	N/A	\$168,182.57
Total Budget	\$0.00	\$168,182.57
Total Obligated	\$0.00	\$168,182.57
Total Funds Drawdown	\$0.00	\$168,182.57
Program Funds Drawdown	\$0.00	\$168,182.57
Program Income Drawdown	\$0.00	\$0.00
Program Income Received	\$0.00	\$0.00
Total Funds Expended	\$0.00	\$168,182.57
St. John the Baptist Parish	\$0.00	\$168,182.57
Most Impacted and Distressed Expended	\$0.00	\$168,182.57
Match Contributed	\$0.00	\$0.00

## **Activity Description:**

Small Business G&L allocation through grant agreement #15.

## **Location Description:**

St. John the Baptist Parish

## **Activity Progress Narrative:**

There were no expenditures this quarter.

## **Accomplishments Performance Measures**

**No Accomplishments Performance Measures** 

## 48USJB7005 - St. John Small Business GL LMI - 14

	This Report Period			Cumulative /	Cumulative Actual Total / Expected		
	Low	Mod	Total	Low	Mod	Total	Low/Mod
# of Persons	0	0	0	0/1	0/0	0/1	0

## **Activity Locations**

No Activity Locations found.

## **Other Funding Sources Budgeted - Detail**

## No Other Match Funding Sources Found

#### **Other Funding Sources**

No Other Funding Sources Found Total Other Funding Sources



# 48USJB7006 - St. John Small Business GL UN - 14

## **Activitiy Category:**

**Activity Title:** 

Econ. development or recovery activity that creates/retains **Project Number:** 

3061-R14

**Projected Start Date:** 01/01/2017

**Benefit Type:** Direct Benefit (Persons)

National Objective: **Urgent Need** 

## **Activity Status:** Completed **Project Title:** St. John The Baptist Allocation-R14 **Projected End Date:** 01/15/2019 **Completed Activity Actual End Date:**

48USJB7006 - St. John Small Business GL UN - 14

**Responsible Organization:** 

St. John the Baptist Parish

Overall	Apr 1 thru Jun 30, 2020	To Date
	•	
Total Projected Budget from All Sources	N/A	\$120,010.45
Total Budget	\$0.00	\$120,010.45
Total Obligated	\$0.00	\$120,010.45
Total Funds Drawdown	\$0.00	\$120,010.45
Program Funds Drawdown	\$0.00	\$120,010.45
Program Income Drawdown	\$0.00	\$0.00
Program Income Received	\$0.00	\$0.00
Total Funds Expended	\$0.00	\$120,010.45
St. John the Baptist Parish	\$0.00	\$120,010.45
Most Impacted and Distressed Expended	\$0.00	\$120,010.45
Match Contributed	\$0.00	\$0.00

## **Activity Description:**

Small Business G&L allocation through grant agreement #14.

## **Location Description:**

St. John the Baptist Parish

## **Activity Progress Narrative:**

There were no expenditures this quarter.

## **Accomplishments Performance Measures**

	This Report Period			Cumulative Actual Total / Expected			
	Low	Mod	Total	Low	Mod	Total	Low/Mod
# of Persons	0	0	0	0/0	0/0	0/1	0

## **Activity Locations**

No Activity Locations found.

## Other Funding Sources Budgeted - Detail

## No Other Match Funding Sources Found

Other Funding Sources No Other Funding Sources Found Total Other Funding Sources

Amount

## Project # / 3061-R14 (Ext) / St. John The Baptist Allocation-R14 (Ext)

Grantee Activity Number:	48UGAR1701 - SJB - Garyville DandC (Ext)
Activity Title:	SJB - Garyville DandC - 48UGAR1701 (E

Activitiy Category:	Activity Status:
Clearance and Demolition	Under Way
Project Number:	Project Title:
3061-R14 (Ext)	St. John The Baptist Allocation-R14 (Ext)
Projected Start Date:	Projected End Date:
04/01/2019	09/30/2022
Benefit Type: Direct Benefit (Persons)	Completed Activity Actual End Date:
National Objective:	Responsible Organization:
Urgent Need	St. John the Baptist Parish Housing Authority

Overall	Apr 1 thru Jun 30, 2020	To Date
Total Projected Budget from All Sources	N/A	\$0.00
Total Budget	\$0.00	\$0.00
Total Obligated	\$0.00	\$0.00
Total Funds Drawdown	\$0.00	\$0.00
Program Funds Drawdown	\$0.00	\$0.00
Program Income Drawdown	\$0.00	\$0.00
Program Income Received	\$0.00	\$0.00
Total Funds Expended	\$0.00	\$0.00
St. John the Baptist Parish Housing Authority	\$0.00	\$0.00
Most Impacted and Distressed Expended	\$0.00	\$0.00
Match Contributed	\$0.00	\$0.00



## **Activity Description:**

Isaac Extension Activity: This activity will remove 9 dwellings and one non-dwelling building on St. John the Baptist Public Housing Authority (SJBPHA) Garyville public housing site that were damaged by Hurricane Isaac. A portion of the site is being redeveloped with \$5.1 million in CDBG-DR funds. This supplemental activity will be used to demolish storm-damaged units adjacent to, but not on, the portion of the site to be occupied by new construction units.

## **Location Description:**

This grant will be used to demolish buildings at the following address (all on Historic East Street, Garyville, LA): 356-58, 360-62, 357-59, 363-65, 369-71, 404, 403-07, 409, 411-413 and one non-dwelling building (no address, adjacent to 360-62).

Block Group 1, Census Tract 706, St. John the Baptist Parish; Block Group 2, Census Tract 706, St. John the Baptist Parish

#### **Activity Progress Narrative:**

There were no expenditures this quarter.

#### **Accomplishments Performance Measures**

	This Report Period	Cumulative Actual Total / Expected
	Total	Total
# of Properties	0	0/10
# of buildings (non-residential)	0	0/1
	This Report Period	Cumulative Actual Total / Expected
	Total	Total
# of Housing Units	0	0/9
# of Multifamily Units	0	0/9

#### **Beneficiaries Performance Measures**

	Thi	s Report Period		Cumulative	Actual Total / Ex	<b>kpected</b>	
	Low	Mod	Total	Low	Mod	Total	Low/Mod
# of Persons	0	0	0	0/1020	0/240	0/2685	0

## **Activity Locations**

No Activity Locations found.

## Other Funding Sources Budgeted - Detail

## No Other Match Funding Sources Found

#### **Other Funding Sources**

No Other Funding Sources Found Total Other Funding Sources



## 48UGAR1702 - SJB - Garyville Construction (Ext)

## **Activity Title:**

## SJB - Garyville Construction - 48UGAR1702 (Ext)

Activitiy Category:	Activity Status:
Construction of new housing	Under Way
Project Number:	Project Title:
3061-R14 (Ext)	St. John The Baptist Allocation-R14 (Ext)
Projected Start Date:	Projected End Date:
04/01/2019	09/30/2022
Benefit Type: Direct Benefit (Households)	Completed Activity Actual End Date:
National Objective:	Responsible Organization:
Low/Mod	New St. John Partnership Phase 1, LLC

Overall	Apr 1 thru Jun 30, 2020	To Date
Total Projected Budget from All Sources	N/A	\$1,805,423.52
Total Budget	\$0.00	\$1,805,423.52
Total Obligated	\$0.00	\$1,805,423.52
Total Funds Drawdown	\$0.00	\$1,805,423.52
Program Funds Drawdown	\$0.00	\$1,805,423.52
Program Income Drawdown	\$0.00	\$0.00
Program Income Received	\$0.00	\$0.00
Total Funds Expended	\$0.00	\$1,805,423.52
New St. John Partnership Phase 1, LLC	\$0.00	\$0.00
St. John the Baptist Parish Housing Authority	\$0.00	\$1,805,423.52
Most Impacted and Distressed Expended	\$0.00	\$1,805,423.52
Match Contributed	\$0.00	\$0.00

## **Activity Description:**

Isaac Extension Activity: Construction of 22 new affordable multi-family rental units on Site 1A of the Garyville Redevelopment Project.

#### **Location Description:**

Site 1A of the Garyville Redevelopment Project in Garyville, LA.

## **Activity Progress Narrative:**

There were no expenditures this quarter.

## **Accomplishments Performance Measures**

This Report Period Total Cumulative Actual Total / Expected Total



# of Housing Units	0	38/22
# of Multifamily Units	0	38/22

	Т	his Report Period		Cumulative	Actual Total / Ex	<b>kpected</b>	
	Low	Mod	Total	Low	Mod	Total	Low/Mod
# of Households	0	0	0	38/11	0/11	38/22	100.00
# Renter Households	0	0	0	38/11	0/11	38/22	100.00

## **Activity Locations**

No Activity Locations found.

## Other Funding Sources Budgeted - Detail No Other Match Funding Sources Found

#### **Other Funding Sources**

No Other Funding Sources Found Total Other Funding Sources



## Activity Title:

## 48USJB1123 - St. John Home Rehab LMI - 14 (Ext)

Activitiy Category:
Rehabilitation/reconstruction of residential structures
Project Number:
3061-R14 (Ext)
Projected Start Date:
03/31/2019
<b>Benefit Type:</b> Direct Benefit (Households)
National Objective:
Low/Mod

## Activity Status: Under Way Project Title: St. John The Baptist Allocation-R14 (Ext) Projected End Date: 09/29/2022 Completed Activity Actual End Date:

**Responsible Organization:** St. John the Baptist Parish

Overall	Apr 1 thru Jun 30, 2020	To Date
Total Projected Budget from All Sources	N/A	\$1,763,810.84
Total Budget	(\$153,692.61)	\$1,763,810.84
Total Obligated	(\$153,692.61)	\$1,763,810.84
Total Funds Drawdown	\$48,197.77	\$1,189,726.68
Program Funds Drawdown	\$48,197.77	\$1,189,726.68
Program Income Drawdown	\$0.00	\$0.00
Program Income Received	\$0.00	\$0.00
Total Funds Expended	\$48,197.77	\$1,189,726.68
St. John the Baptist Parish	\$48,197.77	\$1,189,726.68
Most Impacted and Distressed Expended	\$48,197.77	\$1,189,726.68
Match Contributed	\$0.00	\$0.00

## **Activity Description:**

Isaac Extension Activity: Allocation for St. John's Homeowner Rehab program, through grant agreement #14.

## **Location Description:**

St. John the Baptist Parish

## **Activity Progress Narrative:**

No APA necessary. Reduction in budget and obligation due to Amendment #11. Expenditures this quarter were for project delivery and rehabilitation costs.

-	This Report Period	Cumulative Actual Total / Expected
	Total	Total
# of Housing Units	2	35/1



# of Singlefamily Units

2

35/1

#### **Beneficiaries Performance Measures**

		This Report Per	riod	Cumula	ative Actual Tota	I / Expected	
	Low	Mod	Total	Low	Mod	Total	Low/Mod
# of Households	2	0	2	16/1	19/0	35/1	100.00
# Owner Households	2	0	2	16/1	19/0	35/1	100.00

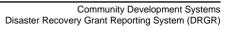
## **Activity Locations**

No Activity Locations found.

## Other Funding Sources Budgeted - Detail No Other Match Funding Sources Found

#### **Other Funding Sources**

No Other Funding Sources Found Total Other Funding Sources





## 48USJB1124 - St. John Home Rehab UN - 14 (Ext)

## **Activity Title:**

**Urgent Need** 

## 48USJB1124 - St. John Home Rehab UN - 14 (Ext)

Activitiy Category:
Rehabilitation/reconstruction of residential structures
Project Number:
3061-R14 (Ext)
Projected Start Date:
03/31/2019
Benefit Type: Direct Benefit (Households)
National Objective:

## Activity Status: Under Way Project Title: St. John The Baptist Allocation-R14 (Ext) Projected End Date: 09/29/2022 Completed Activity Actual End Date:

**Responsible Organization:** St. John the Baptist Parish

Overall	Apr 1 thru Jun 30, 2020	To Date
Total Projected Budget from All Sources	N/A	\$390,679.25
Total Budget	(\$75,662.20)	\$390,679.25
Total Obligated	(\$75,662.20)	\$390,679.25
Total Funds Drawdown	\$64,130.97	\$262,068.87
Program Funds Drawdown	\$64,130.97	\$262,068.87
Program Income Drawdown	\$0.00	\$0.00
Program Income Received	\$0.00	\$0.00
Total Funds Expended	\$64,130.97	\$262,068.87
St. John the Baptist Parish	\$64,130.97	\$262,068.87
Most Impacted and Distressed Expended	\$64,130.97	\$262,068.87
Match Contributed	\$0.00	\$0.00

## **Activity Description:**

Isaac Extension Activity: Allocation for St. John the Baptist's homeowner rehab program for Grant Agreement #14.

## **Location Description:**

St. John the Baptist Parish

## **Activity Progress Narrative:**

No APA necessary. Reduction in budget and obligation due to Amendment #11. Expenditures this quarter were for project delivery and rehabilitation costs.

#### **Accomplishments Performance Measures**

This Report Period Total Cumulative Actual Total / Expected Total





# of Housing Units	1	20/1
# of Singlefamily Units	1	20/1

		This Report Pe	riod	Cumula	ative Actual Tota	I / Expected	
	Low	Mod	Total	Low	Mod	Total	Low/Mod
# of Households	0	0	1	0/1	0/0	20/1	0.00
# Owner Households	0	0	1	0/1	0/0	20/1	0.00

## **Activity Locations**

No Activity Locations found.

## Other Funding Sources Budgeted - Detail No Other Match Funding Sources Found

#### **Other Funding Sources**

No Other Funding Sources Found Total Other Funding Sources



## Activity Title:

## 48USJB1125 - St. John Elevation LMI - 14 (Ext)

Activitiy Category:
Rehabilitation/reconstruction of residential structures
Project Number:
3061-R14 (Ext)
Projected Start Date:
04/01/2019
<b>Benefit Type:</b> Direct Benefit (Households)
National Objective:
Low/Mod

## Activity Status: Under Way Project Title: St. John The Baptist Allocation-R14 (Ext) Projected End Date: 09/30/2022 Completed Activity Actual End Date:

## Responsible Organization:

St. John the Baptist Parish

Overall	Apr 1 thru Jun 30, 2020	To Date
Total Projected Budget from All Sources	N/A	\$16,690.00
Total Budget	\$0.00	\$16,690.00
Total Obligated	\$0.00	\$16,690.00
Total Funds Drawdown	\$0.00	\$16,690.00
Program Funds Drawdown	\$0.00	\$16,690.00
Program Income Drawdown	\$0.00	\$0.00
Program Income Received	\$0.00	\$0.00
Total Funds Expended	\$0.00	\$16,690.00
St. John the Baptist Parish	\$0.00	\$16,690.00
Most Impacted and Distressed Expended	\$0.00	\$16,690.00
Match Contributed	\$0.00	\$0.00

## **Activity Description:**

Isaac Extension Activity: Allocation for St. John the Baptist Elevation Program through Grant Agreement #14 (LMI)

## **Location Description:**

St. John the Baptist Parish

## **Activity Progress Narrative:**

There were no expenditures this quarter.

	This Report Period	Cumulative Actual Total / Expected
	Total	Total
# of Housing Units	0	2/1



# of Singlefamily Units

0

## **Beneficiaries Performance Measures**

	т	his Report Per	iod	Cumula	tive Actual Tota	I / Expected	
	Low	Mod	Total	Low	Mod	Total	Low/Mod
# of Households	0	0	0	0/1	2/0	2/1	100.00
# Owner Households	0	0	0	0/1	2/0	2/1	100.00

## **Activity Locations**

No Activity Locations found.

## Other Funding Sources Budgeted - Detail No Other Match Funding Sources Found

#### **Other Funding Sources**

No Other Funding Sources Found Total Other Funding Sources



## **Activity Title:**

## 48USJB1126 - St. John Elevation UN -14 (Ext)

Activitiy Category:
Rehabilitation/reconstruction of residential structures
Project Number:
3061-R14 (Ext)
Projected Start Date:
04/01/2019
Benefit Type: Direct Benefit (Households)
National Objective:
Urgent Need

## Activity Status: Under Way Project Title: St. John The Baptist Allocation-R14 (Ext) Projected End Date: 09/30/2022 Completed Activity Actual End Date:

## Responsible Organization:

St. John the Baptist Parish

Overall	Apr 1 thru Jun 30, 2020	To Date
Total Projected Budget from All Sources	N/A	\$29,260.00
Total Budget	\$0.00	\$29,260.00
Total Obligated	\$0.00	\$29,260.00
Total Funds Drawdown	\$0.00	\$29,260.00
Program Funds Drawdown	\$0.00	\$29,260.00
Program Income Drawdown	\$0.00	\$0.00
Program Income Received	\$0.00	\$0.00
Total Funds Expended	\$0.00	\$29,260.00
St. John the Baptist Parish	\$0.00	\$29,260.00
Most Impacted and Distressed Expended	\$0.00	\$29,260.00
Match Contributed	\$0.00	\$0.00

## **Activity Description:**

Isaac Extension Activity: Allocation for St. John the Baptist Elevation Program through Grant #14 (UN)

## **Location Description:**

St. John the Baptist Parish

## Activity Progress Narrative:

There were no expenditures this quarter.

	This Report Period	Cumulative Actual Total / Expected		
	Total	Total		
# of Housing Units	0	3/1		



# of Singlefamily Units

0

## **Beneficiaries Performance Measures**

	Th	is Report Period		Cumulative Actual Total / Expected				
	Low	Mod	Total	Low	Mod	Total	Low/Mod	
# of Households	0	0	0	0/1	0/0	3/1	0.00	
# Owner Households	0	0	0	0/1	0/0	3/1	0.00	

## **Activity Locations**

No Activity Locations found.

## Other Funding Sources Budgeted - Detail No Other Match Funding Sources Found

#### **Other Funding Sources**

No Other Funding Sources Found Total Other Funding Sources



## **Activity Title:**

## 48USJB1504 - St. John Small Rental LMI - 14 (Ext)

Activitiy Category:	Activity Status:
Rehabilitation/reconstruction of residential structures	Completed
Project Number:	Project Title:
3061-R14 (Ext)	St. John The Baptist Allocation-R14 (Ext)
Projected Start Date:	Projected End Date:
04/01/2019	05/17/2019
Benefit Type:	Completed Activity Actual End Date:
Direct Benefit (Households)	05/17/2019
National Objective:	Responsible Organization:
Low/Mod	St. John the Baptist Parish

Overall	Apr 1 thru Jun 30, 2020	To Date
Total Projected Budget from All Sources	N/A	\$17,574.84
Total Budget	\$0.00	\$17,574.84
Total Obligated	\$0.00	\$17,574.84
Total Funds Drawdown	\$0.00	\$17,574.84
Program Funds Drawdown	\$0.00	\$17,574.84
Program Income Drawdown	\$0.00	\$0.00
Program Income Received	\$0.00	\$0.00
Total Funds Expended	\$0.00	\$17,574.84
St. John the Baptist Parish	\$0.00	\$17,574.84
Most Impacted and Distressed Expended	\$0.00	\$17,574.84
Match Contributed	\$0.00	\$0.00

## **Activity Description:**

Isaac Extension Activity: Allocation for St. John the Baptist Small Rental program through Grant Agreement #14.

#### **Location Description:**

St. John the Baptist Parish

## **Activity Progress Narrative:**

There were no expenditures this quarter.

	This Report Period	Cumulative Actual Total / Expected
	Total	Total
# of Housing Units	0	0/0



# of Multifamily Units	0	0/0
# of Singlefamily Units	0	0/0

		This Report Period			<b>Cumulative Actual Total / Expected</b>		
	Low	Mod	Total	Low	Mod	Total	Low/Mod
# of Households	0	0	0	0/0	0/0	0/0	0
# Renter Households	0	0	0	0/0	0/0	0/0	0

## **Activity Locations**

No Activity Locations found.

## Other Funding Sources Budgeted - Detail No Other Match Funding Sources Found

#### **Other Funding Sources**

No Other Funding Sources Found Total Other Funding Sources Amount

Community Development Systems Disaster Recovery Grant Reporting System (DRGR)



## **Grantee Activity Number:**

## Activity Title:

## 48USJB7005 - St. John Small Bus. GL LMI - 14 (Ext) 48USJB7005 - St. John Small Bus GL LMI - 14 (

#### Activitiy Category:

Econ. development or recovery activity that creates/retains **Project Number:** 

3061-R14 (Ext)

Projected Start Date: 04/01/2019

Benefit Type: Direct Benefit (Persons)

National Objective: Low/Mod

## Activity Status: Under Way Project Title: St. John The Baptist Allocation-R14 (Ext) Projected End Date: 09/30/2022 Completed Activity Actual End Date:

## Responsible Organization:

St. John the Baptist Parish

Overall	Apr 1 thru Jun 30, 2020	To Date
Total Projected Budget from All Sources	N/A	\$0.00
Total Budget	\$0.00	\$0.00
Total Obligated	\$0.00	\$0.00
Total Funds Drawdown	\$0.00	\$0.00
Program Funds Drawdown	\$0.00	\$0.00
Program Income Drawdown	\$0.00	\$0.00
Program Income Received	\$0.00	\$0.00
Total Funds Expended	\$0.00	\$0.00
St. John the Baptist Parish	\$0.00	\$0.00
Most Impacted and Distressed Expended	\$0.00	\$0.00
Match Contributed	\$0.00	\$0.00

## **Activity Description:**

Isaac Extension Activity: Small Business G&L allocation through grant agreement #15.

## **Location Description:**

St. John the Baptist Parish

## **Activity Progress Narrative:**

There were no expenditures this quarter.

## **Accomplishments Performance Measures**



	Thi	s Report Period		Cumulative	Actual Total / Ex	cpected	
	Low	Mod	Total	Low	Mod	Total	Low/Mod
# of Persons	0	0	0	0/0	0/0	0/0	0

## **Activity Locations**

No Activity Locations found.

## **Other Funding Sources Budgeted - Detail**

## No Other Match Funding Sources Found

#### **Other Funding Sources**

No Other Funding Sources Found Total Other Funding Sources



## 48USJB7006 - St. John Small Bus GL UN - 14 (E

48USJB7006 - St. John Small Bus. GL UN - 14 (Ext)

## Activitiy Category:

**Activity Title:** 

Econ. development or recovery activity that creates/retains **Project Number:** 

3061-R14 (Ext) **Projected Start Date:** 04/01/2019

Benefit Type: Direct Benefit (Persons)

National Objective: Urgent Need

## Activity Status: Under Way Project Title: St. John The Baptist Allocation-R14 (Ext) Projected End Date: 09/30/2022

Completed Activity Actual End Date:

Responsible Organization:

St. John the Baptist Parish

Overall	Apr 1 thru Jun 30, 2020	To Date
Total Projected Budget from All Sources	N/A	\$0.00
Total Budget	\$0.00	\$0.00
Total Obligated	\$0.00	\$0.00
Total Funds Drawdown	\$0.00	\$0.00
Program Funds Drawdown	\$0.00	\$0.00
Program Income Drawdown	\$0.00	\$0.00
Program Income Received	\$0.00	\$0.00
Total Funds Expended	\$0.00	\$0.00
St. John the Baptist Parish	\$0.00	\$0.00
Most Impacted and Distressed Expended	\$0.00	\$0.00
Match Contributed	\$0.00	\$0.00

## **Activity Description:**

Isaac Extension Activity: Small Business G&L allocation through grant agreement #14.

## **Location Description:**

St. John the Baptist Parish

## Activity Progress Narrative:

There were no expenditures this quarter.

## **Accomplishments Performance Measures**

**No Accomplishments Performance Measures** 

## 

	Thi	is Report Period		Cumulative	Actual Total / Ex	<b>kpected</b>	
	Low	Mod	Total	Low	Mod	Total	Low/Mod
# of Persons	0	0	0	0/0	0/0	0/0	0

## **Activity Locations**

No Activity Locations found.

## **Other Funding Sources Budgeted - Detail**

## No Other Match Funding Sources Found

Other Funding Sources No Other Funding Sources Found Total Other Funding Sources Amount

## Project # / 3062-R01 / Plaquemines Parish Allocation - R1

Grantee Activity Number:	38UPLQ1001 - Plaquemines - Admin - R1
Activity Title:	Plaquemines - Administration - R1

Activitiy Category:	Activity Status:
Administration	Under Way
Project Number:	Project Title:
3062-R01	Plaquemines Parish Allocation - R1
Projected Start Date:	Projected End Date:
05/01/2013	06/30/2020
Benefit Type: N/A	Completed Activity Actual End Date:
National Objective:	Responsible Organization:
N/A	Plaquemines Parish Government

Overall	Apr 1 thru Jun 30, 2020	To Date
Total Projected Budget from All Sources	N/A	\$284.50
Total Budget	\$0.00	\$284.50
Total Obligated	\$0.00	\$284.50
Total Funds Drawdown	\$0.00	\$284.50
Program Funds Drawdown	\$0.00	\$284.50
Program Income Drawdown	\$0.00	\$0.00
Program Income Received	\$0.00	\$0.00
Total Funds Expended	\$0.00	\$284.50
Plaquemines Parish Government	\$0.00	\$284.50
Most Impacted and Distressed Expended	\$0.00	\$284.50
Match Contributed	\$0.00	\$0.00



## **Activity Description:**

This activity is for overall parish administration of the Plaqemines Parish Isaac D-CDBG allocatioin

Location Description:

Across Plaquemines Parish

Activity Progress Narrative:

There were no expenditures this quarter.

## **Accomplishments Performance Measures**

**No Accomplishments Performance Measures** 

## **Beneficiaries Performance Measures**

No Beneficiaries Performance Measures found.

## **Activity Locations**

No Activity Locations found.

## Other Funding Sources Budgeted - Detail

## No Other Match Funding Sources Found

Other Funding Sources

No Other Funding Sources Found Total Other Funding Sources Amount

## Project # / 3062-R02 / Plaquemines Parish Allocation-R2

# Grantee Activity Number:38UPLQ1103 - HAP2 -LMI - PlaqueminesActivity Title:Plaquemines - HAP2 -LMI - 38PLQ1103

Activitiy Category: Rehabilitation/reconstruction of residential structures

Project Number: 3062-R02

Projected Start Date: 02/12/2014

Benefit Type: Direct Benefit (Households)

National Objective: Low/Mod Under Way **Project Title:** Plaquemines Parish Allocation-R2 **Projected End Date:** 06/30/2020 **Completed Activity Actual End Date:** 

**Responsible Organization:** Plaquemines Parish Government

**Activity Status:** 

Overall	Apr 1 thru Jun 30, 2020	To Date
Total Projected Budget from All Sources	N/A	\$358,715.50
Total Budget	\$0.00	\$358,715.50



Total Obligated	\$0.00	\$358,715.50
Total Funds Drawdown	\$0.00	\$358,715.50
Program Funds Drawdown	\$0.00	\$358,715.50
Program Income Drawdown	\$0.00	\$0.00
Program Income Received	\$0.00	\$0.00
Total Funds Expended	\$0.00	\$358,715.50
Plaquemines Parish Government	\$0.00	\$358,715.50
Most Impacted and Distressed Expended	\$0.00	\$358,715.50
Match Contributed	\$0.00	\$0.00

#### **Ancillary Activities**

Responsible Organization	Activity Type	Project #	Grantee Activity #	Activity Title	Program Income Account
Plaquemines Parish Government	Rehabilitation/reconstru ction of residential structures	3062-R03	38UPLQ1101 - HAP - LMI - Plaquemines	Plaquemines - HAP - LMI - 38UPLQ1101	General Account
Plaquemines Parish Government	Rehabilitation/reconstru ction of residential structures	3062-R03	38UPLQ1102 - HAP - UN - Plaquemines	Plaquemines - HAP - UN - 38UPLQ1102	General Account
Plaquemines Parish Government	Rehabilitation/reconstru ction of residential structures	3062-R02	38UPLQ1104 - HAP2 - UN - Plaquemines	Plaquemines - HAP2 - UN - 38UPLQ1104	General Account

## **Activity Description:**

This activity is for the Plaquemines Homeowner Assistance Program which will provide homeowner rehabilitation assistance to parish residents. These initial funds are for program development and initial applicant intake for LMI beneficiaries.

#### **Location Description:**

Throughout Plaquemines Parish, LA

## **Activity Progress Narrative:**

There were no expenditures this quarter.

## **Accomplishments Performance Measures**

	This Report Period	Cumulative Actual Total / Expected
	Total	Total
# of Housing Units	0	0/0
# of Singlefamily Units	0	0/0

## **Beneficiaries Performance Measures**

		This Report Period		Cumula	<b>Cumulative Actual Total / Expected</b>		
	Low	Mod	Total	Low	Mod	Total	Low/Mod
# of Households	0	0	0	0/0	0/0	0/0	0
# Owner Households	0	0	0	0/0	0/0	0/0	0

## **Activity Locations**

No Activity Locations found.

## **Other Funding Sources Budgeted - Detail**

No Other Match Funding Sources Found



No Other Funding Sources Found Total Other Funding Sources





Grantee Activity Number: Activity Title:

## 38UPLQ1104 - HAP2 - UN - Plaquemines Plaquemines - HAP2 - UN - 38UPLQ1104

#### Activitiy Category:

Rehabilitation/reconstruction of residential structures

#### **Project Number:**

3062-R02

Projected Start Date:

02/12/2014

Benefit Type: Direct Benefit (Households)

## National Objective:

Urgent Need

## Activity Status: Cancelled Project Title: Plaquemines Parish Allocation-R2 Projected End Date: 05/01/2018 Completed Activity Actual End Date:

## **Responsible Organization:**

Plaquemines Parish Government

Overall	Apr 1 thru Jun 30, 2020	To Date
Total Projected Budget from All Sources	N/A	\$0.00
Total Budget	\$0.00	\$0.00
Total Obligated	\$0.00	\$0.00
Total Funds Drawdown	\$0.00	\$0.00
Program Funds Drawdown	\$0.00	\$0.00
Program Income Drawdown	\$0.00	\$0.00
Program Income Received	\$0.00	\$0.00
Total Funds Expended	\$0.00	\$0.00
Plaquemines Parish Government	\$0.00	\$0.00
Most Impacted and Distressed Expended	\$0.00	\$0.00
Match Contributed	\$0.00	\$0.00

## **Activity Description:**

This activity is for the Plaquemines Homeowner Assistance Program which will provide homeowner rehabilitation assistance to parish residents. These initial funds are for program development and initial applicant intake for UN beneficiaries.

## **Location Description:**

Throughout Plaquemines Parish, LA

## **Activity Progress Narrative:**

There were no expenditures this quarter.

	This Report Period	<b>Cumulative Actual Total / Expected</b>
	Total	Total
# of Housing Units	0	0/0
# of Singlefamily Units	0	0/0



		This Report Period		Cumula	Cumulative Actual Total / Expected		
	Low	Mod	Total	Low	Mod	Total	Low/Mod
# of Households	0	0	0	0/0	0/0	0/0	0
# Owner Households	0	0	0	0/0	0/0	0/0	0

## **Activity Locations**

No Activity Locations found.

## **Other Funding Sources Budgeted - Detail**

## No Other Match Funding Sources Found

**Other Funding Sources** No Other Funding Sources Found **Total Other Funding Sources** 

Amount

#### 3062-R03 / Plaquemines Parish Allocation-R3 Project # /

Grantee Activity Number:	38UPLQ1101 - HAP - LMI - Plaquemines
Activity Title:	Plaquemines - HAP - LMI - 38UPLQ1101

#### **Activitiy Category:**

Rehabilitation/reconstruction of residential structures

**Project Number:** 3062-R03

**Projected Start Date:** 10/01/2014

**Benefit Type:** Direct Benefit (Households)

National Objective: Low/Mod

**Activity Status:** Under Way **Project Title:** Plaquemines Parish Allocation-R3 **Projected End Date:** 06/30/2020 **Completed Activity Actual End Date:** 

#### **Responsible Organization:**

**Plaquemines Parish Government** 

Overall	Apr 1 thru Jun 30, 2020	To Date
Total Projected Budget from All Sources	N/A	\$800,000.00
Total Budget	\$0.00	\$800,000.00
Total Obligated	\$0.00	\$800,000.00
Total Funds Drawdown	\$0.00	\$800,000.00
Program Funds Drawdown	\$0.00	\$800,000.00
Program Income Drawdown	\$0.00	\$0.00
Program Income Received	\$0.00	\$0.00
Total Funds Expended	\$0.00	\$564,285.50
Plaquemines Parish Government	\$0.00	\$564,285.50
Most Impacted and Distressed Expended	\$0.00	\$0.00



## **Activity Description:**

This activity is for the Plaquemines Homeowner Assistance Program which will provide homeowner rehabilitation assistance to parish residents. These initial funds are for program development and initial applicant intake for LMI beneficiaries. These funds were approved under Partial Action Plan 3.

#### **Location Description:**

Throughout Plaquemines Parish, LA

#### **Activity Progress Narrative:**

There were no expenditures this quarter.

#### **Accomplishments Performance Measures**

	This Report Period	Cumulative Actual Total / Expected
	Total	Total
# of Properties	0	0/0
	This Report Period	Cumulative Actual Total / Expected
	Total	Total
# of Housing Units	0	0/0
# of Singlefamily Units	0	0/0

## **Beneficiaries Performance Measures**

		This Report Period		Cumula	Cumulative Actual Total / Expected			
	Low	Mod	Total	Low	Mod	Total	Low/Mod	
# of Households	0	0	0	0/0	0/0	0/0	0	
# Owner Households	0	0	0	0/0	0/0	0/0	0	

## **Activity Locations**

No Activity Locations found.

## **Other Funding Sources Budgeted - Detail**

## No Other Match Funding Sources Found

#### **Other Funding Sources**

No Other Funding Sources Found Total Other Funding Sources



Grantee Activity Number: Activity Title:

## 38UPLQ1102 - HAP - UN - Plaquemines Plaquemines - HAP - UN - 38UPLQ1102

#### Activitiy Category:

Rehabilitation/reconstruction of residential structures

#### Project Number:

3062-R03

Projected Start Date:

10/01/2014 Benefit Type:

Direct Benefit (Households)

## National Objective:

Urgent Need

## Activity Status: Under Way Project Title: Plaquemines Parish Allocation-R3 Projected End Date: 06/30/2020 Completed Activity Actual End Date:

## Responsible Organization:

Plaquemines Parish Government

Overall	Apr 1 thru Jun 30, 2020	To Date
Total Projected Budget from All Sources	N/A	\$0.00
Total Budget	\$0.00	\$0.00
Total Obligated	\$0.00	\$0.00
Total Funds Drawdown	\$0.00	\$0.00
Program Funds Drawdown	\$0.00	\$0.00
Program Income Drawdown	\$0.00	\$0.00
Program Income Received	\$0.00	\$0.00
Total Funds Expended	(\$235,714.50)	\$0.00
Plaquemines Parish Government	(\$235,714.50)	\$0.00
Most Impacted and Distressed Expended	\$0.00	\$0.00
Match Contributed	\$0.00	\$0.00

## **Activity Description:**

This activity is for the Plaquemines Homeowner Assistance Program which will provide homeowner rehabilitation assistance to parish residents. These initial funds are for program development and initial applicant intake for Urgent Need beneficiaries. These funds were approved under Partial Action Plan 3.

## **Location Description:**

Throughout Plaquemines Parish

## Activity Progress Narrative:

There were no expenditures in this activity this quarter. Quarterly numbers were entered to reconcile the "To Date" expended numbers in the QPR.

	This Report Period	Cumulative Actual Total / Expected
	Total	Total
# of Properties	0	0/0



	This Report Period	<b>Cumulative Actual Total / Expected</b>
	Total	Total
# of Housing Units	0	0/0
# of Singlefamily Units	0	0/0

		This Report Period		Cumula	Cumulative Actual Total / Expected			
	Low	Mod	Total	Low	Mod	Total	Low/Mod	
# of Households	0	0	0	0/0	0/0	0/0	0	
# Owner Households	0	0	0	0/0	0/0	0/0	0	

## **Activity Locations**

No Activity Locations found.

## **Other Funding Sources Budgeted - Detail**

## No Other Match Funding Sources Found

Other Funding Sources No Other Funding Sources Found

Total Other Funding Sources

Amount

## Project # / 3062-R06 / Plaquemines Parish Allocation - R6

Grantee Activity Number:	38UPLQ1120 - HAP - LMI - Plaquemines
Activity Title:	Plaquemines - HAP - LMI - 38PLQ1120

#### Activitiy Category:

Rehabilitation/reconstruction of residential structures

Project Number: 3062-R06 Projected Start Date:

02/12/2014

Benefit Type: Direct Benefit (Households)

National Objective: Low/Mod

#### Activity Status:

Under Way **Project Title:** Plaquemines Parish Allocation - R6 **Projected End Date:** 06/30/2020 **Completed Activity Actual End Date:** 

Responsible Organization:

Plaquemines Parish Government

Overall	Apr 1 thru Jun 30, 2020	To Date
Total Projected Budget from All Sources	N/A	\$1,010,003.86
Total Budget	\$0.00	\$1,010,003.86
Total Obligated	\$0.00	\$1,010,003.86
Total Funds Drawdown	\$0.00	\$1,010,003.86
Program Funds Drawdown	\$0.00	\$1,010,003.86
Program Income Drawdown	\$0.00	\$0.00



Program Income Received	\$0.00	\$0.00
Total Funds Expended	\$0.00	\$1,010,003.86
Plaquemines Parish Government	\$0.00	\$1,010,003.86
Most Impacted and Distressed Expended	\$0.00	\$1,010,003.86
Match Contributed	\$0.00	\$0.00

## **Activity Description:**

This activity is for the Plaquemines Homeowner Assistance Program which will provide homeowner rehabilitation assistance to parish residents. These initial funds are for program development and initial applicant intake for LMI beneficiaries.

## **Location Description:**

Throughout Plaquemines Parish, LA

## **Activity Progress Narrative:**

There were no expenditures this quarter.

## **Accomplishments Performance Measures**

	This Report Period	Cumulative Actual Total / Expected
	Total	Total
# of Housing Units	0	0/0
# of Singlefamily Units	0	0/0

## **Beneficiaries Performance Measures**

		This Report Period		Cumula	Cumulative Actual Total / Expected			
	Low	Mod	Total	Low	Mod	Total	Low/Mod	
# of Households	0	0	0	0/0	0/0	0/0	0	
# Owner Households	0	0	0	0/0	0/0	0/0	0	

## **Activity Locations**

No Activity Locations found.

## Other Funding Sources Budgeted - Detail No Other Match Funding Sources Found

Other Funding Sources No Other Funding Sources Found Total Other Funding Sources Amount

# Project # / 3062-R07 / Plaquemines Parish Allocation-R7

Grantee Activity Number:	38UPLQ1105 - Elev Cost Share - UN - Plaquemines
Activity Title:	Plaquemines - Elev Cost Share - UN - 38UPLQ1105

## Activitiy Category: Rehabilitation/reconstruction of residential structures Project Number: 3062-R07 Projected Start Date:

## Activity Status: Under Way Project Title: Plaquemines Parish Allocation-R7 Projected End Date:



#### 08/14/2015

**Benefit Type:** Direct Benefit (Households)

## National Objective:

Urgent Need

#### 09/30/2020

**Completed Activity Actual End Date:** 

## **Responsible Organization:**

Plaquemines Parish Government

Overall	Apr 1 thru Jun 30, 2020	To Date
Total Projected Budget from All Sources	N/A	\$860,934.03
Total Budget	\$0.00	\$860,934.03
Total Obligated	\$0.00	\$860,934.03
Total Funds Drawdown	\$0.00	\$860,934.03
Program Funds Drawdown	\$0.00	\$860,934.03
Program Income Drawdown	\$0.00	\$0.00
Program Income Received	\$0.00	\$0.00
Total Funds Expended	\$0.00	\$860,934.03
Plaquemines Parish Government	\$0.00	\$860,934.03
Most Impacted and Distressed Expended	\$0.00	\$860,934.03
Match Contributed	\$0.00	\$0.00

### **Ancillary Activities**

Responsible Organization	Activity Type	Project #	Grantee Activity #	Activity Title	Program Income Account
Plaquemines Parish Government	Rehabilitation/reconstru ction of residential structures	3062-R07	38UPLQ1106 - Elev Cost Share - LMI - Plaquemines	Plaquemines - Elev Cost Share - LMI - 38UPLQ1106	General Account

#### **Activity Description:**

The Housing Elevation/HMGP Non-Federal Match Program is a voluntary elevation program, implemented and administered in conjunction with homeowner elevation activities conducted in accordance with the parish's FEMA-funded Hazard Mitigation Grant Program (HMGP) for those homes located in flood-prone areas throughout the parish.

## **Location Description:**

Throughout Plaquemines Parish, LA

## **Activity Progress Narrative:**

There were no expenditures this quarter.

	This Report Period	Cumulative Actual Total / Expected			
	Total	Total			
# of Housing Units	0	3/0			
# of Singlefamily Units	0	3/0			





		This Report Period			Cumulative Actual Total / Expected		
	Low	Mod	Total	Low	Mod	Total	Low/Mod
# of Households	0	0	0	0/0	4/0	7/0	57.14
# Owner Households	0	0	0	0/0	4/0	7/0	57.14

## **Activity Locations**

No Activity Locations found.

## **Other Funding Sources Budgeted - Detail**

## No Other Match Funding Sources Found

Other Funding Sources No Other Funding Sources Found Total Other Funding Sources



### **Grantee Activity Number:**

# Activity Title:

#### Activitiy Category:

# Rehabilitation/reconstruction of residential structures

Project Number: 3062-R07

**Projected Start Date:** 08/14/2015

Benefit Type: Direct Benefit (Households)

#### National Objective: Low/Mod

# 38UPLQ1106 - Elev Cost Share - LMI -Plaquemines Plaquemines - Elev Cost Share - LMI -38UPLQ1106

## Activity Status: Under Way Project Title: Plaquemines Parish Allocation-R7 Projected End Date: 09/30/2020 Completed Activity Actual End Date:

#### **Responsible Organization:**

Plaquemines Parish Government

Overall	Apr 1 thru Jun 30, 2020	To Date
Total Projected Budget from All Sources	N/A	\$126,903.47
Total Budget	\$0.00	\$126,903.47
Total Obligated	\$0.00	\$126,903.47
Total Funds Drawdown	\$0.00	\$126,903.47
Program Funds Drawdown	\$0.00	\$126,903.47
Program Income Drawdown	\$0.00	\$0.00
Program Income Received	\$0.00	\$0.00
Total Funds Expended	\$0.00	\$126,903.47
Plaquemines Parish Government	\$0.00	\$126,903.47
Most Impacted and Distressed Expended	\$0.00	\$126,903.47
Match Contributed	\$0.00	\$0.00

### **Activity Description:**

The Housing Elevation/HMGP Non-Federal Match Program is a voluntary elevation program, implemented and administered in conjunction with homeowner elevation activities conducted in accordance with the parish's FEMA-funded Hazard Mitigation Grant Program (HMGP) for those homes located in flood-prone areas throughout the parish.

### **Location Description:**

Throughout Plaquemines Parish, LA

#### **Activity Progress Narrative:**

There were no expenditures this quarter.

### **Accomplishments Performance Measures**

This Report Period Total Cumulative Actual Total / Expected Total





# of Housing Units	0	0/0
# of Singlefamily Units	0	0/0

	This Report Period			Cumula	Cumulative Actual Total / Expected		
	Low	Mod	Total	Low	Mod	Total	Low/Mod
# of Households	0	0	0	0/0	0/0	0/0	0
# Owner Households	0	0	0	0/0	0/0	0/0	0

#### **Activity Locations**

No Activity Locations found.

# Other Funding Sources Budgeted - Detail

#### No Other Match Funding Sources Found

Other Funding Sources

No Other Funding Sources Found Total Other Funding Sources Amount

# Project # / 3062-R09 / Plaquemines Parish Allocation-R9

Grantee Activity Number:	38UPLQ1107 - HAP3 - LMI - Plaquemines
Activity Title:	Plaquemines - HAP3 - LMI - 38UPLQ1107

Activitiy Category: Rehabilitation/reconstruction of residential structures Project Number: 3062-R09 Projected Start Date: 10/01/2014 Benefit Type: Direct Benefit (Households)

National Objective: Low/Mod

#### Activity Status:

Under Way **Project Title:** Plaquemines Parish Allocation-R9 **Projected End Date:** 06/30/2020 **Completed Activity Actual End Date:** 

**Responsible Organization:** Plaquemines Parish Government

Overall	Apr 1 thru Jun 30, 2020	To Date
Total Projected Budget from All Sources	N/A	\$1,959,996.14
Total Budget	\$0.00	\$1,959,996.14
Total Obligated	\$0.00	\$1,959,996.14
Total Funds Drawdown	\$0.00	\$1,959,996.14
Program Funds Drawdown	\$0.00	\$1,959,996.14
Program Income Drawdown	\$0.00	\$0.00
Program Income Received	\$0.00	\$0.00
Total Funds Expended	\$0.00	\$1,959,996.14



Plaquemines Parish Government	\$0.00	\$1,959,996.14
Most Impacted and Distressed Expended	\$0.00	\$1,959,996.14
Match Contributed	\$0.00	\$0.00

#### **Activity Description:**

This activity is for the Plaquemines Homeowner Assistance Program which will provide homeowner rehabilitation assistance to parish residents.

#### **Location Description:**

Throughout Plaquemines Parish, LA

#### **Activity Progress Narrative:**

There were no expenditures this quarter.

## **Accomplishments Performance Measures**

	This Report Period	Cumulative Actual Total / Expected
	Total	Total
# of Properties	0	4/0
	This Report Period	Cumulative Actual Total / Expected
	Total	Total
# of Housing Units	0	8/0
# of Singlefamily Units	0	8/0

#### **Beneficiaries Performance Measures**

	This Report Period			Cumula	<b>Cumulative Actual Total / Expected</b>		
	Low	Mod	Total	Low	Mod	Total	Low/Mod
# of Households	0	0	0	8/0	0/0	8/0	100.00
# Owner Households	0	0	0	8/0	0/0	8/0	100.00

### **Activity Locations**

No Activity Locations found.

# Other Funding Sources Budgeted - Detail No Other Match Funding Sources Found

#### **Other Funding Sources**

No Other Funding Sources Found Total Other Funding Sources



**Grantee Activity Number: Activity Title:** 

# 38UPLQ1108 - HAP3 - UN - Plaquemines Plaquemines - HAP3 - UN - 38UPLQ1108

#### **Activitiy Category:**

Rehabilitation/reconstruction of residential structures

#### **Project Number:**

3062-R09

**Projected Start Date:** 

10/01/2014 Benefit Type:

Direct Benefit (Households)

# National Objective:

Urgent Need

## **Activity Status:** Under Way **Project Title:** Plaquemines Parish Allocation-R9 **Projected End Date:** 06/30/2020 **Completed Activity Actual End Date:**

# **Responsible Organization:**

Plaquemines Parish Government

Overall	Apr 1 thru Jun 30, 2020	To Date
Total Projected Budget from All Sources	N/A	\$0.00
Total Budget	\$0.00	\$0.00
Total Obligated	\$0.00	\$0.00
Total Funds Drawdown	\$0.00	\$0.00
Program Funds Drawdown	\$0.00	\$0.00
Program Income Drawdown	\$0.00	\$0.00
Program Income Received	\$0.00	\$0.00
Total Funds Expended	\$0.00	\$0.00
Plaquemines Parish Government	\$0.00	\$0.00
Most Impacted and Distressed Expended	\$0.00	\$0.00
Match Contributed	\$0.00	\$0.00

# **Activity Description:**

This activity is for the Plaquemines Homeowner Assistance Program which will provide homeowner rehabilitation assistance to parish residents.

# **Location Description:**

Throughout Plaquemines Parish, LA

# **Activity Progress Narrative:**

There were no expenditures this quarter.

	This Report Period	<b>Cumulative Actual Total / Expected</b>
	Total	Total
# of Properties	0	0/0
	This Report Period	Cumulative Actual Total / Expected
	Total	Total



# of Housing Units	0	0/0
# of Singlefamily Units	0	0/0

	This Report Period			Cumula	Cumulative Actual Total / Expected		
	Low	Mod	Total	Low	Mod	Total	Low/Mod
# of Households	0	0	0	0/0	0/0	0/0	0
# Owner Households	0	0	0	0/0	0/0	0/0	0

#### **Activity Locations**

No Activity Locations found.

# Other Funding Sources Budgeted - Detail

#### No Other Match Funding Sources Found

Other Funding Sources

No Other Funding Sources Found Total Other Funding Sources Amount

# Project # / 3062-R12 / Plaquemines Parish Allocation-R12

Grantee Activity Number:	38UPLQ1109 - HAP4 - LMI - Plaquemines
Activity Title:	Plaquemines - HAP4 - LMI - 38UPLQ1109

Activitiy Category: Rehabilitation/reconstruction of residential structures Project Number: 3062-R12 Projected Start Date: 10/01/2014 Benefit Type: Direct Benefit (Households)

National Objective: Low/Mod

#### Activity Status:

Under Way **Project Title:** Plaquemines Parish Allocation-R12 **Projected End Date:** 06/30/2020 **Completed Activity Actual End Date:** 

Responsible Organization:

Plaquemines Parish Government

Overall	Apr 1 thru Jun 30, 2020	To Date
Total Projected Budget from All Sources	N/A	\$3,242,329.80
Total Budget	\$0.00	\$3,242,329.80
Total Obligated	\$0.00	\$3,242,329.80
Total Funds Drawdown	\$0.00	\$3,242,329.80
Program Funds Drawdown	\$0.00	\$3,242,329.80
Program Income Drawdown	\$0.00	\$0.00
Program Income Received	\$0.00	\$0.00
Total Funds Expended	\$0.00	\$3,242,329.80



Plaquemines Parish Government	\$0.00	\$3,242,329.80
Most Impacted and Distressed Expended	\$0.00	\$3,242,329.80
Match Contributed	\$0.00	\$0.00

#### **Activity Description:**

This activity is for the Plaquemines Homeowner Assistance Program which will provide homeowner rehabilitation assistance to parish residents.

#### **Location Description:**

Throughout Plaquemines Parish, LA

#### **Activity Progress Narrative:**

There were no expenditures this quarter.

#### **Accomplishments Performance Measures**

	This Report Period	Cumulative Actual Total / Expected
	Total	Total
# of Housing Units	0	6/0
# of Singlefamily Units	0	6/0

#### **Beneficiaries Performance Measures**

	This	This Report Period		Cumulative Actual Total / Expected			
	Low	Mod	Total	Low	Mod	Total	Low/Mod
# of Households	0	0	0	6/0	2/0	8/0	100.00
# Owner Households	0	0	0	6/0	2/0	8/0	100.00

## **Activity Locations**

No Activity Locations found.

# Other Funding Sources Budgeted - Detail No Other Match Funding Sources Found

#### **Other Funding Sources**

No Other Funding Sources Found Total Other Funding Sources



**Grantee Activity Number: Activity Title:** 

# 38UPLQ1110 - HAP4 - UN - Plaquemines Plaquemines - HAP4 - UN - 38UPLQ1110

#### **Activitiy Category:**

Rehabilitation/reconstruction of residential structures

#### **Project Number:**

3062-R12

**Projected Start Date:** 

10/01/2014 Benefit Type:

Direct Benefit (Households)

# National Objective:

Urgent Need

## **Activity Status:**

Under Way **Project Title:** Plaquemines Parish Allocation-R12 **Projected End Date:** 06/30/2020 **Completed Activity Actual End Date:** 

#### **Responsible Organization:**

Plaquemines Parish Government

Overall	Apr 1 thru Jun 30, 2020	To Date
Total Projected Budget from All Sources	N/A	\$0.00
Total Budget	\$0.00	\$0.00
Total Obligated	\$0.00	\$0.00
Total Funds Drawdown	\$0.00	\$0.00
Program Funds Drawdown	\$0.00	\$0.00
Program Income Drawdown	\$0.00	\$0.00
Program Income Received	\$0.00	\$0.00
Total Funds Expended	\$0.00	\$0.00
Plaquemines Parish Government	\$0.00	\$0.00
Most Impacted and Distressed Expended	\$0.00	\$0.00
Match Contributed	\$0.00	\$0.00

### **Activity Description:**

This activity is for the Plaquemines Homeowner Assistance Program which will provide homeowner rehabilitation assistance to parish residents.

#### **Location Description:**

Throughout Plaquemines Parish, LA

#### **Activity Progress Narrative:**

There were no expenditures this quarter.

	This Report Period	<b>Cumulative Actual Total / Expected</b>
	Total	Total
# of Housing Units	0	0/0
# of Singlefamily Units	0	0/0



	This Report Period		Cumula	Cumulative Actual Total / Expected			
	Low	Mod	Total	Low	Mod	Total	Low/Mod
# of Households	0	0	0	0/0	0/0	0/0	0
# Owner Households	0	0	0	0/0	0/0	0/0	0

## **Activity Locations**

No Activity Locations found.

# **Other Funding Sources Budgeted - Detail**

#### No Other Match Funding Sources Found

Other Funding Sources No Other Funding Sources Found

Total Other Funding Sources



Rehabilitation/reconstruction of residential structures

**Grantee Activity Number:** 

08/14/2015

3062-R12

Benefit Type: Direct Benefit (Households)

National Objective: Urgent Need

**Activity Title:** 

**Activitiy Category:** 

**Project Number:** 

#### 38UPLQ1114 - Elev Cost Share - UN - Plaquemines

### Plaquemines - Elev Cost Share - UN - 38UPLQ1114

Activity Status: Under Way Project Title: Plaquemines Parish Allocation-R12 Projected End Date: 09/30/2020 Completed Activity Actual End Date:

#### **Responsible Organization:**

Plaquemines Parish Government

Overall	Apr 1 thru Jun 30, 2020	To Date
Total Projected Budget from All Sources	N/A	\$487,656.30
Total Budget	\$0.00	\$487,656.30
Total Obligated	\$0.00	\$487,656.30
Total Funds Drawdown	\$0.00	\$487,656.30
Program Funds Drawdown	\$0.00	\$487,656.30
Program Income Drawdown	\$0.00	\$0.00
Program Income Received	\$0.00	\$0.00
Total Funds Expended	\$0.00	\$487,656.30
Plaquemines Parish Government	\$0.00	\$487,656.30
Most Impacted and Distressed Expended	\$0.00	\$487,656.30
Match Contributed	\$0.00	\$0.00

#### **Activity Description:**

The Housing Elevation/HMGP Non-Federal Match Program is a voluntary elevation program, implemented and administered in conjunction with homeowner elevation activities conducted in accordance with the parish's FEMA-funded Hazard Mitigation Grant Program (HMGP) for those homes located in flood-prone areas throughout the parish.

#### **Location Description:**

Throughout Plaquemines Parish, LA

#### **Activity Progress Narrative:**

There were no expenditures this quarter.

#### **Accomplishments Performance Measures**

This Report Period Total Cumulative Actual Total / Expected Total



# of Housing Units	0	0/0
# of Singlefamily Units	0	0/0

	This Report Period		Cumula	Cumulative Actual Total / Expected			
	Low	Mod	Total	Low	Mod	Total	Low/Mod
# of Households	0	0	0	0/0	0/0	0/0	0
# Owner Households	0	0	0	0/0	0/0	0/0	0

#### **Activity Locations**

No Activity Locations found.

# Other Funding Sources Budgeted - Detail

#### No Other Match Funding Sources Found

Other Funding Sources

National Objective:

Low/Mod

No Other Funding Sources Found Total Other Funding Sources Amount

# Project # / 3062-R13 / Plaquemines Parish Allocation-R13

Grantee Activity Number:	38UPLQ1111 - HAP5 - LMI - Plaquemines
Activity Title:	Plaquemines - HAP5 - LMI - 38UPLQ1111

Activitiy Category: Rehabilitation/reconstruction of residential structures Project Number: 3062-R13 Projected Start Date: 02/13/2017 Benefit Type: Direct Benefit (Households)

Under Way **Project Title:** Plaquemines Parish Allocation-R13 **Projected End Date:** 06/30/2020 **Completed Activity Actual End Date:** 

**Responsible Organization:** Plaquemines Parish Government

**Activity Status:** 

Overall	Apr 1 thru Jun 30, 2020	To Date
Total Projected Budget from All Sources	N/A	\$0.00
Total Budget	\$0.00	\$0.00
Total Obligated	\$0.00	\$0.00
Total Funds Drawdown	\$0.00	\$0.00
Program Funds Drawdown	\$0.00	\$0.00
Program Income Drawdown	\$0.00	\$0.00
Program Income Received	\$0.00	\$0.00
Total Funds Expended	\$0.00	\$0.00



Plaquemines Parish Government	\$0.00	\$0.00
Most Impacted and Distressed Expended	\$0.00	\$0.00
Match Contributed	\$0.00	\$0.00

#### **Activity Description:**

This activity is for the Plaquemines Homeowner Assistance Program which will provide homeowner rehabilitation assistance to parish residents.

#### **Location Description:**

Throughout Plaquemines Parish, LA

#### **Activity Progress Narrative:**

There were no expenditures this quarter.

### **Accomplishments Performance Measures**

	This Report Period	Cumulative Actual Total / Expected
	Total	Total
# of Housing Units	0	0/0
# of Singlefamily Units	0	0/0

#### **Beneficiaries Performance Measures**

	٦	This Report Period		Cumula	Cumulative Actual Total / Expected			
	Low	Mod	Total	Low	Mod	Total	Low/Mod	
# of Households	0	0	0	0/0	0/0	0/0	0	
# Owner Households	0	0	0	0/0	0/0	0/0	0	

## **Activity Locations**

No Activity Locations found.

# Other Funding Sources Budgeted - Detail No Other Match Funding Sources Found

#### **Other Funding Sources**

No Other Funding Sources Found Total Other Funding Sources



### **Grantee Activity Number:**

# Activity Title:

#### Activitiy Category:

# Rehabilitation/reconstruction of residential structures

Project Number: 3062-R13

Projected Start Date: 02/13/2017

Benefit Type: Direct Benefit (Households)

#### National Objective: Low/Mod

# 38UPLQ1112 - Elev Cost Share - LMI -Plaquemines Plaquemines - Elev Cost Share - LMI -38UPLQ1112

## Activity Status: Under Way Project Title: Plaquemines Parish Allocation-R13 Projected End Date: 06/30/2020 Completed Activity Actual End Date:

#### **Responsible Organization:**

Plaquemines Parish Government

Overall	Apr 1 thru Jun 30, 2020	To Date
Total Projected Budget from All Sources	N/A	\$22,062.50
Total Budget	\$0.00	\$22,062.50
Total Obligated	\$0.00	\$22,062.50
Total Funds Drawdown	\$0.00	\$22,062.50
Program Funds Drawdown	\$0.00	\$22,062.50
Program Income Drawdown	\$0.00	\$0.00
Program Income Received	\$0.00	\$0.00
Total Funds Expended	\$0.00	\$22,062.50
Plaquemines Parish Government	\$0.00	\$22,062.50
Most Impacted and Distressed Expended	\$0.00	\$22,062.50
Match Contributed	\$0.00	\$0.00

### **Activity Description:**

The Housing Elevation/HMGP Non-Federal Match Program is a voluntary elevation program, implemented and administered in conjunction with homeowner elevation activities conducted in accordance with the parish's FEMA-funded Hazard Mitigation Grant Program (HMGP) for those homes located in flood-prone areas throughout the parish.

### **Location Description:**

Throughout Plaquemines Parish, LA

#### **Activity Progress Narrative:**

There were no expenditures this quarter.

### **Accomplishments Performance Measures**

This Report Period Total Cumulative Actual Total / Expected Total





# of Housing Units	0	0/0
# of Singlefamily Units	0	0/0

	This Report Period		Cumula	<b>Cumulative Actual Total / Expected</b>			
	Low	Mod	Total	Low	Mod	Total	Low/Mod
# of Households	0	0	0	0/0	0/0	0/0	0
# Owner Households	0	0	0	0/0	0/0	0/0	0

#### **Activity Locations**

No Activity Locations found.

# Other Funding Sources Budgeted - Detail No Other Match Funding Sources Found

#### **Other Funding Sources**

No Other Funding Sources Found Total Other Funding Sources Amount

Community Development Systems Disaster Recovery Grant Reporting System (DRGR)



# **Activity Title:**

# Plaquemines - Elev Cost Share - UN - 38UPLQ1113

Activitiy Category:	Activity Status:
Rehabilitation/reconstruction of residential structures	Under Way
Project Number:	Project Title:
3062-R13	Plaquemines Parish Allocation-R13
Projected Start Date:	Projected End Date:
02/13/2017	06/30/2020
<b>Benefit Type:</b> Direct Benefit (Households)	Completed Activity Actual End Date:
National Objective:	Responsible Organization:
Urgent Need	Plaquemines Parish Government

Overall	Apr 1 thru Jun 30, 2020	To Date
Total Projected Budget from All Sources	N/A	\$6,758.48
Total Budget	\$0.00	\$6,758.48
Total Obligated	\$0.00	\$6,758.48
Total Funds Drawdown	\$0.00	\$6,758.48
Program Funds Drawdown	\$0.00	\$6,758.48
Program Income Drawdown	\$0.00	\$0.00
Program Income Received	\$0.00	\$0.00
Total Funds Expended	\$0.00	\$6,758.48
Plaquemines Parish Government	\$0.00	\$6,758.48
Most Impacted and Distressed Expended	\$0.00	\$6,758.48
Match Contributed	\$0.00	\$0.00

#### **Activity Description:**

The Housing Elevation/HMGP Non-Federal Match Program is a voluntary elevation program, implemented and administered in conjunction with homeowner elevation activities conducted in accordance with the parish's FEMA-funded Hazard Mitigation Grant Program (HMGP) for those homes located in flood-prone areas throughout the parish.

### **Location Description:**

Throughout Plaquemines Parish, LA

#### **Activity Progress Narrative:**

There were no expenditures this quarter.

#### **Accomplishments Performance Measures**

This Report Period Total Cumulative Actual Total / Expected Total





# of Housing Units	0	0/0
# of Singlefamily Units	0	0/0

	This Report Period		Cumula	Cumulative Actual Total / Expected			
	Low	Mod	Total	Low	Mod	Total	Low/Mod
# of Households	0	0	0	0/0	0/0	0/0	0
# Owner Households	0	0	0	0/0	0/0	0/0	0

#### **Activity Locations**

No Activity Locations found.

# Other Funding Sources Budgeted - Detail

#### No Other Match Funding Sources Found

**Other Funding Sources** 

No Other Funding Sources Found Total Other Funding Sources Amount

# Project # / 3062-R14 / Plaquemines Parish Allocation-R14

Grantee Activity Number:	38UPLQ1115 - Plaquemines HAP LMI - 14
Activity Title:	38UPLQ1115 - Plaquemines HAP LMI - 14

Activitiy Category: Rehabilitation/reconstruction of residential structures Project Number: 3062-R14 Projected Start Date: 01/01/2017 Benefit Type: Direct Benefit (Households) National Objective:

#### Under Way **Project Title:** Plaquemines Parish Allocation-R14 **Projected End Date:**

**Activity Status:** 

09/30/2020 Completed Activity Actual End Date:

**Responsible Organization:** Plaquemines Parish Government

Overall	Apr 1 thru Jun 30, 2020	To Date
Total Projected Budget from All Sources	N/A	\$2,979,675.82
Total Budget	\$0.00	\$2,979,675.82
Total Obligated	\$0.00	\$2,979,675.82
Total Funds Drawdown	\$0.00	\$2,979,675.82
Program Funds Drawdown	\$0.00	\$2,979,675.82
Program Income Drawdown	\$0.00	\$0.00
Program Income Received	\$0.00	\$0.00
Total Funds Expended	\$0.00	\$2,979,675.82



Low/Mod

Plaquemines Parish Government	\$0.00	\$2,979,675.82
Most Impacted and Distressed Expended	\$0.00	\$2,979,675.82
Match Contributed	\$0.00	\$0.00

#### **Activity Description:**

Allocation for Plaquemines Parish Homeowner Assistance Program through Grant Agreement #14.

#### **Location Description:**

Plaquemines Parish

#### **Activity Progress Narrative:**

There were no expenditures this quarter.

#### **Accomplishments Performance Measures**

	This Report Period	Cumulative Actual Total / Expected
	Total	Total
# of Housing Units	0	6/1
# of Singlefamily Units	0	6/1

#### **Beneficiaries Performance Measures**

	Th	This Report Period		Cumulative Actual Total / Expected			
	Low	Mod	Total	Low	Mod	Total	Low/Mod
# of Households	0	0	0	6/1	0/0	6/1	100.00
# Owner Households	0	0	0	6/1	0/0	6/1	100.00

## **Activity Locations**

No Activity Locations found.

# **Other Funding Sources Budgeted - Detail**

### No Other Match Funding Sources Found

#### **Other Funding Sources**

No Other Funding Sources Found Total Other Funding Sources



# Activity Title:

# Plaquemines - Elev Cost Share - UN - 38UPLQ1120

Activitiy Category:	Activity Status:
Rehabilitation/reconstruction of residential structures	Under Way
Project Number:	Project Title:
3062-R14	Plaquemines Parish Allocation-R14
Projected Start Date:	Projected End Date:
08/14/2015	09/30/2020
<b>Benefit Type:</b> Direct Benefit (Households)	Completed Activity Actual End Date:
National Objective:	Responsible Organization:
Urgent Need	Plaquemines Parish Government

Overall	Apr 1 thru Jun 30, 2020	To Date
Total Projected Budget from All Sources	N/A	\$255,568.28
Total Budget	\$0.00	\$255,568.28
Total Obligated	\$0.00	\$255,568.28
Total Funds Drawdown	\$0.00	\$255,568.28
Program Funds Drawdown	\$0.00	\$255,568.28
Program Income Drawdown	\$0.00	\$0.00
Program Income Received	\$0.00	\$0.00
Total Funds Expended	\$0.00	\$255,568.28
Plaquemines Parish Government	\$0.00	\$255,568.28
Most Impacted and Distressed Expended	\$0.00	\$255,568.28
Match Contributed	\$0.00	\$0.00

### **Activity Description:**

The Housing Elevation/HMGP Non-Federal Match Program is a voluntary elevation program, implemented and administered in conjunction with homeowner elevation activities conducted in accordance with the parish's FEMA-funded Hazard Mitigation Grant Program (HMGP) for those homes located in flood-prone areas throughout the parish.

# **Location Description:**

Throughout Plaquemines Parish, LA

### **Activity Progress Narrative:**

There were no expenditures this quarter.

# **Accomplishments Performance Measures**

This Report Period Total Cumulative Actual Total / Expected Total



# 38UPLQ1120 - Elev Cost Share - UN - Plaquemines

# of Housing Units	0	0/0
# of Singlefamily Units	0	0/0

	T	This Report Period		Cumulat	Cumulative Actual Total / Expected		
	Low	Mod	Total	Low	Mod	Total	Low/Mod
# of Households	0	0	0	0/0	0/0	0/0	0
# Owner Households	0	0	0	0/0	0/0	0/0	0

#### **Activity Locations**

No Activity Locations found.

# **Other Funding Sources Budgeted - Detail**

#### No Other Match Funding Sources Found

**Other Funding Sources** No Other Funding Sources Found Total Other Funding Sources

Amount

#### 3062-R14 (Ext) / Plaquemines Parish Allocation-R14 (Ext) Project # /

Grantee Activity Number:	38UPLQ1115 - Plaquemines HAP LMI - 14 (Ext)
Activity Title:	38UPLQ1115 - Plaquemines HAP LMI - 14 (Ext)

Activitiy Category:
Rehabilitation/reconstruction of residential structures
Project Number:
3062-R14 (Ext)
Projected Start Date:
04/01/2019
Benefit Type: Direct Benefit (Households)
National Objective:

Low/Mod

# **Activity Status:**

Under Way **Project Title:** Plaquemines Parish Allocation-R14 (Ext) Projected End Date: 06/30/2020 **Completed Activity Actual End Date:** 

**Responsible Organization:** Plaquemines Parish Government

Overall	Apr 1 thru Jun 30, 2020	To Date
Total Projected Budget from All Sources	N/A	\$1,905,977.25
Total Budget	\$0.00	\$1,905,977.25
Total Obligated	\$0.00	\$1,905,977.25
Total Funds Drawdown	\$0.00	\$1,905,977.25
Program Funds Drawdown	\$0.00	\$1,905,977.25
Program Income Drawdown	\$0.00	\$0.00
Program Income Received	\$0.00	\$0.00



Total Funds Expended	\$0.00	\$1,905,977.25
Plaquemines Parish Government	\$0.00	\$1,905,977.25
Most Impacted and Distressed Expended	\$0.00	\$1,905,977.25
Match Contributed	\$0.00	\$0.00

#### **Activity Description:**

Isaac Extension Activity: Allocation for Plaquemines Parish Homeowner Assistance Program through Grant Agreement #14.

#### **Location Description:**

**Plaquemines Parish** 

#### **Activity Progress Narrative:**

There were no expenditures this quarter.

#### **Accomplishments Performance Measures**

	This Report Period	Cumulative Actual Total / Expected
	Total	Total
# of Housing Units	0	8/1
# of Singlefamily Units	0	8/1

#### **Beneficiaries Performance Measures**

		This Report Period		Cumula	Cumulative Actual Total / Expected		
	Low	Mod	Total	Low	Mod	Total	Low/Mod
# of Households	0	0	0	9/1	2/0	11/1	100.00
# Owner Households	0	0	0	9/1	2/0	11/1	100.00

#### **Activity Locations**

No Activity Locations found.

## **Other Funding Sources Budgeted - Detail**

#### No Other Match Funding Sources Found

#### **Other Funding Sources**

No Other Funding Sources Found Total Other Funding Sources



# Activity Title:

# Plaq - Elev Cost Share - UN - 38UPLQ1120 (E

Activitiy Category:	A
Rehabilitation/reconstruction of residential structures	L
Project Number:	F
3062-R14 (Ext)	F
Projected Start Date:	F
04/01/2019	C
<b>Benefit Type:</b> Direct Benefit (Households)	C
National Objective:	F
Urgent Need	P

Activity Status: Under Way Project Title: Plaquemines Parish Allocation-R14 (Ext) Projected End Date: 09/30/2022 Completed Activity Actual End Date:

# Responsible Organization:

Plaquemines Parish Government

Overall	Apr 1 thru Jun 30, 2020	To Date
Total Projected Budget from All Sources	N/A	\$595,709.41
Total Budget	\$0.00	\$595,709.41
Total Obligated	(\$225,471.50)	\$370,237.91
Total Funds Drawdown	\$0.00	\$306,304.25
Program Funds Drawdown	\$0.00	\$306,304.25
Program Income Drawdown	\$0.00	\$0.00
Program Income Received	\$0.00	\$0.00
Total Funds Expended	\$0.00	\$306,304.25
Plaquemines Parish Government	\$0.00	\$306,304.25
Most Impacted and Distressed Expended	\$0.00	\$306,304.25
Match Contributed	\$0.00	\$0.00

#### **Activity Description:**

Isaac Extension Activity: The Housing Elevation/HMGP Non-Federal Match Program is a voluntary elevation program, implemented and administered in conjunction with homeowner elevation activities conducted in accordance with the parish's FEMA-funded Hazard Mitigation Grant Program (HMGP) for those homes located in flood-prone areas throughout the parish.

### **Location Description:**

Throughout Plaquemines Parish, LA

#### **Activity Progress Narrative:**

No APA necessary. Reduction in obligation due to amendment in CEA. There were no expenditures this quarter.

This Report Period	Cumulative Actual Total / Expected
Total	Total



# of Housing Units	0	1/0
# of Singlefamily Units	0	1/0

	This Report Period			Cumulative Actual Total / Expected			
	Low	Mod	Total	Low	Mod	Total	Low/Mod
# of Households	0	0	0	0/0	0/0	0/0	0
# Owner Households	0	0	0	0/0	0/0	0/0	0

#### **Activity Locations**

No Activity Locations found.

# Other Funding Sources Budgeted - Detail

#### No Other Match Funding Sources Found

**Other Funding Sources** 

No Other Funding Sources Found Total Other Funding Sources Amount

# Project # / 3062-R15 / Plaquemines Parish Allocation-R15

Grantee Activity Number:	38UPLQ1117 - Plaquemines HAP LMI - 15
Activity Title:	38UPLQ1117 - Plaquemines HAP LMI - 15

Activitiy Category: Rehabilitation/reconstruction of residential structures Project Number: 3062-R15 Projected Start Date: 01/01/2017 Benefit Type: Direct Benefit (Households) National Objective:

Low/Mod

#### Activity Status:

Under Way **Project Title:** Plaquemines Parish Allocation-R15 **Projected End Date:** 09/30/2020 **Completed Activity Actual End Date:** 

# Responsible Organization:

Plaquemines Parish Government

Overall	Apr 1 thru Jun 30, 2020	To Date
Total Projected Budget from All Sources	N/A	\$127,005.43
Total Budget	\$0.00	\$127,005.43
Total Obligated	\$0.00	\$127,005.43
Total Funds Drawdown	\$0.00	\$127,005.43
Program Funds Drawdown	\$0.00	\$127,005.43
Program Income Drawdown	\$0.00	\$0.00
Program Income Received	\$0.00	\$0.00
Total Funds Expended	\$0.00	\$127,005.43



Plaquemines Parish Government	\$0.00	\$127,005.43
Most Impacted and Distressed Expended	\$0.00	\$127,005.43
Match Contributed	\$0.00	\$0.00

#### **Activity Description:**

Plaquemines HAP allocation through Grant Agreement #15.

#### **Location Description:**

Plaquemines Parish

#### **Activity Progress Narrative:**

There were no expenditures this quarter.

#### **Accomplishments Performance Measures**

	This Report Period	Cumulative Actual Total / Expected
	Total	Total
# of Housing Units	0	0/1
# of Singlefamily Units	0	0/1

#### **Beneficiaries Performance Measures**

		This Report Period		Cumula	Cumulative Actual Total / Expected		
	Low	Mod	Total	Low	Mod	Total	Low/Mod
# of Households	0	0	0	0/1	0/0	0/1	0
# Owner Households	0	0	0	0/1	0/0	0/1	0

## **Activity Locations**

No Activity Locations found.

# **Other Funding Sources Budgeted - Detail**

## No Other Match Funding Sources Found

#### **Other Funding Sources**

No Other Funding Sources Found Total Other Funding Sources



**Grantee Activity Number:** 

# Activity Title:

# 38UPLQ1119 - Plaquemines Elev Cost Share LMI -15 38UPLQ1119 - Plaquemines Elev Cost Share LMI -15

Activitiy Category:	Activity Status:
Rehabilitation/reconstruction of residential structures	Under Way
Project Number:	Project Title:
3062-R15	Plaquemines Parish Allocation-R15
Projected Start Date:	Projected End Date:
01/01/2017	09/30/2020
<b>Benefit Type:</b> Direct Benefit (Households)	Completed Activity Actual End Date:
National Objective:	Responsible Organization:
Low/Mod	Plaquemines Parish Government

Overall	Apr 1 thru Jun 30, 2020	To Date
Total Projected Budget from All Sources	N/A	\$131,400.00
Total Budget	\$0.00	\$131,400.00
Total Obligated	\$0.00	\$131,400.00
Total Funds Drawdown	\$0.00	\$131,400.00
Program Funds Drawdown	\$0.00	\$131,400.00
Program Income Drawdown	\$0.00	\$0.00
Program Income Received	\$0.00	\$0.00
Total Funds Expended	\$0.00	\$131,400.00
Plaquemines Parish Government	\$0.00	\$131,400.00
Most Impacted and Distressed Expended	\$0.00	\$131,400.00
Match Contributed	\$0.00	\$0.00

#### **Activity Description:**

Elevation cost share through grant agreement #15

#### **Location Description:**

**Plaquemines** Parish

#### **Activity Progress Narrative:**

There were no expenditures this quarter.

	This Report Period	Cumulative Actual Total / Expected
	Total	Total
# of Housing Units	0	0/1



# of Singlefamily Units

0

#### **Beneficiaries Performance Measures**

		This Report Pe	riod	Cumula	ative Actual Tota	al / Expected	
	Low	Mod	Total	Low	Mod	Total	Low/Mod
# of Households	0	0	0	1/1	0/0	1/1	100.00
# Owner Households	0	0	0	1/1	0/0	1/1	100.00

#### **Activity Locations**

No Activity Locations found.

# Other Funding Sources Budgeted - Detail No Other Match Funding Sources Found

#### **Other Funding Sources**

No Other Funding Sources Found Total Other Funding Sources Amount

0/1

# Project # / 3062-R15 (Ext) / Plaquemines Parish Allocation-R15 (Ext)

Grantee Activity Number:	38UPLQ1117 - Plaquemines HAP LMI - 15 (Ext)

Activity Title:	38UPLQ1117 - Plaquemines HAP LMI - 15 (Ext)

#### Activitiy Category:

Rehabilitation/reconstruction of residential structures **Project Number:** 3062-R15 (Ext) **Projected Start Date:** 04/01/2019 **Benefit Type:** Direct Benefit (Households)

National Objective:

Activity Status: Under Way Project Title: Plaquemines Parish Allocation-R15 (Ext) Projected End Date: 09/30/2022 Completed Activity Actual End Date:

**Responsible Organization:** Plaquemines Parish Government

#### Overall

Total Projected Budget from All Sources Total Budget Total Obligated Total Funds Drawdown Program Funds Drawdown Program Income Drawdown Program Income Received

#### Apr 1 thru Jun 30, 2020 N/A \$0.00 \$0.00 \$377,846.43 \$377,846.43 \$0.00

To Date

\$1,215,799.70 \$1,215,799.70 \$1,215,799.70 \$411,257.31 \$411,257.31 \$0.00 \$0.00

\$0.00



Total Funds Expended	\$377,846.43	\$411,257.31
Plaquemines Parish Government	\$377,846.43	\$411,257.31
Most Impacted and Distressed Expended	\$377,846.43	\$411,257.31
Match Contributed	\$0.00	\$0.00

#### **Activity Description:**

Isaac Extension Activity: Plaquimines Homeowner Assistance Program LMI

#### **Location Description:**

Plaquemines Parish

#### **Activity Progress Narrative:**

Expenditures this quarter were for project delivery and rehabilitation costs.

#### **Accomplishments Performance Measures**

	This Report Period	Cumulative Actual Total / Expected
	Total	Total
# of Housing Units	1	1/1
# of Singlefamily Units	1	1/1

#### **Beneficiaries Performance Measures**

		This Report Pe	riod	Cumula	tive Actual Tota	I / Expected	
	Low	Mod	Total	Low	Mod	Total	Low/Mod
# of Households	0	1	1	0/1	1/0	1/1	100.00
# Owner Households	0	1	1	0/1	1/0	1/1	100.00

### **Activity Locations**

No Activity Locations found.

### **Other Funding Sources Budgeted - Detail**

#### No Other Match Funding Sources Found

#### **Other Funding Sources**

No Other Funding Sources Found Total Other Funding Sources



# Activity Title:

# 38UPLQ1118 - Plaquemines HAP UN - 15 (Ext)

Activitiy Category:	Activity Status:
Rehabilitation/reconstruction of residential structures	Under Way
Project Number:	Project Title:
3062-R15 (Ext)	Plaquemines Parish Allocation-R15 (Ext)
Projected Start Date:	Projected End Date:
01/01/2017	09/30/2020
<b>Benefit Type:</b> Direct Benefit (Households)	Completed Activity Actual End Date:
National Objective:	Responsible Organization:
Urgent Need	Plaquemines Parish Government

Overall	Apr 1 thru Jun 30, 2020	To Date
Total Projected Budget from All Sources	N/A	\$2,200,000.00
Total Budget	\$0.00	\$2,200,000.00
Total Obligated	\$0.00	\$2,200,000.00
Total Funds Drawdown	\$0.00	\$0.00
Program Funds Drawdown	\$0.00	\$0.00
Program Income Drawdown	\$0.00	\$0.00
Program Income Received	\$0.00	\$0.00
Total Funds Expended	\$0.00	\$0.00
Plaquemines Parish Government	\$0.00	\$0.00
Most Impacted and Distressed Expended	\$0.00	\$0.00
Match Contributed	\$0.00	\$0.00

#### **Activity Description:**

Isaac Extension Activity: Homeowner assistance program through grant agreement #15

#### **Location Description:**

**Plaquemines** Parish

#### **Activity Progress Narrative:**

There were no expenditures this quarter.

	This Report Period	Cumulative Actual Total / Expected
	Total	Total
# of Housing Units	0	0/1





# of Singlefamily Units

0

## **Beneficiaries Performance Measures**

	TI	This Report Period		<b>Cumulative Actual Total / Expected</b>				
	Low	Mod	Total	Low	Mod	Total	Low/Mod	
# of Households	0	0	0	0/0	0/0	0/1	0	
# Owner Households	0	0	0	0/0	0/0	0/1	0	

## **Activity Locations**

No Activity Locations found.

# Other Funding Sources Budgeted - Detail No Other Match Funding Sources Found

#### **Other Funding Sources**

No Other Funding Sources Found Total Other Funding Sources





# Activity Title:

# 38UPLQ1119 - Plaq Elev Cost Share LMI - 15

Activitiy Category:
Rehabilitation/reconstruction of residential structures
Project Number:
3062-R15 (Ext)
Projected Start Date:
04/01/2019
<b>Benefit Type:</b> Direct Benefit (Households)
National Objective:
Low/Mod

## Activity Status: Under Way Project Title: Plaquemines Parish Allocation-R15 (Ext) Projected End Date: 09/30/2022 Completed Activity Actual End Date:

### Responsible Organization: Plaquemines Parish Government

Overall	Apr 1 thru Jun 30, 2020	To Date
Total Projected Budget from All Sources	N/A	\$616,964.53
Total Budget	\$0.00	\$616,964.53
Total Obligated	(\$374,528.50)	\$242,436.03
Total Funds Drawdown	\$2,275.00	\$141,436.03
Program Funds Drawdown	\$2,275.00	\$141,436.03
Program Income Drawdown	\$0.00	\$0.00
Program Income Received	\$0.00	\$0.00
Total Funds Expended	\$2,275.00	\$141,436.03
Plaquemines Parish Government	\$2,275.00	\$141,436.03
Most Impacted and Distressed Expended	\$2,275.00	\$141,436.03
Match Contributed	\$0.00	\$0.00

#### **Activity Description:**

Isaac Extension Activity: Elevation cost share through grant agreement #15

#### **Location Description:**

Plaquemines Parish

#### **Activity Progress Narrative:**

No APA necessary. Reduction in obligation due to amendment in CEA. Expenditures this quarter were for project delivery.

-	This Report Period	Cumulative Actual Total / Expected
	Total	Total
# of Housing Units	0	0/1



# of Singlefamily Units

0

#### **Beneficiaries Performance Measures**

	Tł	This Report Period		Cumulative Actual Total / Expected				
	Low	Mod	Total	Low	Mod	Total	Low/Mod	
# of Households	0	0	0	0/1	0/0	0/1	0	
# Owner Households	0	0	0	0/1	0/0	0/1	0	

#### **Activity Locations**

No Activity Locations found.

# **Other Funding Sources Budgeted - Detail** No Other Match Funding Sources Found

#### **Other Funding Sources**

Project # /

No Other Funding Sources Found **Total Other Funding Sources** 

Amount

#### 3063-R02 / State Programs-R2 **Grantee Activity Number:** 32VHCS1101 - LMI HMA Cost Share - Livingston **Activity Title:** Livingston - LMI HMA Cost Share - 32VHCS1101 Activity Status: **Activitiy Category:** Rehabilitation/reconstruction of residential structures Under Way **Project Number: Project Title:** 3063-R02 State Programs-R2 **Projected Start Date: Projected End Date:** 01/01/2014 06/30/2020 **Completed Activity Actual End Date: Benefit Type:** Direct Benefit (Households) **National Objective: Responsible Organization:** Low/Mod Livingston Parish Council

Overall	Apr 1 thru Jun 30, 2020	To Date
Total Projected Budget from All Sources	N/A	\$137,115.58
Total Budget	\$0.00	\$137,115.58
Total Obligated	\$0.00	\$137,115.58
Total Funds Drawdown	\$0.00	\$137,115.58
Program Funds Drawdown	\$0.00	\$137,115.58
Program Income Drawdown	\$0.00	\$0.00
Program Income Received	\$0.00	\$0.00





Total Funds Expended	\$0.00	\$137,115.58
Livingston Parish Council	\$0.00	\$137,115.58
Most Impacted and Distressed Expended	\$0.00	\$0.00
Match Contributed	\$0.00	\$0.00

#### **Ancillary Activities**

Responsible Organization	Activity Type	Project #	Grantee Activity #	Activity Title	Program Income Account
Livingston Parish Council	Rehabilitation/reconstru ction of residential structures	3063-R10	32VHCS1102 - LMI HMA Cost Share - Livingston	Livingston - LMI HMA Cost Share - 32VHCS1102	General Account

#### **Activity Description:**

This activity is for cost shares to Livingston Parish related to providing hazard mitigation assistance to residences for approximately 11 LMI households.

#### **Location Description:**

Throughout Livingston Parish, LA

#### **Activity Progress Narrative:**

There were no expenditures this quarter.

#### **Accomplishments Performance Measures**

	This Report Period	Cumulative Actual Total / Expected
	Total	Total
# of Housing Units	0	5/1
# of Singlefamily Units	0	5/1

## **Beneficiaries Performance Measures**

	-	This Report Period		Cumula	Cumulative Actual Total / Expected		
	Low	Mod	Total	Low	Mod	Total	Low/Mod
# of Households	0	0	0	5/0	0/1	5/1	100.00
# Owner Households	0	0	0	5/0	0/1	5/1	100.00

### **Activity Locations**

No Activity Locations found.

# **Other Funding Sources Budgeted - Detail**

#### No Other Match Funding Sources Found

#### **Other Funding Sources**

No Other Funding Sources Found Total Other Funding Sources



Grantee Activity Number: Activity Title:

#### Activitiy Category:

Rehabilitation/reconstruction of public facilities

#### Project Number:

3063-R02

Projected Start Date: 09/01/2014

Benefit Type: Area Benefit (Census)

# National Objective:

Urgent Need

## Activity Status: Completed Project Title: State Programs-R2 Projected End Date: 09/08/2015 Completed Activity Actual End Date:

# Responsible Organization:

St. Bernard Parish Government

Overall	Apr 1 thru Jun 30, 2020	To Date
Total Projected Budget from All Sources	N/A	\$150,000.00
Total Budget	\$0.00	\$150,000.00
Total Obligated	\$0.00	\$150,000.00
Total Funds Drawdown	\$0.00	\$150,000.00
Program Funds Drawdown	\$0.00	\$150,000.00
Program Income Drawdown	\$0.00	\$0.00
Program Income Received	\$0.00	\$0.00
Total Funds Expended	\$0.00	\$150,000.00
St. Bernard Parish Government	\$0.00	\$150,000.00
Most Impacted and Distressed Expended	\$0.00	\$0.00
Match Contributed	\$0.00	\$0.00

# **Activity Description:**

Project is to restore the St. Bernard Parish Courthouse which was damaged by high winds and high storm surge caused by Hurrican Isaac.

# **Location Description:**

1100 W. St. Bernard Hwy, St. Bernard, LA 70043

# Activity Progress Narrative:

There were no expenditures this quarter.

	This Report Period	Cumulative Actual Total / Expected
	Total	Total
# of public facilities	0	2/1



	Benefici	Beneficiaries - Area Benefit Census		
	Low	Mod	Total	Low/Mod
# of Persons	14294	13342	62175	44.45
LMI%:				41.05

### **Activity Locations**

No Activity Locations found.

# Other Funding Sources Budgeted - Detail

## No Other Match Funding Sources Found

**Other Funding Sources** 

No Other Funding Sources Found Total Other Funding Sources



# Grantee Activity Number: Activity Title:

# Activitiy Category:

Public services Project Number: 3063-R02 Projected Start Date: 01/01/2012 Benefit Type: Area Benefit (Census)

National Objective: Urgent Need

# 47VPRP3401 - Debris Removal - St James St James - Debris Removal - 47VPRP3401

Activity Status: Completed Project Title: State Programs-R2 Projected End Date: 09/08/2015 Completed Activity Actual End Date:

Responsible Organization:

St. James Parish

Overall	Apr 1 thru Jun 30, 2020	To Date
Total Projected Budget from All Sources	N/A	\$150,000.00
Total Budget	\$0.00	\$150,000.00
Total Obligated	\$0.00	\$150,000.00
Total Funds Drawdown	\$0.00	\$150,000.00
Program Funds Drawdown	\$0.00	\$150,000.00
Program Income Drawdown	\$0.00	\$0.00
Program Income Received	\$0.00	\$0.00
Total Funds Expended	\$0.00	\$150,000.00
St. James Parish	\$0.00	\$150,000.00
Most Impacted and Distressed Expended	\$0.00	\$0.00
Match Contributed	\$0.00	\$0.00

### **Activity Description:**

Approximately 19,000 cubic-yards of debris was collected and disposed of on public right of ways from Hurricane Isaac. This activity is related to cost share measures for the debris removal.

#### **Location Description:**

5800 LA Highway 44, Convent, LA 70723

### **Activity Progress Narrative:**

There were no expenditures this quarter.

	This Report Period	Cumulative Actual Total / Expected		
	Total	Total		
# of public facilities	0	1/1		



	Beneficiaries - Area Benefit Census			
	Low	Mod	Total	Low/Mod
# of Persons	4855	4206	22102	41.00
LMI%:				

## **Activity Locations**

No Activity Locations found.

# Other Funding Sources Budgeted - Detail

# No Other Match Funding Sources Found

**Other Funding Sources** 

No Other Funding Sources Found Total Other Funding Sources Amount

Community Development Systems Disaster Recovery Grant Reporting System (DRGR)



# **Activity Title:**

# Tangipahoa - LMI HMA Cost Share - 53VHCS1101

Activitiy Category:	Activity Status:
Rehabilitation/reconstruction of residential structures	Completed
Project Number:	Project Title:
3063-R02	State Programs-R2
Projected Start Date:	Projected End Date:
01/01/2014	12/21/2017
<b>Benefit Type:</b> Direct Benefit (Households)	Completed Activity Actual End Date:
National Objective:	Responsible Organization:
Low/Mod	Tangipahoa Parish

Overall	Apr 1 thru Jun 30, 2020	To Date
Total Projected Budget from All Sources	N/A	\$0.00
Total Budget	\$0.00	\$0.00
Total Obligated	\$0.00	\$0.00
Total Funds Drawdown	\$0.00	\$0.00
Program Funds Drawdown	\$0.00	\$0.00
Program Income Drawdown	\$0.00	\$0.00
Program Income Received	\$0.00	\$0.00
Total Funds Expended	\$0.00	\$0.00
Tangipahoa Parish	\$0.00	\$0.00
Most Impacted and Distressed Expended	\$0.00	\$0.00
Match Contributed	\$0.00	\$0.00

#### **Activity Description:**

This activity is for cost shares to Tangipahoa Parish related to providing hazard mitigation assistance to residences for approximately 7 LMI households.

#### **Location Description:**

Throughout Tangipahoa Parish, LA

#### **Activity Progress Narrative:**

There were no expenditures this quarter.

	This Report Period	Cumulative Actual Total / Expected
	Total	Total
# of Housing Units	0	0/0



# of Singlefamily Units

0

0/0

## **Beneficiaries Performance Measures**

	This Report Period		Cumula	Cumulative Actual Total / Expected			
	Low	Mod	Total	Low	Mod	Total	Low/Mod
# of Households	0	0	0	0/0	0/0	0/0	0
# Owner Households	0	0	0	0/0	0/0	0/0	0

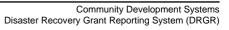
## **Activity Locations**

No Activity Locations found.

# Other Funding Sources Budgeted - Detail No Other Match Funding Sources Found

#### **Other Funding Sources**

No Other Funding Sources Found Total Other Funding Sources





# **Activity Title:**

## Tangipahoa - Wardline Rd Drainage - 53VPRP2101

Construction/reconstruction of water/sewer lines or systems

Project Number: 3063-R02

Projected Start Date: 12/14/2014

Benefit Type: Area Benefit (Census)

National Objective: Low/Mod

## Activity Status: Under Way Project Title: State Programs-R2 Projected End Date: 12/30/2020 Completed Activity Actual End Date:

# Responsible Organization:

Tangipahoa Parish

Overall	Apr 1 thru Jun 30, 2020	To Date
Total Projected Budget from All Sources	N/A	\$32,373.00
Total Budget	\$0.00	\$32,373.00
Total Obligated	\$0.00	\$32,373.00
Total Funds Drawdown	\$0.00	\$32,373.00
Program Funds Drawdown	\$0.00	\$32,373.00
Program Income Drawdown	\$0.00	\$0.00
Program Income Received	\$0.00	\$0.00
Total Funds Expended	\$0.00	\$32,373.00
Tangipahoa Parish	\$0.00	\$32,373.00
Most Impacted and Distressed Expended	\$0.00	\$0.00
Match Contributed	\$0.00	\$0.00

## **Activity Description:**

This activity will mitigate drainage flooding problems while also increasing traffic safety within a .67 mile stretch of Wardline Rd on the west side of I-55 outside the City of Hammond. Partial deobligation of \$267,627 in non-substantial amendment dated 3/19/15.

### **Location Description:**

Wardline Rd area west of I-55 and west of Hammond, LA

## **Activity Progress Narrative:**

There were no expenditures this quarter.

## **Accomplishments Performance Measures**

	This Report Period	Cumulative Actual Total / Expected
	Total	Total
# of public facilities	0	1/1



No Beneficiaries Performance Measures found.

### **Activity Locations**

No Activity Locations found.

## **Other Funding Sources Budgeted - Detail**

## No Other Match Funding Sources Found

Other Funding Sources No Other Funding Sources Found Total Other Funding Sources



# **Activity Title:**

## Terrebonne - LMI HMA Cost Share - 55VHCS1101

Activitiy Category:	Activity Status:
Rehabilitation/reconstruction of residential structures	Completed
Project Number:	Project Title:
3063-R02	State Programs-R2
Projected Start Date:	Projected End Date:
01/01/2014	05/30/2018
<b>Benefit Type:</b> Direct Benefit (Households)	Completed Activity Actual End Date:
National Objective:	Responsible Organization:
Low/Mod	Terrebonne Parish

Overall	Apr 1 thru Jun 30, 2020	To Date
Total Projected Budget from All Sources	N/A	\$28,796.25
Total Budget	\$0.00	\$28,796.25
Total Obligated	\$0.00	\$28,796.25
Total Funds Drawdown	\$0.00	\$28,796.25
Program Funds Drawdown	\$0.00	\$28,796.25
Program Income Drawdown	\$0.00	\$0.00
Program Income Received	\$0.00	\$0.00
Total Funds Expended	\$0.00	\$28,796.25
Terrebonne Parish	\$0.00	\$28,796.25
Most Impacted and Distressed Expended	\$0.00	\$0.00
Match Contributed	\$0.00	\$0.00

### **Ancillary Activities**

Responsible Organization	Activity Type	Project #	Grantee Activity #	Activity Title	Program Income Account
Terrebonne Parish	Rehabilitation/reconstru ction of residential structures	3063-R08	55VHCS1102 - LMI HMA Cost Share - Terrebonne	Terrebonne - LMI HMA Cost Share - 55VHCS1102	General Account

### Activity Description:

This activity is for cost shares to Terrebonne Parish related to providing hazard mitigation assistance to residences for approximately 11 LMI households.

### **Location Description:**

Throughout Terrebonne Parish, LA

### **Activity Progress Narrative:**

There were no expenditures this quarter.



### **Accomplishments Performance Measures**

	This Report Period	Cumulative Actual Total / Expected
	Total	Total
# of Housing Units	0	17/13
# of Singlefamily Units	0	17/13

### **Beneficiaries Performance Measures**

		This Report Period		Cumula	Cumulative Actual Total / Expected			
	Low	Mod	Total	Low	Mod	Total	Low/Mod	
# of Households	0	0	0	7/5	10/8	17/13	100.00	
# Owner Households	0	0	0	7/5	10/8	17/13	100.00	

## **Activity Locations**

No Activity Locations found.

# Other Funding Sources Budgeted - Detail

### No Other Match Funding Sources Found

### **Other Funding Sources**

No Other Funding Sources Found Total Other Funding Sources



## **Grantee Activity Number:**

59VPRP9201 - Bogalusa Cost Share - Washington

## Activity Title:

# Activitiy Category:

Public services **Project Number:** 3063-R02 **Projected Start Date:** 01/01/2014 **Benefit Type:** N/A **National Objective:** 

Urgent Need

# Washington - Bogalusa Cost Share - 59VPRPR9201

Activity Status:
Completed
Project Title:
State Programs-R2
Projected End Date:
12/23/2015
Completed Activity Actual End Date:

### **Responsible Organization:** Washington Parish

Overall	Apr 1 thru Jun 30, 2020	To Date
Total Projected Budget from All Sources	N/A	\$10,874.42
Total Budget	\$0.00	\$10,874.42
Total Obligated	\$0.00	\$10,874.42
Total Funds Drawdown	\$0.00	\$10,874.42
Program Funds Drawdown	\$0.00	\$10,874.42
Program Income Drawdown	\$0.00	\$0.00
Program Income Received	\$0.00	\$0.00
Total Funds Expended	\$0.00	\$10,874.42
Washington Parish	\$0.00	\$10,874.42
Most Impacted and Distressed Expended	\$0.00	\$0.00
Match Contributed	\$0.00	\$0.00

### **Activity Description:**

This activity is to fund the 25% match for FEMA funding related to costs associated with the town of Bogalusa's response to Hurricane Isaac.

### **Location Description:**

202 Arkansas Ave., Bogalusa, LA 70427

### **Activity Progress Narrative:**

There were no expenditures this quarter.

### **Accomplishments Performance Measures**

	This Report Period	Cumulative Actual Total / Expected
	Total	Total
# of public facilities	0	1/1



No Beneficiaries Performance Measures found.

## **Activity Locations**

No Activity Locations found.

## Other Funding Sources Budgeted - Detail No Other Match Funding Sources Found

Other Funding Sources No Other Funding Sources Found Total Other Funding Sources



#### 59VPRP9202 - Franklinton Cost Share -**Grantee Activity Number:** Washington **Activity Title:** Washington - Franklinton Cost Share -59VPRPR9202 Activity Status: **Activitiy Category:** Public services Completed **Project Title: Project Number:** State Programs-R2 3063-R02 **Projected Start Date: Projected End Date:** 01/01/2014 12/23/2015 **Benefit Type: Completed Activity Actual End Date:** N/A

National Objective: **Urgent Need** 

# **Responsible Organization:**

Washington Parish

Overall	Apr 1 thru Jun 30, 2020	To Date
Total Projected Budget from All Sources	N/A	\$4,562.65
Total Budget	\$0.00	\$4,562.65
Total Obligated	\$0.00	\$4,562.65
Total Funds Drawdown	\$0.00	\$4,562.65
Program Funds Drawdown	\$0.00	\$4,562.65
Program Income Drawdown	\$0.00	\$0.00
Program Income Received	\$0.00	\$0.00
Total Funds Expended	\$0.00	\$4,562.65
Washington Parish	\$0.00	\$4,562.65
Most Impacted and Distressed Expended	\$0.00	\$0.00
Match Contributed	\$0.00	\$0.00

## **Activity Description:**

Hurricane Isaac caused Franklinton to make emergency preparations. The water treatment plan was inundated and 15 Ultra-Voilet treatment system lamps were destroyed. The town mobilized the maintenance staff, members of the administrative staff, and the police department. During the hurricane, public work consisted of 34 persons working 258.5 hours. This project is for 25% match to FEMA funding for recovery efforts during the storm.

## **Location Description:**

301 11th Ave., Franklinton, LA 70438

## **Activity Progress Narrative:**

There were no expenditures this quarter.

## **Accomplishments Performance Measures**

This Report Period Total

**Cumulative Actual Total / Expected** Total







No Beneficiaries Performance Measures found.

### **Activity Locations**

No Activity Locations found.

# Other Funding Sources Budgeted - Detail

## No Other Match Funding Sources Found

Other Funding Sources No Other Funding Sources Found Total Other Funding Sources



## 65VFCS9201 - GOHSEP - TSA Cost Share TSA Cost Share - GOHSEP - 65VFCS9201

Activitiy	Category:
Public ser	vices

Project Number: 3063-R02 Projected Start Date: 02/28/2013 Benefit Type:

Direct Benefit (Persons)
National Objective:

Low/Mod

## Activity Status: Completed Project Title: State Programs-R2 Projected End Date: 01/15/2018 Completed Activity Actual End Date:

## Responsible Organization:

Louisiana Governor's Office of Homeland Security

Overall	Apr 1 thru Jun 30, 2020	To Date
Total Projected Budget from All Sources	N/A	\$2,225,154.29
Total Budget	\$0.00	\$2,225,154.29
Total Obligated	\$0.00	\$2,225,154.29
Total Funds Drawdown	\$0.00	\$2,225,154.29
Program Funds Drawdown	\$0.00	\$2,225,154.29
Program Income Drawdown	\$0.00	\$0.00
Program Income Received	\$0.00	\$0.00
Total Funds Expended	\$0.00	\$2,225,154.29
Louisiana Governor's Office of Homeland Security and	\$0.00	\$2,225,154.29
Most Impacted and Distressed Expended	\$0.00	\$0.00
Match Contributed	\$0.00	\$0.00

## **Activity Description:**

Providing FEMA cost shares to GOHSEP for Transitional Shelter Assistance payments as a result of the immediate aftermath of Hurricane Isaac. There are no contracts over \$25,000 associated with this activity.

## **Location Description:**

Throughout Louisiana.

## **Activity Progress Narrative:**

There were no expenditures this quarter.

# Accomplishments Performance Measures

## **No Accomplishments Performance Measures**





	This Report Period			Cumulativ	ve Actual Total /	Expected	
	Low	Mod	Total	Low	Mod	Total	Low/Mod
# of Persons	0	0	0	0/0	1722/5381	2295/7027	75.03

# **Activity Locations**

No Activity Locations found.

Other Funding Sources Budgeted - Detail	
Match Sources	Amount
FEMA Public Assistance	\$8,900,617.15
Subtotal Match Sources	\$8,900,617.15
Other Funding Sources	Amount
No Other Funding Sources Found	
Total Other Funding Sources	\$8,900,617.15



## 65VFCS9202 - GOHSEP - EPM Cost Share EPM Cost Share - GOHSEP - 65VFCS9202

Activitiy Category:	Activity Status:
Public services	Completed
Project Number:	Project Title:
3063-R02	State Programs-R2
Projected Start Date:	Projected End Date:
02/28/2013	01/15/2018
Benefit Type: Direct Benefit (Persons)	Completed Activity Actual End Date:
National Objective: Urgent Need	<b>Responsible Organization:</b> Louisiana Governor's Office of Homeland Security

Overall	Apr 1 thru Jun 30, 2020	To Date
Total Projected Budget from All Sources	N/A	\$3,234,642.85
Total Budget	\$0.00	\$3,234,642.85
Total Obligated	\$0.00	\$3,234,642.85
Total Funds Drawdown	\$0.00	\$3,234,642.85
Program Funds Drawdown	\$0.00	\$3,234,642.85
Program Income Drawdown	\$0.00	\$0.00
Program Income Received	\$0.00	\$0.00
Total Funds Expended	\$0.00	\$3,234,642.85
Louisiana Governor's Office of Homeland Security and	\$0.00	\$3,234,642.85
Most Impacted and Distressed Expended	\$0.00	\$0.00
Match Contributed	\$0.00	\$0.00

### **Activity Description:**

Covering Statewide Cost Share for FEMA Public Assistance (PA) Category B assoicated with certain federal funds provided to Louisiana's state agencies as a result of Hurricane Isaac. FEMA Category B funds cover Emergency Protective Measures that were necessary to eliminate and reduce the immediate threat to life, public health and safety, and to reduce the threat of significant damage to improved public and private property. Since FEMA's preparation for Hurricane Isaac was designed to protect the entire state, the state's population were direct beneficiaries of this project. With the exception of the CEA between OCD-DRU and GOHSEP, there are no contracts over \$25,000 associated with this activity.

### **Location Description:**

Throughout Louisiana

## **Activity Progress Narrative:**

There were no expenditures this quarter.



## **Accomplishments Performance Measures**

## No Accomplishments Performance Measures

### **Beneficiaries Performance Measures**

	This Report Period			Cumulative Actual Total / Expected			
	Low	Mod	Total	Low	Mod	Total	Low/Mod%
# of Cases opened	0	0	0	0/0	0/0	0/0	0
# of Cases closed	0	0	0	0/0	0/0	0/0	0

	This Report Period			Cumulative Actual Total / Expected				
	Low	Mod	Total	Low	Mod	Total	Low/Mod	
# of Persons	0	0	0	1177322/1177	713210/71321	4332884/4332	43.63	

# **Activity Locations**

## No Activity Locations found.

Other Funding Sources Budgeted - Detail	
Match Sources	Amount
FEMA Public Assistance	\$16,597,642.19
Subtotal Match Sources	\$16,597,642.19
Other Funding Sources	Amount
No Other Funding Sources Found	
Total Other Funding Sources	\$16,597,642.19



## 65VFCS9203 - DCFS - CAT B Cost Share CAT B Cost Share - DCFS - 65VFCS9203

Activitiy	Category:
Public ser	vices

Project Number: 3063-R02 Projected Start Date: 02/27/2013 Benefit Type:

Direct Benefit (Persons) National Objective:

Low/Mod

## Activity Status: Under Way Project Title: State Programs-R2 Projected End Date: 12/30/2020 Completed Activity Actual End Date:

### **Responsible Organization:**

Department of Children and Family Services

Overall	Apr 1 thru Jun 30, 2020	To Date
Total Projected Budget from All Sources	N/A	\$426,202.86
Total Budget	\$0.00	\$426,202.86
Total Obligated	\$0.00	\$426,202.86
Total Funds Drawdown	\$0.00	\$426,202.86
Program Funds Drawdown	\$0.00	\$426,202.86
Program Income Drawdown	\$0.00	\$0.00
Program Income Received	\$0.00	\$0.00
Total Funds Expended	\$0.00	\$426,202.86
Department of Children and Family Services	\$0.00	\$426,202.86
Most Impacted and Distressed Expended	\$0.00	\$0.00
Match Contributed	\$0.00	\$0.00

## **Activity Description:**

Cost share for the public service provided for the provision of emergency shelter following a major disaster. DCFS was responsible for the safe, secure and sanitary evacuation and sheltering of Louisiana citizens put at risk as a reult of Hurricane Isaac. This included contract costs, materials and rented equipment required to set up and maintain emergency shelters throughout the state.

## **Location Description:**

Throughout the State of Louisiana

## Activity Progress Narrative:

There were no expenditures this quarter.

# **Accomplishments Performance Measures**

**No Accomplishments Performance Measures** 



	This Report Period			Cumulative	Actual Total /	Expected	
	Low	Mod	Total	Low	Mod	Total	Low/Mod
# of Persons	0	0	0	0/2036	3891/0	3891/3891	100.00

## **Activity Locations**

No Activity Locations found.

# **Other Funding Sources Budgeted - Detail**

## No Other Match Funding Sources Found

### **Other Funding Sources**

No Other Funding Sources Found Total Other Funding Sources



Grantee Activity Number: Activity Title:

### Activitiy Category:

Rehabilitation/reconstruction of residential structures

### **Project Number:**

3063-R02

**Projected Start Date:** 

09/23/2014

Benefit Type: Direct Benefit (Households)

# National Objective:

Low/Mod

## Activity Status: Cancelled Project Title: State Programs-R2 Projected End Date: 09/01/2019 Completed Activity Actual End Date:

## Responsible Organization:

Louisiana Housing Corporation

Overall	Apr 1 thru Jun 30, 2020	To Date
Total Projected Budget from All Sources	N/A	\$0.00
Total Budget	\$0.00	\$0.00
Total Obligated	\$0.00	\$0.00
Total Funds Drawdown	\$0.00	\$0.00
Program Funds Drawdown	\$0.00	\$0.00
Program Income Drawdown	\$0.00	\$0.00
Program Income Received	\$0.00	\$0.00
Total Funds Expended	\$0.00	\$0.00
Louisiana Housing Corporation	\$0.00	\$0.00
Most Impacted and Distressed Expended	\$0.00	\$0.00
Match Contributed	\$0.00	\$0.00

## **Ancillary Activities**

Responsible Organization	Activity Type	Project #	Grantee Activity #	Activity Title	Program Income Account
Louisiana Housing Corporation	Rehabilitation/reconstru ction of residential structures	3063-R05	65VHRP1102 - Homeowner Rehab Program 2	Homeowner Rehab Program 2 - 65VHRP1102	General Account
Louisiana Housing Corporation	Rehabilitation/reconstru ction of residential structures	3063-R08	65VHŘP1103 - Homeowner Rehab Program 3	Homeowner Rehab Program 3 - 65VHRP1103	General Account

## **Activity Description:**

This activity will provides grants to eligible homeowners to assist in rehabing their homes from damages caused by Hurricane Isaac. The activity will be administered by the Louisiana Housing Corporation. Funds we deobligated from this activity with non-substantial amendment dated 3/19/15/

## **Location Description:**

Throughout the Isaac declared parishes in Louisiana

# Activity Progress Narrative:

There were no expenditures this quarter.



### **Accomplishments Performance Measures**

	This Report Period	Cumulative Actual Total / Expected
	Total	Total
# of Housing Units	0	0/50
# of Singlefamily Units	0	0/50

### **Beneficiaries Performance Measures**

	-	This Report Per	iod	Cumula	tive Actual Tota	I / Expected	
	Low	Mod	Total	Low	Mod	Total	Low/Mod
# of Households	0	0	0	0/0	0/50	0/50	0
# Owner Households	0	0	0	0/0	0/50	0/50	0

## **Activity Locations**

## No Activity Locations found.

## Other Funding Sources Budgeted - Detail No Other Match Funding Sources Found

### **Other Funding Sources**

No Other Funding Sources Found Total Other Funding Sources Amount

# Project # / 3063-R04 / State Programs-R4

Grantee Activity Number:	32VPRP3401 - Debris Removal - Livingston
Activity Title:	Livingston - Debris Removal - 32VPRP3401

Activitiy Category:	Activity Status:
Debris removal	Completed
Project Number:	Project Title:
3063-R04	State Programs-R4
Projected Start Date:	Projected End Date:
01/31/2014	04/22/2016
<b>Benefit Type:</b> Area Benefit (Survey)	Completed Activity Actual End Date:
National Objective:	Responsible Organization:
Urgent Need	Livingston Parish Council

Overall	Apr 1 thru Jun 30, 2020	To Date
Total Projected Budget from All Sources	N/A	\$181,905.45
Total Budget	\$0.00	\$181,905.45
Total Obligated	\$0.00	\$181,905.45
Total Funds Drawdown	\$0.00	\$181,905.45
Program Funds Drawdown	\$0.00	\$181,905.45



Program Income Drawdown	\$0.00	\$0.00
Program Income Received	\$0.00	\$0.00
Total Funds Expended	\$0.00	\$181,905.45
Livingston Parish Council	\$0.00	\$181,905.45
Most Impacted and Distressed Expended	\$0.00	\$0.00
Match Contributed	\$0.00	\$0.00

### **Activity Description:**

This project will fund debris removal at 13 waterways throughout Livingston Parish.

### **Location Description:**

13 waterways throughout Livingston Parish, LA

### **Activity Progress Narrative:**

There were no expenditures this quarter.

### **Accomplishments Performance Measures**

	This Report Period	<b>Cumulative Actual Total / Expected</b>
	Total	Total
# of Properties	0	13/13

## **Beneficiaries Performance Measures**

	Beneficiaries - Area Benefit Survey			
	Low	Mod	Total	Low/Mod
# of Persons	0	5	13	38.46

### **Activity Locations**

No Activity Locations found.

## Other Funding Sources Budgeted - Detail No Other Match Funding Sources Found

#### **Other Funding Sources**

No Other Funding Sources Found Total Other Funding Sources



## **Activity Title:**

## Livingston - Public Assistance CS - 32VPRP9201

Activitiy Category:	Activity Status:
Public services	Completed
Project Number:	Project Title:
3063-R04	State Programs-R4
Projected Start Date:	Projected End Date:
03/31/2016	04/12/2016
Benefit Type: Area Benefit (Survey)	Completed Activity Actual End Date:
National Objective:	Responsible Organization:
Urgent Need	Livingston Parish Council

Overall	Apr 1 thru Jun 30, 2020	To Date
Total Projected Budget from All Sources	N/A	\$118,094.55
Total Budget	\$0.00	\$118,094.55
Total Obligated	\$0.00	\$118,094.55
Total Funds Drawdown	\$0.00	\$118,094.55
Program Funds Drawdown	\$0.00	\$118,094.55
Program Income Drawdown	\$0.00	\$0.00
Program Income Received	\$0.00	\$0.00
Total Funds Expended	\$0.00	\$118,094.55
Livingston Parish Council	\$0.00	\$118,094.55
Most Impacted and Distressed Expended	\$0.00	\$0.00
Match Contributed	\$0.00	\$0.00

### **Activity Description:**

Emergency Protective Measures - Overtime hours and equipment were used to perform search and rescue operations, barricade impassable roads and bridges, provide early warning measures, and fill sandbags for the citizens of Livingston Parish for the protection of lives and property within the parish. This is a 25% match to FEMA funding.

### **Location Description:**

Livingston Parish, LA

### **Activity Progress Narrative:**

There were no expenditures this quarter.

### **Accomplishments Performance Measures**

### **No Accomplishments Performance Measures**



# o	Persons
πυ	1 61 30113

## **Activity Locations**

No Activity Locations found.

## Other Funding Sources Budgeted - Detail No Other Match Funding Sources Found

Other Funding Sources No Other Funding Sources Found Total Other Funding Sources

Beneficiaries - Area Benefit Survey			
Low	Mod	Total	Low/Mod
14293	23857	125732	30.34



## **Grantee Activity Number:**

Activity Title:

### Activitiy Category:

Rehabilitation/reconstruction of public facilities **Project Number:** 

3063-R04

Projected Start Date: 10/29/2012

Benefit Type: Area Benefit (Census)

National Objective: Urgent Need

## 59VPRP3201 - Govt Facility Expansion -Washington Washington - Govt Facility Expansion -59VPRP3201

Activity Status: Completed Project Title: State Programs-R4 Projected End Date: 05/20/2016 Completed Activity Actual End Date:

### **Responsible Organization:** Washington Parish

Overall	Apr 1 thru Jun 30, 2020	To Date
Total Projected Budget from All Sources	N/A	\$162,497.73
Total Budget	\$0.00	\$162,497.73
Total Obligated	\$0.00	\$162,497.73
Total Funds Drawdown	\$0.00	\$162,497.73
Program Funds Drawdown	\$0.00	\$162,497.73
Program Income Drawdown	\$0.00	\$0.00
Program Income Received	\$0.00	\$0.00
Total Funds Expended	\$0.00	\$162,497.73
Washington Parish	\$0.00	\$162,497.73
Most Impacted and Distressed Expended	\$0.00	\$0.00
Match Contributed	\$0.00	\$0.00

### **Activity Description:**

This activity is for expansion of the Washington Parish Governmental Facility in order to respond to future disasters.

### **Location Description:**

909 Pearl St., Franklinton, LA 70438

### **Activity Progress Narrative:**

There were no expenditures this quarter.

## **Accomplishments Performance Measures**

	This Report Period	Cumulative Actual Total / Expected
	Total	Total
# of public facilities	0	1/1



	Benefic	iaries - Area Ber	nefit Census	
	Low	Mod	Total	Low/Mod
# of Persons	0	0	42134	0.00
LMI%:				41.05

# **Activity Locations**

No Activity Locations found.

## **Other Funding Sources Budgeted - Detail**

## No Other Match Funding Sources Found

### **Other Funding Sources**

No Other Funding Sources Found Total Other Funding Sources



# Grantee Activity Number: Activity Title:

# Activitiy Category:

Public services **Project Number:** 3063-R04 **Projected Start Date:** 01/01/2014 **Benefit Type:** Area Benefit (Census)

National Objective: Urgent Need

# 59VPRP9203 - Cost Share Washington Washington Cost Share - 59VPRP9203

Activity Status: Completed Project Title: State Programs-R4 Projected End Date: 02/04/2016 Completed Activity Actual End Date:

# Responsible Organization:

Washington Parish

Overall	Apr 1 thru Jun 30, 2020	To Date
Total Projected Budget from All Sources	N/A	\$22,065.20
Total Budget	\$0.00	\$22,065.20
Total Obligated	\$0.00	\$22,065.20
Total Funds Drawdown	\$0.00	\$22,065.20
Program Funds Drawdown	\$0.00	\$22,065.20
Program Income Drawdown	\$0.00	\$0.00
Program Income Received	\$0.00	\$0.00
Total Funds Expended	\$0.00	\$22,065.20
Washington Parish	\$0.00	\$22,065.20
Most Impacted and Distressed Expended	\$0.00	\$0.00
Match Contributed	\$0.00	\$0.00

## **Activity Description:**

This activity is to fund the 25% match for FEMA funding to Washington Parish for Emergency Protective Measures efforts related to Hurricane Isaac.

## **Location Description:**

Throughout Washington Parish

## **Activity Progress Narrative:**

There were no expenditures this quarter.

## Accomplishments Performance Measures

**No Accomplishments Performance Measures** 



	Beneficia	ries - Area Benefi	t Census	
	Low	Mod	Total	Low/Mod
# of Persons	149	206	1530	23.20
LMI%:				

## **Activity Locations**

No Activity Locations found.

### **Other Funding Sources Budgeted - Detail**

Match Sources	Amount
FEMA Public Assistance	\$97,398.83
Subtotal Match Sources	\$97,398.83
Other Funding Sources	Amount
No Other Funding Sources Found	

## Project # / 3063-R05 / State Programs-R5

## Grantee Activity Number: 65VHRP1102 - Homeowner Rehab Program 2

Activity Title:	Homeowner Rehab Program 2 - 65VHRP1102

Activitiy Category: Rehabilitation/reconstruction of residential structures **Project Number:** 

3063-R05 **Projected Start Date:** 04/28/2015

Benefit Type: Direct Benefit (Households)

National Objective: Low/Mod

## Activity Status: Completed Project Title: State Programs-R5 Projected End Date: 04/05/2017 Completed Activity Actual End Date:

**Responsible Organization:** Louisiana Housing Corporation

Overall Total Projected Budget from All Sources	<b>Apr 1 thru Jun 30, 2020</b> N/A	<b>To Date</b> \$104,768.91
Total Budget	\$0.00	\$104,768.91
Total Obligated	\$0.00	\$104,768.91
Total Funds Drawdown	\$0.00	\$104,768.91
Program Funds Drawdown	\$0.00	\$104,768.91
Program Income Drawdown	\$0.00	\$0.00



Program Income Received	\$0.00	\$0.00
Total Funds Expended	\$0.00	\$104,768.91
Louisiana Housing Corporation	\$0.00	\$104,768.91
Most Impacted and Distressed Expended	\$0.00	\$0.00
Match Contributed	\$0.00	\$0.00

### **Activity Description:**

This activity will provides grants to eligible homeowners to assist in rehabbing their homes from damages caused by Hurricane Isaac. The activity will be administered by the Louisiana Housing Corporation.

### **Location Description:**

Throughout the State of Louisiana in disaster affected parishes.

### **Activity Progress Narrative:**

There were no expenditures this quarter.

### **Accomplishments Performance Measures**

	This Report Period	Cumulative Actual Total / Expected
	Total	Total
# of Housing Units	0	0/2
# of Singlefamily Units	0	0/2

## **Beneficiaries Performance Measures**

		This Report Pe	riod	Cumula	Cumulative Actual Total / Expected		
	Low	Mod	Total	Low	Mod	Total	Low/Mod
# of Households	0	0	0	0/1	0/2	0/3	0
# Owner Households	0	0	0	0/1	0/2	0/3	0

## **Activity Locations**

No Activity Locations found.

## **Other Funding Sources Budgeted - Detail**

### No Other Match Funding Sources Found

Other Funding Sources No Other Funding Sources Found

Total Other Funding Sources

Project # / 3063-R06 /	State Programs-R6
Grantee Activity Number:	65VHRP1104 - Homeowner Rehab Program 4
Activity Title:	Homeowner Rehab Program 4 - 65VHRP1104
Activitiy Category:	Activity Status:
Rehabilitation/reconstruction of residential st	ructures Under Way
Project Number:	Project Title:
3063-R06	State Programs-R6
Projected Start Date:	Projected End Date:
07/13/2015	09/30/2020



### Benefit Type: Direct Benefit (Households)

## National Objective:

### Low/Mod

### **Completed Activity Actual End Date:**

### **Responsible Organization:**

Louisiana Housing Corporation

Overall	Apr 1 thru Jun 30, 2020	To Date
Total Projected Budget from All Sources	N/A	\$0.00
Total Budget	\$0.00	\$0.00
Total Obligated	\$0.00	\$0.00
Total Funds Drawdown	\$0.00	\$0.00
Program Funds Drawdown	\$0.00	\$0.00
Program Income Drawdown	\$0.00	\$0.00
Program Income Received	\$0.00	\$0.00
Total Funds Expended	\$0.00	\$0.00
Louisiana Housing Corporation	\$0.00	\$0.00
Most Impacted and Distressed Expended	\$0.00	\$0.00
Match Contributed	\$0.00	\$0.00

### **Activity Description:**

This activity will provides grants to eligible homeowners to assist in rehabbing their homes from damages caused by Hurricane Isaac. The activity will be administered by the Louisiana Housing Corporation.

### **Location Description:**

Throughout the State of Louisiana in disaster affected parishes.

## Activity Progress Narrative:

There were no expenditures this quarter.

## **Accomplishments Performance Measures**

-	This Report Period	Cumulative Actual Total / Expected
	Total	Total
# of Housing Units	0	0/0
# of Singlefamily Units	0	0/0

## **Beneficiaries Performance Measures**

		This Report Pe	riod	Cumula	Cumulative Actual Total / Expected		
	Low	Mod	Total	Low	Mod	Total	Low/Mod
# of Households	0	0	0	0/0	0/0	0/0	0
# Owner Households	0	0	0	0/0	0/0	0/0	0

## **Activity Locations**

No Activity Locations found.



# Other Funding Sources Budgeted - Detail No Other Match Funding Sources Found

**Other Funding Sources** 

No Other Funding Sources Found Total Other Funding Sources

# Project # / 3063-R07 / State Programs-R07

### **Grantee Activity Number:**

# 53VHCS1107 - LMI HMA Cost Share - Tangipahoa

## **Activity Title:**

# Tangipahoa - LMI HMA Cost Share - 53VHCS1107

### Activitiy Category:

Low/Mod

Rehabilitation/reconstruction of residential structures **Project Number:** 3063-R07 **Projected Start Date:** 01/01/2014 **Benefit Type:** Direct Benefit (Households) **National Objective:**  Activity Status: Completed Project Title: State Programs-R07 Projected End Date: 07/05/2018 Completed Activity Actual End Date:

**Responsible Organization:** Tangipahoa Parish

Overall	Apr 1 thru Jun 30, 2020	To Date
Total Projected Budget from All Sources	N/A	\$22,062.50
Total Budget	\$0.00	\$22,062.50
Total Obligated	\$0.00	\$22,062.50
Total Funds Drawdown	\$0.00	\$22,062.50
Program Funds Drawdown	\$0.00	\$22,062.50
Program Income Drawdown	\$0.00	\$0.00
Program Income Received	\$0.00	\$0.00
Total Funds Expended	\$0.00	\$22,062.50
Office of Community Development (OCD), Disaster	\$0.00	\$0.00
Tangipahoa Parish	\$0.00	\$22,062.50
Most Impacted and Distressed Expended	\$0.00	\$0.00
Match Contributed	\$0.00	\$0.00

## **Activity Description:**



This activity is for cost shares to Tangipahoa Parish related to providing hazard mitigation assistance to residences for approximately 7 LMI households.

### **Location Description:**

Throughout Tangipahoa Parish, LA

### **Activity Progress Narrative:**

There were no expenditures this quarter.

### **Accomplishments Performance Measures**

	This Report Period	<b>Cumulative Actual Total / Expected</b>
	Total	Total
# of Housing Units	0	0/0
# of Singlefamily Units	0	0/0

### **Beneficiaries Performance Measures**

		This Report Period			Cumulative Actual Total / Expected		
	Low	Mod	Total	Low	Mod	Total	Low/Mod
# of Households	0	0	0	0/0	0/0	0/0	0
# Owner Households	0	0	0	0/0	0/0	0/0	0

### **Activity Locations**

No Activity Locations found.

### **Other Funding Sources Budgeted - Detail**

### No Other Match Funding Sources Found

#### **Other Funding Sources**

No Other Funding Sources Found Total Other Funding Sources

# Project # / 3063-R08 / State Programs-R8

Grantee Activity Number:	53VHCS1102 - LMI HMA Cost Share - Tangipahoa

Activity Title:

# Tangipahoa - LMI HMA Cost Share - 53VHCS1102

Activitiy Category:	Activity Status:
Rehabilitation/reconstruction of residential structures	Completed
Project Number:	Project Title:
3063-R08	State Programs-R8
Projected Start Date:	Projected End Date:
01/01/2014	07/05/2018
<b>Benefit Type:</b> Direct Benefit (Households)	Completed Activity Actual End Date:
National Objective:	Responsible Organization:
Low/Mod	Tangipahoa Parish

### **Overall**

### Apr 1 thru Jun 30, 2020 To Date



Total Projected Budget from All Sources	N/A	\$3,033.78
Total Budget	\$0.00	\$3,033.78
Total Obligated	\$0.00	\$3,033.78
Total Funds Drawdown	\$0.00	\$3,033.78
Program Funds Drawdown	\$0.00	\$3,033.78
Program Income Drawdown	\$0.00	\$0.00
Program Income Received	\$0.00	\$0.00
Total Funds Expended	\$0.00	\$3,033.78
Tangipahoa Parish	\$0.00	\$3,033.78
Most Impacted and Distressed Expended	\$0.00	\$0.00
Match Contributed	\$0.00	\$0.00

### **Ancillary Activities**

Responsible Organization	Activity Type	Project #	Grantee Activity #	Activity Title	Program Income Account
Tangipahoa Parish	Rehabilitation/reconstru ction of residential structures	3063-R02	53VHCS1101 - LMI HMA Cost Share - Tangipahoa	Tangipahoa - LMI HMA Cost Share - 53VHCS1101	General Account
Activity Description					

### **Activity Description:**

This activity is for cost shares to Tangipahoa Parish related to providing hazard mitigation assistance to residences for approximately 7 LMI households.

### **Location Description:**

Throughout Tangipahoa Parish, LA

### **Activity Progress Narrative:**

There were no expenditures this quarter.

### **Accomplishments Performance Measures**

	This Report Period	Cumulative Actual Total / Expected		
	Total	Total		
# of Housing Units	0	0/1		
# of Singlefamily Units	0	0/1		

### **Beneficiaries Performance Measures**

	This Report Period		Cumulative Actual Total / Expected				
	Low	Mod	Total	Low	Mod	Total	Low/Mod
# of Households	0	0	0	0/0	1/1	1/1	100.00
# Owner Households	0	0	0	0/0	1/1	1/1	100.00

### **Activity Locations**

No Activity Locations found.

### **Other Funding Sources Budgeted - Detail**

No Other Match Funding Sources Found



No Other Funding Sources Found Total Other Funding Sources





# **Activity Title:**

## Terrebonne - LMI HMA Cost Share - 55VHCS1102

Activitiy Category:	Activity Status:
Rehabilitation/reconstruction of residential structures	Completed
Project Number:	Project Title:
3063-R08	State Programs-R8
Projected Start Date:	Projected End Date:
01/01/2014	06/14/2018
<b>Benefit Type:</b> Direct Benefit (Households)	Completed Activity Actual End Date:
National Objective:	Responsible Organization:
Low/Mod	Terrebonne Parish

Overall	Apr 1 thru Jun 30, 2020	To Date
Total Projected Budget from All Sources	N/A	\$226,597.12
Total Budget	\$0.00	\$226,597.12
Total Obligated	\$0.00	\$226,597.12
Total Funds Drawdown	\$0.00	\$226,597.12
Program Funds Drawdown	\$0.00	\$226,597.12
Program Income Drawdown	\$0.00	\$0.00
Program Income Received	\$0.00	\$0.00
Total Funds Expended	\$0.00	\$226,597.12
Terrebonne Parish	\$0.00	\$226,597.12
Most Impacted and Distressed Expended	\$0.00	\$0.00
Match Contributed	\$0.00	\$0.00

### **Activity Description:**

This activity is for cost shares to Terrebonne Parish related to providing hazard mitigation assistance to residences for approximately 11 LMI households.

### **Location Description:**

Throughout Terrebonne Parish, LA

### **Activity Progress Narrative:**

There were no expenditures this quarter.

### **Accomplishments Performance Measures**

	This Report Period	Cumulative Actual Total / Expected
	Total	Total
# of Housing Units	0	2/5



# of Singlefamily Units

0

## **Beneficiaries Performance Measures**

	This Report Period		Cumulat	Cumulative Actual Total / Expected			
	Low	Mod	Total	Low	Mod	Total	Low/Mod
# of Households	0	0	0	0/0	15/5	15/5	100.00
# Owner Households	0	0	0	0/0	15/5	15/5	100.00

## **Activity Locations**

No Activity Locations found.

# Other Funding Sources Budgeted - Detail No Other Match Funding Sources Found

### **Other Funding Sources**

No Other Funding Sources Found Total Other Funding Sources





65VHRP1103 - Homeowner Rehab Program 3

# Activity Title:

## Homeowner Rehab Program 3 - 65VHRP1103

Activitiy Category:	Activity Status:
Rehabilitation/reconstruction of residential structures	Completed
Project Number:	Project Title:
3063-R08	State Programs-R8
Projected Start Date:	Projected End Date:
04/28/2015	11/09/2017
<b>Benefit Type:</b> Direct Benefit (Households)	Completed Activity Actual End Date:
National Objective:	Responsible Organization:
Low/Mod	Louisiana Housing Corporation

Overall	Apr 1 thru Jun 30, 2020	To Date
Total Projected Budget from All Sources	N/A	\$116,647.10
Total Budget	\$0.00	\$116,647.10
Total Obligated	\$0.00	\$116,647.10
Total Funds Drawdown	\$0.00	\$116,647.10
Program Funds Drawdown	\$0.00	\$116,647.10
Program Income Drawdown	\$0.00	\$0.00
Program Income Received	\$0.00	\$0.00
Total Funds Expended	(\$1,000.00)	\$116,647.10
Louisiana Housing Corporation	(\$1,000.00)	\$116,647.10
Most Impacted and Distressed Expended	\$0.00	\$0.00
Match Contributed	\$0.00	\$0.00

### **Activity Description:**

This activity will provides grants to eligible homeowners to assist in rehabbing their homes from damages caused by Hurricane Isaac. The activity will be administered by the Louisiana Housing Corporation. See activity 65VHRP1102 - Homeowner Rehab Program 2 for performance measures.

### **Location Description:**

Throughout the State of Louisiana in disaster affected parishes.

### **Activity Progress Narrative:**

There were no expenditures in this activity this quarter. Quarterly numbers were entered to reconcile the "To Date" expended numbers in the QPR.

### **Accomplishments Performance Measures**

This Report Period Total Cumulative Actual Total / Expected Total





# of Housing Units	0	0/0
# of Singlefamily Units	0	0/0

	This Report Period		Cumulative	<b>Cumulative Actual Total / Expected</b>			
	Low	Mod	Total	Low	Mod	Total	Low/Mod
# of Households	0	0	0	0/0	0/0	0/0	0
# Owner Households	0	0	0	0/0	0/0	0/0	0

### **Activity Locations**

No Activity Locations found.

# Other Funding Sources Budgeted - Detail

### No Other Match Funding Sources Found

**Other Funding Sources** 

No Other Funding Sources Found Total Other Funding Sources Amount

# Project # / 3063-R09 / State Programs-R09

Grantee Activity Number:	65VHRP1106 - Homeowner Rehab Program
Activity Title:	65VHRP1106 - Homeowner Rehab Program

Activity Category:ActivityRehabilitation/reconstruction of residential structuresCompleteProject Number:Project3063-R09State ProProjected Start Date:Projecte09/23/201408/18/201Benefit Type:CompleteDirect Benefit (Households)ResponseNational Objective:ResponseLow/ModLouisiana

Activity Status: Completed Project Title: State Programs-R09 Projected End Date: 08/18/2017 Completed Activity Actual End Date:

Responsible Organization:

Louisiana Housing Corporation

Overall	Apr 1 thru Jun 30, 2020	To Date
Total Projected Budget from All Sources	N/A	\$105,480.58
Total Budget	\$0.00	\$105,480.58
Total Obligated	\$0.00	\$105,480.58
Total Funds Drawdown	\$0.00	\$105,480.58
Program Funds Drawdown	\$0.00	\$105,480.58
Program Income Drawdown	\$0.00	\$0.00
Program Income Received	\$0.00	\$0.00
Total Funds Expended	\$0.00	\$105,480.58



Louisiana Housing Corporation	\$0.00	\$105,480.58
Office of Community Development (OCD), Disaster	\$0.00	\$0.00
Most Impacted and Distressed Expended	\$0.00	\$0.00
Match Contributed	\$0.00	\$0.00

### **Activity Description:**

This activity will provides grants to eligible homeowners to assist in rehabing their homes from damages caused by Hurricane Isaac. The activity will be administered by the Louisiana Housing Corporation. See activity 65VHRP1102 - Homeowner Rehab Program 2 for performance measures.

### **Location Description:**

Throughout the Isaac declared parishes in Louisiana

### **Activity Progress Narrative:**

There were no expenditures this quarter.

## **Accomplishments Performance Measures**

	This Report Period	<b>Cumulative Actual Total / Expected</b>
	Total	Total
# of Housing Units	0	0/0
# of Singlefamily Units	0	0/0

### **Beneficiaries Performance Measures**

		This Report Period		Cumula	Cumulative Actual Total / Expected		
	Low	Mod	Total	Low	Mod	Total	Low/Mod
# of Households	0	0	0	0/0	0/0	0/0	0
# Owner Households	0	0	0	0/0	0/0	0/0	0

## **Activity Locations**

No Activity Locations found.

## **Other Funding Sources Budgeted - Detail**

### No Other Match Funding Sources Found

Other Funding Sources No Other Funding Sources Found Total Other Funding Sources

# Project # / 3063-R10 / State Programs-R10

Grantee Activity Number:	32VHCS1102 - LMI HMA Cost Share - Livingston
--------------------------	--

Activity Title:

Livingston - LMI HMA Cost Share - 32VHCS1102

Activitiy Category:
Rehabilitation/reconstruction of residential structures
Project Number:
3063-R10
Projected Start Date:
01/01/2014

## Activity Status: Under Way Project Title: State Programs-R10 Projected End Date: 06/30/2029



### Benefit Type: Direct Benefit (Households)

# National Objective:

### Low/Mod

### Completed Activity Actual End Date:

### Responsible Organization:

Livingston Parish Council

Overall	Apr 1 thru Jun 30, 2020	To Date
Total Projected Budget from All Sources	N/A	\$598.35
Total Budget	\$0.00	\$598.35
Total Obligated	\$0.00	\$598.35
Total Funds Drawdown	\$0.00	\$598.35
Program Funds Drawdown	\$0.00	\$598.35
Program Income Drawdown	\$0.00	\$0.00
Program Income Received	\$0.00	\$0.00
Total Funds Expended	\$0.00	\$598.35
Livingston Parish Council	\$0.00	\$598.35
Most Impacted and Distressed Expended	\$0.00	\$0.00
Match Contributed	\$0.00	\$0.00

## **Activity Description:**

This activity is for cost shares to Livingston Parish related to providing hazard mitigation assistance to residences for approximately 11 LMI households.

### **Location Description:**

Throughout Livingston Parish, LA

## Activity Progress Narrative:

There were no expenditures this quarter.

## **Accomplishments Performance Measures**

	This Report Period	Cumulative Actual Total / Expected		
	Total	Total		
# of Housing Units	0	0/1		
# of Singlefamily Units	0	0/1		

## **Beneficiaries Performance Measures**

		This Report Period		Cumula	Cumulative Actual Total / Expected		
	Low	Mod	Total	Low	Mod	Total	Low/Mod
# of Households	0	0	0	0/0	0/1	0/1	0
# Owner Households	0	0	0	0/0	0/1	0/1	0

## **Activity Locations**

No Activity Locations found.



# Other Funding Sources Budgeted - Detail No Other Match Funding Sources Found

Other Funding Sources No Other Funding Sources Found Total Other Funding Sources





## Tangipahoa - LMI HMA Cost Share - 53VHCS1108

Activitiy Category:	Activity Status:
Rehabilitation/reconstruction of residential structures	Completed
Project Number:	Project Title:
3063-R10	State Programs-R10
Projected Start Date:	Projected End Date:
01/01/2014	07/05/2018
<b>Benefit Type:</b> Direct Benefit (Households)	Completed Activity Actual End Date:
National Objective:	Responsible Organization:
Low/Mod	Tangipahoa Parish

Overall	Apr 1 thru Jun 30, 2020	To Date
Total Projected Budget from All Sources	N/A	\$10,253.72
Total Budget	\$0.00	\$10,253.72
Total Obligated	\$0.00	\$10,253.72
Total Funds Drawdown	\$0.00	\$10,253.72
Program Funds Drawdown	\$0.00	\$10,253.72
Program Income Drawdown	\$0.00	\$0.00
Program Income Received	\$0.00	\$0.00
Total Funds Expended	\$0.00	\$10,253.72
Tangipahoa Parish	\$0.00	\$10,253.72
Most Impacted and Distressed Expended	\$0.00	\$0.00
Match Contributed	\$0.00	\$0.00

### **Activity Description:**

This activity is for cost shares to Tangipahoa Parish related to providing hazard mitigation assistance to residences for approximately 7 LMI households.

#### **Location Description:**

Throughout Tangipahoa Parish, LA

#### **Activity Progress Narrative:**

There were no expenditures this quarter.

	This Report Period	Cumulative Actual Total / Expected
	Total	Total
# of Housing Units	0	0/0



0

0/0

## **Beneficiaries Performance Measures**

	This Report Period		Cumula	Cumulative Actual Total / Expected			
	Low	Mod	Total	Low	Mod	Total	Low/Mod
# of Households	0	0	0	0/0	0/0	0/0	0
# Owner Households	0	0	0	0/0	0/0	0/0	0


## **Activity Locations**

No Activity Locations found.

# Other Funding Sources Budgeted - Detail No Other Match Funding Sources Found

#### **Other Funding Sources**

No Other Funding Sources Found Total Other Funding Sources





## Terrebonne - LMI HMA Cost Share - 55VHCS1103

Activitiy Category:	Activity Status:
Rehabilitation/reconstruction of residential structures	Completed
Project Number:	Project Title:
3063-R10	State Programs-R10
Projected Start Date:	Projected End Date:
01/01/2014	06/14/2018
<b>Benefit Type:</b> Direct Benefit (Households)	Completed Activity Actual End Date:
National Objective:	Responsible Organization:
Low/Mod	Terrebonne Parish

Overall	Apr 1 thru Jun 30, 2020	To Date
Total Projected Budget from All Sources	N/A	\$73,425.03
Total Budget	\$0.00	\$73,425.03
Total Obligated	\$0.00	\$73,425.03
Total Funds Drawdown	\$0.00	\$73,425.03
Program Funds Drawdown	\$0.00	\$73,425.03
Program Income Drawdown	\$0.00	\$0.00
Program Income Received	\$0.00	\$0.00
Total Funds Expended	\$0.00	\$73,425.03
Terrebonne Parish	\$0.00	\$73,425.03
Most Impacted and Distressed Expended	\$0.00	\$0.00
Match Contributed	\$0.00	\$0.00

### **Activity Description:**

This activity is for cost shares to Terrebonne Parish related to providing hazard mitigation assistance to residences for approximately 11 LMI households.

#### **Location Description:**

Throughout Terrebonne Parish, LA

#### **Activity Progress Narrative:**

There were no expenditures this quarter.

	This Report Period	Cumulative Actual Total / Expected
	Total	Total
# of Housing Units	0	0/5



0

### **Beneficiaries Performance Measures**

	This Report Period			Cumulative Actual Total / Expected				
	Low	Mod	Total	Low	Mod	Total	Low/Mod	
# of Households	0	0	0	0/0	0/5	0/5	0	
# Owner Households	0	0	0	0/0	0/5	0/5	0	

### **Activity Locations**

No Activity Locations found.

## Other Funding Sources Budgeted - Detail No Other Match Funding Sources Found

#### **Other Funding Sources**

No Other Funding Sources Found Total Other Funding Sources Amount

0/5

#### Project # / 3063-R12 / State Programs-R12 29VHCS1101 - LMI HMA Cost Share - Lafourche **Grantee Activity Number: Activity Title:** Lafourche - LMI HMA Cost Share - 29VHCS1101 Activity Status: **Activitiy Category:** Rehabilitation/reconstruction of residential structures Under Way **Project Number: Project Title:** 3063-R12 State Programs-R12 **Projected End Date: Projected Start Date:** 01/01/2014 06/30/2020 **Completed Activity Actual End Date: Benefit Type:** Direct Benefit (Households) **National Objective: Responsible Organization:** Low/Mod Lafourche Parish Council

Overall	Apr 1 thru Jun 30, 2020	To Date
Total Projected Budget from All Sources	N/A	\$2,316.22
Total Budget	\$0.00	\$2,316.22
Total Obligated	\$0.00	\$2,316.22
Total Funds Drawdown	\$0.00	\$2,316.22
Program Funds Drawdown	\$0.00	\$2,316.22
Program Income Drawdown	\$0.00	\$0.00
Program Income Received	\$0.00	\$0.00





Total Funds Expended	\$0.00	(\$119,432.78)
Lafourche Parish Council	\$0.00	(\$119,432.78)
Most Impacted and Distressed Expended	\$0.00	\$0.00
Match Contributed	\$0.00	\$0.00

### **Activity Description:**

This activity is for cost shares to Lafourche Parish related to providing hazard mitigation assistance to residences for LMI households.

#### **Location Description:**

Throughout Lafourche Parish, LA

#### **Activity Progress Narrative:**

There were no expenditures this quarter.

### **Accomplishments Performance Measures**

	This Report Period	Cumulative Actual Total / Expected
	Total	Total
# of Housing Units	0	0/0
# of Singlefamily Units	0	0/0

### **Beneficiaries Performance Measures**

		This Report Period		Cumula	Cumulative Actual Total / Expected		
	Low	Mod	Total	Low	Mod	Total	Low/Mod
# of Households	0	0	0	0/0	0/0	0/0	0
# Owner Households	0	0	0	0/0	0/0	0/0	0

### **Activity Locations**

No Activity Locations found.

## **Other Funding Sources Budgeted - Detail**

### No Other Match Funding Sources Found

#### **Other Funding Sources**

No Other Funding Sources Found Total Other Funding Sources



## Livingston - LMI HMA Cost Share - 32VHCS1103

Activitiy Category:	Activity Status:
Rehabilitation/reconstruction of residential structures	Under Way
Project Number:	Project Title:
3063-R12	State Programs-R12
Projected Start Date:	Projected End Date:
01/01/2014	06/30/2020
Benefit Type: N/A	Completed Activity Actual End Date:
National Objective:	Responsible Organization:
Low/Mod	Livingston Parish Council

Overall	Apr 1 thru Jun 30, 2020	To Date
Total Projected Budget from All Sources	N/A	\$110,398.88
Total Budget	\$0.00	\$110,398.88
Total Obligated	\$0.00	\$110,398.88
Total Funds Drawdown	\$0.00	\$110,398.88
Program Funds Drawdown	\$0.00	\$110,398.88
Program Income Drawdown	\$0.00	\$0.00
Program Income Received	\$0.00	\$0.00
Total Funds Expended	\$0.00	\$110,398.88
Livingston Parish Council	\$0.00	\$110,398.88
Most Impacted and Distressed Expended	\$0.00	\$0.00
Match Contributed	\$0.00	\$0.00

## **Activity Description:**

This activity is for cost shares to Livingston Parish related to providing hazard mitigation assistance to residences for LMI households.

#### **Location Description:**

Throughout Livingston Parish, LA

#### **Activity Progress Narrative:**

There were no expenditures this quarter.

-	This Report Period	Cumulative Actual Total / Expected
	Total	Total
# of Housing Units	0	1/0



0

## **Beneficiaries Performance Measures**

	This Report Period		Cumula	Cumulative Actual Total / Expected			
	Low	Mod	Total	Low	Mod	Total	Low/Mod
# of Households	0	0	0	4/0	0/0	4/0	100.00
# Owner Households	0	0	0	4/0	0/0	4/0	100.00

## **Activity Locations**

No Activity Locations found.

# Other Funding Sources Budgeted - Detail No Other Match Funding Sources Found

#### **Other Funding Sources**

No Other Funding Sources Found Total Other Funding Sources



## Terrebonne - LMI HMA Cost Share - 55VHCS1104

Activitiy Category:	Activity Status:
Rehabilitation/reconstruction of residential structures	Completed
Project Number:	Project Title:
3063-R12	State Programs-R12
Projected Start Date:	Projected End Date:
01/01/2014	06/14/2018
<b>Benefit Type:</b> Direct Benefit (Households)	Completed Activity Actual End Date:
National Objective:	Responsible Organization:
Low/Mod	Terrebonne Parish

Overall	Apr 1 thru Jun 30, 2020	To Date
Total Projected Budget from All Sources	N/A	\$202,053.04
Total Budget	\$0.00	\$202,053.04
Total Obligated	\$0.00	\$202,053.04
Total Funds Drawdown	\$0.00	\$202,053.04
Program Funds Drawdown	\$0.00	\$202,053.04
Program Income Drawdown	\$0.00	\$0.00
Program Income Received	\$0.00	\$0.00
Total Funds Expended	\$0.00	\$202,053.04
Terrebonne Parish	\$0.00	\$202,053.04
Most Impacted and Distressed Expended	\$0.00	\$0.00
Match Contributed	\$0.00	\$0.00

### **Activity Description:**

This activity is for cost shares to Terrebonne Parish related to providing hazard mitigation assistance to residences for approximately 11 LMI households.

#### **Location Description:**

Throughout Terrebonne Parish, LA

#### **Activity Progress Narrative:**

There were no expenditures this quarter.

	This Report Period	Cumulative Actual Total / Expected
	Total	Total
# of Housing Units	0	0/5



0

### **Beneficiaries Performance Measures**

	This Report Period			Cumulative Actual Total / Expected			
	Low	Mod	Total	Low	Mod	Total	Low/Mod
# of Households	0	0	0	0/0	0/5	0/5	0
# Owner Households	0	0	0	0/0	0/5	0/5	0

### **Activity Locations**

No Activity Locations found.

## Other Funding Sources Budgeted - Detail No Other Match Funding Sources Found

#### **Other Funding Sources**

No Other Funding Sources Found Total Other Funding Sources Amount

#### Project # / 3063-R13 / State Programs-R13 29VHCS1102 - LMI HMA Cost Share - Lafourche **Grantee Activity Number: Activity Title:** Lafourche - LMI HMA Cost Share - 29VHCS1102 Activity Status: **Activitiy Category:** Rehabilitation/reconstruction of residential structures Under Way **Project Number: Project Title:** 3063-R13 State Programs-R13 **Projected End Date: Projected Start Date:** 01/01/2014 06/30/2020 **Completed Activity Actual End Date: Benefit Type:** Direct Benefit (Households) **National Objective: Responsible Organization:** Low/Mod Lafourche Parish Council

Overall	Apr 1 thru Jun 30, 2020	To Date
Total Projected Budget from All Sources	N/A	\$0.00
Total Budget	\$0.00	\$0.00
Total Obligated	\$0.00	\$0.00
Total Funds Drawdown	\$0.00	\$0.00
Program Funds Drawdown	\$0.00	\$0.00
Program Income Drawdown	\$0.00	\$0.00
Program Income Received	\$0.00	\$0.00





Total Funds Expended	\$0.00	\$0.00
Lafourche Parish Council	\$0.00	\$0.00
Most Impacted and Distressed Expended	\$0.00	\$0.00
Match Contributed	\$0.00	\$0.00

### **Activity Description:**

This activity is for cost shares to Lafourche Parish related to providing hazard mitigation assistance to residences for LMI households.

#### **Location Description:**

Throughout Lafourche Parish, LA

#### **Activity Progress Narrative:**

There were no expenditures this quarter.

### **Accomplishments Performance Measures**

	This Report Period	Cumulative Actual Total / Expected
	Total	Total
# of Housing Units	0	0/0
# of Singlefamily Units	0	0/0

### **Beneficiaries Performance Measures**

		This Report Period		Cumula	Cumulative Actual Total / Expected		
	Low	Mod	Total	Low	Mod	Total	Low/Mod
# of Households	0	0	0	0/0	0/0	0/0	0
# Owner Households	0	0	0	0/0	0/0	0/0	0

### **Activity Locations**

No Activity Locations found.

## **Other Funding Sources Budgeted - Detail**

### No Other Match Funding Sources Found

#### **Other Funding Sources**

No Other Funding Sources Found Total Other Funding Sources



Grantee Activity Number: Activity Title:

#### **Activitiy Category: Activity Status:** Rehabilitation/reconstruction of public facilities Completed **Project Number: Project Title:** 3063-R13 State Programs-R13 Projected End Date: **Projected Start Date:** 02/13/2017 01/23/2019 **Completed Activity Actual End Date: Benefit Type:** Area Benefit (Census) National Objective: **Responsible Organization: Urgent Need** Livingston Parish Council

Overall	Apr 1 thru Jun 30, 2020	To Date
Total Projected Budget from All Sources	N/A	\$215,212.93
Total Budget	\$0.00	\$215,212.93
Total Obligated	\$0.00	\$215,212.93
Total Funds Drawdown	\$0.00	\$215,212.93
Program Funds Drawdown	\$0.00	\$215,212.93
Program Income Drawdown	\$0.00	\$0.00
Program Income Received	\$0.00	\$0.00
Total Funds Expended	\$0.00	\$215,212.93
Livingston Parish Council	\$0.00	\$215,212.93
Most Impacted and Distressed Expended	\$0.00	\$0.00
Match Contributed	\$0.00	\$0.00

#### **Activity Description:**

The project/activity is to construct a communications tower for Livingston Parish that will include Parish operations, the sheriff, 12 fire parish operations, 7 municipal governments, 911 and room for the Governor's Office of Homeland Security. Lower tower space between 200 and 350 feet would be available to lease to private interests, such as cell phone companies. The proposed communications tower is expected to be at elevation of 800 feet to 1,000 feet depending on the design and specified area of coverage. It will be constructed on land already owned by the parish adjacent to the sheriff's training facility.

#### **Location Description:**

Livingston Parish, Louisiana

#### **Activity Progress Narrative:**

There were no expenditures this quarter.

	This Report Period	Cumulative Actual Total / Expected
	Total	Total
# of public facilities	0	1/1



## **Beneficiaries Performance Measures**

	Beneficiaries - Area Ben	Beneficiaries - Area Benefit Census		
	Low Mod	Total	Low/Mod	
# of Persons	102 50	386	39.38	
LMI%:				

# Activity Locations

No Activity Locations found.

## **Other Funding Sources Budgeted - Detail**

## No Other Match Funding Sources Found

#### **Other Funding Sources**

No Other Funding Sources Found Total Other Funding Sources



53VPRP2102 - Club Deluxe Rd - Tangipahoa

# **Activity Title:**

## Tangipahoa - Club Deluxe Rd - 53VPRP2102

Activitiy Category:	Activity Status:
Construction/reconstruction of streets	Under Way
Project Number:	Project Title:
3063-R13	State Programs-R13
Projected Start Date:	Projected End Date:
02/12/2017	12/30/2020
Benefit Type: Area Benefit (Census)	Completed Activity Actual End Date:
National Objective:	Responsible Organization:
Urgent Need	Tangipahoa Parish

Overall	Apr 1 thru Jun 30, 2020	To Date
Total Projected Budget from All Sources	N/A	\$414,650.00
Total Budget	\$0.00	\$414,650.00
Total Obligated	\$0.00	\$414,650.00
Total Funds Drawdown	\$0.00	\$414,650.00
Program Funds Drawdown	\$0.00	\$414,650.00
Program Income Drawdown	\$0.00	\$0.00
Program Income Received	\$0.00	\$0.00
Total Funds Expended	\$0.00	\$414,650.00
Tangipahoa Parish	\$0.00	\$414,650.00
Most Impacted and Distressed Expended	\$0.00	\$0.00
Match Contributed	\$0.00	\$0.00

### **Activity Description:**

The Tangipahoa Parish Council is proposing to make improvements to Club Deluxe Road, south of Hammond, Louisiana.

#### **Location Description:**

Amite, La. - Tangipahoa

#### **Activity Progress Narrative:**

There were no expenditures this quarter.

	This Report Period	Cumulative Actual Total / Expected
	Total	Total
# of Linear feet of Public	0	0/7900



## **Beneficiaries Performance Measures**

	Benefici	Beneficiaries - Area Benefit Census		
	Low	Mod	Total	Low/Mod
# of Persons	8170	5438	35603	38.22
LMI%:				41.05

# Activity Locations

No Activity Locations found.

## **Other Funding Sources Budgeted - Detail**

## No Other Match Funding Sources Found

#### **Other Funding Sources**

No Other Funding Sources Found Total Other Funding Sources



## Terrebonne - LMI HMA Cost Share - 55VHCS1105

Activitiy Category:	Activity Status:
Rehabilitation/reconstruction of residential structures	Completed
Project Number:	Project Title:
3063-R13	State Programs-R13
Projected Start Date:	Projected End Date:
02/13/2017	07/05/2018
<b>Benefit Type:</b> Direct Benefit (Households)	Completed Activity Actual End Date:
National Objective:	Responsible Organization:
Low/Mod	Terrebonne Parish

Overall	Apr 1 thru Jun 30, 2020	To Date
Total Projected Budget from All Sources	N/A	\$10,253.72
Total Budget	\$0.00	\$10,253.72
Total Obligated	\$0.00	\$10,253.72
Total Funds Drawdown	\$0.00	\$10,253.72
Program Funds Drawdown	\$0.00	\$10,253.72
Program Income Drawdown	\$0.00	\$0.00
Program Income Received	\$0.00	\$0.00
Total Funds Expended	\$0.00	\$10,253.72
Terrebonne Parish	\$0.00	\$10,253.72
Most Impacted and Distressed Expended	\$0.00	\$0.00
Match Contributed	\$0.00	\$0.00

### **Activity Description:**

This activity is for cost shares to Terrebonne Parish related to providing hazard mitigation assistance to residences.

#### **Location Description:**

Throughout Terrebonne Parish, LA

#### **Activity Progress Narrative:**

There were no expenditures this quarter.

	This Report Period	Cumulative Actual Total / Expected
	Total	Total
# of Housing Units	0	0/0



0

### **Beneficiaries Performance Measures**

	This Report Period		Cumulative Actual Total / Expected				
	Low	Mod	Total	Low	Mod	Total	Low/Mod
# of Households	0	0	0	0/0	0/0	0/0	0
# Owner Households	0	0	0	0/0	0/0	0/0	0

## **Activity Locations**

No Activity Locations found.

## Other Funding Sources Budgeted - Detail No Other Match Funding Sources Found

#### **Other Funding Sources**

No Other Funding Sources Found Total Other Funding Sources Amount

#### Project # / 3063-R14 / State Programs-R14 50VHCS1101 - LMI HMA Cost Share - St. Martin **Grantee Activity Number: Activity Title:** St. Martin - LMI HMA Cost Share - 50VHCS1101 Activity Status: **Activitiy Category:** Rehabilitation/reconstruction of residential structures Completed **Project Number: Project Title:** 3063-R14 State Programs-R14 **Projected End Date: Projected Start Date:** 08/01/2016 09/10/2018 **Completed Activity Actual End Date: Benefit Type:** Direct Benefit (Households) **National Objective: Responsible Organization:** Low/Mod St. Martin Parish

Overall	Apr 1 thru Jun 30, 2020	To Date
Total Projected Budget from All Sources	N/A	\$65,084.25
Total Budget	\$0.00	\$65,084.25
Total Obligated	\$0.00	\$65,084.25
Total Funds Drawdown	\$0.00	\$65,084.25
Program Funds Drawdown	\$0.00	\$65,084.25
Program Income Drawdown	\$0.00	\$0.00
Program Income Received	\$0.00	\$0.00





0/0

Total Funds Expended	\$0.00	\$65,084.25
St. Martin Parish	\$0.00	\$65,084.25
Most Impacted and Distressed Expended	\$0.00	\$0.00
Match Contributed	\$0.00	\$0.00

### **Activity Description:**

This activity is for cost shares to St. Martin Parish related to providing hazard mitigation assistance to residences for LMI households.

#### **Location Description:**

Throughout St. Martin Parish, LA

#### **Activity Progress Narrative:**

There were no expenditures this quarter.

### **Accomplishments Performance Measures**

	This Report Period	Cumulative Actual Total / Expected
	Total	Total
# of Housing Units	0	2/2
# of Singlefamily Units	0	2/2

### **Beneficiaries Performance Measures**

		This Report Period		Cumula	Cumulative Actual Total / Expected			
	Low	Mod	Total	Low	Mod	Total	Low/Mod	
# of Households	0	0	0	0/0	2/2	2/2	100.00	
# Owner Households	0	0	0	0/0	2/2	2/2	100.00	

### **Activity Locations**

No Activity Locations found.

## **Other Funding Sources Budgeted - Detail**

### No Other Match Funding Sources Found

#### **Other Funding Sources**

No Other Funding Sources Found Total Other Funding Sources



## Tangipahoa - Club Deluxe Rd - 53VPRP2103

Activitiy Category:	Activity Status:
Construction/reconstruction of streets	Under Way
Project Number:	Project Title:
3063-R14	State Programs-R14
Projected Start Date:	Projected End Date:
02/13/2017	06/30/2020
<b>Benefit Type:</b> Area Benefit (Census)	Completed Activity Actual End Date:
National Objective:	Responsible Organization:
Urgent Need	Tangipahoa Parish

Overall	Apr 1 thru Jun 30, 2020	To Date
Total Projected Budget from All Sources	N/A	\$0.00
Total Budget	\$0.00	\$0.00
Total Obligated	\$0.00	\$0.00
Total Funds Drawdown	\$0.00	\$0.00
Program Funds Drawdown	\$0.00	\$0.00
Program Income Drawdown	\$0.00	\$0.00
Program Income Received	\$0.00	\$0.00
Total Funds Expended	\$0.00	\$0.00
Tangipahoa Parish	\$0.00	\$0.00
Most Impacted and Distressed Expended	\$0.00	\$0.00
Match Contributed	\$0.00	\$0.00

## **Activity Description:**

The Tangipahoa Parish Council is proposing to make improvements to Club Deluxe Road, south of Hammond, Louisiana.

#### **Location Description:**

Amite, La. - Tangipahoa

#### **Activity Progress Narrative:**

There were no expenditures this quarter.

	This Report Period	Cumulative Actual Total / Expected
	Total	Total
# of Linear feet of Public	0	0/7900



## **Beneficiaries Performance Measures**

	Benefic	Beneficiaries - Area Benefit Census		
	Low	Mod	Total	Low/Mod
# of Persons	8170	5438	35603	38.22
LMI%:				41.05

# Activity Locations

No Activity Locations found.

## **Other Funding Sources Budgeted - Detail**

## No Other Match Funding Sources Found

#### **Other Funding Sources**

No Other Funding Sources Found Total Other Funding Sources



## Tangipahoa - Wardline Rd Drainage - 53VPRP2104

Construction/reconstruction of water/sewer lines or systems

**Project Number:** 3063-R14

Projected Start Date:

12/14/2014

Benefit Type: Area Benefit (Census)

National Objective: Low/Mod

## Activity Status: Under Way Project Title: State Programs-R14 Projected End Date: 12/30/2020 Completed Activity Actual End Date:

## Responsible Organization: Tangipahoa Parish

Overall	Apr 1 thru Jun 30, 2020	To Date
Total Projected Budget from All Sources	N/A	\$193,537.08
Total Budget	\$0.00	\$193,537.08
Total Obligated	\$0.00	\$193,537.08
Total Funds Drawdown	\$0.00	\$193,537.08
Program Funds Drawdown	\$0.00	\$193,537.08
Program Income Drawdown	\$0.00	\$0.00
Program Income Received	\$0.00	\$0.00
Total Funds Expended	\$0.00	\$193,537.08
Tangipahoa Parish	\$0.00	\$193,537.08
Most Impacted and Distressed Expended	\$0.00	\$0.00
Match Contributed	\$0.00	\$0.00

## **Activity Description:**

This activity will mitigate drainage flooding problems while also increasing traffic safety within a .67 mile stretch of Wardline Rd on the west side of I-55 outside the City of Hammond. Partial deobligation of \$267,627 in non-substantial amendment dated 3/19/15.

#### **Location Description:**

Wardline Rd area west of I-55 and west of Hammond, LA

#### **Activity Progress Narrative:**

There were no expenditures this quarter.

	This Report Period	Cumulative Actual Total / Expected
	Total	Total
# of public facilities	0	0/1



#### **Beneficiaries Performance Measures**

No Beneficiaries Performance Measures found.

#### **Activity Locations**

No Activity Locations found.

## **Other Funding Sources Budgeted - Detail**

## No Other Match Funding Sources Found

Other Funding Sources No Other Funding Sources Found Total Other Funding Sources





## Washington - LMI HMA Cost Share - 59VHCS1102

Activitiy Category:	Activity Status:
Rehabilitation/reconstruction of residential structures	Completed
Project Number:	Project Title:
3063-R14	State Programs-R14
Projected Start Date:	Projected End Date:
04/01/2017	02/12/2019
<b>Benefit Type:</b> Direct Benefit (Households)	Completed Activity Actual End Date:
National Objective:	Responsible Organization:
Low/Mod	Washington Parish

Overall	Apr 1 thru Jun 30, 2020	To Date
Total Projected Budget from All Sources	N/A	\$103,477.20
Total Budget	\$0.00	\$103,477.20
Total Obligated	\$0.00	\$103,477.20
Total Funds Drawdown	\$0.00	\$103,477.20
Program Funds Drawdown	\$0.00	\$103,477.20
Program Income Drawdown	\$0.00	\$0.00
Program Income Received	\$0.00	\$0.00
Total Funds Expended	\$0.00	\$103,477.20
Washington Parish	\$0.00	\$103,477.20
Most Impacted and Distressed Expended	\$0.00	\$0.00
Match Contributed	\$0.00	\$0.00

### **Activity Description:**

This activity is for cost shares to Washington Parish related to providing hazard mitigation assistance to residences for LMI households.

#### **Location Description:**

Throughout Washington Parish, LA

#### **Activity Progress Narrative:**

There were no expenditures this quarter.

	This Report Period	Cumulative Actual Total / Expected
	Total	Total
# of Housing Units	0	4/4



0

## **Beneficiaries Performance Measures**

	This Report Period			Cumulative Actual Total / Expected			
	Low	Mod	Total	Low	Mod	Total	Low/Mod
# of Households	0	0	0	2/2	2/2	4/4	100.00
# Owner Households	0	0	0	2/2	2/2	4/4	100.00

## **Activity Locations**

No Activity Locations found.

# Other Funding Sources Budgeted - Detail No Other Match Funding Sources Found

#### **Other Funding Sources**

No Other Funding Sources Found Total Other Funding Sources



Grantee Activity Number: Activity Title:

#### Activitiy Category:

Homeownership Assistance to low- and moderate-income

#### **Project Number:**

3063-R14

Projected Start Date:

07/01/2018 Benefit Type:

Direct Benefit (Households)

# National Objective:

Low/Mod

## Activity Status: Under Way Project Title: State Programs-R14 Projected End Date: 09/30/2020 Completed Activity Actual End Date:

## **Responsible Organization:**

Louisiana Housing Corporation

Overall	Apr 1 thru Jun 30, 2020	To Date
Total Projected Budget from All Sources	N/A	\$248,698.36
Total Budget	\$0.00	\$248,698.36
Total Obligated	\$0.00	\$248,698.36
Total Funds Drawdown	\$0.00	\$248,698.36
Program Funds Drawdown	\$0.00	\$248,698.36
Program Income Drawdown	\$0.00	\$0.00
Program Income Received	\$0.00	\$0.00
Total Funds Expended	\$0.00	\$248,698.36
Louisiana Housing Corporation	\$0.00	\$248,698.36
Most Impacted and Distressed Expended	\$0.00	\$0.00
Match Contributed	\$0.00	\$0.00

# Activity Description:

The Soft Second Mortgage Program seeks to provide homeownership assistance to first time homebuyers located in eligible disaster-impacted areas by providing soft second loans and closing cost assistance.

For the purchase of a primary residence CDBG funds will be provided in the form of a soft second loan up to 20% of the purchase price up to, but not exceeding \$30,000 with an additional up to \$5,000 for closing costs. The award may be structured as a loan, soft second fully/partially forgivable loan and/or a grant.

In order to be eligible for the program, applicants must be first time homebuyers and the household income must be at or below 80% of area median income. Applicants must provide a minimum investment of at least 1% of the purchase price or \$1,500, whichever is greater. Borrowers must meet the credit score requirements for the first mortgage loan. Applicants must complete a Homeownership Education class that meets the National Industry standards. Applicants must meet all qualifications for eligibility to receive a 30 year fixed rate FHA/VA, Rural Development or Conventional first mortgage loan product.

Repayment of a portion of the principal amount, up to \$35,000 shall be due if the first Mortgage Loan is paid in full either through sale or refinance within five (5) years from the date of closing the first mortgage as follows: 0-36 Months 100% of the Soft Second Loan 37-48 Months

80% of the Soft Second Loan 49-60 Months



#### **Location Description:**

Throughout the parishes affected by Hurricane Isaac -

Allen, Ascension, Assumption, East Baton Rouge, East Feliciana, Iberville, Jefferson, Lafourche, Livingston, Morehouse, Orleans, Plaquemines, Pointe Coupee, St. Bernard, St. Charles, St. Helena, St. James, St. John the Baptist, St. Martin, St. Mary, St. Tammany, Tangipahoa, Terrebonne, Washington, West Baton Rouge and West Feliciana.

#### **Activity Progress Narrative:**

There were no expenditures this quarter.

#### **Accomplishments Performance Measures**

	This Report Period	<b>Cumulative Actual Total / Expected</b>
	Total	Total
# of Housing Units	0	8/23
# of Singlefamily Units	0	8/23

#### **Beneficiaries Performance Measures**

	This Report Period		Cumulative Actual Total / Expected				
	Low	Mod	Total	Low	Mod	Total	Low/Mod
# of Households	0	0	0	7/13	1/10	8/23	100.00
# Owner Households	0	0	0	7/13	1/10	8/23	100.00

### **Activity Locations**

No Activity Locations found.

## **Other Funding Sources Budgeted - Detail**

#### No Other Match Funding Sources Found

Other Funding Sources No Other Funding Sources Found Total Other Funding Sources Amount

## Project # / 3063-R14 (Ext) / State Programs-R14 (Ext)

Grantee Activity Number:	53VPRP2104 - Wardline Rd Drain - Tangipahoa (Ext)
Activity Title:	Tangipahoa - Wardline Rd Drain - 53VPRP2104 (Ex

#### **Activitiy Category:**

Construction/reconstruction of water/sewer lines or systems

Project Number:

3063-R14 (Ext) Projected Start Date:

04/01/2019

Benefit Type: Area Benefit (Census)

National Objective:

Activity Status: Under Way Project Title: State Programs-R14 (Ext) Projected End Date: 09/30/2022 Completed Activity Actual End Date:

**Responsible Organization:** 



Overall	Apr 1 thru Jun 30, 2020	To Date
Total Projected Budget from All Sources	N/A	\$74,089.92
Total Budget	\$0.00	\$74,089.92
Total Obligated	\$0.00	\$74,089.92
Total Funds Drawdown	\$0.00	\$74,089.92
Program Funds Drawdown	\$0.00	\$74,089.92
Program Income Drawdown	\$0.00	\$0.00
Program Income Received	\$0.00	\$0.00
Total Funds Expended	\$0.00	\$74,089.92
Tangipahoa Parish	\$0.00	\$74,089.92
Most Impacted and Distressed Expended	\$0.00	\$0.00
Match Contributed	\$0.00	\$0.00

### **Activity Description:**

Isaac Extension Activity: This activity will mitigate drainage flooding problems while also increasing traffic safety within a .67 mile stretch of Wardline Rd on the west side of I-55 outside the City of Hammond. Partial deobligation of \$267,627 in non-substantial amendment dated 3/19/15.

#### **Location Description:**

Wardline Rd area west of I-55 and west of Hammond, LA

#### **Activity Progress Narrative:**

There were no expenditures this quarter.

#### **Accomplishments Performance Measures**

	This Report Period	<b>Cumulative Actual Total / Expected</b>
	Total	Total
# of public facilities	0	0/1
# of Linear feet of Public	0	0/5400

### **Beneficiaries Performance Measures**

#### No Beneficiaries Performance Measures found.

#### **Activity Locations**

No Activity Locations found.



# Other Funding Sources Budgeted - Detail No Other Match Funding Sources Found

Other Funding Sources No Other Funding Sources Found Total Other Funding Sources





## **Grantee Activity Number:**

# Activity Title:

## 59VHCS1102 - LMI HMA Cost Share - Washington (Ext) Washington - LMI HMA Cost Share - 59VHCS1102 (Ext)

Activitiy Category:	Activity Status:
Rehabilitation/reconstruction of residential structures	Completed
Project Number:	Project Title:
3063-R14 (Ext)	State Programs-R14 (Ext)
Projected Start Date:	Projected End Date:
04/01/2019	06/11/2019
<b>Benefit Type:</b> Direct Benefit (Households)	Completed Activity Actual End Date:
National Objective:	Responsible Organization:
Low/Mod	Washington Parish

Overall	Apr 1 thru Jun 30, 2020	To Date
Total Projected Budget from All Sources	N/A	\$24,639.06
Total Budget	\$0.00	\$24,639.06
Total Obligated	\$0.00	\$24,639.06
Total Funds Drawdown	\$0.00	\$24,639.06
Program Funds Drawdown	\$0.00	\$24,639.06
Program Income Drawdown	\$0.00	\$0.00
Program Income Received	\$0.00	\$0.00
Total Funds Expended	\$0.00	\$24,639.06
Washington Parish	\$0.00	\$24,639.06
Most Impacted and Distressed Expended	\$0.00	\$0.00
Match Contributed	\$0.00	\$0.00

### **Activity Description:**

Isaac Extension Activity: This activity is for cost shares to Washington Parish related to providing hazard mitigation assistance to residences for LMI households.

#### **Location Description:**

Throughout Washington Parish, LA

#### **Activity Progress Narrative:**

There were no expenditures this quarter.

1	This Report Period	Cumulative Actual Total / Expected
	Total	Total
# of Housing Units	0	3/0



0

## **Beneficiaries Performance Measures**

	This Report Period		Cumulativ	Cumulative Actual Total / Expected			
	Low	Mod	Total	Low	Mod	Total	Low/Mod
# of Households	0	0	0	1/0	2/0	3/0	100.00
# Owner Households	0	0	0	1/0	2/0	3/0	100.00

## **Activity Locations**

No Activity Locations found.

# Other Funding Sources Budgeted - Detail No Other Match Funding Sources Found

#### **Other Funding Sources**

No Other Funding Sources Found Total Other Funding Sources



## **Grantee Activity Number:**

# Activity Title:

## 65VHRP1105 - Homeowner Rehab Program 14 (Ext) 65VHRP1105 - Homeowner Rehab Program 14 (Ext)

Activitiy Category:	Activity Status:
Rehabilitation/reconstruction of residential structures	Under Way
Project Number:	Project Title:
3063-R14 (Ext)	State Programs-R14 (Ext)
Projected Start Date:	Projected End Date:
01/01/2017	09/30/2020
<b>Benefit Type:</b> Direct Benefit (Households)	Completed Activity Actual End Date:
National Objective:	Responsible Organization:
Low/Mod	Louisiana Housing Corporation

Overall	Apr 1 thru Jun 30, 2020	To Date
Total Projected Budget from All Sources	N/A	\$0.00
Total Budget	\$0.00	\$0.00
Total Obligated	\$0.00	\$0.00
Total Funds Drawdown	\$0.00	\$0.00
Program Funds Drawdown	\$0.00	\$0.00
Program Income Drawdown	\$0.00	\$0.00
Program Income Received	\$0.00	\$0.00
Total Funds Expended	\$0.00	\$0.00
Louisiana Housing Corporation	\$0.00	\$0.00
Most Impacted and Distressed Expended	\$0.00	\$0.00
Match Contributed	\$0.00	\$0.00

## **Activity Description:**

Isaac Extension Activity: Allocation for the Statewide Homeowner Rehab Program through Grant Agreement #14.

## **Location Description:**

Throughout the parishes affected by Hurricane Isaac

## Activity Progress Narrative:

There were no expenditures this quarter.

	This Report Period	Cumulative Actual Total / Expected
	Total	Total
# of Housing Units	0	0/1



0

## **Beneficiaries Performance Measures**

	This Report Period			Cumulative Actual Total / Expected			
	Low	Mod	Total	Low	Mod	Total	Low/Mod
# of Households	0	0	0	0/1	0/0	0/1	0
# Owner Households	0	0	0	0/1	0/0	0/1	0

## **Activity Locations**

No Activity Locations found.

# Other Funding Sources Budgeted - Detail No Other Match Funding Sources Found

#### **Other Funding Sources**

No Other Funding Sources Found Total Other Funding Sources Amount



0/1

65VSSD1201 - Isaac Soft Second Mortgage (Ext)

# Activity Title:

## Isaac Soft Second Mortgage - 65VSSD1201 (Ext)

#### Activitiy Category:

Homeownership Assistance to low- and moderate-income **Project Number:** 

3063-R14 (Ext)

Projected Start Date: 04/01/2019

Benefit Type: Direct Benefit (Households)

National Objective: Low/Mod

## Activity Status: Under Way Project Title: State Programs-R14 (Ext) Projected End Date: 09/30/2022 Completed Activity Actual End Date:

#### **Responsible Organization:**

Louisiana Housing Corporation

Overall	Apr 1 thru Jun 30, 2020	To Date
Total Projected Budget from All Sources	N/A	\$899,471.27
Total Budget	\$0.00	\$899,471.27
Total Obligated	\$0.00	\$899,471.27
Total Funds Drawdown	\$25,674.31	\$623,020.44
Program Funds Drawdown	\$25,674.31	\$623,020.44
Program Income Drawdown	\$0.00	\$0.00
Program Income Received	\$0.00	\$0.00
Total Funds Expended	\$25,674.31	\$623,020.44
Louisiana Housing Corporation	\$25,674.31	\$623,020.44
Most Impacted and Distressed Expended	\$0.00	\$0.00
Match Contributed	\$0.00	\$0.00

## Activity Description:

Isaac Extension Activity: The Soft Second Mortgage Program seeks to provide homeownership assistance to first time homebuyers located in eligible disaster-impacted areas by providing soft second loans and closing cost assistance.

For the purchase of a primary residence CDBG funds will be provided in the form of a soft second loan up to 20% of the purchase price up to, but not exceeding \$30,000 with an additional up to \$5,000 for closing costs. The award may be structured as a loan, soft second fully/partially forgivable loan and/or a grant.

In order to be eligible for the program, applicants must be first time homebuyers and the household income must be at or below 80% of area median income. Applicants must provide a minimum investment of at least 1% of the purchase price or \$1,500, whichever is greater. Borrowers must meet the credit score requirements for the first mortgage loan. Applicants must complete a Homeownership Education class that meets the National Industry standards. Applicants must meet all qualifications for eligibility to receive a 30 year fixed rate FHA/VA, Rural Development or Conventional first mortgage loan product.

Repayment of a portion of the principal amount, up to \$35,000 shall be due if the first Mortgage Loan is paid in full either through sale or refinance within five (5) years from the date of closing the first mortgage as follows: 0-36 Months



100% of the Soft Second Loan 37-48 Months 80% of the Soft Second Loan 49-60 Months 60% of the Soft Second Loan After 60 Months 0%

#### **Location Description:**

Throughout the parishes affected by Hurricane Isaac -

Allen, Ascension, Assumption, East Baton Rouge, East Feliciana, Iberville, Jefferson, Lafourche, Livingston, Morehouse, Orleans, Plaquemines, Pointe Coupee, St. Bernard, St. Charles, St. Helena, St. James, St. John the Baptist, St. Martin, St. Mary, St. Tammany, Tangipahoa, Terrebonne, Washington, West Baton Rouge and West Feliciana.

#### **Activity Progress Narrative:**

Expenditures this quarter were for payment assistance and closing costs.

#### **Accomplishments Performance Measures**

	This Report Period	Cumulative Actual Total / Expected
	Total	Total
# of Housing Units	1	23/23
# of Singlefamily Units	1	23/23

#### **Beneficiaries Performance Measures**

		This Report Period		Cumula	Cumulative Actual Total / Expected		
	Low	Mod	Total	Low	Mod	Total	Low/Mod
# of Households	1	0	1	10/13	13/10	23/23	100.00
# Owner Households	1	0	1	10/13	13/10	23/23	100.00

## **Activity Locations**

No Activity Locations found.

## **Other Funding Sources Budgeted - Detail**

#### **No Other Match Funding Sources Found**

Other Funding Sources No Other Funding Sources Found Total Other Funding Sources Amount

# Project # / 3063-R15 / State Programs-R15 Grantee Activity Number: 29VHCS1103 - LMI HMA Cost Share - Lafourche

Activity Title: 29VHCS1103 - LMI HMA Cost Share - Lafourche

Activitiy Category: Rehabilitation/reconstruction of residential structures Project Number: 3063-R15 Projected Start Date: 01/01/2017

Benefit Type: Direct Benefit (Households) Activity Status: Under Way Project Title: State Programs-R15 Projected End Date: 09/30/2020 Completed Activity Actual End Date:



#### National Objective:

Low/Mod

#### **Responsible Organization:**

Lafourche Parish Council

Overall	Apr 1 thru Jun 30, 2020	To Date
Total Projected Budget from All Sources	N/A	\$127,352.78
Total Budget	\$0.00	\$127,352.78
Total Obligated	\$0.00	\$127,352.78
Total Funds Drawdown	\$0.00	\$127,352.78
Program Funds Drawdown	\$0.00	\$127,352.78
Program Income Drawdown	\$0.00	\$0.00
Program Income Received	\$0.00	\$0.00
Total Funds Expended	\$0.00	\$97,352.78
Lafourche Parish Council	\$0.00	\$97,352.78
Office of Community Development (OCD), Disaster	\$0.00	\$0.00
Most Impacted and Distressed Expended	\$0.00	\$0.00
Match Contributed	\$0.00	\$0.00

#### **Activity Description:**

State run LMI Hazard Mitigation Assistance cost share.

#### **Location Description:**

Lafourche Parish

#### **Activity Progress Narrative:**

There were no expenditures this quarter.

### **Accomplishments Performance Measures**

	This Report Period	Cumulative Actual Total / Expected
	Total	Total
# of Housing Units	0	3/1
# of Singlefamily Units	0	3/1

#### **Beneficiaries Performance Measures**

	This Report Period			Cumulative Actual Total / Expected			
	Low	Mod	Total	Low	Mod	Total	Low/Mod
# of Households	0	0	0	2/1	1/0	3/1	100.00
# Owner Households	0	0	0	2/1	1/0	3/1	100.00

## **Activity Locations**

No Activity Locations found.



# Other Funding Sources Budgeted - Detail No Other Match Funding Sources Found

**Other Funding Sources** 

No Other Funding Sources Found Total Other Funding Sources

Project # /	3063-R15 (Ext) / Sta	ate Programs-R15 (Ext)
Grantee Activity I	Number: 29VH0 (Ext)	CS1103 - LMI HMA Cost Share - Lafourche
Activity Title:	29VH0 (Ext)	CS1103 - LMI HMA Cost Share - Lafourche
Activitiy Category:		Activity Status:
Rehabilitation/reconstruction	n of residential structures	Under Way
Project Number:		Project Title:
3063-R15 (Ext)		State Programs-R15 (Ext)
Projected Start Date:		Projected End Date:
04/01/2019		09/30/2022
Benefit Type: Direct Benefit (Households)		Completed Activity Actual End Date:
National Objective:		Responsible Organization:
Low/Mod		Lafourche Parish Council

Overall	Apr 1 thru Jun 30, 2020	To Date
Total Projected Budget from All Sources	N/A	\$17,215.05
Total Budget	\$0.00	\$17,215.05
Total Obligated	\$0.00	\$17,215.05
Total Funds Drawdown	\$0.00	\$17,215.05
Program Funds Drawdown	\$0.00	\$17,215.05
Program Income Drawdown	\$0.00	\$0.00
Program Income Received	\$0.00	\$0.00
Total Funds Expended	\$0.00	\$17,215.05
Lafourche Parish Council	\$0.00	\$17,215.05
Most Impacted and Distressed Expended	\$0.00	\$0.00
Match Contributed	\$0.00	\$0.00

### **Activity Description:**

Isaac Extension Activity: State run LMI Hazard Mitigation Assistance cost share



### **Location Description:**

Lafourche Parish

#### Activity Progress Narrative:

There were no expenditures this quarter.

### **Accomplishments Performance Measures**

	This Report Period	<b>Cumulative Actual Total / Expected</b>
	Total	Total
# of Housing Units	0	1/1
# of Singlefamily Units	0	1/1

## **Beneficiaries Performance Measures**

		This Report Period		Cumula	Cumulative Actual Total / Expected			
	Low	Mod	Total	Low	Mod	Total	Low/Mod	
# of Households	0	0	0	1/1	0/0	1/1	100.00	
# Owner Households	0	0	0	1/1	0/0	1/1	100.00	

## **Activity Locations**

No Activity Locations found.

## Other Funding Sources Budgeted - Detail No Other Match Funding Sources Found

#### **Other Funding Sources**

No Other Funding Sources Found Total Other Funding Sources



## **Grantee Activity Number:**

# Activity Title:

## 32VHCS1104 - LMI HMA Cost Share - Livingston (Ext) 32VHCS1104 - LMI HMA Cost Share - Livingston (Ext)

Activitiy Category:	Activity Status:
Rehabilitation/reconstruction of residential structures	Under Way
Project Number:	Project Title:
3063-R15 (Ext)	State Programs-R15 (Ext)
Projected Start Date:	Projected End Date:
01/01/2017	09/30/2020
Benefit Type: Direct Benefit (Households)	Completed Activity Actual End Date:
National Objective:	Responsible Organization:
Low/Mod	Livingston Parish Council

Overall	Apr 1 thru Jun 30, 2020	To Date
Total Projected Budget from All Sources	N/A	\$0.00
Total Budget	\$0.00	\$0.00
Total Obligated	\$0.00	\$0.00
Total Funds Drawdown	\$0.00	\$0.00
Program Funds Drawdown	\$0.00	\$0.00
Program Income Drawdown	\$0.00	\$0.00
Program Income Received	\$0.00	\$0.00
Total Funds Expended	\$0.00	\$0.00
Livingston Parish Council	\$0.00	\$0.00
Office of Community Development (OCD), Disaster	\$0.00	\$0.00
Most Impacted and Distressed Expended	\$0.00	\$0.00
Match Contributed	\$0.00	\$0.00

#### **Activity Description:**

Isaac Extension Activity: State run Hazard Mitigation Assistance cost share program

#### **Location Description:**

Livingston Parish

#### **Activity Progress Narrative:**

There were no expenditures this quarter.

#### **Accomplishments Performance Measures**

This Report Period

Total

Cumulative Actual Total / Expected Total





# of Housing Units	0	0/0
# of Singlefamily Units	0	0/0

## **Beneficiaries Performance Measures**

	This Report Period		Cumula	Cumulative Actual Total / Expected			
	Low	Mod	Total	Low	Mod	Total	Low/Mod
# of Households	0	0	0	0/0	0/0	0/0	0
# Owner Households	0	0	0	0/0	0/0	0/0	0

### **Activity Locations**

No Activity Locations found.

# Other Funding Sources Budgeted - Detail No Other Match Funding Sources Found

#### **Other Funding Sources**

No Other Funding Sources Found Total Other Funding Sources Amount

Community Development Systems Disaster Recovery Grant Reporting System (DRGR)



## **Grantee Activity Number:**

# Activity Title:

## 55VHCS1106 - LMI HMA Cost Share - Terrebonne (Ext) 55VHCS1106 - LMI HMA Cost Share - Terrebonne (Ext)

Activitiy Category:	Activity Status:
Rehabilitation/reconstruction of residential structures	Completed
Project Number:	Project Title:
3063-R15 (Ext)	State Programs-R15 (Ext)
Projected Start Date:	Projected End Date:
01/01/2017	07/23/2019
<b>Benefit Type:</b> Direct Benefit (Households)	Completed Activity Actual End Date:
National Objective:	Responsible Organization:
Low/Mod	Terrebonne Parish

Overall	Apr 1 thru Jun 30, 2020	To Date
	April tinu Juli 30, 2020	
Total Projected Budget from All Sources	N/A	\$135,675.85
Total Budget	\$0.00	\$135,675.85
Total Obligated	\$0.00	\$135,675.85
Total Funds Drawdown	\$0.00	\$135,675.85
Program Funds Drawdown	\$0.00	\$135,675.85
Program Income Drawdown	\$0.00	\$0.00
Program Income Received	\$0.00	\$0.00
Total Funds Expended	\$0.00	\$135,675.85
Office of Community Development (OCD), Disaster	\$0.00	\$0.00
Terrebonne Parish	\$0.00	\$135,675.85
Most Impacted and Distressed Expended	\$0.00	\$0.00
Match Contributed	\$0.00	\$0.00

#### **Activity Description:**

Isaac Extension Activity: State run LMI Hazard Mitigation Assistance cost share

#### **Location Description:**

Terrebonne Parish

#### **Activity Progress Narrative:**

There were no expenditures this quarter.

#### **Accomplishments Performance Measures**

This Report Period

Total

Cumulative Actual Total / Expected Total





# of Housing Units	0	4/1
# of Singlefamily Units	0	4/1

#### **Beneficiaries Performance Measures**

	This Report Period		Cumula	Cumulative Actual Total / Expected			
	Low	Mod	Total	Low	Mod	Total	Low/Mod
# of Households	0	0	0	4/1	0/0	4/1	100.00
# Owner Households	0	0	0	4/1	0/0	4/1	100.00

### **Activity Locations**

No Activity Locations found.

# Other Funding Sources Budgeted - Detail

## No Other Match Funding Sources Found

#### **Other Funding Sources**

No Other Funding Sources Found Total Other Funding Sources Amount

# Monitoring, Audit, and Technical Assistance

Event Type	This Report Period	To Date
Monitoring, Audits, and Technical Assistance	0	363
Monitoring Visits	0	0
Audit Visits	0	0
Technical Assistance Visits	0	363
Monitoring/Technical Assistance Visits	0	0
Report/Letter Issued	0	0

